



4-2, 2-2 MIAC

1-6, 0-5 MIAC

OCTOBER 19, 2019 Edor Nelson Field | Minneapolis, Minn. | 1:00 p.m. Watch Live: https://portal.stretchinternet.com/gac/ Live Stats: https://portal.stretchinternet.com/gac/ Radio: AM 860 KNUJ - New Ulm, Minn. (Tom Wheeler play-by-play)

Head Coach Peter Haugen (Bethel '91)	QUICK COMPARISON - 2019	Head Coach Frank Haege
Career Record: 52-54 (11th season)		Career Record: 56-91 (15th Season)
	41.5 Scoring Off. 12.4	
2019 STAT LEADERS	27.8 Scoring Def. 44.1	2019 STAT LEADERS
	85.7 Rushing Off. 79.0	
RUSHING #2 David Peal	154.0 Rushing Def. 216.0	RUSHING #8 Quran Al-Hameed
64-231 8 TD, 3.6 ypc, 38.5 ypg	350.3 Passing Off. 157.4	77-326 4 TD, 4.2 ypc, 54.3 ypg
DASSING 444 Michael Voldman	168.7 Passing Def. 217.1	
PASSING #4 Michael Veldman 127-192-1956 19 TD/8 INT, 326.0 ypg	436.0 Total Off. 236.4	PASSING #3 Quinn Frisell 66-112-777 6 TD/2 INT, 194.2 ypg
127-132-1350 13 10/0 livi, 520.0 ypg	322.7 Total Def. 433.1	00-112-777 0 1D/2 1141, 194.2 ypg
RECEIVING #5 Brice Panning	9-4 Fumbles-Lost 10-8	RECEIVING #1 Josiah Ferguson
41-650 12 TD, 15.9 ypr, 108.3 ypg	40-429 Penalties-Yards 57-482	23-283 6 TD, 12.3 ypr, 40.4 ypg
	29:37 Time of Possession 27:23	
TACKLES #14 Jake Boykin	54% 3rd Down Conv. 27%	TACKLES #57 Derek Glynn
38 tackles 0.5 TFL, 0.0 sacks	54% 4th Down Conv. 15%	81 tackles 1.5 TFL 1.0 sacks

THE SERIES: Saturday's game marks the 78th all-time meeting between the Gustavus and Augsburg football programs with the Gusties leading the series 59-18. Last season on Oct. 20 in Saint Peter, the Gusties played their best all-around contest of the season in a 42-0 win over the Auggies. Five different players scored touchdowns as Gustavus outgained Augsburg 289-98.

LAST TIME OUT: The Gustavus football team put together a strong all-around effort on Saturday to take down Hamline 69-21. The 69-point effort sets the Gustavus football program record for most points in a game. The Gusties scored 69 points against NPI in 1979, however, it went as an exhibition as NPI was not an NCAA institution.

The Gusties took control in the first guarter, scoring touchdowns on its first four drives, while allowing just 22 yards of Piper offense on their first drive to get out to an early 27-0 lead. To go along with the school record of 69 points, the Gusties also tied the school record for touchdowns in a game with 10.

Veldman was solid through the air in the contest, playing just one half and completing 14-of-15 passes for 275 yards and two scores. Panning, who was the beneficiary of both scores had eight catches for 144 yards, while Kirk had five catches for 157 yards. Brett Hufendick (Jr., Edina) played the second half at guarterback. going 4-of-7 for 121 yards and an interception. Peal led the ground attack with eight carries for 67 yards and three touchdowns, while 13 other Gusties had at least one rushing attempt.

To go along with their rushing touchdowns, Bachman and Jakes shined for the defense. Bachman had a team-high seven tackles, while Jakes added five and also had 2.5 tackles for loss. Jake Boykin (Sr., Las Cruces, N.M.) added five tackles for Gustavus, while Graham Nistler (So., St. Cloud) added four to go along with an interception in the fourth guarter.



2019 Football Game Notes **Contact: Walker Froehling, Assistant Sports** Information Director wfroehling@gustavus.edu | (507) 933-7647

2019 SCHEDULE **SEPTEMBER 7** W 50-19 **Martin Luther College** Saint Peter, Minn. **SEPTEMBER 14** W 41-31 Wisconsin-Stout Menomonie, Wis. **SEPTEMBER 21** L 21-33 Saint John's University Collegeville, Minn. **SEPTEMBER 28** L 33-35 **Bethel University** Saint Peter, Minn. **OCTOBER 12** W 35-28 **Concordia College** Moorhead. Minn. **OCTOBER 19** W 69-21 **Hamline University** Saint Peter, Minn. **OCTOBER 26 Augsburg University** Minneapolis, Minn. **NOVEMBER 2 Carleton College** Saint Peter, Minn. **NOVEMBER 9 University of St. Thomas** St. Paul, Minn. **NOVEMBER 16** Senior Day St. Olaf College Saint Peter, Minn.

QUICK FACTS

GUSTAVUS ADOLPHUS COLLEGE Founded: 1862 Location: Saint Peter, Minnesota

Address: Enrollment:

Nickname: School Colors: Home Field: Surface:

Conference:

President: Athletic Director: AD Office Phone: Sports Information Director: SID Office Phone: Website:

800 West College Ave Saint Peter, MN 56082 2,200 **Golden Gusties Black and Gold** Hollingsworth Field SPINTURF Ultrablade **DFE 42** Minnesota Intercollegiate Athletic (MIAC) Rebecca M. Bergman Tom Brown (507) 933-7005

CJ Siewert (507) 933-7647 gustavus.edu/athletics/fb

GUSTAVUS ADOLPHUS COLLEGE 2-DEEP (OCT. 26 vs. AUGSBURG)

OFFENSE

^ -	touback		OF	FEN	NSE	Dafa	ncius End		DE	NSE	
uuar 4 8	r terback Michael Veldman Brett Hufendick	Sr. Jr.	6-4 6-2	205 200	Becker, Minn./Becker Minneapolis, Minn./Edina	22 11	nsive End John Krohn Taylor MacDonald	Sr. Sr.	6-0 5-11	240 210	Richfield, Minn./Richfield Wayzata, Minn./Wayzata
	Tackle						nsive Tackle				
72 73	Tommy Bigaouette Joe Fortwengler	Jr. So.	6-2 6-3	260 265	North Mankato, Minn./Mankato West New Ulm, Minn./New Ulm	93 57	Zeke Erickson Nick Jacques	Sr. Sr.	6-2 6-1	270 250	Clarks Grove, Minn./NRHEG Orono, Minn./Orono
Left	Guard						nsive Tackle				
74 68	Blake Sikes Mitchell Borchardt	Sr. So.	5-10 6-4	280 315	Valrico, Fla./Newsome Le Sueur, Minn/.Le Sueur-Henderson	54 97	Sam Jones Seamus Wilson	Jr. Sr.	6-2 6-0	288 270	Jacksonville, Fla./Trinity Christian Academy Eagan, Minn./Eagan
Cent	er					Defe	nsive End				
66 62	Logan Holley Jordan Grovum	Jr. Sr.	5-9 6-2	250 290	Fort Worth, Texas/Southwest Christian Cottage Grove, Minn./Cretin-Derham Hall	16 12	Zachary Jakes Andrew Bradley	So. So.	6-1 6-0	240 212	Mankato, Minn./Mankato West Miami, Fla./Monsignor Edward Pace
Riah	t Guard					Outs	ide Linebacker				
60 62	Sam Stafsholt Jordan Grovum	Fy. Sr.	5-11 6-2	290 290	Andover, Minn./Andover Cottage Grove, Minn./Cretin-Derham Hall	47 4	Tamir Beeler Nicolas Negron	Jr. So.	5-11 5-11	176 195	Roseville, Minn./Roseville Area Garland, Texas/Namaan Forest
Righ	t Tackle					Mido	lle Linebacker				
70 73	Gunnar Johnson Joe Fortwengler	Jr. So.	6-2 6-3	260 265	Saint Cloud, Minn./Saint Cloud Tech New Ulm, Minn./New Ulm	14 26	Jake Boykin Landon Rauen	Sr. Jr.	5-11 5-11	211 205	Las Cruces, New Mexico/Centennial Zumbrota, Minn./Zumbrota-Mazeppa
Wide	e Receiver 1					Outs	ide Linebacker				
5 1	Brice Panning Cameron Witt	Sr. So.	6-3 6-0	195 178	Hamburg, Minn./Central Champlin, Minn./Champlin Park	32 7	Avery Bachman Kolt Gorg	Sr. Sr.	5-10 5-10	200 210	Saint Peter, Minn./Saint Peter Blue Earth, Minn./Blue Earth Area
Wide	e Receiver 2					Corn	erback				
81 3	Josh Kirk Todd Johnson Jr.	Sr. Jr.	6-2 6-0	205 160	Garvin, Minn./Tracy Area Minneapolis, Minn./Patrick Henry	24 25	Matthew Montplaisir Ryan Zamzow	Sr. Jr.	5-11 5-8	188 147	Buffalo, Minn./Buffalo Window, Minn./Windom
Wide	e Receiver 3					Stro	ng Safety				
17 19	Brady Essig Anthony Massman	So. So.	5-8 6-1	170 195	Dodge Center, Minn./Triton Sauk Rapids, Minn./Sauk Rapids	33 21	Ezekiel Sundberg Clifford McDonald	So. Sr.	6-1 5-7	187 149	Lakewood, Colo./Lakewood El Paso, Texas/Captain John L. Chapin
Runr	ning Back					Free	Safety				
29 2	Dalton Thelen David Peal	So. So.	5-8 5-9	160 194	Cold Spring, Minn./Rocori Worcester, Mass./Holy Name Central Catholic	36 23	Austin Fest Jake Krull	Jr. Sr.	5-11 6-1	190 195	West Des Moines, Iowa/Iowa Valley Plymouth, Minn/Wayzata
Tighi	t End					Corn	erback				
44	Brayton Finch	Sr.	6-2	220	Mount Morris, III./Oregon	1	Kaleb Scott	Jr.	5-11	165	Gardena, Calif./Verbum Dei
80	Ethan Sindelir	So.	6-3	240	Wells, Minn./Maple River	27	Graham Nistler	So.	5-11	179	St. Cloud, Minn./St. Cloud Tech
					SPECIA	L TE	EAMS				
	Return	۲r	6.7	205	Carvin Minn /Tracy Aroa		e Kicker	F	67	105	Marinal Mina (Marinal Washanda
81 32	Josh Kirk Avery Bachman	Sr. Sr.	6-2 5-10	205 200	Garvin, Minn./Tracy Area Saint Peter, Minn./Saint Peter	94	Andrew Abegglen	Fy.	6-3	185	Mound, Minn./Mound-Westonka
Dunt	Return					Snap 72		C	Г 10	200	Coint Datax Minn /Coint Datax
		٢r	5_10	200	Saint Peter Minn /Saint Peter	32 20	Avery Bachman	Sr.	5-10 6-0	200 100	Saint Peter, Minn./Saint Peter

August Raarup

Brady Essig

So. 6-0 190

Eagan, Minn./St. Thomas Academy

So. 5-8 170 Dodge Center, Minn./Triton

28

Holder

17

32 Avery Bachman 5 Brice Panning

Kickoffs

94 Andrew Abegglen Fy. 6-3 185 Mound, Minn./Mound-Westonka

Punter

73 Joe Fortwengler So. 6-3 265 New Ulm, Minn./New Ulm

Sr. 6-3 195

Sr. 5-10 200 Saint Peter, Minn./Saint Peter

Hamburg, Minn./Central

OFFENSE

QB – 3-Quinn Frisell (SR, 6-3, 205), 18-Chad Costello (JR, 6-3, 205) RB – 8-Quran Al-Hameed (JR, 5-8, 185), 25-Mark Munoa (JR, 5-9, 190) WR – 1/13-Josiah Ferguson (JR, 6-1, 180), 81-Colby Zahedi (JR, 5-10, 170) WR – 12-Mike Rodriguez (JR, 5-8, 175), 7-Nate Herber (SO, 5-8, 175) WR – 6-Le'Andre Benion (SR, 5-8, 165), 83-Jacob Klinger (SO, 5-9, 160) WR – 4-Zach Kes (JR, 6-0, 170), 9-Andrew Williams (JR, 6-0, 175) LT – 75-Jacob Weisser (JR, 6-3, 275), 62-Frank Heenie (JR, 6-1, 280) LG – 66-Jack Olsen (SO, 6-3, 300), 60-Josh Anderson (SO, 6-5, 280) C – 72-Paul Lemke (SO, 6-2, 275), 73-Evan Gray (FY, 6-1, 240) RG – 69-Ben Alexander (JR, 6-0, 245), 67-Jordan Huse (SO, 5-10, 250) RT – 70-Aaron Austin (SR, 6-4, 285), 62-Frank Heenie (JR, 6-1, 280)

DEFENSE

DE – 52-Jared Pope (JR, 5-11, 236), 2-Christopher Oliva (SR, 5-10, 240) NT – 19-Eric Reichwaldt (SR, 6-2, 250), 98-Isaac Mamboleo (SO, 6-1, 225) NG – 90-Tony Neve (JR, 6-0, 285), 97-Quinten Arndt (FY, 5-10, 250) DE – 96-Shaquille Young (FY, 6-0, 220), 54-Dylan Lentz (FY, 6-1, 233) SLB – 31-Camdin Carlson-Mathies (SO, 5-10, 175), 17-Tony Moonen (SR, 5-10, 192) MLB – 57-Derek Glynn (SR, 6-2, 237), 40-Chris Hance (FY, 5-11, 195) WLB – 50-Lorenzo Hernandez (SR, 6-0, 205), 89-Marcus Santillana (FY, 5-11, 185) S – 21/27-Hunter Bradford (FY, 5-11, 190), 22-Dylan Hein (SO, 6-2, 180) S – 38-Collin Feld (SR, 5-7, 165), 47-Tyler Oenes (SR, 5-9, 160) CB – 23-Steven Edwards Jr. (SR, 6-0, 186), 34-Jeff McDonald (FY, 5-10, 175) CB – 28-Austin Kincade (SR, 5-10, 165), 14-Kyle McDonough Jr. (FY, 6-0, 190)

SPECIALISTS

K – 12-Mike Rodriguez (JR, 5-8, 175)

H – 18-Chad Costello (JR, 6-3, 205), 34-Jeff McDonald (FY, 5-10, 175)

SS/LS -- 52-Jared Pope (JR, 5-11, 236)

P – 12-Mike Rodriguez (JR, 5-8, 175), 98-Isaac Mamboleo (SO, 6-1, 225)

KR – 6-Le'Andre Benion (SR, 5-8, 165), 8-Quran Al-Hameed (JR, 5-8, 185)

PR - 22-Dylan Hein (SO, 6-2, 180), 6-Le'Andre Benion (SR, 5-8, 165)

NOTE: Players with two numbers are listed with home (maroon) number first, road (white) number second.

GAME NOTES

SCOUTING THE GUSTIES

Gustavus is coming off one of their most dominating performances in recent history as they nabbed a 69-21 win over Hamline Saturday. The Gusties put up 606 yards of total offense and scored touchdowns on their first 10 possessions to secure the win.

Gustavus signal caller Michael Veldman is currently atop of the MIAC through six games with 326.0 pass yards per game, and is tied with 19 touchdowns. Brice Panning and Josh Kirk have been the top two targets for Veldman with Panning being tied for third in the nation with 12 touchdown receptions, while Kirk lead the MIAC with 124.5 receiving yards per game. David Peal has been the team's top ball carrier, taking 64 carries for 231 yards and eight touchdowns, with his eight scores tied for the most in the conference.

Jake Boykin and Zach Jakes have led the Gustavus defense thus far, totaling 38 and 36 tackles, respectively, with Jakes notching a team high 5.0 tackles for loss and 2.0 sacks. Jake Krull has been the teams top tackler in the secondary with 30 tackles to go along with an interception.

SCOUTING THE AUGGIES

Augsburg comes into the contest most recently falling to Carleton 42-19 Saturday. The Auggies were able to jump out to 13-12 lead in the contest but 30 unanswered points for the Knights pushed them to victory.

Quinn Frisell quarterbacks the Augsburg offense, although he has missed a few games this year due to injury. The senior is 66-for-112 for 777 yards, throwing six touchdowns and two interceptions. His top target has been Josiah Ferguson, who has 23 catches for 283 yards and three touchdowns, while Le'Andre Benion has grabbed 17 passes for 196 yards and two scores. Quran Al-Hameed leads the rushing attack with 77 carries for 326 yards and four touchdowns.

On defense, Derek Glynn leads the team and conference with 81 total tackles, 15 above the next MIAC individual. He is the only individual in the conference averaging double-digit tackles a game with 11.6 and both his solo (31) and assisted (50) tackle marks are tops in the MIAC. Shaquille Young has been a force on the defensive front, notching 4.0 tackles, a sack, and three forced fumbles, while Collin Feld and Steven Edwards Jr. both have two interceptions in the secondary.

THROUGH THE AIR

The Gustavus passing attack has been especially strong in 2019 with a handful of Gustavus players putting themselves in the national spotlight. Michael Veldman has thrown for 326.0 yards per game and 24.3 points responsible for per contest, marks which ranks fifth and sixth in the nation, respectively, while his 19 touchdowns are 13th. Brice Panning and Josh Kirk are also near the top of the NCAA leader-boards, with Panning's 12 touchdowns being the third most, while Kirk's 124.5 receiving yards are 12th.

CHASING PROGRAM HISTORY

The 2015 Gustavus football team had the highest scoring offenses in program history, scoring 428 points in 10 contests for an average of 42.8 per game. The 2019 team is just behind that mark as they are currently at 41.5. In 2015 Gustavus once again relied heavily on the pass, as they threw for over 300 yards a game, but they also had three rushers average 40-plus yards per game, as they went 7-3 on the year and 5-3 in the MIAC, scoring at least 40 points in each of their wins.

THE SERIES

Saturday's contest marks the 78th all-time meeting between the two teams with Gustuavus holding a 59-18 advantage. The last time Augsburg defeated Gustavus was in the 2013 season when the Gusties fell in Minneapolis 19-16. In the last five Gustavus victories over the Auggies, the Black and Gold is averaging 46.6 points per game, while allowing 24.6 points per game.

FOLLOW THE GUSTIES ON KNUJ

KNUJ AM 860 out of New Ulm, Minn. once again broadcasts all 10 Gustavus regular season games this year. The voice of the Golden Gusties, Tom Wheeler, handles the play-by-play duties for the 13th consecutive season. Wheeler is once again joined by 1984 Gustavus graduate and former Gustie football player Ken Ericson on the live call of this year's games.

Fans can listen to the KNUJ broadcasts on the Internet through the Gustavus Athletics website. Gustavus provides a high definition video stream of all home games for viewing on your computer, tablet, or smart phone through GameCentral by Stretch Internet. GameCentral is available at portal.stretchinternet.com/gac.



Scout Player of the Week #7 Jesse Moser Fy., Eagle, Colo.



Scout Player of the Week #28 August Raarup So., Eagan, Minn.



Co-Special Teams Player of the Week #19 Anthony Massman So., Sauk Rapids, Minn.



Defensive/Co-Special Teams Player of the Week #32 Avery Bachman Sr., Saint Peter, Minn.



Co-Offensive Player of the Week #2 David Peal So., Worchester, Mass.



Co-Offensive Player of the Week #29 Dalton Thelen So.., Cold Spring, Minn.

2019 GUSTAVUS COMBINED STATS

The Automated ScoreBook Gustavus Adolphus Combined Team Statistics (as of Oct 25, 2019) All games

Sep 07, 2019 MA Sep 14, 2019 at * Sep 21, 2019 at * Sep 28, 2019 #13 * Oct 12, 2019 at	ponent NRTIN LUTHER UW-Stout #4 Saint John's Un 3 BETHEL Concordia-M'head MLINE	W W L L W W	Score 50-19 41-31 21-33 33-35 35-28 69-21	Att. 1789 1378 8290 4195 3211 1371	Record: All games Conferen Non-Con Team St FIRST D Rushing
Rushing David Peal Dalton Thelen Dalton Hermes Brayton Finch Anthony Massman Jakob Costley Todd Johnson Jr Brice Panning Josh Kirk Kevin Durham Jr Avery Bachman Hunter O'Bert Total Opponents	gp att gair 6 64 247 6 44 177 3 12 4' 6 3 25 5 1 2' 4 10 2' 5 1 1' 6 2 1' 6 2 1' 6 2 1' 6 2 1' 6 2 1' 6 188 696 6 248 1017	$\begin{array}{cccccccccccccccccccccccccccccccccccc$	avg td lg 3.6 8 28 3.6 1 16 3.3 1 10 9.0 0 16 21.0 0 21 2.1 0 6 17.0 0 17 6.5 0 14 2.0 0 2 1.5 1 2 1.0 1 1 2.7 16 28 3.7 13 26	avg/g 38.5 26.5 13.3 4.5 4.2 5.2 3.4 2.2 1.3 2.0 0.5 0.2 85.7 154.0	Passing Penalty RUSHIN Rushing Averagi TDs Ru PASSING Comp-4 Averagi Averagi Averagi TDs Pa TOTAL (Averagi Averagi Averagi Averagi
Passing Michael Veldman Brett Hufendick Total Opponents	6 176.04 12 4 156.95 6 175.01 13	mp-att-int pc 27-192-8 66.1 7-11-1 63.0 34-203-9 66.0 3-149-6 55.1	1 1956 19 6 146 0 0 2102 19	lg avg/g 78 326.0 51 36.5 78 350.3 57 168.7	KICK RE PUNT R INT RET FUMBLE PENALT PUNTS-
Receiving Brice Panning Josh Kirk Brayton Finch Dalton Thelen Brady Essig David Peal Todd Johnson Jr Anthony Massman Hunter O'Bert Ethan Sindelir Zach Jakes Quintin Morris Cameron Witt Total Opponents	gp no. yds 6 41 650 6 40 741 6 21 245 6 10 105 6 6 74 6 21 245 6 10 105 6 6 74 6 3 80 5 3 54 5 3 33 5 2 64 4 2 24 6 1 10 1 1 6 6 134 2102 6 83 1012	$\begin{array}{cccccccccccccccccccccccccccccccccccc$	lg avg/g 37 108.3 78 124.5 41 40.8 20 17.5 22 12.3 56 13.3 35 10.8 19 7.4 44 12.8 14 6.0 10 1.7 6 6.0 6 1.5 78 350.3 57 168.7		TIME OF 3RD-DO 4TH-DO Interceptii Kaleb Sc Austin Fe Jake Krul Graham I Avery Ba Punting Joe Fortv Punt Retu Avery Ba Brice Par
Field Goals	fg pct. 0	1-19 20-29 30	-39 40-49 50	-99 lg blk	Clifford N John Kro
Scoring Brice Panning David Peal Michael Veldman Josh Kirk Andrew Abegglen Dalton Thelen Brayton Finch Jacob Lamb Avery Bachman Zach Jakes Dalton Hermes Nicholas Negron Hunter O'Bert Total Opponents	2 - 2 - 1 - 1 - 1 - 1 - 1 - 36 - 2	PAT kick rush r - 1-1 5-17 - 0-12 - 5-29 1-1 9-21 -	cv pass dxp 1 - - - - - - - - 1 - - 1 - - 1 - - - - - - - - - - - - - - - - - - - - 3 3-6 - 1 1-3 1	saf pts - 74 - 48 - 20 - 15 - 14 - 12 - 10 - 6 - 6 - 6 - 6 - 6 - 6 - 6 - 249 - 167	Kaleb Sc Total Opponen Kick Retu Brady Es Dalton TI Josh Kirk Avery Ba David Pe Kaikea G Noah De Cameron Kaleb Sc Brice Par Total Opponen
Score by Quarters Gustavus Adolphus	1st 2nd 58 89	48 54	от Total 0 249		All Purpos Josh Kirk
Opponents	42 37	33 55	0 167		Brice Par Dalton Th David Pa

Record: All games Conference Non-Conference	Overa 4-2 2-2 2-0	2	ome 2-1 1-1 1-0	Away 2-1 1-1 1-0	Neutral 0-0 0-0 0-0
Team Statistics FIRST DOWNS Rushing Passing Penalty RUSHING YARDAY Rushing Attempts Average Per Rush Average Per Gam TDs Rushing PASSING YARDAC Comp-Att-Int Average Per Pass Average Per Catcl Average Per Gam TDS Passing TOTAL OFFENSE Average Per Play Average Per Gam KICK RETURNS: # PUNT RETURNS: # FUMBLES-LOST PENALTIES-Yards PUNTS-AVG TIME OF POSSES 3RD-DOWN Convert	e GE -Yards #-Yards Yards Yards	me	2	GAC 141 37 90 14 514 188 2.7 85.7 16 2102 203-9 10.4 15.7 350.3 19 2616 6.7 436.0 3-432 6-46 6-47 9-4 0-429 6-34.9 29:27 37(69)	OPP 110 51 48 11 924 248 3.7 154.0 13 1012 83-149-6 6.8 12.2 168.7 11 1936 4.9 322.7 28-539 8-43 9-112 8-44 3-112 8-44 3-122 8-43 9-112 8-43 9-112 8-43 8-43 9-112 8-43 9-112 8-43 8-43 8-43 8-43 8-43 8-43 8-43 8-43
4TH-DOWN Conve Interceptions Kaleb Scott Austin Fest Jake Krull Graham Nistler Avery Bachman		io. yds 2 0 1 0 1 16 1 14 1 17	0.0 0.0 16.0 14.0	7/13 td lg 0 0 0 0 0 16 0 14 0 17	11/16
Punting Joe Fortwengler	no 16		avg Ig 4.9 49		i20 50+ blk 3 0 0
Punt Returns Avery Bachman Brice Panning Clifford McDonald John Krohn Kaleb Scott Total Opponents	n	io. yds 2 12 1 4 1 0 1 5 1 25 6 46 8 43	6.0 4.0 0.0 5.0 25.0 7.7	td lg 0 12 0 4 0 0 0 5 0 0 0 12 0 12 0 12 0 14	
Kick Returns Brady Essig Dalton Thelen Josh Kirk Avery Bachman David Peal Kaikea Gonsales Noah Decker Cameron Witt Kaleb Scott Brice Panning Total Opponents	2	6 83	21.7 13.8 42.0 5.0 16.0 12.0 8.0 17.0 13.0 0.0 18.8	td lg 0 29 0 20 0 81 0 50 0 16 0 12 0 8 0 17 0 13 0 0 0 81 0 72	
All Purpose Josh Kirk Brice Panning Dalton Thelen David Peal Brayton Finch Total Opponents	g rush 6 8 6 13 6 159 6 231 6 231 6 514 6 924	3 747 3 650 9 105 105 80 7 245 4 2102	4 0 0 46 4	kr ir 126 0 0 0 83 0 16 0 0 0 132 47 539 112	total avg/g 881 146.8 667 111.2 347 57.8 327 54.5 272 45.3 3141 523.5 2630 438.3

THE LAST TIME IT HAPPENED...

Individual Rushing

100+ Yards: 155 - Karim Ortiz vs. Hamline (9/24/16) 200+ Yards: 200 - Karim Ortiz vs. St. Olaf (10/28/17) 3+ Touchdowns: 3 - Luke Martinez vs. Westminster (9/3/16)

4+ Touchdowns: 4 - Jeffrey Dubose vs. Carleton (11/9/13)

Run of 50+ Yards: 62 - David Peal vs. Carleton (10/27/18)

30+ Carries: 34 - Karim Ortiz vs. Hamline (9/24/16) Opponent 100+ Yards: 100 - Khayleb Willis, 166 (11/10/18)

Individual Passing

300+ Yards: 405 - Michael Veldman vs. Concordia (10/12/19)

400+ Yards: 405 - Michael Veldman vs. Concordia (10/12/19)

500+ Yards: 504 - Mitch Hendricks vs. Augsburg (9/27/14)

30+ Completions: 33 - Michael Veldman vs. Saint John's (9/21/19)

50+ Attempts: 54 - Mitch Hendricks vs. Concordia (11/8/14)

4+ Touchdowns: 4 - Michael Veldman vs. Bethel (9/28/18)

5+ Touchdowns: 7 - Mitch Hendricks vs. Augsburg (9/27/14)

6+Touchdowns: 7 - Mitch Hendricks vs. Augsburg (9/27/14)

Opponent 300+ Yards: 300 - Jackson Erdmann, Saint John's (10/21/19)

Individual Receiving

100+ Yards: 157 - Josh Kirk vs. Hamline (10/19/19) 200+ Yards: 233 - Josh Kirk vs. Concordia (10/12/19) 3+ Touchdowns: 3 - Brice Panning vs. Martin Luther (9/7/2019) Reception of 50+ Yards: 51 - Josh Kirk vs. Hamline (10/19/19) 10+ Receptions: 11 - Jamison Beulke vs. St. Thomas (11/3/18) Multiple Players w/100+ Receiving Yards: Josh Kirk

(157), Brice Panning (144) Josh Kirk vs. Hamline (10/19/19)

Opponent 100+ Yards: 113 - TJ Hodge, Saint John's (9/21/19)

Individual Special Teams

Punt Return TD: Brice Panning vs. Hamline (10/13/18)

Kickoff Return TD: Greg Lane vs. Concordia (11/14/09)

Blocked Punt Return TD: Jordan Kahlow vs. Hamline (10/13/18)

Field Goal of 40+ Yards: 42 - Tom Huepenbecker vs. Mayville (9/17/11)

Field Goal of 50+ Yards: 52 - Ryan Boutwell vs. Macalester (9/20/97)

Punt of 60+ Yards: 61 - Brayton Finch vs. Augsburg (10/20/18)

Punt of 70+ Yards: 74 - Shane McClinton vs. St. Thomas (10/5/96)

Opponent Punt Return TD: Zach Schwalback, Hamline (9/19/15)

Opponent Kick Return TD: Joel Koenecke, Bethel (10/14/17)

Individual Defense

2+ Interceptions: 2 - Michael Hintze vs. Bethel (11/1/14) 3+ Interceptions: 3 - Mike Fabel vs. Concordia (11/15/08) Interception Return TD: Jordan Kahlow vs. St. Olaf (10/28/17) Fumble Return TD: Nicolas Negron vs. Martin Luther (9/7/2019) 3+ Sacks: 3.0 - Andrew Lonneman vs. Simpson (9/8/12)

Team Rushing

200+ Yards: 200 vs. Hamline (10/19/19) 300+ Yards: 320 vs. St. Olaf (9/22/12) Fewer Than 100 Yards: 56 vs. Concordia (10/12/19) Negative Yards: -40 vs. Saint John's (9/21/19) Multiple Players w/100+ Yards: Jeffrey Dubose (131) and Muresuk Mena (116) vs. Hamline (9/29/12) 4+ Touchdowns: 7 vs. Concordia (10/12/19) 5+ Touchdowns: 7 vs. Concordia (10/12/19) 50+ Carries: 54 vs. St. Thomas (10/11/03) Opponent 200+ Yards: 228 vs. Concordia (10/12/19) Opponent 300+ Yards: 400 vs. Concordia (10/1/16) Opponent Fewer than 100 Yards: 48 vs. Carleton (10/27/18) Opponent Negative Yards: -16 vs. Macalester (9/25/99)

Team Passing

300+ Yards: 406 vs Hamline (10/19/19) 400+ Yards: 406 vs Hamline (10/19/19) Fewer Than 100 Yards: 77 vs. St. Olaf (9/22/12) 30+ Completions: 33 vs. Saint John's (9/21/19) 50+ Attempts: 55 vs. Concordia (11/8/14) 4+ Touchdowns: 4 vs. Bethel (9/28/19) 5+ Touchdowns: 5 vs. Hamline (9/23/17) 6+ Touchdowns: 7 vs. Augsburg (9/27/14) Opponent 300+ Yards: 335 vs. Saint John's (9/21/19) Opponent 400+ Yards: 451 vs. Augsburg (9/16/17) Opponent Fewer Than 100 Yards: 0 vs. Concordia (10/12/19)

Team Scoring

40+ Points: 69 vs Hamline (10/19/19) 50+ Points: 69 vs Hamline (10/19/19) 60+ Points: 69 vs Hamline (10/19/19) Opponent 40+ Points: 45 vs. Saint John's (9/15/18) Opponent 50+ Points: 58 vs. St. Thomas (11/4/17) Was Shut Out: 9/22/18 vs. Bethel (0-31) Shut Out Opponent: 10/20/18 vs. Augsburg (42-0)

Team Offense

400+ Total Yards: 606 vs Hamline (10/19/19) 500+ Total Yards: 606 vs Hamline (10/19/19) 600+ Total Yards: 606 vs Hamline (10/19/19) Fewer Than 100 Total Yards: 1 vs. St. Thomas (11/4/17)

Team Defense

Opponent Fewer Than 150 Yards: 58 vs. Carleton (10/4/14) Opponent More Than 400+ Yards: 459 vs. Saint John's (9/21/19) Opponent More Than 500+ Yards: 550 vs. St. Thomas (11/4/17)

Overtime

Win: 23-20 vs. Saint John's 20T (11/2/13) Loss: 23-24 vs. UW-Stout (9/8/18)

GUSTAVUS HEAD COACH PETER HAUGEN



Hometown • Minneapolis, Minn.

Education

Bachelor's Degree: Physical Education (Bethel '91)
Master's Degree: Educational Leadership (Bethel '98)
Educational Administrative Licensure K-12 (Saint Mary's '07)

Coaching

1992-93: Offensive Line Coach, Bethel University
1994-2008: Head Coach, Washburn High School
2009-present: Head Coach, Gustavus Adolphus College

Year-by-Year at Gustavus

Year	Overall	MIAC	Conf. Finish
2009	4-6	3-5	7th
2010	4-6	3-5	6th
2011	2-8	2-6	7th
2012	3-7	2-6	7th
2013	6-4	4-4	5th
2014	6-4	4-4	5th
2015	7-3	5-3	3rd
2016	5-5	3-5	5th
2017	5-5	4-4	5th
2018	6-4	5-3	4th
2019	4-2	2-2	
Total	52-54	37-47	

11th season as Gustavus Head Coach

- 52-54 overall record
- 37-47 MIAC record
- 2015 MIAC Co-Coach of the Year
- 2 All-America selections
- 2 CoSIDA Academic All-America selections
- 27 All-Conference selections

Peter Haugen, a native of Minneapolis and a 1991 graduate of Bethel University, is in his 11th year as head football coach at Gustavus Adolphus College for the 2019 season.

Last season, the Gustavus football team posted a 6-4 overall record with a MIAC mark of 5-3. After a 1-3 start to the 2018 campaign, the Gusties rallied to win four in a row, averaging a total of 43.25 points per game in that span and allowing just 14.0. The Black and Gold then fell to St. Thomas 14-13 before defeating St. Olaf 29-20 in the snow to finish their season.

In the MIAC's 2018 postseason honors, linebacker Matt Berkner (Sr., Sleepy Eye, Minn.), tight end Brayton Finch (Jr., Mount Morris, III.), wide receiver Brice Panning (Jr., Hamburg, Minn.), and quarterback Michael Veldman (Jr., Becker, Minn.) earned first team all-conference honors. Second team members included Jordan Kahlow (Sr., Le Sueur, Minn.), Brady Miller (Sr., Delano, Minn.), and Blake Sikes (Jr., Valrico, Fla.). In addition, Dutch Claybaugh (Sr., Kaneohe, Hawaii), Zeke Erickson (Jr., Clarks Grove, Minn.), and Josh Kirk (Jr., Garvin, Minn.) were named honorable mention honors.

In 10 seasons at the head of the Gustavus Adolphus football program, Haugen has compiled an overall record of 50-52 and a MIAC record of 35-45.

Haugen, who was the head football coach at Washburn High School for 15 years prior to coming to Gustavus, compiled an overall record of 111-44 during that span, while winning 11 league championships and posting a league record of 76–8. He directed the Millers to the Class AAAA quarterfinals in 2007 finishing with a mark of 9–3. In his last season as the Millers' head coach, Haugen's squad posted a mark of 8–2. While building the program at Washburn, Haugen increased player participation from 35 players in 1994 to 110 players in 2008. He also implemented academic monitoring and meal programs for student-athletes as well as creating and directing the highly successful Washburn Athletic Leadership Academy. He has also served as the chair of the Minneapolis Football Conference and he is an active clinician working at many local and regional clinics including the NIKE Coach of the Year clinic. Haugen was also a member of the Metro coaching staff for the Minnesota All-Star game in 1998. He started his coaching career at his alma mater, serving as the offensive line coach during the 1992 and 1993 seasons.

A three-sport standout at Bethel, Haugen was a starting tight end on the football team, a starting goaltender on the hockey team, and a starting catcher on the baseball team in the late '80s and early '90s. In his senior year, he earned all-conference honors in football, and was selected Most Valuable Player of the hockey team.

Haugen became the 17th head coach in the 101-season history of Gustavus football in 2009. The Golden Gusties have a long and storied football tradition that includes 22 MIAC titles. The program ranks in the top-50 all-time in Division III (out of 235 institutions) with a 58.0 winning percentage (496–356–21). Last season, the Gusties joined an elite group of 58 NCAA Division III institutions whose football teams have won 500 games.

Along with great teams, Gustavus has also been blessed with many outstanding individual players, which includes 25 players who have received All-America honors, 11 who have received CoSIDA Academic All-America honors, and five who have received NCAA Postgraduate Scholarships.

Peter, and his wife, Brenda live in St. Peter and have three children, Zeke, Zoe, and Zetta.

2019 GUSTAVUS ASSISTANT COACHES

CHARLIE COSGROVE CO-OFFENSIVE COORDINATOR, OFFENSIVE LINE

Charlie Cosgrove is in his 11th season on the Gustavus football coaching staff, serving as the team's co-offensive coordinator and offensive line coach for the eighth straight year. Prior to coming to Gustavus, Cosgrove served as a graduate assistant at St. Cloud State University for two years.

A 2005 graduate of St. Cloud State with a degree in mass communications, Cosgrove was a standout defensive end for the Huskie football squad, earning All-Conference honors three times and being named to the National Football Coaches Association All-America Team in 2005. He was also named the North Central Conference Defensive Lineman of the Year his senior season. In St. Cloud State football history, Cosgrove graduated ranked first in tackles for loss (47.5) and quarterback hurries (28), and second in sacks (23.5) and forced fumbles (7).

Charlie lives in St. Peter with his wife, Elizabeth and their two children, Luella and Vincent.

CARLIN SHOEMAKER CO-OFFENSIVE COORDINATOR, QUARTERBACKS

Carlin Shoemaker returns for his eighth season on the Gustavus Adolphus football coaching staff as the co-offensive coordinator and quarterbacks coach.

A 2003 graduate of Bethel High School in Spanaway, Washington, Shoemaker brings an extensive offensive background to the Gustavus coaching staff. Shoemaker completed his undergraduate studies in the spring of 2007, earning a degree in psychology from Kenyon College. While at Kenyon, Shoemaker went on to have one of the best receiving careers in the history of Lords football. A twotime captain in 2006 and 2007, Carlin made a total of 239 catches for 3,000 yards with 18 receiving touchdowns over his four-year career. His 239 receptions rank second all-time at Kenyon, while his total yards mark ranks third. To go along with his offensive production, he is also the program's top kick returner, recording 93 returns for 1,873 yards. A three-time All North Coast Athletic Conference (NCAC) performer in 2004, 2006, and 2007, Carlin concluded his career by being named the team's MVP his senior season.

Following his playing career at Kenyon, Shoemaker served as a graduate assistant coach at St. Cloud State University from 2008 to 2010. While on staff at St. Cloud State, he served as the wide receivers coach. Shoemaker made his way into the MIAC with Carleton College in 2010 where he served as the quarterbacks coach. After a year in Northfield and prior to taking the job at Gustavus, he took a position as the co-offensive coordinator at his alma mater, Kenyon, for the 2011 season.

Carlin currently resides in St. Peter with his wife, Courtney, and daughter, Sloan.

LUCAS KLEINSCHRODT DEFENSIVE COORDINATOR, LINEBACKERS

Lucas Kleinschrodt begins his fourth season on staff for the Gustavus Adolphus football team in 2019, and third season as the defensive coordinator.

A native of Alden, Minnesota, Kleinschrodt graduated from Alden-Conger High School in 2010. From there, Lucas attended Gustavus where he graduated in 2013 with an undergraduate degree in Health Fitness. After graduating from Gustavus, he worked as a graduate assistant football coach at Augustana University from 201415 working with defensive backs. Kleinschrodt most recently coached at South Dakota State University as Quality Control working with the linebackers from Feb. 2016 to July 2016.

Kleinschrodt was a four-year letterwinner for the Gusties as a linebacker. He recorded 146 tackles in 38 career games at Gustavus, ranking fifth on his team with a career-high 42 tackles his senior season in 2013. He finished his career with three interceptions, two fumble recoveries, four pass break-ups and four tackles for loss.

Kleinschrodt currently lives in Chaska with his wife, Ali.

CHRISTIAN WHITE

KICKERS

Christian White is in his 11th year as a coach under head coach Peter Haugen. White, who has assisted the Gustavus football program off and on over the past decade, specifically works with the team's kickers and punters.

A native of Northfield, Minn., White was a four-year member of the Gustavus football team from 1997-2000. A First-Team All-Conference placekicker in 1999, Christian majored in management and earned his degree in 2001 from Gustavus. Following his Gustavus career, White began flight school in Orlando, Fla. in June of 2001. He worked as a flight instructor in Atlanta for a year before taking jobs at Mesaba Airlines and Skyway Airlines of Milwaukee. Christian is currently a pilot for Delta Airlines.

White currently resides in Bloomington, Minn.

ZACH VINE Defensive line

Zach Vine begins his fifth season on the Gustavus Adolphus staff in 2019 as the defensive line coach and strength and conditioning coordinator.

Vine graduated from Gustavus in 2015, majoring in health fitness, and played for the Gustie football team for four seasons. During his time on the gridiron for the Gusties, Vine played in 25 games and started at offensive guard in all 10 games his senior year. During the 2014 season, Vine was a captain and was honored with the Lee Krough Award, MIAC Sportsmanship Award and the Gustavus Servant Leadership Award.

A native of Lino Lakes, Minn. and 2011 graduate of Centennial High School, Zach is a Certified Strength and Conditioning Specialist through the National Strength and Conditioning Association. Aside from his coaching duties at Gustavus, Vine is also a wrestling coach at Saint Peter High School.

Vine lives in Saint Peter with his wife, Liz.

MARC BACHMAN

DEFENSE

Marc (Woody) Bachman is in his eighth season with the Gustie football program in 2019, serving as a defensive backs coach. Prior to taking the job at Gustavus, Bachman was the head football coach at St. Peter High School for 12 seasons and for the past two years was the head coach at Mankato Loyola. Bachman has also served as defensive line coach at Augsburg University and Eden Prairie High School.

A 1988 graduate of Gustavus with majors in history and secondary social studies teaching, Bachman was a four-year member of the football team and was a contributor on the 1987 MIAC Championship team. A Fairmont, Minn. native, Bachman was a three-year letterwinner as a running back and nose guard for the Gusties.

He is currently the operations and maintenance supervisor for the Saint Peter High School District where he coaches girls hockey and track. Bachman also serves as a member of the executive committee for the Minnesota Football Coaches Association.

Marc lives in Saint Peter with his wife Wendy '87 and they have four children, Beau '14, Alina '17, Chloe, and Avery '20.

BRETT AAMOT Running Backs

Brett Aamot is on the Gustavus football staff for the third straight season in 2019. He previously served as an assistant varsity offensive coach for the Willmar Cardinals high school football team from 2009 through 2016, coaching running backs and wide receivers. Aamot is a 1978 graduate of Willmar High School and a 1982 graduate of Gustavus Adolphus College where he played football as a running back and kick returner for head coach Dennis Raarup.

Aamot is the managing partner of Conway, Deuth & Schmiesing, PLLP, a regional public accounting firm headquartered in Willmar, Minn., and lives in Spicer, Minn. with his wife Kathy and their two daughters, Bria and Mariel.

ERIC MATTSON

SAFETIES

Eric Mattson is in his fourth consecutive season on the Gustavus football staff in 2019 as the safeties coach.

Mattson is a 2000 graduate of Gustavus where he played linebacker for the Gusties. After graduating, Mattson earned his master's degree in health fitness at St. Cloud State University. Previously, he was the linebackers coach at Minnetonka High School. Mattson is a native of Carver, Minn., and currently owns Fitness Together in Chanhassen.

LYLE OPDAHL Offensive line

Lyle Opdahl is in his second year with the Gustavus football coaching staff in 2019 as an offensive line coach.

Opdahl graduated from Gustavus in 2013 and spent four years on the Gustie football team as an offensive lineman. Opdahl was a starter throughout his senior season on an offense that averaged over 300 yards per game.

MAURICE STALEY Receivers

Maurice Staley joins the Gustavus coaching staff in 2019 as a wide receivers coach. Staley played two years of Division I collegiate football at the University of Tennessee in 1994 and 1995, catching passes from future NFL Hall of Fame quarterback Peyton Manning. Staley played in 22 games for the Vols with 29 receptions, 352 yards, and a touchdown.

KELVIN MELGAR Defensive backs


Kelvin Melgar is in his first season on the Gustavus football staff in 2019, coaching the defensive backs.

A native of Houston, Texas, Melgar graduated from Houston Baptist University with a degree in kinesiology and wellness management. Melgar was a free safety at Houston Baptist before transitioning to a coach. He spent the past three years as a coach at HBU, producing six All-Conference players, one All-American, and one NFL product. Kelvin lives in Mankato, Minn.

2019 GUSTAVUS ROSTER

No.	Name	Yr.	Pos.	Ht.	Wt.	Hometown/High School	49	Dalton Hermes	Fy.	TE	6-0	206	Oregon, III./Oregon
1	Cameron Witt	So.	WR	6-0	178	Champlin, Minn./Champlin Park	50	Peyton Churchward	Fy.	LB	5-9	200	Rancho Santa Margarita, Calif./Tesoro
1	Kaleb Scott	Jr.	DB	5-11	165	Gardena, Calif./Verbum Dei	51	Robert Walker-Moreno	So.	OL	5-10	295	El Paso, Texas/Eastwood
2	Isaac Erickson-Thoemke		LB	5-11	190	St. Cloud, Minn./Apollo	52	Jacob Just	Fy.	LB	6-0	170	Sioux Falls, S.D./Harrisburg
2	David Peal	So.	RB	5-9	194	Worcester, Mass./Holy Name Central Catholic	53	Isaak Knutson	Fy.	LB	6-1	190	Dodge Center, Minn./Triton
3	Todd Johnson Jr.	Jr.	WR	6-0	160	Minneapolis, Minn./Patrick Henry	54	Sam Jones	Jr.	DL	6-2	288	Jacksonville, Fla./Trinity Christian Academy
4	Nicholas Negron	So.	DB	5-11	195	Garland, Texas/Namaan Forest	55	Shontez Hester	Fy.	LB	5-11	232	Brooklyn Park, Minn./Park Center
4	Michael Veldman	Sr.	QB	6-4	205	Becker, Minn./Becker	56	Tyler Maas	Fy.	LB	5-10	225	Mapleton, Minn./Maple River
5	Adam Solon	Fy.	QB	6-2	180	St. Paul, Minn./Nova	57	Nick Jacques	Sr.	DL	6-1	250	Orono, Minn./Orono
5	Brice Panning	Sr.	WR	6-3	195	Hamburg, Minn./Central	58	Emmual Mensah	Fy.	LB	5-11	222	Blaine, Minn./Blaine
6	Kaikea Gonsales	So.	DB	5-10	185	Kaneohe, Hawaii/University Laboratory School	59	Davis Delaram	Sr.	OL	6-1	295	Apple Valley, Minn./Saint Thomas Academy
7	Kolt Gorg	Sr.	LB	5-10	210	Blue Earth, Minn./Blue Earth Area	60	Sam Stafsholt	Fy.	OL	5-11	290	Andover, Minn./Andover
7	Jesse Moser	Fy.	QB	6-3	190	Eagle, Colo./Eagle Valley	61	Joshua Beiswanger	Fy.	DL	6-0	230	Mankato, Minn./Mankato East
8	Spencer Quiram	Fy.	LB	5-11	178	Mankato, Minn./Mankato East	62	Jordan Grovum	Sr.	OL	6-2	290	Cottage Grove, Minn./Cretin-Derham Hall
8	Brett Hufendick	Jr.	QB	6-2	200	Minneapolis, Minn./Edina	63	Jackson Sud	So.	DL	6-3	240	Andover, Minn./Andover
9	Ethan Hufendick	Fy.	QB	6-2	195	Edina, Minn./Edina	64	Zachary Claassen	Fy.	OL	6-1	271	White Bear Lake, Minn./White Bear Lake
10	Nathan Schroepfer	Jr.	RB	5-11	205	Sleepy Eye, Minn./Sleepy Eye Saint Mary's	65	Mitchell Borchardt	So.	OL	6-4	315	Le Sueur, Minn/.Le Sueur-Henderson
11	Taylor MacDonald	Sr.	DL	5-11	205	Wayzata, Minn./Wayzata	66	Logan Holley	Jr.	OL	5-9	250	Fort Worth, Texas/Southwest Christian
12	Andrew Bradley	So.	DL	6-0	210	Miami, Fla./Monsignor Edward Pace	69	Trevor Sanders	Sr.	OL	6-0	265	Dexter, New Mexico/Dexter
14	Jake Boykin	Sr.	LB	5-11	212	Las Cruces, New Mexico/Centennial	70	Gunnar Johnson	Jr.	0L	6-2	260	Saint Cloud, Minn./Saint Cloud Tech
15	Nick Christensen	Fy.	QB	6-3	185	Spirit Lake, Iowa/Spirit Lake	72	Tommy Bigaouette	Jr.	OL	6-2	260	North Mankato, Minn./Mankato West
16	Zachary Jakes	so.	DL	6-1	240	Mankato, Minn./Mankato West	73	Joe Fortwengler	л. So.	0L OL	6-3	265	New Ulm, Minn./New Ulm
10	Brady Essig	30. So.	WR	5-8	170	Dodge Center, Minn./Triton	74	Blake Sikes	30. Sr.	0L OL	5-10	280	Valrico, Fla./Newsome
17	Carter Kopet	30. So.	QB	6-3	210	Cleveland, Minn./Cleveland	74 75	Oliver Frempong	S0.	DL	5-8	260	Accra, Ghana/Presbyterian Boys Secondary
10 19	Anthony Massman	30. So.	WR	6-1	195	Sauk Rapids, Minn./Sauk Rapids	76	Ben Gilman	30. Sr.	OL	5-8 6-4	300	Lake Crystal, Minn./LCWM
20	Bobby Chancellor	Fy.	DB	6-0	180	Ramsey, Minn./The Blake School	80	Ethan Sindelir	S0.	TE	6-3	240	Wells, Minn./Maple River
20	Clifford McDonald	Sr.	DB	5-7	149	El Paso, Texas/Captain John L. Chapin	81	Josh Kirk	Sr.	WR	6-2	205	Garvin, Minn./Tracy Area
22	John Krohn	Sr.	DL	6-0	240	Richfield, Minn./Richfield	82	Matthew Carreon	Fy.	WR	6-0	150	Houston, Tex./Mount Carmel Academy
23	Jake Krull	Sr.	DB	6-1	195	Plymouth, Minn/Wayzata	83	Zachary Forbrook	So.	WR	6-0	185	Saint Peter, Minn./Mankato East
23	Matthew Montplaisir	Sr.	DB	5-11	188	Buffalo, Minn./Buffalo	84	Jesper Salvarada	50. So.	TE	6-5	235	Inver Grove Heights, Minn./St. Paul Academy
24	Ryan Zamzow	Jr.	DB	5-8	147	Windom, Minn./Windom	85	Jacob Lamb	Sr.	K	5-10	190	Saint Peter, Minn./Saint Peter
26	Landon Rauen	Jr.	LB	5-11	205	Zumbrota, Minn./Zumbrota-Mazeppa	86	Benjamin Kuhnel	Fy.	WR	6-0	165	Granby, Colo./Middle Park
20	Graham Nistler	So.	DB	5-11	179	St. Cloud, Minn./St. Cloud Tech	87	Wyatt Quiring	So.	WR	6-3	170	Fairmont, Minn./Farimont
28	August Raarup	50. So.	DB	6-0	190	Eagan, Minn./St. Thomas Academy	88	Quintin Morris	Fy.	WR	5-6	140	Bloomington, Minn./Bloomington Jefferson
29	Dalton Thelen	So.	RB/WR		160	Cold Spring, Minn./Rocori	89	Seth Zeitchick	Fy.	WR	5-10	155	St. Paul, Minn./Highland Park
30	Max Kahn	Jr.	LB	5-8	195	Medina, Minn./Orono	92	Richard Lopez	Jr.	DL	5-8	220	Buena Park, Calif./Servite
31	Jimmy Heinzen	So.	LB	5-9	220	Elk River, Minn./Elk River	93	Zeke Erickson	Sr.	DL	6-2	270	Clarks Grove, Minn./NRHEG
32	Avery Bachman	Sr.	DB	5-10		Saint Peter, Minn./Saint Peter	94	Andrew Abegglen	Fy.	K	6-3	185	Mound, Minn./Mound-Westonka
33	Ezekiel Sundberg	So.	DB	6-1	187	Lakewood, Colo./Lakewood	97	Seamus Wilson	Sr.	DL	6-0	270	Eagan, Minn./Eagan
34	Jakob Costley	So.	RB	5-7	190	South Lake Tahoe, Calif./South Tahoe	51	Scallas Wilson	51.	DL	00	210	Lugan, Finn, Lugan
35	Kevin Durham Jr.	50. Fy.	RB	5-8	180	Gaylord, Minn./Sibley East							
36	Austin Fest	Sr.	DB	5-11	190	West Des Moines, Iowa/Iowa Valley							
37	Christopher Edlund	Fy.	DL	5-11	190	Saint Charles, III.							
38	Edgar Avila	So.	DB	5-11	184	Worthington, Minn./Worthington							
39	Lucas Oleson	So.	DL	5-11	203	South St. Paul, Minn./South St. Paul							
40	Griffin Schultz	Fy.	DB	5-11	145	Alvarado, Texas/Alvarado							
41	Noah Decker	Jr.	LB	5-11	225	Mapleton, Minn./Maple River							
42	Karl Holman	So.	DB	6-0	175	Northfield, Minn./Northfield							
42	Jake Hintermeister	50. So.	DB	5-11	155	Garfield, Minn./Brandon-Evansville							
44	Brayton Finch	Sr.	TE	6-2	220	Mount Morris, III./Oregon							
44	Payton Simon	Fy.	DB	0-2 5-6	175	Blooming Prairie, Minn./Blooming Prairie							
47	Tamir Beeler	Jr.	LB	5-11	176	Roseville, Minn./Roseville Area							
47	Hunter O'Bert	Jr.	TE	5-10		Eden Prairie, Minn./Eden Prairie							
ΗU	nanter o pert	<i>.</i>		5 10	~~ /								

THE SENIORS



2019 GOLDEN GUSTIE SENIORS

Front row, from left: Brice Panning, Jacob Lamb, Taylor MacDonald, Kolt Gog, Nick Jacques, Head Coach Peter Haugen, Avery Bachman, Jake Boykin, Brayton Finch, Blake Sikes, Josh Kirk

Back row, from left: Clifford McDonald, Matthew Montplaisir, Seamus Wilson, John Krohn, August Raarup, Oliver Frempong, Ben Gilman, Zeke Erickson, Jake Krull, Jordan Grovum, Michael Veldman, David Delaram, Robert Walker-Moreno, Trevor Sanders

MICHAEL VELDMAN

Quarterback



Height: 6-4 | Weight: 205 Becker, Minn. Becker High School

Senior quarterback majoring in management... 2015 graduate of Becker High School ... son of Gregg and Stacy Veldman of Becker, Minn.

BRICE PANNING

Wide Receiver



Height: 6-3 | Weight: 195 Hamburg, Minn. Central High School

Senior wide receiver majoring in exercise physiology... 2016 graduate of Central High School... son of Randy and Terri Panning of Hamburg, Minn.

KOLT GORG

Linebacker



Height: 5-10 | Weight: 210 Blue Earth, Minn. Blue Earth Area High School

Senior linebacker majoring in nursing and psychological science... 2016 graduate of Blue Earth Area High School... son of Adam Gorg of Blue Earth, Minn. and Michelle Tesch of Granada, Minn.

TAYLOR MACDONALD

Defensive End



Height: 5-11 | Weight: 210 Wayzata, Minn. Wayzata High School

Senior defensive end majoring in psychological science... 2016 graduate of Wayzata High School... son of Ryan MacDonald of Plymouth, Minn. and Aude MacDonald of Wayzata, Minn.

JAKE BOYKIN

Linebacker



Height: 5-11 | Weight: 210 Las Cruces, N.M. Centennial High School



Senior inside linebacker majoring in chemistry... 2016 graduate of Centennial High School... son of Ken and Kim Boykin of Las Cruces, N.M.

CLIFFORD MCDONALD

Defensive Back



El Paso, Texas Captain John L. Chapin High School

Height: 5-7 | Weight: 149

Senior defensive back majoring in art studio... 2016 graduate of Captain John L. Chapin High School... son of Clifford McDonald of Chester, Va. and Jonnae Nerman of El Paso, Texas

JOHN KROHN

Defensive Line



Height: 6-0 | Weight: 240 Richfield, Minn. Richfield High School

Senior defensive lineman majoring in exercise physiology and athletic training ... 2015 graduate of Richfield High School... son of Steve and Carol Krohn of Richfield, Minn.

JAKE KRULL





Height: 6-1 | Weight: 195 Plymouth, Minn. Wayzata High School

Senior defensive back majoring in management... 2016 graduate of Wayzata High School... son of Jarrod and Diane Krull of Plymouth, Minn.

MATTHEW MONTPLAISIR





Height: 5-11 | Weight: 188 Buffalo, Minn. Buffalo High School



Senior defensive back majoring in exercise physiology and management... 2016 graduate of Buffalo High School... son of Dennis and Diane Montplaisir of Buffalo, Minn.

AVERY BACHMAN

Linebacker



Height: 5-10 | Weight: 200 Saint Peter, Minn. Saint Peter High School

Senior defensive back majoring in management... 2016 graduate of Saint Peter High School... son of Marc and Wendy Bachman of Saint Peter, Minn.

BRAYTON FINCH

Tight End



Height: 6-2 | Weight: 220 Mount Morris, Ill. Oregon High School

Senior tight end and kicker majoring in environmental studies, geography, and public accounting... 2016 graduate of Oregon High School... son of Lou and Jaime Finch of Mount Morris, Ill.

ROBERT WALKER-MORENO

Offensive Lineman



Height: 5-10 | Weight: 295 El Paso, Texas Eastwood High School

Senior offensive lineman majoring in political science... 2016 graduate of Eastwood High School... son of Robert Moreno and Mona Walker of El Paso, Texas

NICK JACQUES

Defensive Lineman

Height: 6-1 | Weight: 250 Orono, Minn.



Orono, Minn. Orono High School Senior defensive lineman majoring in

Senior defensive lineman majoring in athletic training... 2016 graduate of Orono High School... son of Alistair and Karen Jacques of Orono, Minn.

DAVIS DELARAM

Offensive Lineman



Height: 6-1 | Weight: 295 Apple Valley, Minn. Saint Thomas Academy



Senior offensive lineman majoring in physics... 2016 graduate of Saint Thomas Academy... son of Bijan and Karen Delaram of Apple Valley, Minn.

JORDAN GROVUM

Offensive Lineman



Height: 6-2 | Weight: 290 Cottage Grove, Minn. Cretin-Derham Hall

Senior offensive lineman majoring in classics and biochemistry & molecular biology... 2016 graduate of Cretin-Derham Hall... son of Margie Grovum of Cottage Grove, Minn.

TREVOR SANDERS

Offensive Lineman



Height: 6-0 | Weight: 265 Dexter, N.M. Dexter High School

Senior offensive lineman majoring in exercise physiology... 2016 graduate of Dexter High School... son of Jared and Vanessa Sanders of Dexter, N.M.

BLAKE SIKES

Offensive Lineman



Height: 5-10 | Weight: 280 Valrico, Fla.





Senior offensive lineman majoring in communication studies... 2016 graduate of Newsome High School... son of Lee and Cheryl Sikes of Las Vegas, N.V.

OLIVER FREMPONG

Defensive Lineman



Height: 5-8 | Weight: 260 Accra, Ghana Presbyterian Boys Secondary



Senior defensive lineman majoring in mathematics, geography, and computer science... 2016 graduate of Presbyterian Boys Secondary... son of Agyapong Frempong and Adwoa Obenewaa Frempong of Berlin, Germany





BEN GILMAN

Offensive Lineman



Height: 6-4 | Weight: 300 Lake Crystal, Minn. LCWM High School



Senior offensive lineman majoring in geology... 2016 graduate of Lake Crystal Wellcome Memorial High School... son of Dav

of Lake Crystal Wellcome Memorial High School... son of Dave and Amanda Gilman of Lake Crystal, Minn.

JOSH KIRK Wide Receiver



Height: 6-2 | Weight: 205 Garvin, Minn. Tracy Area High School

Senior wide receiver majoring in exercise physiology... 2016 graduate of Tracy Area High School... son of David Kirk of Balaton, Minn. and Danelle Taveirne of Garvin, Minn.

JACOB LAMB





Height: 5-10 | Weight: 190 Saint Peter, Minn. Saint Peter High School



Senior kicker majoring in management... 2016 graduate of Saint Peter High School... son of Bob and Dana Lamb of Madison Lake, Minn.

ZEKE ERICKSON

Defensive Lineman



Height: 6-2 | Weight: 270 Clarks Grove, Minn. NRHEG High School

Senior defensive lineman majoring in management and public accounting... 2016 graduate of New Richland-Hartland-Ellendale-Geneva High School... son of James Erickson of Ellendale, Minn. and Nikki Erickson of Clarks Grove, Minn.

SEAMUS WILSON

Defensive Lineman



Height: 6-0 | Weight: 270 Eagan, Minn. Eagan High School



Senior defensive lineman majoring in economics... 2016 graduate of Eagan High School... son of Metta and Steve Wilson of Eagan, Minn.

PLAYERS BY POSITION


OFFENSIVE LINE

Front row, from left: Spencer Kuhn, Tommy Bigaouette, Davis Delaram, Jordan Grovum, Blake Sikes, Trevor Sanders, Logan Holley

Back row, from left: Gunnar Johnson, Joe Fortwengler, Zachary Claassen, Coach Lyle Opdahl, Coach Charlie Cosgrove, Mitchell Borchardt, Robert Walker-Moreno, Sam Stafsholt











DEFENSIVE LINE

Front row, from left: Zachary Jakes, Richard Lopez, John Krohn, Taylor MacDonald, Nick Jacques, Zeke Erickson, Seamus Wilson, Lucas Oleson, Jimmy Heinzen

Back row, from left: Andrew Bradley, Spencer Quiram, Shontez Hester, Oliver Frempong, Coach Zach Vine, Ben Gilman, Sam Jones, Jackson Sud, Joshua Beiswanger (not pictured: Coach Mark Bachman)

DEFENSIVE BACKS

Front row, from left: Clifford McDonald, August Raarup, Jake Krull, Matthew Montplaisir, Jake Hintermeister, Graham Nistler, Austin Fest, Payton Simon, Coach Alexander Vang

Back row, from left: Kaikea Gonsales, Ezekiel Sundberg, Ryan Zamzow, Kaleb Scott, Coach Kelvin Melgar, Griffin Schultz, Karl Holman, Edgar Avila, Bobby Chancellor

LINEBACKERS

Front row, from left: Nicolas Negron, Tamir Beeler, Kolt Gorg, Avery Bachman, Jake Boykin, Nathan Schroepfer, Landon Rauen, Tyler Maas

Back row, from left: Isaak Knutson, Jacob Just, Isaac Erickson-Thoemke, Coach Lucas Kleinschroodt, Max Kahn, Noah Decker, Peyton Churchward, Adam Morken

RUNNING BACKS

Front row, from left: Dalton Thelen, Jakob Costley, Kevin Durham Jr., David Peal

Back row, from left: Carter Kopet, Coach Brett Aamot, Dalton Hermes


QUARTERBACKS

Front row, from left: Nick Christensen, Coach Carlin Shoemaker, Michael Veldman

Back row, from left: Adam Solon, Ethan Hufendick, Jesse Moser, Brett Hufendick









RECEIVERS

Front row, from left: Wyatt Quiring, Zachary Forbrook, Brice Panning, Josh Kirk, Cameron Witt, Brady Essig, Todd Johnson Jr.

Back row, from left: Quintin Morris, Matthew Carreon, Anthony Massman, Coach Maurice Staley, Benjamin Kuhnel, Seth Zeitchick

TIGHT ENDS

From left: Hunter O'bert, Brayton Finch, Coach Peter Haugen, Jesper Salverda, Ethan Sindelir

SPECIALISTS

Front row, from left: Dalton Thelen, Avery Bachman, Jacob Lamb, Seamus Wilson

> Back row, from left: Brady Essig, Brayton Finch, Coach Peter Haugen, August Raarup, Joe Fortwengler (not pictured: Coach Mark Bachman)

The Automated ScoreBook Gustavus Adolphus Overall Team Statistics (as of Oct 25, 2019) All games

Team Statistics	GAC	OPP
SCORING	249	167
Points Per Game	41.5	27.8
Points Off Turnovers	20	54
FIRST DOWNS	141	110
Rushing	37	51
Passing	90	48
Penalty	14	11
RUSHING YARDAGE	514	924
Yards gained rushing	696	1017
Yards lost rushing	182	93
Rushing Attempts	188	248
Average Per Rush	2.7	3.7
Average Per Game	85.7	154.0
TDs Rushing	16	13
PASSING YARDAGE	2102	1012
Comp-Att-Int	134-203-9	83-149-6
Average Per Pass	10.4	6.8
Average Per Catch	15.7	12.2
Average Per Game	350.3	168.7
TDs Passing	19	11
TOTAL OFFENSE	2616	1936
Total Plays	391	397
Average Per Play	6.7	4.9
Average Per Game	436.0	322.7
KICK RETURNS: #-Yards	23-432	28-539
PUNT RETURNS: #-Yards	6-46	8-43
INT RETURNS: #-Yards	6-47	9-112
KICK RETURN AVERAGE	18.8	19.2
PUNT RETURN AVERAGE	7.7	5.4
INT RETURN AVERAGE	7.8	12.4
FUMBLES-LOST	9-4	8-4
PENALTIES-Yards	40-429	43-422
Average Per Game	71.5	70.3
PUNTS-Yards	16-559	26-908
Average Per Punt	34.9	34.9
Net punt average	32.2	31.6
KICKOFFS-Yards	42-2242	29-1602
Average Per Kick	53.4	55.2
Net kick average	39.4	36.9
TIME OF POSSESSION/Game	29:27	30:33
3RD-DOWN Conversions	37/69	36/85
3rd-Down Pct	54%	42%
4TH-DOWN Conversions	7/13	11/16
4th-Down Pct	54%	69%
SACKS BY-Yards	5-20	13-83
MISC YARDS	0	0
TOUCHDOWNS SCORED	36	24
FIELD GOALS-ATTEMPTS		
	0-0	0-3
ON-SIDE KICKS RED-ZONE SCORES	0-0 (28-32) 88%	0-0 (19-26) 73%
RED-ZONE SCORES RED-ZONE TOUCHDOWNS		
	(28-32) 88%	(19-26) 73%
PAT-ATTEMPTS	(25-29) 86%	(19-21) 90%
ATTENDANCE	7355	12879
Games/Avg Per Game	3/2452	3/4293
Neutral Site Games		0/0
Score by Quarters 1st 2nd 3rd 4th 0	Total	

Score by Quarters	1st	2nd	3rd	4th	ОТ	Total
Gustavus Adolphus	58	89	48	54	0	249
Opponents	42	37	33	55	0	167

The Automated ScoreBook Gustavus Adolphus Overall Individual Statistics (as of Oct 25, 2019) All games

Rushing	gp	att	gain	loss	net	avg	td	lg	avg	/g
David Peal	6	64	247	16	231	3.6	8	28	38	.5
Dalton Thelen	6	44	177	18	159	3.6	1	16	26	.5
Dalton Hermes	3	12	41	1	40	3.3	1	10	13	.3
Brayton Finch	6	3	29	2	27	9.0	0	16	4	.5
Jakob Costley	4	10	21	0	21	2.1	0	6	5	.2
Anthony Massman	5	1	21	0		21.0	0	21		.2
Todd Johnson Jr	5	1	17	0	17	17.0	0	17	3	.4
Brice Panning	6	2	13	0	13	6.5	0	11	2	.2
Josh Kirk	6	4	18	10	8	2.0	0	14	1	.3
Kevin Durham Jr	2	2	4	0	4	2.0	0	2	2	.0
Avery Bachman	6	2	3	0	3	1.5	1	2	0	.5
Hunter O'Bert	5	1	1	0	1	1.0	1	1	0	.2
TEAM	6	1	0	4	-4	-4.0	0	0	-0	.7
Zachary Forbrook	1	2	1	6	-5	-2.5	0	1	-5	.0
Michael Veldman	6	39	103	125	-22	-0.6	4	13	-3	
Total	6	188	696	182	514	2.7	16	28	85	.7
Opponents	6	248	1017	93	924	3.7	13	26	154	.0
Passing	gp			p-att-in			yds	td	lg	avg/g
Michael Veldman	6	176.0		7-192-8			956	19	78	326.0
Brett Hufendick	4	156.9		-11-1	63		146	0	51	36.5
Total	6	175.0		4-203-9			102	19	78	350.3
Opponents	6	129.0	7 83	-149-6	55	.7 1	012	11	57	168.7
Receiving	gp	no.	yds	avg	td	lg				
Brice Panning	6	41	650	15.9	12	37	108			
Josh Kirk	6	40	747	18.7	3	78	124			
Brayton Finch	6	21	245	11.7	2	41	40			
Dalton Thelen	6	10	105	10.5	1	20	17			
Brady Essig	6	6	74	12.3	0	22	12			
David Peal	6	3	80	26.7	0	56	13			
Todd Johnson Jr	5	3	54	18.0	0	35	10			
Anthony Massman	5	3	37	12.3	0	19		.4		
Hunter O'Bert	5	2	64	32.0	0	44	12			
Ethan Sindelir	4	2	24	12.0	0	14		.0		
Zach Jakes	6	1	10	10.0	1	10		.7		
Quintin Morris	1	1	6	6.0	0	6		.0		
Cameron Witt	4	1	6	6.0	0	6		.5		
Total	6		2102	15.7	19	78	350			
Opponents	6	83	1012	12.2	11	57	168	.7		

Punt Returns	no.	yds	avg	td	lg
Avery Bachman	2	12	6.0	0	12
Kaleb Scott	1	25	25.0	0	0
John Krohn	1	5	5.0	0	5
Brice Panning	1	4	4.0	0	4
Clifford McDonald	1	0	0.0	0	0
Total	6	46	7.7	0	12
Opponents	8	43	5.4	0	14
Interceptions	no.	yds	avg	td	lg
Kaleb Scott	2	0	0.0	0	0
Jake Krull	1	16	16.0	0	16
Graham Nistler	1	14	14.0	0	14
Avery Bachman	1	17	17.0	0	17
Austin Fest	1	0	0.0	0	0
Total	6	47	7.8	0	17
Opponents	9	112	12.4	0	37
Kick Returns	no.	yds	avg	td	lg
Kick Returns Brady Essig	<u>no.</u> 7			td 0	lg 29
		152			
Brady Essig	7	152 83	21.7 13.8	0	29
Brady Essig Dalton Thelen	7 6	152 83	21.7 13.8	0 0	29 20 81 5
Brady Essig Dalton Thelen Josh Kirk	7 6 3	152 83 126	21.7 13.8 42.0	0 0 0	29 20 81
Brady Essig Dalton Thelen Josh Kirk Avery Bachman	7 6 3 1 1	152 83 126 5	21.7 13.8 42.0 5.0	0 0 0 0	29 20 81 5
Brady Essig Dalton Thelen Josh Kirk Avery Bachman David Peal	7 6 3 1 1 1	152 83 126 5 16	21.7 13.8 42.0 5.0 16.0	0 0 0 0	29 20 81 5 16
Brady Essig Dalton Thelen Josh Kirk Avery Bachman David Peal Kaikea Gonsales Cameron Witt Brice Panning	7 6 3 1 1 1 1	152 83 126 5 16 12 17 0	21.7 13.8 42.0 5.0 16.0 12.0 17.0 0.0	0 0 0 0 0	29 20 81 5 16 12
Brady Essig Dalton Thelen Josh Kirk Avery Bachman David Peal Kaikea Gonsales Cameron Witt	7 6 3 1 1 1 1 1 1	152 83 126 5 16 12 17	21.7 13.8 42.0 5.0 16.0 12.0 17.0	0 0 0 0 0 0	29 20 81 5 16 12 17
Brady Essig Dalton Thelen Josh Kirk Avery Bachman David Peal Kaikea Gonsales Cameron Witt Brice Panning Kaleb Scott Noah Decker	7 6 3 1 1 1 1 1 1 1	152 83 126 5 16 12 17 0 13 8	21.7 13.8 42.0 5.0 16.0 12.0 17.0 0.0 13.0 8.0	0 0 0 0 0 0 0 0 0	29 20 81 5 16 12 17 0 13 8
Brady Essig Dalton Thelen Josh Kirk Avery Bachman David Peal Kaikea Gonsales Cameron Witt Brice Panning Kaleb Scott <u>Noah Decker</u> Total	7 6 3 1 1 1 1 1 1 1 1 23	152 83 126 5 16 12 17 0 13 8 432	21.7 13.8 42.0 5.0 16.0 12.0 17.0 0.0 13.0 8.0 18.8	0 0 0 0 0 0 0 0 0 0	29 20 81 5 16 12 17 0 13 81
Brady Essig Dalton Thelen Josh Kirk Avery Bachman David Peal Kaikea Gonsales Cameron Witt Brice Panning Kaleb Scott Noah Decker	7 6 3 1 1 1 1 1 1 1	152 83 126 5 16 12 17 0 13 8	21.7 13.8 42.0 5.0 16.0 12.0 17.0 0.0 13.0 8.0	0 0 0 0 0 0 0 0 0	29 20 81 5 16 12 17 0 13 8
Brady Essig Dalton Thelen Josh Kirk Avery Bachman David Peal Kaikea Gonsales Cameron Witt Brice Panning Kaleb Scott <u>Noah Decker</u> Total	7 6 3 1 1 1 1 1 1 1 1 23	152 83 126 5 16 12 17 0 13 8 432	21.7 13.8 42.0 5.0 16.0 12.0 17.0 0.0 13.0 8.0 18.8	0 0 0 0 0 0 0 0 0 0 0 0 0 0 0 0 0 0 0	29 20 81 5 16 12 17 0 13 8 81 72 Ig
Brady Essig Dalton Thelen Josh Kirk Avery Bachman David Peal Kaikea Gonsales Cameron Witt Brice Panning Kaleb Scott Noah Decker Total Opponents Fumble Returns Nicholas Negron	7 6 3 1 1 1 1 1 1 1 1 23 28 no.	152 83 126 5 16 12 17 0 13 8 432 539 yds	21.7 13.8 42.0 5.0 16.0 12.0 17.0 0.0 13.0 8.0 18.8 19.2 avg 2.0	0 0 0 0 0 0 0 0 0 0 0 0 0 0 0 0 1	29 20 81 5 16 12 17 0 13 8 81 72 Ig
Brady Essig Dalton Thelen Josh Kirk Avery Bachman David Peal Kaikea Gonsales Cameron Witt Brice Panning Kaleb Scott Noah Decker Total Opponents Fumble Returns	7 6 3 1 1 1 1 1 1 1 23 28 no.	152 83 126 5 16 12 17 0 13 8 432 539	21.7 13.8 42.0 5.0 16.0 12.0 17.0 0.0 13.0 8.0 18.8 19.2 avg	0 0 0 0 0 0 0 0 0 0 0 0 0 0 0 0 0 0 0	29 20 81 5 16 12 17 0 13 81 72

The Automated ScoreBook Gustavus Adolphus Overall Defensive Statistics (as of Oct 25, 2019) All games

		Tackles			Sacks	Pass d	efense	Fumbles	blkd			
# Defensive Leaders	gp	ua	а	tot	tfl/yds	no-yds	int-yds l	orup qbh	rcv-yds	ff	kick	saf
14 Jake Boykin	6	21	17	38	0.5-1			1 1			1	
16 Zach Jakes	6	17	19	36	5.0-13	2.0-8						
23 Jake Krull	6	19	11	30			1-16	1.				
36 Austin Fest	6	15	10	25	0.5-0		1-0	2.	1-0			
32 Avery Bachman	6	12	11	23	1.5-32		1-17		1-0			
47 Tamir Beeler	6	13	10	23								
24 Matthew Montplaisi	- 6	14	8	22	1.5-2			3.	-			
33 Ezekiel Sundberg	6	10	11	21	1.0-2			5.				
7 Kolt Gorg	5	12	7	19	1.0-2	1.0-2			-			
93 Zeke Erickson	6	6	12	18	1.0-1			. 1				
54 Sam Jones	6	5	11	16	0.5-2	0.5-2			-			
4B Nicholas Negron	6	10	6	16	1.5-1				1-2			
27 Graham Nistler	6	9	6	15			1-14	1.		1		
26 Landon Rauen	6	8	6	14						1		
22 John Krohn	6	1	10	11								
1 Kaleb Scott	5	4	4	8	0.5-1		2-0	5.			1	
41 Noah Decker	5		8	8	0.0 1		20				-	
11 Taylor MacDonald	6	2	6	8	0.5-0		·		•		·	
12 Andrew Bradley	6	2	5	7	1.0-1	•	•		•		•	•
57 Nick Jacques	4	2	5	7	1.0 1				•		•	•
10 Nathan Schroepfer	6	2	4	6	0.5-2	0.5-2		• •	•	•	•	•
28 August Raarup	6	2	4	6	0.5-2	0.5-2			1-0	•	·	
30 Max Kahn	6	2	4 5	6	•	•	•		1-0	•	•	•
21 Clifford McDonald	6	4	1				•			•	•	•
			T	5	102	•		1.	•		•	•
TM TEAM	6	5		5	1.0-2	•	•	1.		3	•	•
76 Ben Gilman	3	3	1	4	•	•	•			•	•	
4 Michael Veldman	6	3	1	4		•	•			•	•	•
53 Isaak Knutson	2	2	1	3	1.0-2				•	•	•	•
43 Jake Hintermeister	4	2	1	3						•	•	•
31 Jimmy Heinzen	3	1	2	3					•	•	•	•
37 Christopher Edlund	3	1	1	2				1.		•		•
39 Lucas Oleson	2	1	1	2	1.0-6	1.0-6				1	•	
13 Cameron Witt	4		2	2						•	•	•
34 Jakob Costley	4	2	•	2						•		
70 Gunner Johnson	6	2		2						•		
75 Oliver Frempong	2	1	1	2								
42 Karl Holman	3	1	1	2	0.5-0					•		
92 Richard Lopez	1	1		1	1.0-1							
97 Seamus Wilson	3		1	1						•		
5 Brice Panning	6	1		1								
94 Andrew Abegglen	5	1		1								
3 Todd Johnson Jr	5		1	1								
38 Edgar Avila	2	1		1								
59 Davis Delaram	3		1	1								
19 Anthony Massman	5	1		1								
55 Shontez Hester	2	1		1								
2 David Peal	6		1	1								
44 Brayton Finch	6	1		1								
35 Kevin Durham Jr	2	1		1	1.0-1							
25 Ryan Zamzow	3	1		1				1.				
80 Ethan Sindelir	4	1		1								
56 Tyler Maas	1	1		1					-			
64 Zachary Claassen	3		1	1					_			-
	-	•	-	-			·		•		-	-

The Automated ScoreBook Gustavus Adolphus Team Game-by-Game (as of Oct 25, 2019) All games

TEAM STATISTICS

			Rushing			Receiving				Passing				Kio	k Reti		Punt Returns				tot	
Date	Opponent	no.	yds	td	lg	no.	yds	td	lg	cmp-att-int	yds	td	lg	no.	yds	td	lg	no.	yds	td	lg	off
Sep 07	MARTIN LUTHER	38	118	3	16	21	378	3	64	21-31-0	378	3	64	2	101	0	81	2	4	0	4	496
Sep 14	at UW-Stout	46	128	3	17	18	249	3	48	18-28-0	249	3	48	5	99	0	29	2	30	0	5	377
Sep 21	at Saint John's Univ.	21	-40	0	12	33	395	3	35	33-48-2	395	3	35	4	56	0	23	0	0	0	0	355
Sep 28	BETHEL	27	52	1	19	22	269	4	36	22-41-4	269	4	36	5	78	0	25	1	12	0	12	321
Oct 12	at Concordia-M'head	25	56	2	13	21	405	3	78	21-32-2	405	3	78	3	40	0	20	1	0	0	0	461
Oct 19	HAMLINE	31	200	7	28	19	406	3	51	19-23-1	406	3	51	4	58	0	17	0	0	0	0	606
Gustavus	Adolphus	188	514	16	28	134	2102	19	78	134-203-9	2102	19	78	23	432	0	81	6	46	0	12	2616
		248	924	13	26	83	1012	11	57	83-149-6	1012	11	57	28	539	0	72	8	43	0	14	1936

Games: 6 • Avg/rush: 2.7 • Avg/catch: 15.7 • Pass effic: 175.01 • KR avg: 18.8 • PR avg: 7.7 • All purpose avg/game: 523.5 • Total offense avg/gm: 436.0

		Та	ckles		Sacks	Fur	nble	Pass I	Defens	е	blkd	PAT A	ttempt	s		off	
Date Opponent	ua	а	total	tfl-yds	no-yds	ff	fr-yds	int-yds	qbh	brup	kick	kick	rush	rcv	saf	t/o	pts
Sep 07 MARTIN LUTHER	37	46	83	3.0-8	1.0-6	2	1-2	2-16	0	4	0	4-5	0	2	0	7	50
Sep 14 at UW-Stout	32	28	60	3.0-6	2.0-5	0	0-0	3-17	0	6	1	3-4	1	0	0	7	41
Sep 21 at Saint John's Univ.	37	36	73	2.0-4	0.0-0	1	1-0	0-0	2	4	1	3-3	0	0	0	0	21
Sep 28 BETHEL	45	24	69	2.0-2	0.0-0	2	2-0	0-0	0	2	0	3-3	0	0	0	6	33
Oct 12 at Concordia-M'head	37	46	83	5.0-36	0.0-0	1	0-0	0-0	0	1	0	3-4	0	1	0	0	35
Oct 19 HAMLINE	39	36	75	8.0-17	2.0-9	0	0-0	1-14	0	5	0	9-10	0	0	0	0	69
Gustavus Adolphus	227	216	443	23.0-73	5.0-20	6	4-2	6-47	2	22	2	25-29	1	3	0	20	249
	218	154	372	33.0-143	13.0-83	5	4-25	9-112	3	23	0	19-21	0	1	0	54	167

		Punting						Field Goals			Kickoffs						
Date Opponent	no.	yds	avg	long	blkd	tb	fc	50+	i20	md-att	long	blkd	no.	yds	avg	tb	ob
Sep 07 MARTIN LUTHER	1	43	43.0	43	0	0	0	0	0	0-0	0	0	8	458	57.2	1	0
Sep 14 at UW-Stout	4	154	38.5	44	0	0	0	0	1	0-0	0	0	7	353	50.4	1	0
Sep 21 at Saint John's Univ.	3	90	30.0	37	0	0	0	0	0	0-0	0	0	4	248	62.0	0	0
Sep 28 BETHEL	5	166	33.2	49	0	0	0	0	2	0-0	0	0	6	265	44.2	0	2
Oct 12 at Concordia-M'head	1	26	26.0	26	0	0	1	0	0	0-0	0	0	6	310	51.7	0	2
Oct 19 HAMLINE	2	80	40.0	40	0	0	0	0	0	0-0	0	0	11	608	55.3	0	0
Gustavus Adolphus	16	559	34.9	49	0	0	1	0	3	0-0	0	0	42	2242	53.4	2	4
	26	908	34.9	67	1	2	9	1	5	0-3	0	0	29	1602	55.2	4	0

2019 GAME RECAPS



SAINT PETER, Minn. – The Gustavus football team opened its season on Saturday afternoon with a decisive 50-19 victory over Martin Luther College. For the second year in a row the Knights were able to strike first, but a first half offensive outburst pushed the Gusties through.

"It was a good offensive effort," said Head Coach Peter Haugen. "There were a couple spots where we got discombobulated and didn't execute the way that we wanted too, but for the most part I loved what we did. Defensively, against their offense you have to be really disciplined and that's something early that we had to tighten up. Our defense did a really nice job and turned the ball over and that's fun to see. The statistics are are staggering when you win the turnover battle and we know it's really important. Our coaches did a nice job getting these guys ready to go and I can't give our players enough credit for their efforts. Thankful for the win and proud of our guys, certainly plenty of things we'll have to get better with but that's how it is every week."

Martin Luther received the opening kickoff and the Gusties were able to get a stop, however, the ensuing punt hit a Gustavus player in the foot and the Knights were able to recover. Martin Luther then ran seven plays, including a big fourth down conversion before they punched in an eight yard rush to score the first points of the game. The Knights missed the extra point to make the score 6-0.

Gustavus was quick to respond though when Josh Kirk (Sr., Garvin, Minn.) returned the ensuing kickoff 81 yards to the Martin Luther 15-yard line to set the Gusties up in good field position. It didn't take long for the duo of Michael Veldman (Sr., Becker, Minn.) and Brice Panning (Sr., Hamburg, Minn.) to find their groove as Veldman found Panning for a 15 yard touchdown on the first play of the drive. Kirk then caught a pass from Veldman to give the Gusties a 8-6 lead.

Martin Luther got two first downs on their next drive before the Gusties got a stop and forced a punt. A 64-yard pass from Veldman to Kirk got the Gusties to the one yard line before Veldman ran it in himself on the next play to push the score to 14-6. Another successful two point conversion put the Gusties up 10.

Quarter number two was all Gustavus as they were able to extend their lead before half. To start the quarter the Gusties put together a long drive, with Panning notching his second touchdown of the game before the extra point put the Gusties up 23-6. Midway through the second guarter, Veldman connected with David Peal (So., Worchester, Mass.) for a 56 yard completion to the two yard line before Peal plowed one in from two yards out for his first score of the season and to make the score 29-6. On Gustavus' next possession Veldman connected with Kirk for 36 yards before finding Panning once again for his third touchdown of the game to put the Gusties up 36-6 after the PAT, a score they would hold into halftime

The third guarter was slow with Martin Luther eating a large chunk of the clock with a 17-play drive resulting in their second touchdown of the game to bring the score to 36-12. The Gusties responded quickly though, scoring early in the fourth quarter on another Peal run from six yards out to go up 43-12. Gustavus's defense was then able to score a touchdown as a Lucas

Oleson (So., South St. Paul, Minn.) sack forced a fumble that was recovered by Nicolas Negron (So., Garland, Texas) for a touchdown.

The Knights would score on their final possession of the game before the Gusties ran out the clock for the 50-19 victory.

Veldman was 18-of-27 in the contest for 353 yards with three passing touchdowns and a rushing touchdown. Peal and Dalton Thelen (So., Cold Spring, Minn.) led the ground attack with 48 and 42 yards respectively. Panning caught six passes for 118 yards and three touchdowns while Kirk had six catches for 119 yards.

On the defensive side of the ball Kaleb Scott (Jr., Gardena, Calif.) and Jake Krull (Sr., Plymouth, Minn.) both recorded an interception in the contest. Zach Jakes (So., Mankato, Minn.) led the team with eight tackles, while Ezekiel Sundberg (So., Lakewood, Colo.) had seven.

The Gusties will be in action again next Saturday when they take on UW-Stout for a 1:05 p.m. contest in Menomonie, Wis.

		MLC	GAC	
	Score	19	50	
	FIRST DOWNS	14	18	
	RUSHES-YARDS (NET)	51-165	38-118	
	PASSING YDS (NET)	104	378	
	Passes Att-Comp-Int	16-8-2	31-21-0	
	TOTAL OFFENSE PLAYS-YAR		69-496	
	Fumble Returns-Yards	0-0	1-2	
	Punt Returns-Yards	1-14	2-4	
	Kickoff Returns-Yards	4-70	2-101	
	Interception Returns-Yards	0-0	2-16	
	Punts (Number-Avg)	7-31.6	1-43.0	
	Fumbles-Lost Penalties-Yards	3-1 6-37	2-1 8-121	
	Possession Time	34:26	25:34	
	Third-Down Conversions	4 of 17	7 of 14	
	Fourth-Down Conversions	4 of 4	2 of 6	
	Red-Zone Scores-Chances	2-2	5-7	
Martin Luther		Gustavus Adolp		
Rushing	No. Gain Loss Net TD Lg Avg	Rushing	No. Gain Loss No.	
Ethan Aguilar Austin DeNover	12 70 17 53 0 22 4.4 22 50 1 49 1 12 2.2	David Peal Dalton Thelen		18 2 12 3.4 12 0 16 4.7
Joshuah Kren	9 47 1 46 1 23 5.1	Jakob Costlev		21 0 6 2.6
Nate Stein	3 9 0 9 0 3 3.0	Michael Veldman	7 15 8	7 1 9 1.0
Note Stelli	5 5 6 5 6 5 5.6	Filender verannan	, 15 0	, 1 , 1.0
Passing	C-A-I Yds TD Long Sack	Passing		TD Long Sack
Ethan Aguilar	6-13-2 43 0 21 0	Michael Veldman	18-27-0 353	3 64 1
Colin Olson	2-3-0 61 1 32 1	Brett Hufendick	3-4-0 25	0 12 0
Receiving	No. Yards TD Long	Receiving	No. Yards TD	Long
Mike Radue	4 20 0 9	Josh Kirk	6 119 0	64
Zach Thiel	1 32 1 32 1 29 0 29	Brice Panning David Peal	6 118 3 2 69 0	35 56
Micah Otto Josh Wordell	1 29 0 29 1 21 0 21	Dalton Thelen	2 69 0 2 24 0	20
Josh Worden	1 21 0 21	Daton melen	2 24 0	20
Punting	No. Yds Avg Long In20 TB	Punting		Long In20 TB
Micah Otto	7 221 31.6 39 2 0	Joe Fortwengler	1 43 43.0	43 0 0
Punt Returns	No. Yards TD Long	Punt Returns	No. Yards TD	Long
Benjamin Hodel	1 14 0 14	Brice Panning	1 4 0	4
		Clifford McDonald	1 0 0	0
Kick Returns	No. Yards TD Long	Kick Returns	No. Yards TD	Long
Joe Herrewig	3 53 0 20	Josh Kirk	2 101 0	81
Elliott Butler	1 17 0 17			
Tackles	UA-A Total Sacks TFL	Tackles	UA-A Total Sa	cks TFL
Ian Paulsen	11-2 13 0.0 0.5	Zach Jakes	1-7 8	0.0 0.0
Joe Herrewia	4-2 6 0.0 0.0	Ezekiel Sundberg	2-5 7	0.0 0.5
Aiden Holien	3-1 4 0.0 1.5	Jake Boykin	4-2 6	0.0 0.0
Dan Gensmer	3-1 4 0.0 0.0	Austin Fest	2-4 6	0.0 0.5
Qtr Time	Scoring Play	a litely failed) 7 10 7	1.17	<u>V-H</u>
1st 09:34 09:17	MLC - Joshuah Kren 8 yd run (Micah Ott GAC - Brice Panning 15 yd pass from Michael Veldmar			6 - 0 6 - 8
06:41	GAC - Michael Veldman 1 vd run (Dalton Thelen pass 1			6 - 16
2nd 14:49	GAC - Brice Panning 13 yd pass from Michael Veldmar			6 - 23
05:36	GAC - David Peal 2 yd run (Jacob Lamb			6 - 29
01:19	GAC - Brice Panning 19 yd pass from Michael Veldmar			6 - 36
3rd 00:13	MLC - Austin DeNoyer 1 yd run (Ethan A			12 - 36
4th 12:11	GAC - David Peal 6 yd run (Jacob Lamb			12 - 43
02:40	GAC - Nicholas Negron 2 yd fumble reco			12 - 50
00:07	MLC - Zach Thiel 32 yd pass from Colin	Ulson (Micah Otto ki	ck), 6-73 2:28	19 - 50

2019 GAME RECAPS



MENOMONIE, Wis. – The Gustavus football team looked strong in all facets on Saturday as they took down UW-Stout 41-31 at Don & Nona Williams Stadium in Menomonie, Wis. With the win the Gusties move to 2-0 on the season while the Blue Devils fall to 0-2.

"It was a strong overall effort for the team today," said Head Coach Peter Haugen. "Key turnovers by our defense and our offense made some big plays and sustained a key six to seven minute drive in the fourth quarter. We played with great energy and had great support from our fans."

After forcing a three and out on the first possession of the contest, Gustavus was able to march down the field thanks to two connections from Michael Veldman (Sr., Becker) to Josh Kirk (Sr., Garvin) before the duo connected again for a third time, this one finding the end zone to put the Gusties up 6-0. A two-point conversion rush by Veldman put Gustavus up 8-0.

Stout would answer on the next possession with a long drive resulting in an 18-yard touchdown run and successful two-point conversion to even things at eight. Early in the second quarter, a Gustavus fumble gave the ball to Stout around midfield where the Blue Devils took a deep shot on their first play and scored, converting the extra point to make the score 15-8.

The rest of the second quarter was all Gustavus as the Gusties responded two possessions after the Blue Devils score with an 11 play, 51-yard drive capped off by a Veldman touchdown rush to bring the score to 15-14. Veldman's two-point conversion pass though was intercepted and returned all the way by Stout to push the Blue Devils to a 17-14 lead.

On the second play of the ensuing Blue Devil possession, Avery Bachman (Sr., Saint Peter) recorded his first interception of the year to give the ball back to the Black and Gold. The Gusties took advantage as Veldman connected with Brice Panning (Sr., Hamburg) for 36 yards and then 17 yards, with the second connection finding the end zone to put the Gusties up 21-17.

With less than four minutes left in the half, Gustavus forced another three-and-out and blocked the punt to start in good field position again, getting the ball at the UW-Stout 12. After two plays David Peal (So., Worchester, Mass.) was able to plow in from the three yard line to extend the Gusties lead to 28-17 going into the half.

After the half, Gustavus received the kickoff and marched down the field, before Veldman found Kirk in the back left corner of the endzone to put the Black and Gold up 35-17. After a Blue Devil three-and-out, the Gusties were able to march down the field again for another touchdown drive, this one capped off by a Veldman touchdown run to put Gustavus up 41-17.

With the Gusties holding a 25-point lead, the Blue Devils were able to get two scores late in the game to bring the score to 42-31, but the Gusties would run the clock out and take home

the victory.

Veldman had an all-around solid day, going 18-of-28 for 249 yards and three touchdowns. The Becker native also carried the ball eight times for 43 yards and two touchdowns. Peal toted the rock 22 times for 60 yards and a touchdown to lead the rushing attack. Kirk led the receiving corps with eight catches for 114 yards and two touchdowns while Panning had six catches for 94 yards and one score.

The Gustie defense had a good performance, with Kolt Gorg (Sr., Blue Earth) recording a team-high eight tackles and a sack. Austin Fest (Jr., West Des Moines, Iowa), Kaleb Scott (Jr., Gardena, Calif.), and Bachman all recorded interceptions for the Gusties on the day.

		GAC	STOUT	
	Score	41	31	
	FIRST DOWNS	23	23	
	RUSHES-YARDS (NET)	46-128	27-115	
	PASSING YDS (NET)	249	278	
	Passes Att-Comp-Int	28-18-0	46-22-3	
	TOTAL OFFENSE PLAYS-YARD	DS 74-377	73-393	
	Fumble Returns-Yards	0-0	0-0	
	Punt Returns-Yards	2-30	2-4	
	Kickoff Returns-Yards	5-99	5-75	
	Interception Returns-Yards	3-17	0-0	
	Punts (Number-Avg)	4-38.5	5-31.4	
	Fumbles-Lost	3-1	0-0	
	Penalties-Yards	5-59	7-73	
	Possession Time	35:19	24:41	
	Third-Down Conversions	8 of 15	9 of 17	
	Fourth-Down Conversions	2 of 3	2 of 2	
	Red-Zone Scores-Chances	6-7	3-3	
ustavus Adol	phus	UW-Stout		
ushing	No. Gain Loss Net TD Lg Avg	Rushing		Net TD Lg Av
avid Peal	22 67 7 60 1 17 2.7	Nick Arguedas	8 38 0	38 1 18 4.
ichael Veldman	8 44 1 43 2 11 5.4	Josh Nitek	6 36 1	35 0 20 5.
alton Thelen	11 31 3 28 0 8 2.5	Sean Borgerding	10 40 5	35 1 14 3.
rice Panning	2 13 0 13 0 11 6.5	Shahan Ameen	2 4 0	4 0 2 2.
assing ichael Veldman	C-A-I Yds TD Long Sack 18-28-0 249 3 48 1	Passing Sean Borgerding	C-A-I Yds 22-46-3 278	TD Long Sac
ichael veluman	18-28-0 249 3 48 1	Searr borgerunig		
eceiving sh Kirk	No. Yards TD Long 8 114 2 48	Receiving Levy Hamer	No. Yards TI 8 138	D Long 1 57
ice Panning	6 94 1 36	Tyler Seymour		1 23
han Sindelir	2 24 0 14	Kevion McDonald		0 11
ady Essig	1 11 0 11	Josh Nitek		0 9
unting	No. Yds Avg Long In20 TB	Punting	No. Yds Ava	Long In20
e Fortwengler	4 154 38.5 44 1 0	Alec Benzinger TEAM	4 157 39.2 1 0 0.0	
unt Returns	No. Yards TD Long	Punt Returns	No. Yards TI	
aleb Scott	1 25 0 0	Levy Hamer		0 4
ohn Krohn	1 5 0 5			
ick Returns	No. Yards TD Long	Kick Returns	No. Yards TE	
rady Essig	4 99 0 29	Kevion McDonald		26
rice Panning	1 0 0 0	Nick Arguedas	2 18 0	0 16
ackles	UA-A Total Sacks TFL	Tackles		acks TFL
olt Gora	4-4 8 1.0 1.0	Jed Schlegel	7-6 13	0.0 0.0
	4-3 7 0.0 0.0	Luke Wilz	4-6 10	0.0 0.5
ustin Fest				
ustin Fest	3-4 7 0.0 0.5	Kierre Rhodes	5-1 6	0.0 0.0
ustin Fest ike Boykin Qtr Time	Scoring Play			v-н
ustin Fest ke Boykin Qtr Time 1st 08:09	Scoring Play GAC - Josh Kirk 7 yd pass from Michael Veldman (Mich	ael Veldman rush), 12-67 4	:51	<u>v-н</u> 8 - 0
Attention Section Sect	Scoring Play GAC - Josh Kirk 7 yd pass from Michael Veldman (Mich STOUT - Nick Arguedas 18 yd run (Devan Greene pass	iael Veldman rush), 12-67 4 s from Sean Borgerding), 10	:51 0-72 4:33	<u>v-н</u> 8 - 0 8 - 8
Ustin Fest ke Boykin 1st 08:09 03:26 2nd 13:46	Scoring Play GAC - Josh Kirk 7 yd pass from Michael Veldman (Mich STOUT - Nick Arguedas 18 yd run (Devan Greene pass STOUT - Levy Hamer 57 yd pass from Sean Borgerding	ael Veldman rush), 12-67 4 s from Sean Borgerding), 10 g (Alec Benzinger kick), 1-5	::51)-72 4:33 7 0:10	V-H 8 - 0 8 - 8 8 - 15
Optimize Time 1st 08:09 03:26 2nd 2nd 13:46 05:18	Scoring Play GAC - Josh Kirk 7 yd pass from Michael Veldman (Mich STOUT - Nick Arguedas 18 yd run (Devan Greene pass STOUT - Levy Hamer 57 yd pass from Sean Borgerding GAC - Michael Veldman 5 yd run (Michae	ael Veldman rush), 12-67 4 s from Sean Borgerding), 10 g (Alec Benzinger kick), 1-5	::51)-72 4:33 7 0:10	V-H 8 - 0 8 - 8 8 - 15 14 - 15
Ustin Fest like Boykin Ist 08:09 03:26 2nd 13:46 05:18 05:18	Scoring Play GAC - Josh Kirk 7 yd pass from Michael Veldman (Mich STOUT - Nick Arguedas 18 yd run (Denan Greene pass STOUT - Levy Harner 57 yd pass from Sean Borgerding GAC - Michael Veldman 5 yd run (Michael STOUT - Led Schlegel PAT return	iael Veldman rush), 12-67 4 s from Sean Borgerding), 10 g (Alec Benzinger kick), 1-5 el Veldman pass into	:51 0-72 4:33 7 0:10 :pt), 11-51 5:44	V-H 8 - 0 8 - 8 8 - 15 14 - 15 14 - 17
Optimized Optimized <t< td=""><td>Scoring Play GAC - Josh Kirk 7 yd pass from Michael Veidman (Mich STOUT - Nick Arguedas 18 yd run (Devan Greene pass STOUT - Ley Humer 57 yd pass from Sean Bogerding GAC - Michael Veldman 5 yd run (Michael STOUT - Jed Schlegel PAT return GAC - Brice Panning 17 yd pass from Michael Veidman</td><td>ael Veldman rush), 12-67 4 s from Sean Borgerding), 11 g (Alec Benzinger kick), 1-5 el Veldman pass intro (Jacob Lamb kick), 2-53 0</td><td>:51 0-72 4:33 7 0:10 :pt), 11-51 5:44</td><td>V-H 8 - 0 8 - 8 8 - 15 14 - 15 14 - 17 21 - 17</td></t<>	Scoring Play GAC - Josh Kirk 7 yd pass from Michael Veidman (Mich STOUT - Nick Arguedas 18 yd run (Devan Greene pass STOUT - Ley Humer 57 yd pass from Sean Bogerding GAC - Michael Veldman 5 yd run (Michael STOUT - Jed Schlegel PAT return GAC - Brice Panning 17 yd pass from Michael Veidman	ael Veldman rush), 12-67 4 s from Sean Borgerding), 11 g (Alec Benzinger kick), 1-5 el Veldman pass intro (Jacob Lamb kick), 2-53 0	:51 0-72 4:33 7 0:10 :pt), 11-51 5:44	V-H 8 - 0 8 - 8 8 - 15 14 - 15 14 - 17 21 - 17
Ustin Fest ike Boykin <u>Qtr Time</u> 1st 08:09 03:26 2nd 13:46 05:18 03:39 00:20	Scoring Play GAC - Josh Kirk 7 yd pass from Michael Veldman (Mich STOUT - Nick Arguedas 18 yd run (Devan Greene pass STOUT - Ley Hame 5' yd pass from Sean Bogreding GAC - Michael Veldman 5 yd run (Michae STOUT - Jed Schlegel PAT return GAC - Brice Panning 17 yd pass from Michael Veldman GAC - David Peal 3 yd run (Jacob Lamb)	ael Veldman rush), 12-67 4 s from Sean Borgerding), 11 g (Alec Benzinger kick), 1-5 el Veldman pass into (Jacob Lamb kick), 2-53 0 kick), 3-12 1:14	:51)-72 4:33 7 0:10 :pt), 11-51 5:44 51	V-H 8 - 0 8 - 8 8 - 15 14 - 15 14 - 17 21 - 17 28 - 17
Otr Time 1st 08:09 03:26 03:26 2nd 13:46 05:18 03:39 00:20 03:31	Scoring Play GAC - Joah Kirk Yug pass from Michael Veldman (Mich STOUT - Nick Augustes 18 yrd nn (Dwan Greene pass STOUT - Lewy Hamer 57 yd pass from Sean Borgerforg GAC - Michael Veldman 57 yd run (Michael STOUT - Jed Schlegel PAT return GAC - Birche Panning 17 yd pass from Michael Veldman GAC - David Peal 3 yd run (Jacob Lamb) GAC - Josk Kirk 9 yd pass from Michael Veldma	iael Veldman rush), 12-67 4 s from Sean Borgerding), 10 ((Alec Benzinger kick), 1-5 el Veldman pass into (Jacob Lamb kick), 2-53 0 kick), 3-12 1:14 Veldman (Jacob Lam	51 0-72 4:33 7 0:10 :pt), 11-51 5:44 51 nb kick), 9-54 4:01	V-H 8 - 0 8 - 8 8 - 15 14 - 15 14 - 17 21 - 17 28 - 17 35 - 17
Ustin Fest ske Boykin <u>Qtr Time</u> 1st 08:09 03:26 2nd 13:46 05:18 03:39 00:20	Scoring Play GAC - Josh Kirk 7 yd pass from Michael Veldman (Mich STOUT - Nick Arguedas 18 yd run (Devan Greene pass STOUT - Ley Hame 5' yd pass from Sean Bogreding GAC - Michael Veldman 5 yd run (Michae STOUT - Jed Schlegel PAT return GAC - Brice Panning 17 yd pass from Michael Veldman GAC - David Peal 3 yd run (Jacob Lamb)	iael Veldman rush), 12-67 4 s from Sean Borgerding), 11 g (Alec Benzinger kick), 1-5 el Veldman pass intt- (Jacob Lamb kick), 2-53 0 kick), 3-12 1:14 Veldman (Jacob Lan o Lamb kick failed), Lamb kick failed),	51)-72 4:33 70:10 ppt), 11-51 5:44 51 51 nb kick), 9-54 4:01 5-63 2:40	V-H 8 - 0 8 - 8 8 - 15 14 - 15 14 - 17 21 - 17 28 - 17

2019 GAME RECAP WEEK 3 • COLLEGEVILLE, MINN. • SAINT JOHN'S 33, GUSTAVUS 21

COLLEGEVILLE, Minn. - The Gustavus football team traveled to No. 4 Saint John's on Saturday and fell by a score of 33-21. With the loss the Gusties fall to 2-1 overall and 0-1 in the MIAC while the Johnnies move to 2-0 and 1-0 in the conference.

The game started with the Johnnies driving down the field with a nine-play, 41-yard drive that resulted in a 29-vard missed field goal. On the ensuing Gustie possession, Michael Veldman was intercepted for the first time this season and the Johnnies took over at the Gustavus 48-yard line. Saint John's would capitalize and score on the next possession to take an early 7-0 lead.

The Gusties would respond though with a great drive of their own as they went on a 10 play. 79-yard drive capped off with a Michael Veldman (Sr., Becker, Minn.) 29-yard touchdown pass to Brice Panning (Sr., Hamburg, Minn.) to even things at seven.

The scoring didn't stop there though, as the Johnnies quickly responded with a touchdown less than two minutes later thanks to a 26 yard completion followed by a 57 yard score to go back up 14-7.

Gustavus answered the call once again, as they went on a 12-play, 73 yard drive that saw Brayton Finch (Sr., Mount Morris, III.) catch his first touchdown of the season to even the score at 14 with 8:20 remaining in the second guarter. The Johnnies continued to prove the potency of their offense as they went on a methodical 12-play, 72 yard drive capped off by a two-yard touchdown pass to push their lead to 21-14 just before the half.

The Gusties were able to drive late before the half but Veldman's pass from the SJU 21 with time expiring was intercepted and left the score at 21-14 going to the the half.

The second half turned into more of a defensive battle from both teams as the first three possessions of the half were three-and-outs. After their second consecutive defense stand the Johnnies had good field position and got all the way down to the Gustavus one-yard line and on fourth and goal from a yard out the Gusties stuffed the run attempt and notched a goal line stand.

The Gusties, from deep in their own territory would get some breathing room before punting, but the Johnnies quick-striking offense would return as they scored from the 50 yard line in just two plays. The extra point was blocked so the lead held at 27-14.

Gustavus felt the urgency to find the end zone again though, as they were able to put together a solid drive capped off by Panning's second touchdown, this one 24-yards to pull the game to 27-21.

Saint John's looked like it was about to answer as they put together a solid drive and had the ball in the red zone. The Johnnies had the ball on the 10 yard-line and and completed a pass and just before the Saint John's player could reach the end zone Landon Rauen (Jr., Zumbrota) came in and forced a fumble that Austin Fest (Jr., West Des Moines, Iowa) recovered in the end zone for a touchback

The Gusties had their chance to even things up or take the lead on the ensuing drive but on third and eight the Johnnies recorded a strip sack and recovered the fumble on the 10-yard line. On the next play from scrimmage they were able to find a receiver coming across the middle of the field for the score and to take a 33-21 lead. The Gusties were able to stop the two-point conversion try to keep the lead at 12.

With 7:22 remaining the Gusties took over needing a score to keep the game in reach. They were able to put together a solid drive, getting the ball to the Saint John's 30-yard line before the Johnnies got a stop as the Gusties tried a hook-and-ladder on fourth down and long to force a turnover on downs. The Johnnies then ran out the last 4:37 of game time with seven consecutive rushes and two kneel downs to put the game away.

The Johnnies out-gained the Gusties 459-355 in terms of total yardage in the contest. The Gustavus pass attack totaled 395 yards but the Black and Gold had -40 rush yards as Veldman was sacked seven times in the game for 53 yards.

Veldman was 33-of-48 for 395 yards, with three touchdowns and two interceptions. The receiving trio of Finch, Panning and Josh Kirk (Sr., Garvin) all caught at least eight passes in the contest with Panning leading the way with eight catches for 117 yards and two touchdowns.

Defensively Jake Krull (Sr., Plymouth) led Gustavus with nine tackles while Fest had five to go along with a fumble recovery and two pass breakups.

· · ·		_ .				
		GAC		JU		
Score		21		33		
FIRST DOWNS		25		23		
RUSHES-YARDS (NET)	2140	32-1			
PASSING YDS (N		395		35		
Passes Att-Comp-II		48-33-2	35-24			
TOTAL OFFENSE			67-4			
Fumble Returns-Ya		0-0		-0		
Punt Returns-Yards		0-0		-2		
Kickoff Returns-Yar		4-56	4-			
Interception Returns		4-56		22		
Punts (Number-Avo		3-30.0	1-34			
Fumbles-Lost	-	3-30.0		-1		
Penalties-Yards		8-68	6-			
Penalces-faces Possession Time		31:24	28:			
Third-Down Conver Fourth-Down Conve		8 of 13	6 of			
		0 of 1	2 0			
Red-Zone Scores-C	hances	1-1	4	-8		
Gustavus Adolphus		Saint John's Ur	niv.			
Rushing No. Gain Loss Net TD	Lg Avg	Rushing	No. Ga	in Loss	Net T	D Lg Avg
Dalton Thelen 7 22 4 18 0	8 2.6	Kai Barber		59 0		0 9 5.3
Josh Kirk 1 3 0 3 0	3 3.0	Henry Trost		22 0		1 8 4.4
Michael Veldman 13 20 81 -61 0	12 -4.7	Jackson Erdmann	6 2	21 3	18	0 6 3.0
		Kenneth Udoibok	5 :	15 1	14	0 11 2.8
Passing C-A-I Yds TD Lo		Passing	C-A-			Long Sack
Michael Veldman 33-48-2 395 3	35 7	Jackson Erdmann	24-35	-0 3	35 4	57 0
Receiving No. Yards TD Long		Receiving	No.)	ards		na
Receiving No. Yards TD Long		Receiving	No. 1		TD Lo	
Brayton Finch 9 94 1 17	;	T.J. Hodge	6	113	0	46
Brayton Finch 9 94 1 17 Brice Panning 8 117 2 29	,)	T.J. Hodge Andrew VanErp	6 3	113 81	0	46 57
Brayton Finch 9 94 1 17	, 	T.J. Hodge	6	113	0 1 0	46
Brayton Finch 9 94 1 17 Brice Panning 8 117 2 29 Josh Kirk 8 62 0 18 Dalton Thelen 4 41 0 15		T.J. Hodge Andrew VanErp Henry Trost Kai Barber	6 3 3	113 81 48 29	0 1 0 0	46 57 26 15
Brayton Finch 9 4 1 17 Brice Panning 8 117 2 29 Josh Kirk 8 62 0 18 Dalton Thelen 4 41 0 15 Punting No. Yds Avg Long 17	<u>In20 TB</u>	T.J. Hodge Andrew VanErp Henry Trost Kai Barber Punting	6 3 3 3 No. 1	113 81 48 29 (ds A	0 1 0 0 vg Long	46 57 26 15 J In20 TB
Brayton Finch 9 94 1 17 Brice Panning 8 117 2 29 Josh Kirk 8 62 0 18 Dalton Thelen 4 41 0 15		T.J. Hodge Andrew VanErp Henry Trost Kai Barber	6 3 3 3	113 81 48 29 (ds A	0 1 0 0	46 57 26 15 J In20 TB
Brayton Finch 9 4 1 17 Brice Panning 8 117 2 29 Josh Kirk 8 62 0 18 Dalton Thelen 4 41 0 15 Punting No. Yds Avg Long 17	<u>In20 ТВ</u> 0 0	T.J. Hodge Andrew VanErp Henry Trost Kai Barber Punting	6 3 3 3 No. 1	113 81 48 29 (ds A 34 34	0 1 0 0 vg Long	46 57 26 15 9 In20 TB 4 1 0
Brayton Finch 9 94 1 17 Brice Panning 8 117 2 29 Josh Kirk 8 62 0 18 Dalton Thelen 4 41 0 15 Punting No. Yds Avg Long 3 Joe Fortwengler 3 90 30.0 37	<u>In20 ТВ</u> 0 0	T.J. Hodge Andrew VanErp Henry Trost Kai Barber Punting Cole Milz	6 3 3 No. 1	113 81 48 29 (ds A 34 34	0 1 0 0 vg Long 4.0 34	46 57 26 15 9 In20 TB 4 1 0
Brayton Finch 9 9 1 17 Brice Panning 8 17 2 29 Josh Kirk 8 62 0 18 Daiton Thelen 4 41 0 15 Punting No. Yds Avg Long 3 Joe Fortwengler 3 90 30.0 37 Punt Returns No. Yards TD Long	<u>In20 TB</u> 0 0	T.J. Hodge Andrew VanErp Henry Trost Kai Barber Punting Cole Milz Punt Returns T.J. Hodge	6 3 3 1 1 No. Y 1	113 81 48 29 (ds A 34 34 (ards 2	0 1 0 0 1.0 34 TD Lo	46 57 26 15 9 In20 TB 4 1 0 ng 2
Brayton Finch 9 9 1 17 Brice Panning 8 117 2 29 Josh Kirk 8 62 0 18 Dalton Thelen 4 41 0 15 Joe Fortwengler 3 90 30.0 37 Punt Returns No. Yards TD Long Kick Returns No. Yards TD Long	<u>In20 TB</u> 0 0	T.J. Hodge Andrew VanErp Henry Trost Kai Barber Punting Cole Milz Punt Returns T.J. Hodge Kick Returns	6 3 3 1 No. Y 1 No. Y	113 81 48 29 (ds A 34 34 (ards 2 (ards	0 1 0 1.0 34 <u>TD Lor</u> 0 TD Lor	46 57 26 15 3 In20 TB 4 1 0 ng 2 ng
Brayton Finch 9 9 1 17 Brice Panning 8 117 2 29 Josh Kirk 8 62 0 18 Daton Thelen 4 41 0 15 Punting No. Yds Avg Long J Joe Fortwengler 3 90 30.0 37 Punt Returns No. Yards TD Long Kick Returns No. Yards TD Long Brady Essig 2 39 0 23	<u>In20 ТВ</u> 0 0	T.J. Hodge Andrew VanErp Henry Trost Kai Barber Punting Cole Milz Punt Returns T.J. Hodge Kick Returns Henry Trost	6 3 3 1 No. Y 1 No. Y 3	113 81 48 29 (ds A 34 34 (ards 2 (ards 68	0 1 0 1 0 1.0 34 TD Loi 0 TD Loi 0 TD Loi	46 57 26 15 1 In20 TB 1 0 ng 2 ng 24
Brayton Finch 9 9 1 17 Brice Panning 8 117 2 29 Josh Kirk 8 62 0 18 Dalton Thelen 4 41 0 15 Joe Fortwengler 3 90 30.0 37 Punt Returns No. Yards TD Long Kick Returns No. Yards TD Long	<u>In20 ТВ</u> 0 0	T.J. Hodge Andrew VanErp Henry Trost Kai Barber Punting Cole Milz Punt Returns T.J. Hodge Kick Returns	6 3 3 1 No. Y 1 No. Y	113 81 48 29 (ds A 34 34 (ards 2 (ards	0 1 0 1 0 1.0 34 TD Loi 0 TD Loi 0 TD Loi	46 57 26 15 3 In20 TB 4 1 0 ng 2 ng
Brayton Finch 9 9 1 17 Brice Panning 8 117 2 29 Josh Kirk 8 62 0 18 Daton Thelen 4 41 0 15 Punting No. Yds Avg Long J Joe Fortwengler 3 90 30.0 37 Punt Returns No. Yards TD Long Kick Returns No. Yards TD Long Brady Essig 2 39 0 23	<u>In20 ТВ</u> 0 0	T.J. Hodge Andrew VanErp Henry Trost Kai Barber Punting Cole Milz Punt Returns T.J. Hodge Kick Returns Henry Trost	6 3 3 1 No. Y 1 No. Y 3	113 81 48 29 (ds A 34 34 'ards 2 'ards 68 23	0 1 0 1 0 1.0 34 TD Loi 0 TD Loi 0 TD Loi	46 57 26 15 1 In20 TB 1 0 ng 2 ng 24
Brayton Finch 9 9 1 17 Brice Panning 8 117 2 29 Josh Kirk 8 62 0 18 Daton Thelen 4 41 0 15 Punting No. Yds Avg Long J Joe Fortwengler Joe Fortwengler 3 90 30.0 37 Punt Returns No. Yards TD Long Kick Returns 239 0 239 0 Jaton Thelen 2 17 0 11 Tackles UA-A Total Sacks		T.J. Hodge Andrew VanErp Henry Trost Kai Barber Punting Cole Milz Punt Returns T.J. Hodge Kick Returns Henry Trost Matt Mohr	6 3 3 1 No. Y 1 No. Y 1 No. Y 1 UA-A 3-7	113 81 48 29 (ds A: 34 34 2 (ards 2 (ards 68 23 (ards 68 23 10	0 1 0 0 1 0 1 0 1 0 1 0 1 0 0 0 0 0	46 57 26 15 <u>1</u> In20 TB 4 1 0 n<u>g</u> 2 n<u>g</u> 24 23
Brayton Finch 9 9 1 17 Brice Panning 8 117 2 29 Josh Kirk 8 62 0 18 Dalton Thelen 4 41 0 15 Joe Fortwengler 3 90 30.0 37 Punt Returns No. Yards TD Long Kick Returns No. Yards TD Long Dalton Thelen 2 39 0 23 Just Fassig 2 39 0 23 Dalton Thelen 2 17 0 11 Tackles UA-A Total Sacks	<u>(n20 TB</u> 0 0	T.J. Hodge Andrew VanErp Henry Trost Kai Barber Punting Cole Milz Punt Returns T.J. Hodge Kick Returns Henry Trost Matt Mohr Tackles	6 3 3 1 No. Y 1 No. Y 1 No. Y 1 UA-A	113 81 48 29 (ds A 34 34 'ards 2 'ards 68 23 Total	0 1 0 vg Long 4.0 34 TD Lon 0 TD Lon 0 Sacks	46 57 26 15 <u>1</u> In20 TB 4 1 0 ng 2 2 24 23 TFL
Brayton Finch 9 9 1 17 Brice Panning 8 117 2 29 Josh Kirk 8 62 0 18 Daton Thelen 4 41 0 15 Punting No. Yds Avg Long J Joe Fortwengler 3 90 30.0 37 Punt Returns No. Yards TD Long Kick Returns No. Yards TD Long Kick Returns No. Yards TD 11 Tackles UA-A 10 11 Tackles UA-A 70 11	<u>In20 TB</u> 0 0 - - - -	T.J. Hodge Andrew VanErp Henry Trost Kai Barber Punting Cole Milz Punt Returns T.J. Hodge Kick Returns Henry Trost Matt Mohr Tackles Alex Sais	6 3 3 1 No. Y 1 No. Y 1 No. Y 1 UA-A 3-7	113 81 48 29 (ds A: 34 34 2 (ards 2 (ards 68 23 (ards 68 23 10	0 1 0 0 vg Long +.0 3 ² TD Lon 0 TD Lon 0 0 Sacks 0.0	46 57 26 15 4 1 0 ng 2 2 ng 24 23 <u>TFL</u> 0.0
Brayton Finch 9 9 1 17 Brice Panning 8 117 2 29 Josh Kirk 8 62 0 18 Dalton Thelen 4 41 0 15 Joe Fortwengler 3 90 30.0 37 Punt Returns No. Yards TD Long Kick Returns No. Yards TD Long Dalton Thelen 2 39 0 23 Dattor Thelen 2 17 0 11 Tackles UA-A Total Sacks Jake Krull 5-4 9 0.0	<u>In20 TB</u> 0 0 - - - - 0.0 0.0	T.J. Hodge Andrew VanErp Henry Trost Kai Barber Punting Cole Milz Punt Returns T.J. Hodge Kick Returns Henry Trost Matt Mohr Tackles Alex Sais James Inman	6 3 3 No. Y 1 No. Y 1 No. Y 1 UA-A 3-7 5-4	113 81 48 29 (ds A 34 34 (ards 2 (ards 68 23 Total 10 9	0 1 0 0 vg Long 4.0 34 TD Lon 0 TD Lon 0 0 Sacks 0.0 1.5	46 57 26 15 ↓ 1 0 ng 2 24 23 TFL 0.0 1.5
Brayton Finch 9 9 1 17 Brice Panning 8 117 2 29 Josh Kirk 8 62 0 18 Datton Thelen 4 41 0 15 Punting No. Yds Avg Long J Joe Fortwengler Joe Fortwengler 3 90 30.0 37 Punt Returns No. Yards TD Long Kick Returns No. Yards TD Long Brady Fasig 29 39 0 11 Tackes UA-A Tool 11 Tackes UA-A 7 0 11 Tackes 4-3 7 0.0 Austin Fest 4-1 5 0.0	<u>TFL</u> 0.0 0.0 0.0 0.0 0.0 0.0 0.0	T.J. Hodge Andrew VanErp Henry Trost Kai Barber Punting Cole Milz Punt Returns T.J. Hodge Kick Returns Henry Trost Matt Mohr Tackles James Inman Difetruszewski	6 3 3 No. Y 1 No. Y 1 No. Y 1 No. Y 3 1 UA-A 3-7 5-4 4-2	113 81 48 29 (ds A 34 34 (ards 2 (ards 2 (ards 2 2 (ards 2 2 (ards 2 3 (ards 2 3 (ards) 2 (ards) (ards) 2 (ards) (ard) (ards)) (ards) (ards) (ards)) (ards) (ards)) (ards)) (ards)) (ards)) (ards)) (ards)) (ards)) (ards)) (ards)) (ards)) (ards)) (ards)) (ards)) (ards)) (ards)) (ards)) (ards)) ((ards)) (ards)) ((ards)) ((ards)) ((ards)) ((ards)) ((ards)) ((a	0 1 0 0 vg Long 4.0 34 TD Lon 0 TD Lon 0 0 Sacks 0.0 1.5 1.0	46 57 26 15 15 1 10 10 10 2 2 2 2 3 3 10 2 4 2 3 3 0.0 1.5 3.0 0.0
Brayton Finch 9 9 1 17 Brice Panning 8 117 2 29 Josh Kirk 8 62 0 18 Dalton Thelen 4 41 0 15 Joe Fortwengler 3 90 30.0 37 Punt Returns No. Yards TD Long Kick Returns No. Yards TD Long Brady Essig 2 39 0 23 Dalton Thelen 2 17 0 11 Tackles UA-A Total Sacks Jake Krull 5-4 9 0.0 Austhrew Montplais 4-3 7 0.0 Austhres 4-1 7 0.0 Qtr Time Scoring Play V	- - - - - - - - - 0.0 0.0 1.0 0.0	T.J. Hodge Andrew VanErp Henry Trost Kai Barber Punting Cole Milz Punt Returns T.J. Hodge T.J. Hodge Kick Returns Henry Trost Matt Mohr Tackles Alex Sals James Inman DPietruszewski John Kohler	6 3 3 No. Y 1 No. Y 1 No. Y 1 No. Y 3 1 UA-A 3-7 5-4 4-2	113 81 48 29 (ds A 34 34 (ards 2 (ards 2 (ards 2 2 (ards 2 2 (ards 2 3 (ards 2 3 (ards) 2 (ards) (ards) 2 (ards) (ard) (ards)) (ards) (ards) (ards)) (ards) (ards)) (ards)) (ards)) (ards)) (ards)) (ards)) (ards)) (ards)) (ards)) (ards)) (ards)) (ards)) (ards)) (ards)) (ards)) (ards)) (ards)) ((ards)) (ards)) ((ards)) ((ards)) ((ards)) ((ards)) ((ards)) ((a	0 1 0 0 vg Long 4.0 34 TD Lon 0 TD Lon 0 0 Sacks 0.0 1.5 1.0	46 57 26 15 15 15 10 10 10 10 10 10 10 10 10 10 10 10 10
Brayton Finch 9 9 1 17 Brice Panning 8 117 2 29 Josh Kirk 8 62 0 18 Datton Thelen 4 41 0 15 Punting No. Yds Avg Long J Joe Fortwengler Joe Fortwengler 3 90 30.0 37 Punt Returns No. Yards TD Long Kick Returns No. Yards TD Long Datton Thelen 2 39 0 23 Datton Thelen 2 17 0 11 Tackes UA-A Total Sacks 4-3 7 0.0 Austin Fest 4-3 7 0.0 Austin Fest 4-1 5 0.0 Qtr <time< td=""> Scoring Play 1st 05:29 SUL-Ravi Alson 5 yd pastrom Jack 5 0.0</time<>	TINE TEL 0 0 - - - TFL 0.0 0.0 0.0 0.0 0.0 0.0 0.0 0.	T.J. Hodge Andrew VanErp Henry Trost Kai Barber Punting Cole Milz Punt Returns T.J. Hodge Kick Returns Henry Trost Matt Mohr Tackles James Inman Difetruszewski John Kohler	6 3 No. Y 1 No. Y 1 No. Y 1 UA-A 3 1 UA-A 4-2 4-1	113 81 48 29 (ds A 34 34 (ards 2 (ards 2 (ards 2 2 (ards 2 2 (ards 2 3 (ards 2 3 (ards) 2 (ards) (ards) 2 (ards) (ard) (ards)) (ards) (ards) (ards)) (ards) (ards)) (ards)) (ards)) (ards)) (ards)) (ards)) (ards)) (ards)) (ards)) (ards)) (ards)) (ards)) (ards)) (ards)) (ards)) (ards)) (ards)) ((ards)) (ards)) ((ards)) ((ards)) ((ards)) ((ards)) ((ards)) ((a	0 1 0 0 vg Long 4.0 34 TD Lon 0 TD Lon 0 0 Sacks 0.0 1.5 1.0	46 57 26 15 15 1 10 10 10 10 22 24 23 TFL 0.0 1.5 3.0 0.0 1.5 3.0 0.0 V-H 0 - 7
Brayton Finch 9 9 1 17 Brice Panning 8 117 2 29 Josh Kirk 8 62 0 18 Daton Thelen 4 41 0 15 Punting No. Yds Avg Long J Joe Fortwengler 3 90 30.0 3' Punt Returns No. Yards TD Long Kick Returns No. Yards TD Long Jake Krull 2 39 0 23 Jake Krull 4-3 7 0.0 Matthew Montplais 4-3 7 0.0 Austin Fest 4-1 5 0.0 Qtr <time< td=""> Scoring Play 1st 05:29 SUL-Ravi Alston 5 y dpass from Jant <</time<>	TIPL TB 0 0 - - - - - - - - - - - - - - - - - -	T.J. Hodge Andrew VanErp Henry Trost Kai Barber Punting Cole Milz Punt Returns T.J. Hodge Kick Returns Henry Trost Matt Mohr Tackles Alex Sais James Inman DPietruszewski John Kohler	6 3 3 1 No. Y 1 No. Y 1 UA-A 3-7 5-4 4-2 4-1 0-794:31	113 81 48 29 (ds A 34 34 (ards 2 (ards 2 (ards 2 2 (ards 2 2 (ards 2 3 (ards 2 3 (ards) 2 (ards) (ards) 2 (ards) (ard) (ards)) (ards) (ards) (ards)) (ards) (ards)) (ards)) (ards)) (ards)) (ards)) (ards)) (ards)) (ards)) (ards)) (ards)) (ards)) (ards)) (ards)) (ards)) (ards)) (ards)) (ards)) ((ards)) (ards)) ((ards)) ((ards)) ((ards)) ((ards)) ((ards)) ((a	0 1 0 0 vg Long 4.0 34 TD Lon 0 TD Lon 0 0 Sacks 0.0 1.5 1.0	46 57 26 15 1 1 0 ng 24 24 23 TFL 0.0 1.5 3.0 0.0 V-H 0.7 7 - 7
Brayton Finch 9 9 1 17 Brice Panning 8 117 2 29 Josh Kirk 8 62 0 18 Datton Thelen 4 41 0 15 Punting No. Yds Avg Long J Joe Fortwengler 3 90 30.0 37 Punt Returns No. Yards TD Long Kick Returns No. Yards TD Long Datton Thelen 2 39 0 23 Datton Thelen 2 17 0 11 Tackes UA-A Total Sacks 4-3 7 0.0 Austin Fest 4-1 5 0.0 Qtr Time Scoring Play 1st 05:52 SUL-Rav Maton 5 vp dass from Jade 1st 05:52 SUL-Nav Maton 5 vp dass from Jade 0.0 1st 05:52 SUL-Rav Ware 5 vp dass from Jade	In 20 TB 0 0 - - - - - - - - - - - - - - - - - -	T.). Hodge Andrew VanErp Henry Trost Kai Barber Punting Cole Milz Punt Returns T.J. Hodge Kick Returns Henry Trost Matt Mohr Tackles Alex Sais James Inman Deltertuszewski John Kohler	6 3 No. Y 1 No. Y 1 No. Y 1 No. Y 1 UA-A 3-7 5-4 4-2 4-1 0.79431 71:15	113 81 48 29 (ds A 34 34 (ards 2 (ards 2 (ards 2 2 (ards 2 2 (ards 2 3 (ards 2 3 (ards) 2 (ards) (ards) 2 (ards) (ard) (ards)) (ards) (ards) (ards)) (ards) (ards)) (ards)) (ards)) (ards)) (ards)) (ards)) (ards)) (ards)) (ards)) (ards)) (ards)) (ards)) (ards)) (ards)) (ards)) (ards)) (ards)) ((ards)) (ards)) ((ards)) ((ards)) ((ards)) ((ards)) ((ards)) ((a	0 1 0 0 vg Long 4.0 34 TD Lon 0 TD Lon 0 0 Sacks 0.0 1.5 1.0	46 57 26 15 1 2 1 2 1 2 1 2 1 2 1 2 1 0 1 2 2 1 2 2 1 2 1 0 1 2 2 1 2 1 0 1 2 1 2 1 2 1 2 1 2 1 2 1 2 1 2 1 2 1 2 1 2 1 2 1 2 1 2 1 2 1 2 1 2 1 2 1 2 1 2 1 2 1 2 1 2 1 2 1 2 1 2 1 2 1 1 1 0 1 1 0 1 1 0 1 1 0 1 1 0 1 1 0 1 1 0 1 1 0 1 1 0 1 1 0 1 1 0 1 1 1 0 1 1 1 1 0 1 1 1 1 1 1 1 1 1 1
Brayton Finch 9 9 1 17 Brice Panning 8 117 2 29 Josh Kirk 8 62 0 18 Daton Thelen 4 41 0 15 Punting No. Yds Avg Long J Joe Joe Fortwengler 3 90 30.0 37 Punt Returns No. Yards TD Long Kick Returns No. Yards TD Long Kick Returns No. Yards TD 11 Tackes Q-4 To 11 Tackes U-4 9 0.0 Matthew Montplais 4-3 7 0.0 Austin Fest U-4 5 0.0 Qtr Time Scoring Play 1st 05:29 Stu No.51 QAC Row Passfrom Jac 0.0 Qtr Time Scoring Play 1st 0.5:29 Stu<-Ray Alsbin 5 y dass from Jac	TFL 0 0 0 0 0 0 0 0 0 0 0 0 0 0 0 0 0 0 0	T.J. Hodge Andrew VanErp Henry Trost Kai Barber Punting Cole Milz Punt Returns T.J. Hodge T.J. Hodge Kick Returns T.J. Hodge Kick Returns Henry Trost Matt Mohr Tackles James Inman Difetruszewski John Kohler sim Solors kick), 846 238 (Andrew Abeggien kick), 1	6 3 No. Y 1 No. Y 1 No. Y 1 UA-A 3-7 5-4 4-2 4-1 0.794:31 71:15 -736:03	113 81 48 29 (ds A 34 34 (ards 2 (ards 2 (ards 2 2 (ards 2 2 (ards 2 3 (ards 2 3 (ards) 2 (ards) (ards) 2 (ards) (ard) (ards)) (ards) (ards) (ards)) (ards) (ards)) (ards)) (ards)) (ards)) (ards)) (ards)) (ards)) (ards)) (ards)) (ards)) (ards)) (ards)) (ards)) (ards)) (ards)) (ards)) (ards)) ((ards)) (ards)) ((ards)) ((ards)) ((ards)) ((ards)) ((ards)) ((a	0 1 0 0 vg Long 4.0 34 TD Lon 0 TD Lon 0 0 Sacks 0.0 1.5 1.0	46 57 26 1 1 1 1 0 0 0 0 0 0 0 0 0 0 0 0 0
Brayton Finch 9 9 1 17 Brice Panning 8 117 2 29 Josh Kirk 8 62 0 18 Datton Thelen 4 41 0 15 Punting No. Yds Avg Long J Joe Fortwengler Joe Fortwengler 3 90 30.0 37 Punt Returns No. Yards TD Long Kick Returns No. Yards TD Long Brady Essig 2 39 0 23 Datton Thelen 2 17 0 11 Tackes UA-A Total Sacks 0.0 Austin Fest 4-1 5 0.0 Qr Time Scoring Play Tat Of:29 SUL Avis Naton 5 vd pass from Jad 0:0 13 0:51 GAC - Brok Panning 2 vd pass from Jad 1st 05:51 SUL Avis Parkon Finch 8 vd pass from Jad 0:20 GAC - Brok Paring 2 vd pass from Jad <tr< td=""><td>In 20 TB 0 0 - -<td>T.). Hodge Andrew VanErp Henry Trost Kai Barber Punting Cole Milz Punt Returns T.J. Hodge Kick Returns Henry Trost Matt Mohr Tackles Alex Sains James Imma DPietruszewski John Kohler stin Solors kick), 846 238 (Andrew Abeggien kick), 1272</td><td>6 3 No. Y 1 No. Y 1 No. Y 1 No. Y 1 UA-A 3-7 5-4 4-2 4-1 0-794:31 71:15 -736:03 5:11</td><td>113 81 48 29 (ds A 34 34 (ards 2 (ards 2 (ards 2 2 (ards 2 2 (ards 2 3 (ards 2 3 (ards) 2 (ards) (ards) 2 (ards) (ard) (ards)) (ards) (ards) (ards)) (ards) (ards)) (ards)) (ards)) (ards)) (ards)) (ards)) (ards)) (ards)) (ards)) (ards)) (ards)) (ards)) (ards)) (ards)) (ards)) (ards)) (ards)) ((ards)) (ards)) ((ards)) ((ards)) ((ards)) ((ards)) ((ards)) ((a</td><td>0 1 0 0 vg Long 4.0 34 TD Lon 0 TD Lon 0 0 Sacks 0.0 1.5 1.0</td><td>46 57 26 15 1 1 0 0 0 0 0 0 0 0 0 0 0 0 0 0 0 0</td></td></tr<>	In 20 TB 0 0 - - <td>T.). Hodge Andrew VanErp Henry Trost Kai Barber Punting Cole Milz Punt Returns T.J. Hodge Kick Returns Henry Trost Matt Mohr Tackles Alex Sains James Imma DPietruszewski John Kohler stin Solors kick), 846 238 (Andrew Abeggien kick), 1272</td> <td>6 3 No. Y 1 No. Y 1 No. Y 1 No. Y 1 UA-A 3-7 5-4 4-2 4-1 0-794:31 71:15 -736:03 5:11</td> <td>113 81 48 29 (ds A 34 34 (ards 2 (ards 2 (ards 2 2 (ards 2 2 (ards 2 3 (ards 2 3 (ards) 2 (ards) (ards) 2 (ards) (ard) (ards)) (ards) (ards) (ards)) (ards) (ards)) (ards)) (ards)) (ards)) (ards)) (ards)) (ards)) (ards)) (ards)) (ards)) (ards)) (ards)) (ards)) (ards)) (ards)) (ards)) (ards)) ((ards)) (ards)) ((ards)) ((ards)) ((ards)) ((ards)) ((ards)) ((a</td> <td>0 1 0 0 vg Long 4.0 34 TD Lon 0 TD Lon 0 0 Sacks 0.0 1.5 1.0</td> <td>46 57 26 15 1 1 0 0 0 0 0 0 0 0 0 0 0 0 0 0 0 0</td>	T.). Hodge Andrew VanErp Henry Trost Kai Barber Punting Cole Milz Punt Returns T.J. Hodge Kick Returns Henry Trost Matt Mohr Tackles Alex Sains James Imma DPietruszewski John Kohler stin Solors kick), 846 238 (Andrew Abeggien kick), 1272	6 3 No. Y 1 No. Y 1 No. Y 1 No. Y 1 UA-A 3-7 5-4 4-2 4-1 0-794:31 71:15 -736:03 5:11	113 81 48 29 (ds A 34 34 (ards 2 (ards 2 (ards 2 2 (ards 2 2 (ards 2 3 (ards 2 3 (ards) 2 (ards) (ards) 2 (ards) (ard) (ards)) (ards) (ards) (ards)) (ards) (ards)) (ards)) (ards)) (ards)) (ards)) (ards)) (ards)) (ards)) (ards)) (ards)) (ards)) (ards)) (ards)) (ards)) (ards)) (ards)) (ards)) ((ards)) (ards)) ((ards)) ((ards)) ((ards)) ((ards)) ((ards)) ((a	0 1 0 0 vg Long 4.0 34 TD Lon 0 TD Lon 0 0 Sacks 0.0 1.5 1.0	46 57 26 15 1 1 0 0 0 0 0 0 0 0 0 0 0 0 0 0 0 0
Brayton Finch 9 9 1 17 Brice Panning 8 117 2 29 Josh Kirk 8 62 0 18 Daton Thelen 4 41 0 15 Punting No. Yds Avg Long J Joe Fortwengler 3 90 30.0 37 Punt Returns No. Yards TD Long Kick Returns No. Yards TD Long Kick Returns No. Yards TD 11 Tackes 239 0 23 Daton Thelen 2 17 0 11 Tackes UA-A Total Sacks -3 7 0.0 Austin Fest 4-1 5 0.0 Qtr Time Scoring Play 1at 05:29 Sull - Rark Alon 5 vj dass from Joe 14:29 Sull - Nark Alon 5 vj dass from Joe 14:29 Sull - Nark Alon 5 vj dass from Joe 14:29 Sull - Nark Alon 5 vj dass from Joe 14:29 Sull - Nark Alon 5 vj dass from Joe 14:29 Sull - Nark Alon 5 vj dass from Joe 13:20 Sull - Nark Alon 5 vj dass from Joe 13:20 Sull -	In20 TB 0 0 - - <td>T.J. Hodge Andrew VanErp Henry Trost Kai Barber Punting Cole Milz Punt Returns T.J. Hodge Kick Returns T.J. Hodge Kick Returns Tackles Henry Trost Matt Mohr Tackles James Inman Difetruszewski John Kohler tim Solon kick), 848 238 (Andrew Abegin kick), 1 (Andrew Abegin kick), 2 (Andrew Abegin kick), 3 (Andrew Abegin kick), 3 (Andrew Abegin ki</td> <td>6 3 No. Y 1 No. Y 1 No. Y 1 No. Y 1 0.794:31 7.1:15 -736:03 5:11 0.0:36</td> <td>113 81 48 29 (ds A 34 34 (ards 2 (ards 2 (ards 2 2 (ards 2 2 (ards 2 3 (ards 2 3 (ards) 2 (ards) (ards) 2 (ards) (ard) (ards)) (ards) (ards) (ards)) (ards) (ards)) (ards)) (ards)) (ards)) (ards)) (ards)) (ards)) (ards)) (ards)) (ards)) (ards)) (ards)) (ards)) (ards)) (ards)) (ards)) (ards)) ((ards)) (ards)) ((ards)) ((ards)) ((ards)) ((ards)) ((ards)) ((a</td> <td>0 1 0 0 vg Long 4.0 34 TD Lon 0 TD Lon 0 0 Sacks 0.0 1.5 1.0</td> <td>46 57 26 15 1 1 0 ng 2 rfl 22 30 rfl 10 1.5 3.0 0.0 1.5 3.0 0.0 v+ 7 - 7 7 - 14 14 - 21 14 - 21 14 - 21</td>	T.J. Hodge Andrew VanErp Henry Trost Kai Barber Punting Cole Milz Punt Returns T.J. Hodge Kick Returns T.J. Hodge Kick Returns Tackles Henry Trost Matt Mohr Tackles James Inman Difetruszewski John Kohler tim Solon kick), 848 238 (Andrew Abegin kick), 1 (Andrew Abegin kick), 2 (Andrew Abegin kick), 3 (Andrew Abegin kick), 3 (Andrew Abegin ki	6 3 No. Y 1 No. Y 1 No. Y 1 No. Y 1 0.794:31 7.1:15 -736:03 5:11 0.0:36	113 81 48 29 (ds A 34 34 (ards 2 (ards 2 (ards 2 2 (ards 2 2 (ards 2 3 (ards 2 3 (ards) 2 (ards) (ards) 2 (ards) (ard) (ards)) (ards) (ards) (ards)) (ards) (ards)) (ards)) (ards)) (ards)) (ards)) (ards)) (ards)) (ards)) (ards)) (ards)) (ards)) (ards)) (ards)) (ards)) (ards)) (ards)) (ards)) ((ards)) (ards)) ((ards)) ((ards)) ((ards)) ((ards)) ((ards)) ((a	0 1 0 0 vg Long 4.0 34 TD Lon 0 TD Lon 0 0 Sacks 0.0 1.5 1.0	46 57 26 15 1 1 0 ng 2 rfl 22 30 rfl 10 1.5 3.0 0.0 1.5 3.0 0.0 v + 7 - 7 7 - 14 14 - 21 14 - 21 14 - 21
Brayton Finch 9 9 1 17 Brice Panning 8 117 2 29 Josh Kirk 8 62 0 18 Datton Thelen 4 41 0 15 Punting No. Yds Avg Long J Joe Fortwengler Joe Fortwengler 3 90 30.0 37 Punt Returns No. Yards TD Long Kick Returns No. Yards TD Long Brady Essig 2 39 0 23 Datton Thelen 2 17 0 11 Tackes UA-A Total Sacks 0.0 Austin Fest 4-1 5 0.0 Qr Time Scoring Play Tat Of:29 SUL Avis Naton 5 vd pass from Jad 0:0 13 0:51 GAC - Brok Panning 2 vd pass from Jad 1st 05:51 SUL Avis Parkon Finch 8 vd pass from Jad 0:20 GAC - Brok Paring 2 vd pass from Jad <tr< td=""><td>In 20 TB 0 0 - -<td>T.). Hodge Andrew VanErp Henry Trost Kai Barber Punting Cole Milz Punt Returns T.J. Hodge Kick Returns Henry Trost Matt Mohr Tackles Alew Sains Dohn Kohler stin Solors kick), 846 238 (Andrew Abeggen kick), 12-72 s kick Block(), 12-72 s kick Block(), 12-72</td><td>6 3 1 No. Y 1 No. Y 1 No. Y 1 No. Y 3 1 UA-A 3-7 5-4 4-2 4-1 0.794:31 7:15 4-2 4-1 0.794:31 7:15 1:10 0.15 1:10</td><td>113 81 48 29 (ds A 34 34 (ards 2 3 (ards 2 3 3 3 4 34 34 (ards 2 3 7 0 10 9 6 5</td><td>0 1 0 0 vg Long 4.0 34 TD Lon 0 TD Lon 0 0 Sacks 0.0 1.5 1.0</td><td>46 57 26 15 1 1 1 0 0 0 0 0 0 0 0 0 0 0 0 0 0 0</td></td></tr<>	In 20 TB 0 0 - - <td>T.). Hodge Andrew VanErp Henry Trost Kai Barber Punting Cole Milz Punt Returns T.J. Hodge Kick Returns Henry Trost Matt Mohr Tackles Alew Sains Dohn Kohler stin Solors kick), 846 238 (Andrew Abeggen kick), 12-72 s kick Block(), 12-72 s kick Block(), 12-72</td> <td>6 3 1 No. Y 1 No. Y 1 No. Y 1 No. Y 3 1 UA-A 3-7 5-4 4-2 4-1 0.794:31 7:15 4-2 4-1 0.794:31 7:15 1:10 0.15 1:10</td> <td>113 81 48 29 (ds A 34 34 (ards 2 3 (ards 2 3 3 3 4 34 34 (ards 2 3 7 0 10 9 6 5</td> <td>0 1 0 0 vg Long 4.0 34 TD Lon 0 TD Lon 0 0 Sacks 0.0 1.5 1.0</td> <td>46 57 26 15 1 1 1 0 0 0 0 0 0 0 0 0 0 0 0 0 0 0</td>	T.). Hodge Andrew VanErp Henry Trost Kai Barber Punting Cole Milz Punt Returns T.J. Hodge Kick Returns Henry Trost Matt Mohr Tackles Alew Sains Dohn Kohler stin Solors kick), 846 238 (Andrew Abeggen kick), 12-72 s kick Block(), 12-72 s kick Block(), 12-72	6 3 1 No. Y 1 No. Y 1 No. Y 1 No. Y 3 1 UA-A 3-7 5-4 4-2 4-1 0.794:31 7:15 4-2 4-1 0.794:31 7:15 1:10 0.15 1:10	113 81 48 29 (ds A 34 34 (ards 2 3 (ards 2 3 3 3 4 34 34 (ards 2 3 7 0 10 9 6 5	0 1 0 0 vg Long 4.0 34 TD Lon 0 TD Lon 0 0 Sacks 0.0 1.5 1.0	46 57 26 15 1 1 1 0 0 0 0 0 0 0 0 0 0 0 0 0 0 0



35-27.

SAINT PETER, Minn. - In a fourth quarter that would see 40 points scored, it would be the two-point margin that Bethel held in the quarter that would prove to be the difference in the Gustavus football teams 35-33 loss to the Royals. With the loss, the Gusties fall to 2-2 overall and 0-2 in the MIAC while Bethel improves to 3-0 and 1-0 in the conference.

"We knew it was going to be a competitive game," said Head Coach Peter Haugen. "I loved what we did early on that fourth down when we got that stop, it really changed the momentum and then we just hung in there. We had a shot at the end with a nice drive down the field but turnovers are the day. They're always tough things but we'll learn from it, and get back at it.'

The Gusties received the opening kickoff, but an interception early on gave the Royals the ball in Gustavus territory. The Royals made quick work of the short field and a quarterback sneak for a score put them up 7-0. After three consecutive three-and-outs between both teams the Royals gained possession and went on a 10-play, 68-yard drive capped off by a 10-vard touchdown pass to go up 14-0.

After Bethel forced another Gustie punt, on their ensuing possession the Royals went for it on fourth and short in their own territory and the Gusties held pat and started in good field position. The Gusties capitalized when David Peal (So., Worchester, Mass.) ran one in from two yards out to put Gustavus on the board and bring the score to 14-7.

The two teams would trade possession late in the first half with neither team entering the red zone and they went to the break with the Royals on top 14-7. In the first half Bethel outgained Gustavus in total yards 155-89.

The second half started out with the Royals in possession. Bethel completed a pass on their second play of the half, but Graham Nistler (So., St. Cloud) was able to force a fumble that would be recovered by the Gusties to give them possession. However, the next pass from Michael Veldman (Sr., Becker) was intercepted and the Royals took back over. With the Royals in the red zone, Gustavus would hold them and force a field goal attempt from 32 yards out that was missed and kept it a one score game.

The two teams played stout defense the next two possessions before the Gusties took over with 7:05 remaining in the third guarter. Gustavus marched down the field in two minutes and 15 seconds as Brice Panning (Sr., Hamburg) caught his seventh touchdown of the year to even things at 14 all. Bethel responded though, using the ground game and a timely completion to march down the field and they punched in a score on the first play of the fourth quarter to go up 21-14.

Gustavus answered with a third down 36-vard completion from Veldman to Josh Kirk (Sr., Garvin, Minn.) that kept the the drive alive before Dalton Thelen (So., Cold Spring, Minn.) caught his first touchdown of the season to even things at 21. On the ensuing kickoff the Gusties executed a pooch kick that the Royals weren't prepared for that hit one of their blockers and the Gusties recovered to get the ball at the Bethel 30.

Gustavus once again made guick work of the short field as Brayton Finch (Sr., Mount Morris, III.) caught a six-yard reception for a score to give the Gusties the lead. The extra point snap was botched, and the point after try was no good so the Gusties held a 27-21 lead.

The Royals made quick work on their next possession, going 65 yards in three minutes and nine seconds to score and the extra point put them ahead 28-27. After the Royals kicked off, the first Gustavus play of the ensuing possession was intercepted and returned inside the Gustavus 20. The Royals went to the ground and eventually found the end zone to go up With time winding down the Gusties had one last possession to try to find the end zone and a successful two-point conversion. Veldman found Panning a few times to get the ball into Bethel territory. After Veldman ran a quarterback draw on third and short to gain a first down, he found Panning again on the following play to get the ball inside the 10 yard line. On second and goal, Veldman lofted one to the left corner of the endzone and Panning made an incredible one handed catch to bring the score to 35-33. The two-point attempt was unsuccessful though. The onside kick by the Gusties gave them a chance as they were able to get the ball loose and on the ground but the Royals recovered and kneeled out the clock for the victory.

Veldman was 22-for-41 in the contest with 269 yards passing, four touchdowns, and four interceptions, while his top target Brice Panning had nine catches for 122 yards and two scores. Peal led the ground attack with 14 carries for 53 yards and a touchdown.

On defense, Jake Krull (Sr., Plymouth) led the team with nine tackles while Avery Bachman (Sr., Saint Peter) and Jake Boykin (Sr., Las Cruces, N.M.) both had seven with Bachman having one tackle for loss.

			~ ~ ~		
	Score	BU 35	GAC 33		
	FIRST DOWNS	17	25		
	RUSHES-YARDS (NET)	43-189	27-52		
	PASSING YDS (NET)	168	269		
	Passes Att-Comp-Int	21-16-0	41-22-4		
	TOTAL OFFENSE PLAYS-YAR		68-321		
	Fumble Returns-Yards	0-0	0-0		
	Punt Returns-Yards	2-10	1-12		
	Kickoff Returns-Yards	3-25	5-78		
	Interception Returns-Yards	4-79	0-0		
	Punts (Number-Avg)	4-46.0	5-33.2		
	Fumbles-Lost	3-2	0-0		
	Penalties-Yards	11-120	3-30		
	Possession Time	30:29	29:31		
	Third-Down Conversions	7 of 13	6 of 12		
	Fourth-Down Conversions	0 of 1	0 of 0		
	Red-Zone Scores-Chances	5-6	5-5		
Bethel		Gustavus Adolp	ohus		
Rushing	No. Gain Loss Net TD Lg Avg	Rushing	No. Gain Lo	ss Net Ti	D Lg Avg
Sam Gibas	18 107 1 106 1 14 5.9	David Peal	14 51	2 49	1 19 3.5
Jaran Roste	19 65 5 60 2 14 3.2	Dalton Thelen	5 18	1 17	0 11 3.4
Mike Delich	2 7 0 7 0 4 3.5	Josh Kirk	1 1		0 1 1.0
Sid Boros	1 7 0 7 0 7 7.0	Michael Veldman	78	23 -15	0 3 -2.1
Passing	C-A-I Yds TD Long Sack	Passing	C-A-I	Yds TD L	ong Sack
Jaran Roste	16-21-0 168 2 25 0	Michael Veldman	22-41-4	269 4	36 4
Receiving	No. Yards TD Long	Receiving	No. Yards	TD Loi	
Sam Gibas Drew Larsen	4 37 0 15 4 30 2 11	Brice Panning Josh Kirk	9 122 4 62		18 36
John Carlson	3 52 0 25	Brayton Finch	4 02		12
Grant Friedlein	2 34 0 21	Brady Essig	2 24		21
		, ,			
Punting Dane Schumacher	No. Yds Avg Long In20 TB	Punting	No. Yds	Avg Long	
Jaran Roste	2 116 58.0 67 0 1 2 68 34.0 35 1 0	Joe Fortwengler	5 166	33.2 49	2 0
Punt Returns	No. Yards TD Long	Punt Returns	No. Yards		
Nic Jones	2 10 0 6	Avery Bachman	1 12	0 1	12
Kick Returns	No. Yards TD Long	Kick Returns	No. Yards		
Nic Jones	1 18 0 18	Dalton Thelen	2 31		18
Josh Apperson	1 7 0 7	Brady Essig	1 14	0 1	14
Tackles	UA-A Total Sacks TFL	Tackles	UA-A Tota		TFL
Matt Feldick	6-1 7 0.0 0.0	Jake Krull		9 0.0	0.0
Tavian Swanson	6-1 7 0.0 0.0	Jake Boykin		7 0.0	0.0
Cale Ferrin	3-4 7 0.0 0.0	Avery Bachman		7 0.0	0.0
Jacob Hall	6-0 6 0.0 0.0	Kolt Gorg	3-1	4 0.0	0.0
Qtr Time	Scoring Play				V-H
1st 09:52	BU - Jaran Roste 1 yd run (Bjorn Charle				7 - 0
2nd 14:12	BU - Drew Larsen 11 yd pass from Jara			8 5:32	14 - 0
06:56	GAC - David Peal 2 yd run (Andrew Abe				14 - 7
3rd 03:50	GAC - Brice Panning 14 yd pass from Michael Veldma		-/53:15		14 - 14
4th 14:54 11:18	BU - Sam Gibas 12 yd run (Bjorn Charle GAC - Dalton Thelen 15 yd pass from Michael Veldma		0 70 2-50		21 - 14 21 - 21
		III (ADUGEW ADEQUED KICK), 1			
		(Brady Essig page intent) A.	30 1-41		21 - 27
09:09	GAC - Brayton Finch 6 yd pass from Michael Veldman			.74	21 - 27
09:09 06:00	GAC - Brayton Finch 6 yd pass from Michael Veldman BU - Drew Larsen 4 yd pass from Jaran	Roste (Bjorn Charles		3:24	28 - 27
09:09	GAC - Brayton Finch 6 yd pass from Michael Veldman	Roste (Bjorn Charles es kick), 4-17 1:45	s kick), 6-65 3	3:24	

2019 GAME RECAPS

F

F

MOORHEAD, Minn. – Trailing by one with 30 seconds to play and the ball on its own 22 yard line, the odds were stacked against the Gustavus football team. Michael Veldman (Sr., Becker) took a snap and ended up scrambling left from the pocket before unleashing a deep ball on the run that traveled 50 yards in the air and was caught by Josh Kirk (Sr., Garvin) on the left sideline, which he was able to take in for the score.

"Great effort today by our players," said Head Coach Peter Haugen. "We stayed positive and poised after some adversity. Concordia was strong all day but were able to hang in there and play big in the fourth quarter. Today was a total team effort."

It didn't look great early on for the Gusties as they fumbled on the second play of the game and the Cobbers returned it to the one yard line, scoring on the ensuing play to go up 7-0. The Gusties would punt on their second possession and Concordia would stick to its game plan and rush on all 11 plays in the drive for another score to go up 14-0.

The Gusties then went on a 12-play, 75 yard drive capped off by a David Peal (So., Worchester, Mass.) one yard score. They would stop the Cobbers on their next possession and keep their momentum rolling, as Brice Panning (Sr., Hamburg) caught his ninth touchdown of the season to even things up at 14.

The Cobbers couldn't score on their next possession as time in the first half ran out and the two teams went to the break tied at 14. Gustavus out-gained Concordia in the first half 128-88.

In half number two the Cobbers received the kickoff and they went 70 yards in seven plays to retake a 21-14 lead. Veldman was intercepted on the following possession but Concordia was pinned deep in their own territory and went three-and-out. With the Cobbers forced to punt from their endzone the Gusties began their next drive in good field position. Gustavus would then go on a 10-play, 45 yard drive, capped off by Dalton Hermes' (Fy., Oregon, III.) first collegiate touchdown run to even things at 21-21.

The Gusties would force a punt on the next Cobber possession and get the ball on their own 20. Veldman found Kirk for 50 yards before connecting with Panning for thirty yards on the next play for the score and to give Gustavus their first lead of the game at 27-21. The Gusties missed the extra point and held a six-point lead with 8:52 remaining in the game.

The Gustie defense would hold strong and force another punt, but a Veldman interception gave the Cobbers good field position. Concordia capitalized, punching in a score with 1:08 to play and to take a 28-27 lead.

The Gusties would receive the ensuing kickoff and get called for holding to start their possession on their own 12-yard line. A false start would push them back to the seven before Veldman connected with Kirk for 15 yards to put the ball on the 22 to set up the final scoring play for the Gusties. After Kirk's touchdown grab, Panning caught a two-point conversion to push the Gustavus lead to 35-28. The Cobbers got the ball back with eight seconds left and ran two plays but neither netted them any yards as Gustavus took the victory.

In the contest, Gustavus had 426 yards of total offense while they held the Cobbers to just 228. It was through the air that the Gusties won the contest, as they threw for 395 yards, while Concordia didn't complete it a pass.

Veldman threw for the most yards of any Gustavus quarterback ever at Concordia as he was 21-of-32 for 395 yards and three touchdowns. Kirk had nine catches for 233 yards and a score, with his yardage being the second most in Gustavus football program history. Brayton Finch (Jr., Mount Morris, III.) had seven catches for 97 yards for the Black and Gold while Panning had four catches for 55 yards and two scores. Hermes led the rushing attack with eight carries for 30 yards and his first score of the season.

Jake Boykin (Sr., Las Cruces, N.M.) and Zach Jakes (So., Mankato) led the defense with eight tackles each, with Jakes recording a tackle for loss, while Zeke Erickson and Jake Krull (Sr., Plymouth) each had seven tackles.

With the win the Gusties improve to 3-2 overall and 1-2 in the MIAC while the Cobbers fall to 3-3. The win in Moorhead is the first win for Gustavus at Concordia since 2010, when the Gusties defeated Concordia 38-10 on Oct. 2.

			GAC	CC	
	Score		35	28	
	FIRST DOWNS	(NFT)	22	16	
	RUSHES-YARD		25-56 405	57-228 0	
	PASSING YDS (Passes Att-Comp		32-21-2	3-0-0	
		E PLAYS-YARDS	57-461	60-228	
	Fumble Returns-		0-0	1-25	
	Punt Returns-Ya		1-0	0-0	
	Kickoff Returns-		3-40	6-136	
	Interception Retu		0-0	2-0	
	Punts (Number-A		1-26.0	3-38.0	
	Fumbles-Lost	27	1-1	1-0	
	Penalties-Yards		6-59	6-37	
	Possession Time		27:35	32:25	
	Third-Down Conv	versions	6 of 9	6 of 12	
	Fourth-Down Cor		2 of 2	1 of 2	
	Red-Zone Scores	-Chances	3-4	2-2	
Gustavus	Adolphus	Co	oncordia-M'hea	d	
Rushing	No. Gain Loss Net T	D Lg Avg Ru	ushing	No. Gain Loss	Net TD Lg Avg
Dalton Hern			ake Kragnes	23 129 2	127 4 26 5.5
Dalton Thele			gan Hatfield	14 68 0	68 0 11 4.9
David Peal	6 10 3 7		ortenson	6 25 0	25 0 8 4.2
Michael Velo	man 3 13 12 1	0 13 0.3 W	yatt Curtis	4 24 0	24 0 13 6.0
Passing	C-A-I Yds TD	Long Sack Pa	assing	C-A-I Ye	ds TD Long Sack
Michael Velo			ake Kragnes	0-3-0	0 0 0 0
Receiving Josh Kirk Brayton Fin Brice Pannir Dalton Thele	h 7 107 0 g 4 55 2	ng Re 78 41 30 10	eceiving	No. Yards	<u>TD Long</u>
Punting	No. Yds Avg Long	In20 TB Pu	unting	No. Yds Av	/g Long In20 TB
Joe Fortwer			ex Berg	2 74 37	
Joe i ortifer	gici 1 20 2010 20		ake Kragnes	1 40 40	
Punt Retu Avery Bach		ng <u>P</u>	unt Returns	No. Yards	TD Long
Kick Retur	ns No. Yards TD Lo	ng Ki	ick Returns	No. Yards	TD Long
Dalton Thel			att Bye	5 122	0 41
Avery Bach	man 1 5 0	5 W	illie Julkes	1 14	0 14
Tackles	UA-A Total Sacks		ackles	UA-A Total	Sacks TFL
Zach Jakes	4-4 8 0.0		aison Grefe	7-1 8	0.0 0.0
Jake Boykir			ex Berg	2-6 8	0.0 0.0
Zeke Ericks			am Michel	1-5 6	0.0 0.5
Jake Krull	2-5 7 0.0	0.0 Ja	yce Johnson	3-1 4	0.0 0.0
	me Scoring Play				<u>V-Н</u>
	:00 CC - Blake Kragnes 1 yd				0 - 7
	:35 CC - Blake Kragnes 4 yd				0 - 14
	:16 GAC - David Peal 1 yd ru				7 - 14
	:00 GAC - Brice Panning 8 yd pass fro				14 - 14
	:36 CC - Blake Kragnes 26 yr :39 GAC - Dalton Hermes 4 y				14 - 21 21 - 21
	::39 GAC - Dalton Hermes 4 y :52 GAC - Brice Panning 30 yd pass fi				21 - 21 27 - 21
	:09 CC - Blake Kragnes 1 yd				27 - 21 27 - 28
	1:14 GAC - Josh Kirk 78 vd pass from 1				



SAINT PETER, Minn. – The Gustavus football team put together a strong all-around effort on Saturday to take down Hamline 69-21. The 69-point effort sets the Gustavus football program record for most points in a game. The Gusties scored 69 points against NPI in 1979, however, it went as an exhibition as NPI was not an NCAA institution. With the win the Gusties improve to 4-2 overall and 2-2 in the MIAC while the Pipers move to 1-6 overall and 0-5 in the conference.

"I couldn't be happier with the start of the game today," said Head Coach Peter Haugen. "Coming off a huge win last week our emphasis was that we had to come out and continue to grow and our guys were ready to play today. We had a ton of intensity, great spirit, we moved the ball well, and our defense was sharp.'

Gustavus forced a Hamline three-and-out to start the contest and its offense quickly found a stride. Starting in good field position, Michael Veldman (Sr., Becker) connected with Brice Panning (Sr., Hamburg) for 13 yards and then again for 37 yards, with the latter going for a touchdown to give the Gustavus near midfield. A 30-yard completion from Veldman to Josh Kirk (Sr., Garvin) guickly moved the Gusties into the red zone and an unsportsmanlike conduct on the Pipers put Gustavus inside the five, where Veldman took it in himself to put the home team up 14-0.

Gustavus's defense continued to step up to the plate, once again holding the Pipers without a first down as it forced a punt. Gustavus took over at its own 47-yard line, and used four plays, all 10-plus yards, with Panning catching his second touchdown of the game from 14 yards out to go up 21-0. Another defensive stop on Hamline's ensuing possession gave the ball back to the Black and Gold and the offense continued to roll. Veldman completed two passes for a combined 50 yards, before David Peal (So., Worchester, Mass.) took one in from 10 yards for the score to put Gustavus up 27-0 after a missed extra point.

The Pipers offense found a little rhythm late in the first quarter and the beginning of the second, as it went 75 yards in five plays to notch its first score of the game and bring the score to 27-7. The offense of Gustavus though, continued to be too much for the Pipers, as it went on an eight-play, 75-yard drive capped off by Avery Bachman's (Sr., Saint Peter) first career touchdown, as he rushed one in from two yards and put Gustavus up 34-7.

After a Hamline three-and-out and a shanked punt the Gusties took over at the Piper 35 yard line and used two plays before the Gusties employed their 'heavy' package on second and short, and Zach Jakes (So., Mankato) recorded his first collegiate touchdown with a 10-yard run and put Gustavus up 41-7. Hamline went on long drive but a penalty on fourth and manageable forced a punt and Gustavus took over from its own nine. With time in the first half winding down the Gusties marched on a seven-play, 93-yard drive, capped by Peal's second touchdown of the day to bring the score to 48-7.

The Gusties came out of the halftime break just as strong as they entered it, marching down the field in four plays with Dalton Thelen (So., Cold Spring) toting an eight-yard carry for a score to extend Gustavus's lead to 55-7. On their ensuing possession the Pipers went for it on fourth down in their own territory and were unsuccessful and the Gusties took over at Hamline's 45. It took just two plays for the Black and Gold to score as Peal broke a handful of tackles for his third touchdown of the day on a 28-yard scamper.

Hamline was able to get going on its next possession, going on a 10-play drive, with a touchdown pass on fourth-and-goal to bring the score to 62-14. Gustavus answered on the following possession when Hunter O'Bert (Jr., Eden Prarie) ran it in from the one-yard line, after he had made a fantastic one-handed grab earlier in the drive, to put the Gusties up 69-14 late in the third guarter.

The Pipers were able to score on their first drive of the fourth quarter before the two teams

played scoreless the rest of the fourth guarter and Gustavus took a 69-21 victory.

To go along with the school record of 69 points, the Gusties also tied the school record for touchdowns in a game with 10.

Veldman was solid through the air in the contest, playing just one half and completing 14of-15 passes for 275 yards and two scores. Panning, who was the beneficiary of both scores had eight catches for 144 yards, while Kirk had five catches for 157 yards. Brett Hufendick (Jr., Edina) played the second half at quarterback, going 4-of-7 for 121 yards and an interception. Peal led the ground attack with eight carries for 67 yards and three touchdowns, while 13 other Gusties had at least one rushing attempt.

To go along with their rushing touchdowns, Bachman and Jakes shined for the defense. Bachman had a team-high seven tackles, while Jakes added five and also had 2.5 tackles for loss. Jake Boykin (Sr., Las Cruces, N.M.) added five tackles for Gustavus, while Graham Nistler (So., St. Cloud) added four to go along with an interception in the fourth quarter.

"There's a lot of stuff that we can continue to clean up but the biggest thing today is we made better decisions with the ball and we look forward to a solid week of practice," said Haugen.

		HU GAC	
	Score	21 69	
	FIRST DOWNS	17 28	
	RUSHES-YARDS (NET)	38-103 31-200	
	PASSING YDS (NET)	127 406	
	Passes Att-Comp-Int	28-13-1 23-19-1	
	TOTAL OFFENSE PLAYS-YAR	DS 66-230 54-606	
	Fumble Returns-Yards	0-0 0-0	
	Punt Returns-Yards	2-13 0-0	
	Kickoff Returns-Yards	6-142 4-58	
	Interception Returns-Yards	1-11 1-14	
	Punts (Number-Avg)	6-33.0 2-40.0	
	Fumbles-Lost	0-0 0-0	
	Penalties-Yards	7-82 10-92	
	Possession Time Third-Down Conversions	32:39 27:21 4 of 15 2 of 6	
	Fourth-Down Conversions	4 of 15 2 of 6 2 of 4 1 of 1	
	Red-Zone Scores-Chances	3-5 8-8	
	Red-Zolle Scoles-Chances	5-5 8-8	
Hamline		Gustavus Adolphus	
Rushing	No. Gain Loss Net TD Lg Avg	Rushing No. Gain Los	
Manny Moton	7 26 2 24 0 12 3.4		0 67 3 28 8.4
Brandon Miller Connor Leavens	7 22 1 21 0 7 3.0 7 28 9 19 0 10 2.7		0 36 1 13 9.0
Zander Payne	6 17 0 17 0 7 2.8		0 29 0 16 14.5
Zanuel Fayne	0 17 0 17 0 7 2.0	Anthony Massinan 1 21	0 21 0 21 21.0
Passing	C-A-I Yds TD Long Sack		ds TD Long Sack
Connor Leavens	12-21-0 127 2 27 2		285 3 38 0
Manny Moton	0-4-1 0 0 0 0	Brett Hufendick 4-7-1	121 0 51 0
Receiving	No. Yards TD Long	Receiving No. Yards	TD Long
Triston Thomas	6 61 1 20	Brice Panning 8 144	2 37
Brandon Miller	2 3 0 3	Josh Kirk 5 157	0 51
Tann. Lunceford Matt Miller	1 27 0 27 1 17 1 17	Hunter O'Bert 2 64 Dalton Thelen 1 13	0 44 0 13
Place Pliner	1 1/ 1 1/	Daton melen 1 15	0 15
Punting	No. Yds Avg Long In20 TB 6 198 33.0 46 1 0		Avg Long In20 TB
Cole Cummings	6 198 33.0 46 1 0	Joe Fortwengler 2 80 4	0.0 40 0 0
Punt Returns	No. Yards TD Long	Punt Returns No. Yards	TD Long
Jack Vanpatter	2 13 0 7		
Kick Returns	No. Yards TD Long	Kick Returns No. Yards	TD Long
Triston Thomas	4 123 0 72	David Peal 1 16	0 16
Zander Payne	1 11 0 11	Kaleb Scott 1 13	0 13
Tackles	UA-A Total Sacks TFL	Tackles UA-A Total	Sacks TFL
Monty Stenroos	5-5 10 0.0 0.0	Avery Bachman 4-3 7	0.0 0.5
Logan Peterson	2-6 8 0.0 0.0	Jake Boykin 3-2 5	0.0 0.0
Qtr Time	Scoring Play		V-H
1st 11:32	GAC - Brice Panning 37 yd pass from Michael Veldma		0 - 7
07:43	GAC - Michael Veldman 3 yd run (Andre		0 - 14
05:05	GAC - Brice Panning 14 yd pass from Michael Veldma		0 - 21
02:21	GAC - David Peal 10 yd run (Andrew Ab		0 - 27
2nd 14:53 10:30	HU - Matt Miller 17 yd pass from Conno		2:28 7 - 27 7 - 34
07:37	GAC - Avery Bachman 2 yd run (Andrew GAC - Zach Jakes 10 yd pass from Michael Veldman (7 - 34
00:27	GAC - David Peal 3 yd run (Andrew Abe		7 - 41
3rd 12:52	GAC - David Pear S yd run (Andrew Abe GAC - Dalton Thelen 8 yd run (Jacob La	mb kick), 4-77 2:04	7 - 40
08:54	GAC - David Peal 28 yd run (Jacob Lam		7 - 62
03:24	HU - Triston Thomas 4 yd pass from Connor Leavens		14 - 62
00:23	GAC - Hunter O'Bert 1 yd run (Jacob La		14 - 69
4th 13:19	HU - Tyler Dobbs 1 yd run (Riley Bakke		21 - 69