



3-3, 2-2 MIAC

2-5, 0-5 MIAC

OCTOBER 20, 2018

Hollingsworth Field | Saint Peter, Minn. | 1 p.m. Watch Live: https://portal.stretchinternet.com/gac/ Live Stats: https://gustavus.edu/athletics/fb/LIVE/xlive.htm Radio: AM 860 KNUJ - New Ulm, Minn. (Tom Wheeler play-by-play)

Head Coach Peter Haugen (Bethel '91) Career Record: 45-51 (10th year)

STAT LEADERS

RUSHING | #2 David Peal 62-245 | 3 TD, 4.0 ypc, 40.8 ypg

PASSING | #4 Michael Veldman 104-184-1268 | 10 TD/6 INT, 211.3 ypg

RECEIVING | #5 Brice Panning 26-477 | 0 TD. 18.3 vpr. 79.5 vpg

TACKLES | #27 Matt Berkner 53 tackles | 3.0 TFL

QL	JICK COMPARIS	ON
22.8	Scoring Off.	16.6
<u>24.7</u>	Scoring Def.	42.9
<u>105.0</u>	Rushing Off.	89.9
<u>160.5</u>	Rushing Def.	240.1
<u>213.0</u>	Passing Off.	222.0
<u>141.2</u>	Passing Def.	194.6
<u>318.0</u>	Total Off.	311.9
<u>301.7</u>	Total Def.	434.7
<u>8-7</u>	Fumbles-Lost	12-9
28-259	Penalties-Yards	58-477
<u>28:50</u>	Time of Possessio	n 29:42
<u>45%</u>	3rd Down Conv.	36%

Head Coach Frank Haege (UW-Stout '92) Career Record: 55-82 (14th Year)

STAT LEADERS

RUSHING | #2 RaQuan Cunnigan 60-267 | 1 TD, 4.4 ypc, 38.1 ypg

PASSING | #13 Quentin Lake 91-164-1084 | 9 TD/8 INT, 154.9 ypg

RECEIVING | #6 Nick Heenie 69-992 | 10 TD, 14.4 ypr, 141.7 ypg

TACKLES | #57 Derek Givnn 62 tackles | 2.5 TFL, 2 FR

THE SERIES: Saturday's game marks the 77th all-time meeting between the Gustavus and Augsburg football programs. The Gusties lead the series 58-18 and have won the past four meetings. Last season at Edor Nelson Field, the Gusties jumped out to a 21-0 lead in the first half and never looked back. It was an aerial shootout with the two teams combining for 881 passing yards. In the end, the Gusties out-gained the Auggies 532-505 in total yards of offense in a 42-37 victory. Michael Veldman's 430 passing yards were the third most in a single game in Gustavus history.

4th Down Conv.

27%

30%

GOING FOR 500: The Golden Gusties have a long and storied football tradition that includes 22 MIAC titles. Today. Gustavus is looking to join an elite group of 56 NCAA Division III institutions whose football teams have won 500 games. The Gusties currently boast a 499-359-21 all-time record. The program ranks in the top-50 all-time in Division III (out of 235 institutions) with a 57.9 winning percentage. Among MIAC institutions, only Saint John's (635), St. Thomas (612), and Concordia (535) have more all-time wins than Gustavus.

LAST TIME OUT: Two blocked punts, one recovered for a touchdown, and a punt return touchdown highlighted the Gustavus football team's 42-14 win at Hamline last Saturday afternoon. The Gusties also had three rushing touchdowns and surpassed 400 yards of total offense for the first time this season to move to .500.

Gustavus out-gained Hamline 407-196 in total yards with a season-high 200 on the ground. David Peal (Fy., Worcester, Mass.) led the ground game with eight carries for 75 vards and a score. Rafael Soriano-Campos (Jr., Guadalaiara, Mexico) had 11 carries for 60 yards and two touchdowns. Michael Veldman (Sr., Becker, Minn.) completed 15-of-22 passes for 204 yards, a touchdown, and an interception. Brayton Fich (Jr., Mount Morris, III.) was the top target with five catches for 43 yards. Brice Panning (Jr., Hamburg, Minn.) finished with a game-high 120 all-purpose yards. Jake Boykin (Jr., Las Cruces, N.M.) led the team in tackles for the first time this season with six, including the forced fumble and recovery.



2018 Football Game Notes Contact: CJ Siewert, Sports Information Director siewert@gustavus.edu | (507) 933-7647

2018 SCHEDULE

SEPTEMBER 1 Martin Luther College New Ulm, Minn. | W 32-20



SEPTEMBER 8 Wisconsin-Stout Saint Peter, Minn. | L 23-24 OT

SEPTEMBER 15 Saint John's University Saint Peter, Minn. | L 13-45

SEPTEMBER 22 Bethel University Arden Hills, Minn. | L 0-31

OCTOBER 6 Homecoming/Hall of Fame Concordia College Saint Peter, Minn. | W 27-14

OCTOBER 13 Hamline University Saint Paul, Minn. | W 42-14

OCTOBER 20 Augsburg University Saint Peter, Minn. | 1 p.m.

OCTOBER 27 Carleton College Northfield, Minn. | 1 p.m.

NOVEMBER 3 Senior Day University of St. Thomas Saint Peter, Minn. | 1:10 p.m.

NOVEMBER 10 St. Olaf College Northfield, Minn. | 1 p.m.

QUICK FACTS

GUSTAVUS ADOLPHUS COLLEGE 1862

Founded[.] Location: Address:

Enrollment: Nickname: School Colors: Home Field: Surface:

Conference:

President: Athletic Director: AD Office Phone: Sports Information Director: SID Office Phone: Website:

Saint Peter, Minnesota 800 West College Ave. Saint Peter, MN 56082 2,200 Golden Gusties Black and Gold Hollingsworth Field SPINTURF Ultrablade **DFE 42** Minnesota Intercollegiate Athletic (MIAC) Rebecca M. Bergman Tom Brown (507) 933-7005

CJ Siewert (507) 933-7647 gustavus.edu/athletics/fb



GUSTAVUS ADOLPHUS COLLEGE 2-DEEP (OCT. 20 vs. AUGSBURG)

DEFENSE

OFFENSE

Quarterb	a ch	NJE	Left Tackle				DEFENSE							
4 Mi	chael Veldman rter Kopet	Sr. Fy.	6-4 6-2	210 195	Becker, Minn./Becker Cleveland, Minn./Cleveland	54 57	Sam Jones Nicholas Jacques	So. Jr.	6-3 6-1	298 243	Jacksonville, Fla./Trinity Christian Acad. Orono, Minn./Orono			
	le mmy Bigaouette tchell Borchardt	So. Fy.	6-1 6-4	253 334	North Mankato, Minn./West Le Sueur, Minn./LSH	Nose 93 22	Tackle Zeke Erickson John Krohn	Jr. Sr.	6-1 6-0	273 242	Clarks Grove, Minn./NRHEG Richfield, Minn./Richfield			
	r d ake Sikes en Gilman	Jr. Jr.	5-10 6-4	272 304	Valrico, Fla./Newsome Lake Crystal, Minn./LCWM	Righ 33 16	t End Tanner Sparrow Zachary Jakes	Sr. Fy.	6-3 6-0	235 252	Edina, Minn./Edina North Mankato, Minn./West			
	mmy Jech gan Holley	Sr. So.	6-0 5-9	269 253	Chatfield, Minn./Chatfield Fort Worth, Texas/Southwest Christian	Outs 3 26	ide Linebacker Ben Rengel Landon Rauen	Sr. Fy.	6-3 5-11	220 203	Sartell, Minn./Sartell Zumbrota, Minn./Zumbrota-Mazeppa			
	ard gan Holley avis Delaram	So. Jr.	5-9 6-1	253 305	Fort Worth, Texas/Southwest Christian Apple Valley, Minn./St. Thomas Acad.	Midd 14 7	lle Linebacker Jake Boykin Kolt Gorg	Jr. Jr.	5-11 5-10	211 201	Las Cruces, N.M./Centennial Blue Earth, Minn./Blue Earth			
	t kle rdan Grovum Innar Johnson	Jr. So.	6-2 6-1	284 258	Cottage Grove, Minn./Cretin-Derham St. Cloud, Minn./St. Cloud Tech	Midd 27 52	lle Linebacker Matt Berkner Jack Sorenson	Sr. Sr.	6-0 5-10	225 212	Sleepy Eye, Minn./Sleepy Eye West St. Paul, Minn./St. Thomas Acad.			
	ceiver 1 ice Panning hthony Massman	Jr. Fy.	6-3 6-1	190 182	Hamburg, Minn./Central Sauk Rapids, Minn./Sauk Rapids	Outs 32 47	ide Linebacker Avery Bachman Tamir Beeler	Jr. So.	5-10 5-11	200 176	St. Peter, Minn./St. Peter Roseville, Minn./Roseville Area			
	teiver 2 sh Kirk dd Johnson Jr.	Jr. So.	6-2 5-11	211 157	Garvin, Minn./Tracy Area Minneapolis, Minn./Patrick Henry	Corn 2 46	erback Jordan Kahlow Graham Nistler	Sr. Fy.	6-0 5-11	195 175	Le Sueur, Minn./LSH St. Cloud, Minn./St. Cloud Tech			
	ceiver 3 is Hirman meron Witt	Sr. Fy.	6-3 6-0	201 178	Zumbrota, Minn./Zumbrota-Mazeppa Champlin, Minn./Champlin Park	Stroi 25 40	ng Safety Brady Miller Jake Krull	Sr. Jr.	6-0 6-1	191 186	Delano, Minn./Delano Plymouth, Minn./Wayzata			
	Back Ifael Soriano-Campos avid Peal	Jr. Fy.	6-0 5-8	185 182	Guadalajara, Mexico/Tecnologio de Monterrey Worcester, Mass./Holy Name Central Catholic	Free 23 36	Safety Dutch Claybaugh Austin Fest	Sr. So.	5-8 5-10	167 175	Kaneohe, Hawaii/Damien Memorial West Des Moines, Iowa/Valley			
	1 ayton Finch chael Hensch	Jr. Sr.	6-2 6-1	220 260	Mount Morris, III./Oregon North Branch, Minn./North Branch	Corn 1 24	erback Kaleb Scott Matthew Montplaisir	So. Jr.	5-11 5-11	165 179	Gardena, Calif./Verbum Dei Buffalo, Minn./Buffalo			
				K 8 3		Gá	EAMS arvin, Minn./Tracy Area . Peter, Minn./St. Peter							
				P 3	unt Return 2 Avery Bachman Jr. 5-10 20 Dries Dansier In 6 7 10	0 Sã	aint Peter, Minn./Saint Pete	er						

32 5	Avery Bachman Brice Panning	Jr. Jr.	5-10 6-3	200 190	Saint Peter, Minn./Saint Peter Hamburg, Minn./Central
Kicko 44	o ffs/Punter Brayton Finch	Jr.	6-2	220	Mount Morris, III./Oregon
Place 85	Kicker Jacob Lamb	Jr.	5-10	170	Madison Lake, Minn./Saint Peter
Snap 28	per August Raarup	Jr.	6-0	190	Eagan, Minn./St. Thomas Acad.
Hold 88	er Brady Essig	Fy.	5-8	163	Dodge Center, Minn./Triton

2018 Augsburg University Football Two-Deep Roster vs. Gustavus -- 10/20/18

OFFENSE

QB – 13-Quentin Lake (JR, 6-2, 190) RB – 5-Keith Anthony (SR, 5-9, 230) WR – 12-Nate Herber (FY, 5-8, 175) WR – 6-Nick Heenie (SR, 6-0, 175) WR – 18-Mike Rodriguez (JR, 5-9, 165) WR – 14-Zach Kes (SO, 6-0, 170) LT – 74-Cortez Killing (SR, 6-5, 280) LG – 75-Jacob Weisser (SO, 6-2, 275) C – 61-Christopher Lemke (SR, 6-0, 275) RG – 78-Ben Alexander (SO, 6-0, 290) RT – 70-Aaron Austin (JR, 6-4, 285)

DEFENSE

DE – 51-Chris Oliva (JR, 5-10, 240) NG – 77-Tony Neve (SO, 6-0, 285) DE – 94-Mac Somerville (SO, 6-0, 197) OLB -- 42-Clayton Byrd (SR, 6-2, 240) ILB – 57-Derek Glynn (JR, 6-2, 237) ILB – 45-Brandon Sjostrand (FY, 6-0, 180) OLB – 25-Barclay Bates (SR, 6-2, 215) S – 31-Camdin Carlson-Mathies (FY, 5-10, 175) S – 38-Collin Feld (JR, 5-7, 165) CB – 28-Austin Kincade (JR, 5-10, 157) CB – 36-Sydney Royalty (FY, 5-7, 160)

SPECIALISTS

K – 1-Tyler Hanson (SR, 5-7, 165)
H – 13-Quentin Lake (JR, 6-2, 190)
SS -- 52-Jared Pope (SO, 5-11, 236)
P – 46-Jake Kraft (JR, 5-11, 195)
LS – 13-Quentin Lake (JR, 6-2, 190)
KR – 36-Sydney Royalty (FY, 5-7, 160)
PR – 6-Nick Heenie (SR, 6-0, 175)

- 10-Chad Costello (SO, 6-3, 205)
- 2-RaQuan Cunnigan (SR, 5-9, 215)
- 9-Shannon Storley (SR, 6-0, 170)
- 88-Jared Poole (FY, 6-3, 180)
- 11-Tyler Blanchard (SO, 5-10, 186)
- 84-Alex Bailey (SO, 5-11, 160)
- 72-Paul Lemke (FY, 6-2, 275)
- 64-Chris Martin (SR, 6-2, 245)
- 73-Jake Schuler (SO, 6-0, 245)
- 60-Josh Anderson (FY, 6-5, 280)
- 62-Frank Heenie (SO, 6-1, 280)
- 98-Isaac Mamboleo (FY, 6-1, 225)
- 93-Mitchell Zenda-Johnson (FY, 6-1, 210)
- 54-Matthew Kreye (JR, 6-0, 210),
- 49-Shihab Adam (FY, 5-10, 185)
- 53-Tory Bailey (SR, 6-0, 225)
- 52-Jared Pope (SO, 5-11, 236),
- 22-Mustafa Adam (SR, 5-10, 220)
- 32-Evan Bergemann (FY, 6-1, 185)
- 8-John Martin (SR, 6-2, 205)
- 23-Jake Borchert (JR, 6-1, 175)
- 21-Ryan Suggs (FY, 5-9, 165)
- 16-Peyton Meyer (FY, 5-10, 190)
- 9-Shannon Storley (SR, 6-0, 170)
- 13-Quentin Lake (JR, 6-2, 190)
- 1-Tyler Hanson (SR, 5-7, 165)
- 52-Jared Pope (SO, 5-11, 236)
- 19-Josiah Ferguson (JR, 6-1, 180)
- 18-Mike Rodriguez (JR, 5-9, 165)

GAME NOTES

SCOUTING THE GUSTIES

Gustavus is looking to keep its momentum rolling today after winning its past two games. Two blocked punts, one recovered for a touchdown, and a punt return touchdown highlighted the Gusties' 42-14 win at Hamline last week. The Gusties also had three rushing touchdowns and surpassed 400 yards of total offense for the first time this season, moving their winning percentage to .500.

Through six games this season, the Gusties average 22.8 points and 318 yards of total offense per game. They've moved the chains on 40-of-88 third down attempts, leading the MIAC with a 45 percent third down conversion rate. On the defensive side of the ball, Gustavus has caused 15 fumbles and totaled 496 tackles – third most in the MIAC.

The return game has been a strength as well with the Black and Gold averaging 16.1 yards per punt return (2nd/MIAC) and 19.5 yards per kick return (4th/MIAC). Gustavus has proven itself to be disciplined as the least penalized team in the MIAC with an average of just 4.7 penalties per game. After three consecutive games with less than 100 yards rushing, the Gusties have found a balanced offensive attack in their past two matchups, averaging 160 yards on the ground and 237 yards through the air.

David Peal (Fy., Worcester, Mass.) leads the rushing attack with 62 carries for 245 yards and three touchdowns. Michael Veldman (Sr., Becker, Minn.) has completed 56.2 percent of his passes for 1268 yards (3rd/MIAC), 10 touchdowns, and six interceptions. Brice Panning (Jr., Hamburg, Minn.) continues to be the top target, averaging 79.5 receiving yards per game (4th/MIAC) and 18.3 yards per catch (2nd/MIAC). Inside linebackers Matt Berkner (Sr., Sleepy Eye, Minn.) and Jake Boykin (Jr., Las Cruces, N.M.) lead the defense with 53 and 38 tackles, respectively. Berkner's 8.8 tackles per game rank fifth in the MIAC.

SCOUTING THE AUGGIES

After winning its first two non-conference games of the season, Augsburg has yet to find the win column in the MIAC, losing its last five conference games. The Auggies most recently lost a back-andforth battle against Carleton last Saturday in Minneapolis. Despite out-gaining the Knights 557-241 in total yards of offense, the Auggies were unable to complete the comeback in a 36-34 loss.

It's no secret that Augsburg's strength is in the passing game as it averages 222 yards through the air per game, which is third best in the MIAC. The Auggies average 16.6 points and 311.9 total yards of offense per game, but allow 42.9 points and 434.7 yards. One of their redeeming qualities is the takeaway. Through seven games, the Auggies have caused 16 fumbles and recovered nine (2nd/MIAC).

The Auggies have started two quarterbacks this season with Quentin Lake getting the bulk of the snaps. Lake has completed 55.5 percent of his passes for 1084 yards, nine touchdowns, and eight interceptions. Nick Heenie is the clear-cut, big-play receiver with 69 catches for 992 yards and 10 touchdowns – all marks that top the conference statistics. RaQuan Cunnigan and Keith Anthony led the rushing attack. Cunnigan has 60 carries for 267 yards and touchdown, while Anthony has 68 carries for 218 yards. Derek Glynn is the defensive leader with 62 tackles, 2.5 for loss, and two fumble recoveries.

TACKLE CANCER

Today's game is designated as the annual Tackle Cancer game. The Gusties will help raise money for the Randy Shaver Cancer Research & Community Fund, which funds research, prevention, treatment and other programs relating to the Minnesota cancer community's needs. You can donate to Randy Shaver's fund by finding one of the many Saint Peter High School football players walking around the stadium with donation buckets.

A SPECIAL PERFORMANCE

Brice Panning (Jr., Hamburg, Minn.) fielded a punt at the Gustie 42yard line and returned it 58 yards for a score in the second quarter of Gustavus's 42-14 win at Hamline last Saturday. The punt return touchdown was the first by Gustavus since Ethan Armstrong did so in 2006 against Macalester. Panning added three receptions for 62 yards and led the team with 120 all-purpose yards in the game. For his performance, Panning received MIAC Special Teams Athlete of the Week honors.

EXPANDING ON THE SERIES

If recent history tells us anything, it's saying an offensive outburst can be expected today. The past four meetings between Gustavus and Augsburg have featured gaudy and record-breaking offensive numbers. Since 2014, the Gusties have averaged nearly 48 points per game against the Auggies, while allowing nearly 31. The 2015 matchup, a 59-42 win for the Gusties, marked the most combined single game points in the history of Gustavus football. Also over the past four meetings, the Gusties have averaged 511.3 yards of total offense compared to Augsburg's 451.3. In the 2014 matchup, Mitch Hendricks broke his own school record with 504 passing yards

CLIMBING THE RANKS

In only 15 career games behind center, Michael Veldman has passed for 3,549 yards, which ranks 11th in the Gustavus record book. Veldman needs 30 yards to pass Jordan Becker (2007-09) for 10th all-time. Veldman's 30 career passing touchdowns are also tied for 10th most in Gustavus history. His 61.2 career completion percentage is third best in program history.

THIS DAY IN HISTORY

On Oct. 20, 2007, Gustavus defeated Macalester 41-12 at Hollingsworth Field in what was the last meeting between the two programs. Cody Sukalski and Mitch Anderson accounted for two touchdowns each as the Gusties amassed 469 yards of total offense. Anderson had 18 carries for 150 yards and Chad Arlt led the receiving corps with 12 catches for 151 yards and a touchdown. Macalester left the MIAC (football only) after the 2007 season and since 2014 has been a member of the Midwest Conference.

FOLLOW THE GUSTIES ON KNUJ

KNUJ AM 860 out of New Ulm, Minn. once again broadcasts all 10 Gustavus regular season games this year. The voice of the Golden Gusties, Tom Wheeler, handles the play-by-play duties for the 13th consecutive season. Wheeler is once again joined by 1984 Gustavus graduate and former Gustie football player Ken Ericson on the live call of this year's games.

Fans can listen to the KNUJ broadcasts on the Internet through the Gustavus Athletics website. Gustavus provides a high definition video stream of all home games for viewing on your computer, tablet, or smart phone through GameCentral by Stretch Internet. GameCentral is available at portal.stretchinternet.com/gac.

GUSTIES AROUND THE GLOBE

The 2018 Gustavus football team features a total of 100 players from 13 different states and, for the seventh-straight year, countries outside of the United States. Of those 100 players, 73 claim Minnesota as their native state. Five players call Florida home, four from California, three from Texas, two from Hawaii, two from New Mexico, two from Iowa, and one player each from Massachusetts, Louisiana, Illinois, Wisconsin, Colorado, and Alaska represent the Stars and Stripes. For the first time in Head Coach Peter Haugen's tenure, three countries outside the United States are represented in Mexico, Germany, and Ghana.

SEASON 102

The Gustavus football team continues its 102nd season Saturday at Hollingsworth Field. Over the previous 101 seasons, the Gusties have compiled an overall record of 496-356-21, including a record of 232-131-8 in Saint Peter. With 22 Minnesota Intercollegiate Athletic Conference (MIAC) championships, Gustavus has claimed the second-most league titles in the 99-year history of the conference. Only Saint John's (32) has claimed more MIAC championships.



Scout Offensive Player of the Week #95 Joe Fortwengler Fy., New Ulm, Minn.



Scout Defensive Player of the Week #90 Adam Kunkel So., Madison Lake, Minn.



Co-Offensive Player of the Week #62 Jordan Grovum Jr., Cottage Grove, Minn.



Co-Offensive Player of the Week #4 Michael Veldman Sr., Becker, Minn.

Defensive

Player of the Week

#16 Zach Jakes





Special Teams Player of the Week #5 Brice Panning

Jr., Hamburg, Minn.

Fv., North Mankato, Minn,

The Automated ScoreBook Gustavus Adolphus Combined Team Statistics (as of Oct 18, 2018) All games

Date Opponent Sep 1, 2018 at Martin Luther Sep 08, 2018 STOUT * Sep 15, 2018 #9 SAINT JOHN'S * Sep 22, 2018 at Bethel * Oct 06, 2018 CONCORDIA	Score Att. W 32-20 1200 L 23-24 1873 L 13-45 1947 L 0-31 2008 W 27-14 3787	Record:OverallAll games3-3Conference2-2Non-Conference1-1Team Statistics	Home Away 1-2 2-1 1-1 1-1 0-1 1-0 GAC	Neutral 0-0 0-0 0-0 OPP
* Oct 13, 2018 at Hamline University Rushing gp att gain loss David Peal 6 62 256 11 Brayton Finch 6 43 154 28 Rafael Soriano 6 23 102 1 Dation Thelen 3 13 74 5 Michael Veldman 6 38 131 91 Josh Kirk 6 6 30 7 Max Kahn 6 3 14 0 Nathan Schroepfer 6 8 15 2 Jordan Kahlow 6 1 6 0 Brett Hufendick 1 3 9 7 Total 6 204 795 165 Opponents 6 259 1157 194	W 42-14 1667 net avg td lg avg/g 245 4.0 3 48 40.8 126 2.9 1 18 21.0 101 4.4 2 22 16.8 69 5.3 0 28 23.0 40 1.1 2 18 6.7 23 3.8 0 15 3.8 14 4.7 0 9 2.3 13 1.6 0 5 2.2 6 6.0 0 6 1.0 2 0.7 0 6 2.0 630 3.1 8 48 105.0 963 3.7 11 41 160.5	FIRST DOWNS Rushing Passing Penalty RUSHING YARDAGE Rushing Attempts Average Per Rush Average Per Game TDs Rushing PASSING YARDAGE Comp-Att-Int Average Per Pass Average Per Catch Average Per Game TDs Passing	110 38 59 13 630 204 3.1 105.0 8 1278 106-188-7 6.8 12.1 213.0 10	108 61 35 12 963 259 3.7 160.5 11 847 70-141-5 6.0 12.1 141.2
Passing gp effic comp-att-int Michael Veldman 6 125.14 104-185-6 Carter Kopet 3 -37.40 1-2-1 Brett Hufendick 1 158.80 1-1-0 Total 6 123.59 106-188-7 Opponents 6 107.06 70-141-5 Receiving gp no. yds avg Brice Panning 6 24 185 7.7 Josh Kirk 6 20 241 12.1	pct yds td lg avg/g 56.2 1268 10 50 211.3 50.0 3 0 3 1.0 100.0 7 0 7 7.0 56.4 1278 10 50 213.0 49.6 847 6 46 141.2 td lg avg/g 50 20 30.8 2 37 40.2 40.2 40.2	TOTAL OFFĚNSE Average Per Play Average Per Game KICK RETURNS: #-Yards PUNT RETURNS: #-Yards INT RETURNS: #-Yards FUMBLES-LOST PENALTIES-Yards PUNTS-AVG TIME OF POSSESSION/Game 3RD-DOWN Conversions 4TH-DOWN Conversions	1908 4.9 318.0 22-430 8-129 5-38 8-7 28-259 27-31.5 28:50 40/88 3/10	1810 4.5 301.7 19-280 5-57 7-141 15-6 32-245 30-30.0 31:10 35/92 11/19
Ellis Hirman 6 10 173 17.3 Todd Johnson 6 6 53 8.8 Rafael Soriano 6 6 46 7.7 Ethan Sindelir 6 5 30 6.0 Michael Hensch 6 2 20 10.0 Charles Wachtler 5 2 15 7.5 Dalton Thelen 3 1 21 21.0 Nathan Schroepfer 6 1 6 6.0 David Peal 6 1 6 6.0 Hunter O'Bert 5 1 2 2.0 Total 6 106 1278 12.1	$\begin{array}{cccccccccccccccccccccccccccccccccccc$	Interceptions no. Jordan Kahlow 2 Graham Nistler 1 Dutch Claybaugh 1 Brady Miller 1 Punting no. Brayton Finch 25 TEAM 1	yds avg td lg 5 2.5 0 5 28 28.0 0 28 5 5.0 0 5 0 0.0 0 0 ds avg lg tb fc i2 30 33.2 64 0 8 0 0.0 0	
Opponents 6 70 847 12.1 Field Goals fg pct. 01-19 20 Sawyer Johnson 1-1 100.0 0-0 0- Brayton Finch 0-1 0.0 0-0 0- Jacob Lamb 0-1 0.0 0-0 0-	0 1-1 0-0 0-0 3Ž 0 1 0-0 0-0 0-0 0 1	Punt Returnsno.Avery Bachman4Dutch Claybaugh2TEAM1Brice Panning1Jordan Kahlow0Total8Opponents5	yds avg td lg 52 13.0 0 30 18 9.0 0 2 1 1.0 0 0 58.0 1 58 0 0 0 0.0 1 0 0 129 16.1 2 58 57 11.4 1 28	
Brayton Finch 6 0-1 1-1 David Peal 3 - - Michael Veldman 2 - - Josh Kirk 2 - - Rafael Soriano 2 - - Jacob Lamb - 0-1 9-10	rcv pass dxp saf pts - - - 37 - - - 18 - 0-2 - 12 - - - 12 - - - 12 - - - 12 - - - 12 - - - 12 - - - 12 - - - 9)-1 - - - 7 - - - 6 6 - - - 6	Kick Returnsno.Avery Bachman6Josh Kirk5Dutch Claybaugh5Ellis Hirman4Matt Berkner1Noah Decker1Total22Opponents19	yds avg td lg 132 22.0 0 34 132 26.4 0 35 75 15.0 0 23 77 19.2 0 24 14 14.0 0 11 0 0.0 0 0 430 19.5 0 35 280 14.7 0 32	
Todd Johnson 1 Hunter O'Bert 1	$\begin{array}{cccccccccccccccccccccccccccccccccccc$	Josh Kirk 6 23 Brayton Finch 6 126 David Peal 6 245 Ellis Hirman 6 0 Total 6 630 1	$\begin{array}{ccccccc} 477 & 58 & 0 & 0\\ 241 & 0 & 132 & 0\\ 185 & 0 & 0 & 0\\ 6 & 0 & 0 & 0\\ 173 & 0 & 77 & 0\\ 278 & 129 & 430 & 38 & 2 \end{array}$	totalavg/g53589.239666.031151.825141.825041.72505417.52288381.3
		Michael Veldman 6 David Peal 6 Brayton Finch 6 Rafael Soriano 6 Dalton Thelen 3	lays rush pass tot. 223 40 1268 130 62 245 0 24 43 126 0 12 23 101 0 10 13 69 0 6 302 630 1278 100	8 218.0 5 40.8 6 21.0 1 16.8 9 23.0

2018 Augsburg University Football Augsburg University Combined Team Statistics (as of Oct 18, 2018) All games

9/8/2018 at Conc * 09/15/18 CONCC * 09/22/18 at St. O * 09/29/18 #9 SAIN * 10/16/18 at #3 Ur	ent COLLEGE W ordia Wisconsin W DRDIA-MOORHEAD L laf College L T JOHN'S UNIV. L niv. of St. Thomas L TON COLLEGE L	27-24 113 7-54 60 3-33 417	02 32 00 76 69 38	Record: All games Conference Non-Conference Team Statistics FIRST DOWNS Rushing Passing	Overall 2-5 0-5 2-0		1-2 (0-2 (eutral 0-0 0-0 0-0 165 83 66
Rushing RaQuan Cunnigan Keith Anthony Quinn Frisell Quentin Lake Nate Herber Jossiah Ferguson Devin Prater Jessie Hernandez Total Opponents	$ \begin{array}{cccccccccccccccccccccccccccccccccccc$	net avg td lg 267 4.4 1 32 218 3.2 0 21 87 4.8 2 44 46 0.9 0 38 36 4.5 0 11 9 9.0 0 9 8 1.3 0 12 4 0.5 0 8 529 2.7 3 44 881 5.8 21 72	43.5 6.6 5.1 1.3 0.7 89.9	Penalty RUSHING YARDAGI Rushing Attempts Average Per Rush Average Per Game TDs Rushing PASSING YARDAGE Comp-Att-Int Average Per Pass Average Per Catch Average Per Catch		8 1! 131-23 1	11 129 132 2.7 9.9 354 5-8 124- 6.6 1.9	16 1681 288 5.8 240.1 21 1362 192-2 7.1 11.0 194.6 17
Passing Quentin Lake Quinn Frisell Chad Costello Shannon Storley Josiah Ferguson Total Opponents	gp-gs effic 19.36 comp-att-int 91-164-8 2-2 150.50 24-41-0 5-0 92.09 13-26-0 5-0 203.87 2-3-0 7-7 91.60 1-1-0 7 122.74 131-235-8 7 151.31 124-192-2	pct yds td 55.5 1084 9 58.5 331 3 50.0 91 1 66.7 49 0 100.0 -1 0 55.7 1554 13 64.6 1362 17	lg avg/g 75 154.9 33 165.5 15 18.2 26 9.8 0 -0.1 75 222.0 36 194.6	TDs Passing TOTAL OFFENSE Average Per Play Average Per Game KICK RETURNS: #- PUNT RETURNS: #- INT RETURNS: #- FUMBLES-LOST PENALTIES-Yards PUNTS-AVG	Yards	31 31-4 9 2	83 4.7 1.9 54 1 -78 2 -17 2 -9 77 4	3043 6.3 434.7 8-355 2-270 8-146 16-9 2-380 4-35.9
Nate Herber	gp-gs no. yds avg 7-7 69 992 14.4 7-7 19 181 9.5 7-7 10 103 10.3	td lg avg/g 10 75 141.7 1 33 25.9 0 23 14.7		TIME OF POSSESSI 3RD-DOWN Convers 4TH-DOWN Convers	ions	29 37/*	:42	30:18 36/82 8/11
Josiah Ferguson RaQuan Cunnigan Mike Rodriguez Zach Kes	7-0 10 98 9.8 6-2 6 77 12.8 7-5 6 58 9.7	1 20 14.0 1 19 12.8 0 28 8.3		Interceptions Barclay Bates Camdin Carlsn-Mathe	no. 1 s 1	yds avg td 0 0.0 0 17 17.0 0	ŏ	
Keith Anthony Tyler Blanchard Alex Bailey Shannon Storley Jessie Hernandez Quentin Lake	4-0 1 13 13.0 5-0 1 6 6.0 6-0 1 3 3.0 7-5 1 -1 -1.0	$\begin{array}{cccccc} 0 & 4 & 0.1 \\ 0 & 10 & 7.7 \\ 0 & 13 & 3.2 \\ 0 & 6 & 1.2 \\ 0 & 3 & 0.5 \\ 0 & 0 & -0.1 \end{array}$		Punting Jake Kraft Quentin Lake TEAM	no. yo 34 115 6 23 3 2	8 34.1 52	b fc i20 50+ 0 4 2 1 1 0 3 1 0 0 0 0	2 1
Total Opponents Field Goals	7 131 1554 11.9 7 124 1362 11.0 fg pct. 01-19 20-29 30	13 75 222.0 17 36 194.6 0-39 40-49 50-99	lg blk	Punt Returns Mike Rodriguez Sydney Royalty Nick Heenie	no. 5 2 1	yds avg td 65 13.0 0 -10 -5.0 0 11 11.0 0	Ō	
Tyler Hanson	2-4 50.0 0-0 2-2 0)-1 0-1 0-0	29 0	Devin Prater Total Opponents	1 9 22	12 12.0 0 78 8.7 0 270 12.3 1	0 19	
Scoring Nick Heenie Tyler Hanson Quinn Frisell RaQuan Cunnigan Nate Herber Mike Rodriguez Quentin Lake Total Opponents Score by Quarters	$\begin{array}{c ccccccccccccccccccccccccccccccccccc$	rcv pass dxp saf 	pts 60 20 12 12 6 6 0 116 300	Kick Returns Sydney Royalty Tariq Smith Josiah Ferguson Nate Herber Nick Heenie Lawrence Wilson Jessie Hernandez Total Opponents	no. 12 6 4 1 1 31 18	yds avg td 212 17.7 0 89 14.8 0 62 10.3 0 47 11.8 0 27 27.0 0 5 5.0 0 12 12.0 0 454 14.6 0 355 19.7 0	24 24 16 22 27 5 12 27	
Augsburg University Opponents	1st 2nd 3rd 4th 49 37 7 23 95 96 49 60	0 116 0 300		All Purpose g Nick Heenie 7 RaQuan Cunniga 7 Nate Herber 7 Keith Anthony 7 Sydney Royalty 7 Total 7 Opponents 7	7 218 7 0 7 629 15	rcv pr ku 192 11 27 98 0 0 181 0 47 1 0 0 0 -10 212 554 78 454 362 270 355	0 365 0 264 0 219 0 202 17 2732	avg/g 147.1 52.1 37.7 31.3 28.9 390.3 548.1
				Total Offense Quentin Lake Quinn Frisell RaQuan Cunnigan Keith Anthony Chad Costello Total Opponents	5 7 4	217 46 10 59 87 3 60 267 68 218 27 -10	0 218 3	9.0 8.1 1.1 6.2 1.9
## Defensive Leaders 57 Derek Glynn 31 Camdin Carlsn-Mathe	gp-gs ua 7-7 32 es 7-7 28	Tackles a tot 30 62 21 49	tfl/yds 2.5-3 1.0-1	Sacks Pass no-yds int-yds	1	Fumk bh rcv-yd 1 2-	s ff kid) 1	
 38 Collin Feld 45 Brandon Sjostrand 25 Barclay Bates Total Opponents 	37-37 32 28 7-7 28 7-7 20 7-7 7-5 16 7-7 7-7 17 7 7 256 7 205	30 62 21 49 20 36 19 36 258 514 282 487	0.5-1 3.0-9 5.0-13 41-135 59-248	1.0-7 1.0-6 6-39 2-17 26-173 8-146	2 3 	1- - - - - - - - - - - - - - - - - - -	. 2 . 1) .	4 .

THE LAST TIME IT HAPPENED...

Individual Rushing

100+ Yards: 155 - Karim Ortiz vs. Hamline (9/24/16) 200+ Yards: 200 - Karim Ortiz vs. St. Olaf (10/28/17) 3+ Touchdowns: 3 - Luke Martinez vs. Westminster (9/3/16)

4+ Touchdowns: 4 - Jeffrey Dubose vs. Carleton (11/9/13)

Run of 50+ Yards: 69 - Karim Ortiz vs. St. Olaf (10/28/17)

30+ Carries: 34 - Karim Ortiz vs. Hamline (9/24/16) Opponent 100+ Yards: 100 - Josh Parks, 100 (11/4/17)

Individual Passing

300+ Yards: 322 - Michael Veldman vs. Carleton (11/11/17)

400+ Yards: 430 - Michael Veldman vs. Augsburg (9/16/17)

500+ Yards: 504 - Mitch Hendricks vs. Augsburg (9/27/14)

30+ Completions: 35 - Michael Veldman vs. Augsburg (9/16/17)

50+ Attempts: 54 - Mitch Hendricks vs. Concordia (11/8/14)

4+ Touchdowns: 4 - Michael Veldman vs. Carleton (11/11/17)

5+ Touchdowns: 5 - Jackson Erdmann, Saint John's (10/21/17)

6+Touchdowns: 7 - Mitch Hendricks vs. Augsburg (9/27/14)

Opponent 300+ Yards: 320 - Jackson Erdmann, Saint John's (10/21/17)

Individual Receiving

100+ Yards: 140 - Brice Panning vs. Saint John's (9/15/18) 200+ Yards: 217 - Matt Boyce vs. Crown (9/5/15)

3+ Touchdowns: 3 - Jake Douglas vs. St. Olaf

(10/10/15) Reception of 50+ Yards: 50 - Brice Panning vs. Saint John's (9/15/18)

10+ Receptions: 11 - Hunter Johnson vs. Hamline (9/23/17)

Multiple Players w/100+ Receiving Yards: Brayton Finch (143), Hunter Johnson (100) vs. Hamline (9/23/17)

Opponent 100+ Yards: 159 - Dan Harrington, Saint John's (10/21/17)

Individual Special Teams

Punt Return TD: Brice Panning vs. Hamline (10/13/18)

Kickoff Return TD: Greg Lane vs. Concordia (11/14/09)

Blocked Punt Return TD: Jordan Kahlow vs. Hamline (10/13/18)

Field Goal of 40+ Yards: 42 - Tom Huepenbecker vs. Mayville (9/17/11) Field Goal of 50+ Yards: 52 - Ryan Boutwell vs. Ma-

calester (9/20/97) Punt of 60+ Yards: 62 - Jordan Rudenick vs. Simp-

son (9/8/12) Punt of 70+ Yards: 74 - Shane McClinton vs. St.

Thomas (10/5/96)

Opponent Punt Return TD: Zach Schwalback, Hamline (9/19/15)

Opponent Kick Return TD: Joel Koenecke, Bethel (10/14/17)

Individual Defense

2+ Interceptions: 2 - Michael Hintze vs. Bethel (11/1/14) 3+ Interceptions: 3 - Mike Fabel vs. Concordia (11/15/08) Interception Return TD: Jordan Kahlow vs. St. Olaf (10/28/17) Fumble Return TD: Beau Bachman vs. Hamline (10/5/13) 3+ Sacks: 3.0 - Andrew Lonneman vs. Simpson (9/8/12)

Team Rushing

200+ Yards: 200 vs. Hamline (10/13/18) 300+ Yards: 320 vs. St. Olaf (9/22/12) Fewer Than 100 Yards: 55 @ Bethel (9/22/18) Negative Yards: -2 vs. St. Thomas (11/4/17) Multiple Players w/100+ Yards: Jeffrey Dubose (131) and Muresuk Mena (116) vs. Hamline (9/29/12) 4+ Touchdowns: 4 vs. Westminster (9/3/16) 5+ Touchdowns: 5 vs. Hamline (9/19/15) 50+ Carries: 54 vs. St. Thomas (10/11/03) Opponent 200+ Yards: 223 vs. Martin Luther (9/1/18) Opponent 300+ Yards: 400 vs. Concordia (10/1/16) Opponent Fewer than 100 Yards: 98 vs. Hamline (10/13/18)Opponent Negative Yards: -16 vs. Macalester (9/25/99)

Team Passing

300+ Yards: 322 vs. Carleton (11/11/17) 400+ Yards: 429 vs. Hamline (9/23/17) Fewer Than 100 Yards: 77 vs. St. Olaf (9/22/12) 30+ Completions: 35 vs. Augsburg (9/16/17) 50+ Attempts: 55 vs. Concordia (11/8/14) 4+ Touchdowns: 4 vs. Carleton (11/11/17) 5+ Touchdowns: 5 vs. Hamline (9/23/17) 6+ Touchdowns: 7 vs. Augsburg (9/27/14) Opponent 300+ Yards: 319 vs. St. Thomas (11/4/17) Opponent 400+ Yards: 451 vs. Augsburg (9/16/17) Opponent Fewer Than 100 Yards: 98 vs. Hamline (10/13/18)

Team Scoring

40+ Points: 42 vs. Hamline (10/13/18) 50+ Points: 52 vs. Carleton (11/11/17) 60+ Points: 63 vs. Carleton (10/3/15) Opponent 40+ Points: 45 vs. Saint John's (9/15/18) Opponent 50+ Points: 58 vs. St. Thomas (11/4/17) Was Shut Out: 9/22/18 @ Bethel (0-31) Shut Out Opponent: 11/11/17 vs. Carleton (52-0)

Team Offense

400+ Total Yards: 407 vs. Hamline (10/13/18) 500+ Total Yards: 544 vs. Carleton (11/11/17) 600+ Total Yards: 683 vs. Crown (9/5/15) Fewer Than 100 Total Yards: 1 vs. St. Thomas (11/4/17)

Team Defense

Opponent Fewer Than 150 Yards: 58 vs. Carleton (10/4/14) Opponent More Than 400+ Yards: 409 vs. Saint John's (9/15/18) Opponent More Than 500+ Yards: 550 vs. St. Thomas (11/4/17)

Overtime

Win: 23-20 vs. Saint John's 20T (11/2/13) Loss: 23-24 vs. UW-Stout (9/8/18)

GUSTAVUS HEAD COACH PETER HAUGEN



HometownMinneapolis, Minn.

Education

Bachelor's Degree: Physical Education (Bethel '91)
Master's Degree: Educational Leadership (Bethel '98)
Educational Administrative Licensure K-12 (Saint Mary's '07)

Coaching

1992-93: Offensive Line Coach, Bethel University
1994-2008: Head Coach, Washburn High School
2009-present: Head Coach, Gustavus Adolphus College

Year-b	y-Year a	t Gusta	vus
Year	Overall	MIAC	Conf. Finish
2009	4-6	3-5	7th
2010	4-6	3-5	6th
2011	2-8	2-6	7th
2012	3-7	2-6	7th
2013	6-4	4-4	5th
2014	6-4	4-4	5th
2015	7-3	5-3	3rd
2016	5-5	3-5	5th
2017	5-5	4-4	5th
2018	3-3	2-2	
Total	45-51	32-44	

10th season as Gustavus Head Coach

- 45-51 overall record
- 32-44 MIAC record
- 2015 MIAC Co-Coach of the Year
- 2 All-America selections
- 2 CoSIDA Academic All-America selections
- 23 All-Conference selections

Peter Haugen, a native of Minneapolis and a 1991 graduate of Bethel University, is in his 10th year as head football coach at Gustavus Adolphus College for the 2018 season.

Last season, the Gustavus football team posted a 5-5 overall record with a MIAC mark of 4-4. The Golden Gusties started the season winning three of their first four games and averaged 36 points per game during that time. The Gusties bookend the 2017 campaign with shutout performances, beating Westminster 38-0 to start the year and then topping Carleton 52-0 to end the season.

In the MIAC's 2017 postseason honors, defensive end/punter Casey Decker (Sr., Mapleton, Minn.) earned first team all-conference honors. Second team members included Brayton Finch (So., Mount Morris, III.), Kevin Krohn (Sr., Richfield, Minn.), Matt Berkner (Jr., Sleepy Eye, Minn.), and Brendan Boche (Sr., Lakeville, Minn.). In addition, Hunter Johnson (Sr., Cannon Falls, Minn.), Karim Ortiz (Sr., Cancun, Mexico), and Michael Veldman (Jr., Becker, Minn.) earned honorable mention honors.

In nine seasons at the head of the Gustavus Adolphus football program, Haugen has compiled an overall record of 42-48 and a MIAC record of 30-42.

Haugen, who was the head football coach at Washburn High School for 15 years prior to coming to Gustavus, compiled an overall record of 111-44 during that span, while winning 11 league championships and posting a league record of 76–8. He directed the Millers to the Class AAAA quarterfinals in 2007 finishing with a mark of 9–3. In his last season as the Millers' head coach, Haugen's squad posted a mark of 8–2. While building the program at Washburn, Haugen increased player participation from 35 players in 1994 to 110 players in 2008. He also implemented academic monitoring and meal programs for student-athletes as well as creating and directing the highly successful Washburn Athletic Leadership Academy. He has also served as the chair of the Minneapolis Football Conference and he is an active clinician working at many local and regional clinics including the NIKE Coach of the Year clinic. Haugen was also a member of the Metro coaching staff for the Minnesota All-Star game in 1998. He started his coaching career at his alma mater, serving as the offensive line coach during the 1992 and 1993 seasons.

A three-sport standout at Bethel, Haugen was a starting tight end on the football team, a starting goaltender on the hockey team, and a starting catcher on the baseball team in the late '80s and early '90s. In his senior year, he earned all-conference honors in football, and was selected Most Valuable Player of the hockey team.

Haugen became the 17th head coach in the 101-season history of Gustavus football in 2009. The Golden Gusties have a long and storied football tradition that includes 22 MIAC titles. The program ranks in the top-50 all-time in Division III (out of 246 institutions) with a 58.0 winning percentage (496–356–21). The Gusties will soon join an elite group of 57 NCAA Division III institutions whose football teams have won 500 games.

Along with great teams, Gustavus has also been blessed with many outstanding individual players, which includes 31 players who have received All-America honors, 16 who have received CoSIDA Academic All-America honors, and five who have received NCAA Postgraduate Scholarships.

Peter, and his wife, Brenda live in St. Peter and have three children, Zeke, Zoe, and Zetta.

2018 GUSTAVUS ASSISTANT COACHES

CHARLIE COSGROVE CO-OFFENSIVE COORDINATOR, OFFENSIVE LINE

Charlie Cosgrove is in his 10th season on the Gustavus football coaching staff, serving as the team's co-offensive coordinator and offensive line coach for the seventh straight year. Prior to coming to Gustavus, Cosgrove served as a graduate assistant at St. Cloud State University for two years.

A 2005 graduate of St. Cloud State with a degree in mass communications, Cosgrove was a standout defensive end for the Huskie football squad, earning All-Conference honors three times and being named to the National Football Coaches Association All-America Team in 2005. He was also named the North Central Conference Defensive Lineman of the Year his senior season. In St. Cloud State football history, Cosgrove graduated ranked first in tackles for loss (47.5) and quarterback hurries (28), and second in sacks (23.5) and forced fumbles (7).

Charlie lives in St. Peter with his wife, Elizabeth and their two children, Luella and Vincent.

CARLIN SHOEMAKER

CO-OFFENSIVE COORDINATOR, QUARTERBACKS

Carlin Shoemaker returns for his seventh season on the Gustavus Adolphus football coaching staff as the co-offensive coordinator and guarterbacks coach.

A 2003 graduate of Bethel High School in Spanaway, Washington, Shoemaker brings an extensive offensive background to the Gustavus coaching staff. Shoemaker completed his undergraduate studies in the spring of 2007, earning a degree in psychology from Kenyon College. While at Kenyon, Shoemaker went on to have one of the best receiving careers in the history of Lords football. A two-time captain in 2006 and 2007, Carlin made a total of 239 catches for 3,000 yards with 18 receiving touchdowns over his four-year career. His 239 receptions rank second all-time at Kenyon, while his total yards mark ranks third. To go along with his offensive production, he is also the program's top kick returner, recording 93 returns for 1,873 yards. A three-time All North Coast Athletic Conference (NCAC) performer in 2004, 2006, and 2007, Carlin concluded his career by being named the team's MVP his senior season.

Following his playing career at Kenyon, Shoemaker served as a graduate assistant coach at St. Cloud State University from 2008 to 2010. While on staff at St. Cloud State, he served as the wide receivers coach. Shoemaker made his way into the MIAC with Carleton College in 2010 where he served as the quarterbacks coach. After a year in Northfield and prior to taking the job at Gustavus, he took a position as the co-offensive coordinator at his alma mater, Kenyon, for the 2011 season.

Carlin currently resides in St. Peter with his wife, Courtney.

LUCAS KLEINSCHRODT DEFENSIVE COORDINATOR, DEFENSIVE BACKS

Lucas Kleinschrodt begins his third season on staff for the Gustavus Adolphus football team in 2018, and second season as the defensive coordinator.

A native of Alden, Minnesota, Kleinschrodt graduated from Alden-Conger High School in 2010. From there, Lucas attended Gustavus where he graduated in 2013 with an undergraduate degree in Health Fitness.

Kleinschrodt was a four-year letterwinner for the Gusties as a linebacker. He recorded 146 tackles in 38 career games at Gustavus, ranking fifth on his team with a career-high 42 tackles his senior season in 2013. He finished his career with three interceptions, two fumble recoveries, four pass break-ups and four tackles for loss.

Kleinschrodt currently lives in St. Peter with his wife, Ali.

CHRISTIAN WHITE KICKERS

Christian White is in his 10th year as a coach under head coach Peter Haugen. White, who has assisted the Gustavus football program off and on over the past decade, specifically works with the team's kickers and punters.

A native of Northfield, Minn., White was a four-year member of the Gustavus football team from 1997-2000. A First-Team All-Conference placekicker in 1999, Christian majored in management and earned his degree in 2001 from Gustavus. Following his Gustavus career, White began flight school in Orlando, Fla. in June of 2001. He worked as a flight instructor in Atlanta for a year before taking jobs at Mesaba Airlines and Skyway Airlines of Milwaukee. Christian is currently a captain for Air Wisconsin Airlines Corporation, the largest independently held regional airline in the United States, a position he has held since November of 2005. White currently resides in Northfield, Minn.

ZACH VINE DEFENSIVE LINE

Zach Vine begins his fourth season on the Gustavus Adolphus staff in 2018 as the defensive line coach and strength and conditioning coordinator.

Vine graduated from Gustavus in 2015, majoring in Health Fitness, and played for the Gustie football team for four seasons. During his time of the gridiron for the Gusties, Vine played in 25 games and started at offensive guard in all 10 games his senior year. During the 2014 season, Vine was a captain and was honored with the Lee Krough Award, MIAC Sportsmanship Award and the Gustavus Servant Leadership Award.

A native of Lino Lakes, Minn. and 2011 graduate of Centennial High School, Zach is a Certified Strength and Conditioning Specialist through the National Strength and Conditioning Association. Aside from his coaching duties at Gustavus, Vine is also a wrestling coach at St. Peter High School. Vine lives in St. Peter.

MARC BACHMAN Cornerbacks

Marc (Woody) Bachman is in his seventh season with the Gustie football program in 2018, serving as a defensive backs coach. Prior to taking the job at Gustavus, Bachman was the head football coach at St. Peter High School for 12 seasons and for the past two years was the head coach at Mankato Loyola. Bachman has also served as defensive line coach at Augsburg University and Eden Prairie High School.

A 1988 graduate of Gustavus with majors in history and secondary social studies teaching, Bachman was a four-year member of the football team and was a contributor on the 1987 MIAC Championship team. A Fairmont, Minn. native, Bachman was a three-year letterwinner as a running back and nose guard for the Gusties.

He is currently the operations and maintenance supervisor for the St. Peter High School District where he coaches girls hockey and track. Bachman also serves as a member of the executive committee for the Minnesota Football Coaches Association. Marc lives in St. Peter with his wife Wendy ('87) and they have four children, Beau ('14), Alina ('17), Chloe, and Avery ('20).

BRETT AAMOT

RUNNING BACKS

Brett Aamot is on the Gustavus football staff for the second straight season in 2018. He previously served as an assistant varsity offensive coach for the Willmar Cardinals high school football team from 2009 through 2016, coaching both running backs, and wide receivers. Aamot is a 1978 graduate of Willmar High School, and a 1982 graduate of Gustavus Adolphus College where he played football as a running back and kick returner for head coach Dennis Raarup.

Aamot is the managing partner of Conway, Deuth & Schmiesing, PLLP, a regional public accounting firm headquartered in Willmar, Minn., and lives in Spicer, Minn. with his wife Kathy and their two daughters, Bria and Mariel.

ERIC MATTSON

SAFETIES

Eric Mattson is in his third consecutive season on the Gustavus football staff in 2018 as the safeties coach.

Mattson is a 2000 graduate of Gustavus where he played linebacker for the Gusties. After graduating, Mattson earned his master's degree in health fitness at St. Cloud State University. Previously, he was the linebackers coach at Minnetonka High School. Mattson is a native of Carver, Minn. And currently owns Fitness Together in Chanhassen.

HUNTER JOHNSON WIDE RECEIVERS

Hunter Johnson joins the Gustavus football coaching staff in 2018 as the wide receivers coach.

Johnson graduated from Gustavus in the spring of 2018 and spent four years on the Gustie football team as a receiver, quarterback, and returner. The Cannon Falls, Minn. native earned MIAC All-Conference honorable mention last season after catching 38 passes for 371 yards and three touchdowns, while completing 35 passes for 403 yards and two touchdowns.

LYLE OPDAHL Offensive line

Lyle Opdahl joins the Gustavus football coaching staff in 2018 as an offensive line coach.

Opdahl graduated from Gustavus in 2013 and spent four years on the Gustie football team as an offensive lineman. Opdahl was a starter throughout his senior season on an offense that averaged over 300 yards per game.

RYAN LANDHERR

OFFENSIVE LINE

Ryan Landherr joins the Gustavus football coaching staff in 2018 as an offensive line coach.

Landherr graduated from Gustavus in 2017 and was a four-year member of the Gustie football team. The Prior Lake, Minn. native earned MIAC All-Conference Second Team honors his senior season as an offensive lineman. Landherr was a two-year starter and blocked for a passing offense that set seven school records in 2014.

STUDENT COACHES EVAN JAKES - LINEBACKERS LUKE SCHAVEY - DEFENSIVE BACKS ADAM MORKEN - MANAGER


2018 GUSTAVUS ROSTER

			-				10		-		F 44	175	
<u>No.</u>	Name	Yr.	Pos.	Ht.	Wt.	Hometown/High School	46	Graham Nistler	Fy.	DB	5-11	175	St. Cloud, Minn./St. Cloud Tech
1	Cameron Witt	Fy.	WR	6-0	178	Champlin, Minn./Champlin Park	47	Tamir Beeler	So.	LB	5-11	176	Roseville, Minn./Roseville Area
1	Kaleb Scott	So.	DB	5-11	165	Gardena, Calif./Verbum Dei	48	Hunter O'Bert	So.	TE	5-10	223	Eden Prairie, Minn./Eden Prairie
2	David Peal	Fy.	RB	5-8	182	Worcester, Mass./Holy Name Central Catholic	49	Jakob Costley	Fy.	RB	5-6	166	South Lake Tahoe, Calif./South Tahoe
2	Jordan Kahlow	Sr.	DB	6-0	195	Le Sueur, Minn./Le Sueur-Henderson	50	Colton Aydt	So.	LB	5-10	206	Champlin, Minn./Champlin Park
3	Anthony Massman	Fy.	WR	6-1	182	Sauk Rapids, Minn./Sauk Rapids	51	Alexander Ploechinger	Fy.	LB	5-10	210	Stuttgart, Germany/Stuttgart
3	Ben Rengel	Sr.	LB	6-3	220	Sartell, Minn./Sartell	52	Jack Sorenson	Sr.	LB	5-10	212	West St. Paul, Minn./St. Thomas Academy
4	Michael Veldman	Sr.	QB	6-4	210	Becker, Minn./Becker	53	Jimmy Heinzen	Fy.	LB	5-9	227	Elk River, Minn./Elk River
4	Nicholas Negron	Fy.	DB	5-11	189	Garland, Texas/Namaan Forest	54	Sam Jones	So.	DL	6-3	298	Jacksonville, Fla./Trinity Christian Academy
5	Brice Panning	Jr.	WR	6-3	190	Hamburg, Minn./Central	55	Adam Hanson	Fy.	LB	6-0	216	Bemidji, Minn./Chisago Lakes
5	Alexander Vang	Fy.	DB	5-6	162	Minneapolis, Minn./Patrick Henry	57	Nicholas Jacques	Jr.	DL	6-1	243	Orono, Minn./Orono
6	Patrick Voigt	So.	WR	6-1	175	Richfield, Minn./Richfield	58	Lucas Oleson	Fy.	DL	5-11	198	South St. Paul, Minn./South St. Paul
6	Kaikea Gonsales	Fy.	DB	5-9	170	Kaneohe, Hawaii/University Laboratory	59	Davis Delaram	Jr.	0L	6-1	305	Apple Valley, Minn./St. Thomas Academy
7	Kolt Gorg	Jr.	LB	5-10	201	Blue Earth, Minn./Blue Earth Area	60	Mitchell Borchardt	Fy.	0L	6-4	334	Le Sueur, Minn./Le Sueur-Henderson
8	Brett Hufendick	So.	QB	6-1	186	Edina, Minn./Edina	61	Jack Milford	Fy.	0L	6-0	237	Los Angeles, Calif./Hollywood
9	Rafael Soriano-Campos	Jr.	RB	6-0	185	Guadalajara, Mexico/Tecnologio de Monterrey	62	Jordan Grovum	Jr.	0L	6-2	284	Cottage Grove, Minn./Cretin-Derham Hall
10	Nathan Schroepfer	So.	RB	5-11	188	Sleepy Eye, Minn./Sleepy Eye St. Mary's	64	Kyle Nicholson	Fy.	0L	6-8	270	Hinckley, Minn./Hinckley-Finlayson
11	Taylor MacDonald	Jr.	DL	6-2	247	Wayzata, Minn./Wayzata	66	Logan Holley	So.	0L	5-9	253	Fort Worth, Texas/Southwest Christian
12	Chance Prejean	Fy.	QB	6-0	196	Lafayette, La./Carencro	67	John McDermott	Fy.	DL	5-11	231	Inver Grove Heights, Minn./Simley
13	Chase Androff	So.	TE	6-3	200	Richfield, Minn./Richfield	68	Jackson Sud	Fy.	DL	6-3	241	Andover, Minn./Andover
14	Jake Boykin	Jr.	LB	5-11	211	Las Cruces, N.M./Centennial	69	Trevor Sanders	Jr.	0L	6-0	270	Dexter, N.M./Dexter
15	Nathan Gallegos	So.	WR	5-7	161	South St. Paul, Minn./South St. Paul	70	Gunnar Johnson	So.	0L	6-1	258	St. Cloud, Minn./St. Cloud Tech
15	Zach Baldwin	So.	QB	5-9	167	Jacksonville, Fla./Christ's Church Academy	71	Tommy Jech	Sr.	0L	6-0	269	Chatfield, Minn./Chatfield
16	Zachary Jakes	Fy.	DL/FB	6-0	252	North Mankato, Minn./Mankato West	72	Tommy Bigaouette	So.	0L	6-1	253	North Mankato, Minn./Mankato West
17	Todd Johnson Jr.	So.	WR	5-11	157	Minneapolis, Minn./Patrick Henry	73	Joe Fortwengler	Fy.	TE	6-3	255	New Ulm, Minn./New Ulm
18	Carter Kopet	Fy.	QB	6-2	194	Cleveland, Minn./Cleveland	74	Blake Sikes	Jr.	OL	5-10	272	Valrico, Fla./Newsome
19	Charles Wachtler	So.	WR	6-0	170	White Bear Lake, Minn./White Bear Lake	75	Oliver Frempong	Fy.	DL	5-8	245	Accra, Ghana/Presbyterian Boys Secondary
20	Jeret Corty	Fy.	RB	5-10	176	Frederic, Wis./Frederic	76	Ben Gilman	Jr.	OL	6-4	304	Lake Crystal, Minn./LCWM
21	Clifford McDonald	Jr.	DB	5-7	152	El Paso, Texas/Captain John L. Chapin	77	Alex Peterson	Fy.	0L	5-11	243	St. Michael, Minn./St. Michael-Albertville
21	Nicholas Azar	Fy.	RB	5-7	179	Edina, Minn./Edina	78	Spencer Kuhn	Fy.	0L	6-0	305	Riceville, Iowa/Riceville Community
22	John Krohn	Sr.	DL	6-0	242	Richfield, Minn./Richfield	80	Lucas Dertinger	Fy.	WR	5-11	206	Becker, Minn./Becker
23	Dutch Claybaugh	Sr.	DB	5-8	167	Kaneohe, Hawaii/Damien Memorial	81	Josh Kirk	Jr.	WR	6-2	211	Garvin, Minn./Tracy Area
24	Matthew Montplaisir	Jr.	DB	5-11	179	Buffalo, Minn./Buffalo	82	Jamison Beulke	Sr.	WR	5-11	200	Montgomery, Minn./Tri-City United
25	Brady Miller	Sr.	DB	6-0	191	Delano, Minn./Delano	83	Zachary Forbrook	Fy.	WR	5-11	181	St. Peter, Minn./Mankato East
26	Landon Rauen	Fy.	LB	5-11	203	Zumbrota, Minn./Zumbrota-Mazeppa	84	Ellis Hirman	Sr.	WR	6-3	201	Zumbrota, Minn./Zumbrota-Mazeppa
27	Matt Berkner	Sr.	LB	6-0	225	Sleepy Eye, Minn./Sleepy Eye	85	Jacob Lamb	Jr.	K	5-10	170	Madison Lake, Minn./St. Peter
28	August Raarup	Jr.	DB	6-0	180	Eagan, Minn./St. Thomas Academy	86	Xander DuMoulin	Fy.	WR	6-1	183	Excelsior, Minn./Southwest Christian
29	Dalton Thelen	Fy.	RB/WR	5-8	150	Cold Spring, Minn./Rocori	87	Wyatt Quiring	Fy.	WR	6-3	164	Fairmont, Minn./Fairmont
30	Max Kahn	So.	RB	5-8	185	Medina, Minn./Orono	88	Brady Essig	Fy.	WR	5-8	163	Dodge Center, Minn./Triton
31	Ezekiel Sundberg	Fy.	DB	6-0	168	Lakewood, Colo./Lakewood	89	Dawson Felde	, Fy.	WR	5-10	193	Homer, Alaska/Homer
32	Avery Bachman	Jr.	DB	5-10	200	St. Peter, Minn./St. Peter	90	Adam Kunkel	So.	DL	6-4	235	Madison Lake, Minn./Cleveland
33	Tanner Sparrow	Sr.	DL	6-3	235	Edina, Minn./Edina	91	Andrew Bradley	Fy.	DL	6-0	236	Miami, Fla./Monsignor Edward Pace
34	Sean Kelly	Sr.	RB	5-9	173	Shorewood, Minn./Minnetonka	92	Richard Lopez	So.	DL	5-8	226	Buena Park, Calif./Servite
35	Ryan Zamzow	So.	WR	5-8	154	Windom, Minn./Windom Area	93	Zeke Erickson	Jr.	DL	6-1	273	Clarks Grove, Minn./NRHEG
36	Austin Fest	So.	DB	5-10	175	West Des Moines, Iowa/Valley	94	Jesper Salverda	Fy.	TE	6-5	230	Inver Grove Heights, Minn./St. Paul Academy
37	Ivan Saurez	So.	LB	6-0	230	Miami, Fla./Monsignor	96	Ethan Sindelir	Fy.	TE	6-3	222	Wells, Minn./Maple River
38	Edgar Avila	So.	DB	5-10	179	Worthington, Minn./Worthington	97	Seamus Wilson	Jr.	DL	5-11	276	Eagan, Minn./Eagan
40	Jake Krull	Jr.	DB	6-1	186	Plymouth, Minn./Wayzata	98	Michael Hensch	Sr.	DL/FB	6-1	260	North Branch, Minn./North Branch
40	Noah Decker	л. So.	LB	5-11	227	Mapleton, Minn./Maple River	50	rachaer netisch	э.	UYIU	01	200	noral prancip ming noral pranci
41	Karl Holman	50. Fy.	DB	5-11	170	Northfield, Minn./Northfield							
42	Jake Hintermeister	Fy.	DB	5-11 5-11	151	Garfield, Minn./Brandon-Evansville							
45 44	Brayton Finch	ry. Jr.	TE	6-2	220	Mount Morris, III./Oregon							
44 45	Avery Troy	٦١. ٥	IR	0-2 5-9		Riaine Minn /Riaine							

So. LB 5-9 180 Blaine, Minn./Blaine

45 Avery Troy

THE SENIORS



2018 GOLDEN GUSTIE SENIORS

Front row, from left: John Krohn, Ben Rengel, Tommy Jech, Matt Berkner, Peter Haugen, Jamison Beulke, Tanner Sparrow, Brady Miller, Jack Sorenson Back row, from left: Dutch Claybaugh, Michael Veldman, Ellis Hirman, Luke Schavey, Evan Jakes, Jordan Kahlow, Sean Kelly

JORDAN KAHLOW

Defensive Back



Height: 6-0 | Weight: 195 Le Sueur, Minn. Le Sueur-Henderson High School

Senior defensive back majoring in management ... 2015 graduate of Le Sueur-Henderson High School ... son of Dan and Monie Kahlow of Le Sueur, Minn.

BEN RENGEL





Height: 6-3 | Weight: 220 Sartell, Minn. Sartell High School Senior linebacker majoring in many

Senior linebacker majoring in management ... 2015 graduate of Sartell High School ... son of Mitch and Debbie Rengel of Sartell, Minn.

MICHAEL VELDMAN



Height: 6-4 | Weight: 210 Becker, Minn. Becker High School

Senior quarterback majoring in management... 2015 graduate of Becker High School ... son of Gregg and Stacy Veldman of Becker, Minn.

JOHN KROHN

Defensive Line



Height: 6-0 | Weight: 242 Richfield, Minn. Richfield High School

Senior defensive lineman majoring in athletic training and exercise physiology ... 2015 graduate of Richfield High School... son of Steve and Carol Krohn of Richfield, Minn.

DUTCH CLAYBAUGH

Defensive Back



Height: 5-8 | Weight: 167 Kaneohe, Hawaii



Damien Memorial High School Senior defensive back majoring in management... 2015

graduate of Damien Memorial High School ... son of Matthew and Sylvia Claybaugh of Kaneohe, Hawaii.

BRADY MILLER

Defensive Back

Height: 6-0 | V Delano, Minn. Delano High S Senior defensive

Height: 6-0 | Weight: 191 Delano, Minn. Delano High School



Senior defensive back majoring in management ... 2015 graduate of Delano High School ... Jason Miller of Delano, Minn. and Tina Altuvilla Miller of Buffalo, Minn.



MATT BERKNER

Linebacker



Height: 6-0 | Weight: 225 Sleepy Eye, Minn. Sleepy Eye High School

Senior linebacker majoring in public accounting ... 2015 graduate of Sleepy Eye High School ... son of Gay Lynn Harmacek of Avon, S.D. and Glenn Berkner of Sleepy Eye, Minn.

TANNER SPARROW

Defensive Line



Height: 6-3 | Weight: 235 Edina, Minn. Edina High School

33



Senior defensive lineman majoring in English ... 2015 graduate of Edina High School ... son of Jim and Katie Sparrow of Edina, Minn.

TOMMY JECH

Offensive Lineman



Height: 6-0 | Weight: 269 Chatfield, Minn. **Chatfield High School**



Senior offensive lineman majoring in management $\dots 2015$ graduate of Chatfield High School ... son of Scott and Chris Jech of Chatfield, Minn.

JAMISON BEULKE

Wide Receiver



Height: 5-11 | Weight: 200 Montgomery, Minn. Tri-City United High School

Senior wide receiver majoring in exercise physiology ... 2015

graduate of Tri-City United High School ... son of Bob and Paula Beulke of Montgomery, Minn.

SEAN KELLY

Running Back



Height: 5-9 | Weight: 173 Shorewood, Minn. Minnetonka High School

Senior running back majoring in philosophy ... 2015 graduate of Minnetonka High School ... son of Tom Kelly and Lori Carsen Kelly of Shorewood, Minn.

ELLIS HIRMAN

Wide Receiver



Zumbrota, Minn. Zumbrota-Mazeppa High School

Height: 6-3 | Weight: 201

Senior wide receiver majoring in geography with GIS and environmental studies ... 2014 graduate of Zumbrota-Mazeppa High School ... son of Matthew and Carmen Hirman of Zumbrota, Minn.

JACK SORENSON

Linebacker



Height: 5-10 | Weight: 212 West St. Paul, Minn. St. Thomas Academy

Senior linebacker majoring in biology ... 2015 graduate of St. Thomas Academy ... son of Mark Sorenson and Lucy Poole of West St. Paul, Minn.

MICHAEL HENSCH

Defensive Lineman/Fullback



Height: 6-1 | Weight: 260 North Branch, Minn. North Branch School

Senior defensive lineman and fullback majoring in exercise physiology ... 2015 graduate of North Branch High School ... son of Dennis and Barb Hensch of North Branch, Minn.



PLAYERS BY POSITION

OFFENSIVE LINE

Front row, from left: Spencer Kuhn, Blake Sikes, Tommy Jech, Coach Charlie Cosgrove, Coach Ryan Landherr, Davis Delaram, Joe Fortwengler, Logan Holley

Back row, from left: Tommy Bigaouette, Mitchell Borchardt, Gunnar Johnson, Kyle Nicholson, Trevor Sanders, Alex Peterson, Jack Milford, Ben Gilman, Jordan Grovum

DEFENSIVE LINE

Front row, from left: Seamus Wilson, Zeke Erickson, Nicholas Jacques, John Krohn, Coach Zach Vine, Taylor MacDonald, Richard Lopez, John McDermott

Back row, from left: Oliver Frempong, Lucas Oleson, Zachary Jakes, Jackson Sud, Adam Kunkel, Sam Jones, Tanner Sparrow

DEFENSIVE BACKS

Front row, from left: August Raarup, Matthew Montplaisir, Dutch Claybaugh, Jordan Kahlow, Coach Marc Bachman, Coach Eric Mattson, Brady Miller, Austin Fest, Kaikea Gonsales


Back row, from left: Nicholas Negron, Ezekiel Sundberg, Edgar Avila, Kaleb Scott, Jake Krull, Graham Nistler, Jake Hintermeister, Karl Holman, Clifford McDonald














LINEBACKERS

Front row, from left: Ivan Saurez, Avery Troy, Noah Decker, Avery Bachman, Matt Berkner, Coach Lucas Kleinschrodt, Ben Rengel, Jack Sorenson, Kolt Gorg, Andrew Bradley

Back row, from left: Alexander Ploechinger, Tamir Beeler, Colton Aydt, Landon Rauen, Nicholas Negron, Coach Luke Schavey, Coach Evan Jakes, Jake Boykin, Zach Baldwin, Jimmy Heinzen, Adam Hanson

RUNNING BACKS

Front row, from left: Nathan Schroepfer, Jamison Beulke, Coach Brett Aamot, Sean Kelly, David Peal

Back row, from left: Jakob Costley, Rafael Soriano-Campos, Nicholas Azar, Jeret Corty, Nathan Gallegos, Max Kahn

QUARTERBACKS

From left: Carter Kopet, Michael Veldman, Coach Carlin Shoemaker, Brett Hufendick, Chance Prejean

PLAYERS BY POSITION


RECEIVERS

Front row, from left: Ryan Zamzow, Zachary Forbrook, Todd Johnson Jr., Ellis Hirman, Coach Hunter Johnson, Brice Panning, Patrick Voigt, Charles Wachtler, Dalton Thelen


Back row, from left: Brady Essig, Xander DuMoulin, Dawson Felde, Lucas Dertinger, Josh Kirk, Wyatt Quiring, Cameron Witt, Anthony Massman

TIGHT ENDS

Front left: Jesper Salverda, Chase Androff, Brayton Finch, Coach Peter Haugen, Hunter O'Bert, Ethan Sindelir







SPECIALISTS

Front row, from left: Sawyer Johnson, Avery Bachman, Chase Androff, Brayton Finch, Coach Marc Bachman, Coach Peter Haugen, Dutch Claybaugh, August Raarup, Jack Milford

Back row, from left: Carter Kopet, Xander DuMoulin, Brett Hufendick, Joe Fortwengler, Ethan Sindelir, Seamus Wilson, Dalton Thelen

The Automated ScoreBook Gustavus Adolphus Overall Team Statistics (as of Oct 18, 2018) All games

GAC	OPF
137	148
22.8	24.7
20	38
	108
-	6
	35
	12
	963
	1157
	194
	259
	3.7
	160.
	1:00.1
	842
	70-141-
	6.0
	12.1
	141.2
	141.7
	1810
	400
	4.5
	301.
	19-280
	5-57
	7-141
	14.7
	11.4
	20.1
	15-0
	32-24
	40.8
	30-90
	30.0
	25.3
	27-1546
	57.3
	36.7
	31:10
	35/92
	38%
	11/1
30%	58%
9-73	13-80
0	92
20	2
1-3	3-
0-0	0-
(17-26) 65%	(17-23) 74%
	(14-23) 61%
	(17-19) 89%
7607	487
3/2536	3/1625
	$\begin{array}{c} 137\\ 22.8\\ 20\\ 110\\ 38\\ 20\\ 110\\ 38\\ 59\\ 13\\ 630\\ 795\\ 165\\ 204\\ 3.1\\ 105.0\\ 8\\ 1278\\ 106-188-7\\ 6.8\\ 12.1\\ 213.0\\ 10\\ 1908\\ 392\\ 4.9\\ 318.0\\ 22-430\\ 8-129\\ 392\\ 4.9\\ 318.0\\ 22-430\\ 8-129\\ 5-38\\ 19.5\\ 16.1\\ 7.6\\ 8-7\\ 28-259\\ 4.2\\ 27-850\\ 31.5\\ 29.4\\ 27-1416\\ 52.4\\ 38.4\\ 28:50\\ 40/88\\ 45\%\\ 3/10\\ 30\%\\ 9-73\\ 0\\ 20\\ 1-3\\ 0-0\\ (17-26)\ 65\%\\ (16-26)\ 62\%\\ (14-17)\ 82\%\\ \end{array}$

Score by Quarters	1st	2nd	3rd	4th	ОТ	Total
Gustavus Adolphus	33	63	35	0	6	137
Opponents	32	47	20	42	7	148

The Automated ScoreBook Gustavus Adolphus Overall Individual Statistics (as of Oct 18, 2018) All games

Rushing	gp	att	gain	loss	net	avg	td	lg	avg	/a
David Peal	6	62	256	11	245	4.0	3	48	40	
Brayton Finch	6	43	154	28	126	2.9	1	18	21	.0
Rafael Soriano	6	23	102	1	101	4.4	2	22	16	.8
Dalton Thelen	3	13	74	5	69	5.3	0	28	23	.0
Michael Veldman	6	38	131	91	40	1.1	2	18	6	.7
Josh Kirk	6	6	30	7	23	3.8	0	15	3	.8
Max Kahn	6	3	14	0	14	4.7	0	9	2	.3
Nathan Schroepfer	6	8	15	2	13	1.6	0	5	2	.2
Jordan Kahlow	6	1	6	0	6	6.0	0	6	1	.0
Brett Hufendick	1	3	9	7	2	0.7	0	6	2	.0
TEAM	4	1	0	2	-2	-2.0	0	0	-0	.5
Carter Kopet	3	3	4	11	-7	-2.3	0	4	-2	
Total	6	204	795	165	630	3.1	8	48	105	.0
Opponents	6	259	1157	194	963	3.7	11	41	160	.5
Passing	gp			p-att-in			yds	td		avg/g
Michael Veldman	6	125.1		1-185-6	56		268	10	50	211.3
Carter Kopet	3	-37.4		1-2-1	50		3	0	3	1.0
Brett Hufendick	1	158.8		1-1-0	10		7	0	7	7.0
Total	6	123.5		6-188-7			278	10		213.0
Opponents	6	107.0	6 70	-141-5	49	.6	847	6	46	141.2
Popping			vdo	01/0	6 4	١a	0.40	la		
Receiving Brice Panning	gp 6	<u>no.</u> 26	yds 477	avg 18.3	<u>td</u>	lg 50	avg 79			
Brayton Finch	6	20 24	185	7.7	5	20	30			
Josh Kirk	6	24	241	12.1	2	37	40			
Ellis Hirman	6	10	173	17.3	1	32	28			
Todd Johnson	6	6	53	8.8	1	18		.0 .8		
Rafael Soriano	6	6	46	7.7	0	12		.0 .7		
Ethan Sindelir	6	5	30	6.0	0	8		.0		
Michael Hensch	6	2	20	10.0	0	11		.0		
Charles Wachtler	5	2	15	7.5	0	14		.0		
Dalton Thelen	3	1	21	21.0	0	21		.0		
Nathan Schroepfer	6	1	6	6.0	0	6		.0		
David Peal	6	1	6	6.0	0	6		.0		
Anthony Massman	2	1	3	3.0	0	3		.0 .5		
Hunter O'Bert	5	1	2	2.0	1	2		.3 .4		
Total	6		1278	12.1	10	50	213			
Opponents	6	70	847	12.1	6	46	141			
oppononto	v	.0	011		v	τv	1 7 1	•		

Punt Returns	no.	yds	avg	td	lg
Avery Bachman	4	52 ´	13.0	0	30
Dutch Claybaugh	2	18	9.0	0	2
Brice Panning	1	58 5	58.0	1	58
TEAM	1	1	1.0	0	0
Jordan Kahlow	0	0	0.0	1	0
Total	8	129 <i>°</i>	16.1	2	58
Opponents	5	57 ´	11.4	1	28
Interceptions	no.	yds	avg	td	lg
Jordan Kahlow	2	5	2.5	0	5
Graham Nistler	1	28 2	28.0	0	28
Dutch Claybaugh	1	5	5.0	0	5
Brady Miller	1	0	0.0	0	0
Total	5	38	7.6	0	28
Opponents	7	141 2	20.1	1	84
Kick Returns	no.	yds	avg	td	lg
Avery Bachman	6	132 2	22.0	0	34
Dutch Claybaugh	5	75 ´	15.0	0	23
Josh Kirk	5	132 2	26.4	0	35
Ellis Hirman	4	77 ⁻	19.2	0	24
Matt Berkner	1	14 <i>°</i>	14.0	0	11
Noah Decker	1	0	0.0	0	0
Total	22	430 <i>´</i>	19.5	0	35
Opponents	19	280 2	14.7	0	32
Fumble Returns	no.	yds	avg	td	lg
Total	0	0	0.0	0	0
Opponents	1	16 <i>1</i>	16.0	1	16

The Automated ScoreBook Gustavus Adolphus Overall Defensive Statistics (as of Oct 18, 2018) All games

		Tackles			Sacks	Pass	defens	e	Fumbles	blkd			
# Defensive Leaders	gp	ua	а	tot	tfl/yds	no-yds	int-yds	brup	qbh	rcv-yds	ff	kick	saf
27 Matt Berkner	6	10	43	53	3.0-15								
14 Jake Boykin	6	8	30	38	3.5-11	0.5-2		1		1-0	2		
25 Brady Miller	6	7	24	31	1.5-7		1-0	2					
32 Avery Bachman	6	8	21	29	0.5-1			1	2				
3 Ben Rengel	6	7	20	27	7.0-41	3.0-30		1	2	2-0			
16 Zachary Jakes	6	6	21	27	5.0-20								
2 Jordan Kahlow	6	14	10	24	1.0-5		2-5	3				1	
47 Tamir Beeler	6	11	11	22	2.5-11	1.0-8					1		
7 Kolt Gorg	6	3	17	20	0.5-0					1-0			
1 Kaleb Scott	6	10	9	19				3			2		
23 Dutch Claybaugh	6	6	13	19			1-5	3				1	
22 John Krohn	6	3	13	16	1.5-2	0.5-1					1		
54 Sam Jones	6	1	14	15	2.0-5	0.5-2		1			1		
57 Nicholas Jacques	5	2	13	15	1.5-11	1.0-9							
11 Taylor MacDonald	6	1	14	15	3.5-6	0.5-2			1				
98 Michael Hensch	6	5	10	15	2.5-14	1.0-12							
24 Matthew Montplaisir	6	5	9	14	1.5-1			2			1		
93 Zeke Erickson	6	6	8	14	2.5-9	1.0-7							
41 Noah Decker	5	3	8	11							1		
36 Austin Fest	6	3	8	11									
33 Tanner Sparrow	6	2	8	10	2.0-2								
40 Jake Krull	6	5	3	8	1.0-1								
26 Landon Rauen	5	2	6	8									
52 Jake Sorenson	6		7	7						1-0			
21 Clifford McDonald	6	2	5	7									
17 Todd Johnson	6	1	3	4									
28 August Raarup	6	1	2	3						1-0			
31 Ezekiel Sundberg	4		3	3									
12 Chance Prejean	3		2	2	0.5-1								
TM TEAM	4	1		1							1	1	
84 Ellis Hirman	6	1		1									
4 Michael Veldman	6	1		1									
46 Graham Nistler	1	1		1			1-28						
19 Charles Wachtler	5		1	1									
30 Max Kahn	6		1	1									
45 Avery Troy	2	1		1									
18 Carter Kopet	3		1	1									
5 Brice Panning	6	1		1									
Total	6	138	358	496	43-163	9-73	5-38	17	5	6-0	10	3	
Opponents	6	153	285	438	31-109	13-86	7-141	27	5	7-16	6	3	1

The Automated ScoreBook Gustavus Adolphus Team Game-by-Game (as of Oct 18, 2018) All games

TEAM STATISTICS

			Rushing			Receiving			Passing			Kick Returns				Punt Returns				tot		
Date	Opponent	no.	yds	td	lg	no.	yds	td	lg	cmp-att-int	yds	td	lg	no.	yds	td	lg	no.	yds	td	lg	off
Sep 1	at Martin Luther	24	106	2	29	20	248	3	43	20-35-0	248	3	43	4	74	0	34	2	18	0	13	354
Sep 08	STOUT	29	98	1	18	20	210	2	26	20-41-2	210	2	26	4	111	0	35	0	0	0	0	308
Sep 15	SAINT JOHN'S	30	51	0	7	20	262	2	50	20-35-1	262	2	50	7	116	0	24	0	0	0	0	313
Sep 22	at Bethel	37	55	0	15	5	84	0	35	5-20-0	84	0	35	2	36	0	23	0	0	0	0	139
Oct 06	CONCORDIA	46	120	2	18	25	267	2	32	25-33-2	267	2	32	3	49	0	23	1	4	0	4	387
Oct 13	at Hamline University	38	200	3	48	16	207	1	37	16-24-2	207	1	37	2	44	0	23	5	107	2	58	407
Gustavus	Adolphus	204	630	8	48	106	1278	10	50	106-188-7	1278	10	50	22	430	0	35	8	129	2	58	1908
		259	963	11	41	70	847	6	46	70-141-5	847	6	46	19	280	0	32	5	57	1	28	1810

Games: 6 • Avg/rush: 3.1 • Avg/catch: 12.1 • Pass effic: 123.59 • KR avg: 19.5 • PR avg: 16.1 • All purpose avg/game: 417.5 • Total offense avg/gm: 318.0

			Tackles			Sacks	Fur	nble	Pass Defense			blkd	PAT Attempts				off	
Date	Opponent	ua	а	total	tfl-yds	no-yds	ff	fr-yds	int-yds	qbh	brup	kick	kick	rush	rcv	saf	t/o	pts
Sep 1	at Martin Luther	39	76	115	9.0-19	1.0-8	3	1-0	0-0	4	4	0	2-2	0	0	0	6	32
Sep 08	STOUT	24	68	92	5.0-22	1.0-16	1	0-0	1-0	0	3	0	2-3	0	0	0	0	23
Sep 15	SAINT JOHN'S	14	72	86	5.0-20	2.0-11	1	0-0	0-0	0	1	0	1-2	0	0	0	0	13
Sep 22	at Bethel	23	64	87	6.0-9	1.0-4	1	1-0	0-0	1	1	0	0-0	0	0	0	0	0
Oct 06	CONCORDIA	14	44	58	6.0-44	2.0-15	3	3-0	2-5	0	2	0	3-4	0	0	0	7	27
Oct 13	at Hamline University	24	34	58	12.0-49	2.0-19	1	1-0	2-33	0	6	3	6-6	0	0	0	7	42
Gustavi	us Adolphus	138	358	496	43.0-163	9.0-73	10	6-0	5-38	5	17	3	14-17	0	0	0	20	137
		153	285	438	31.0-109	13.0-86	6	7-16	7-141	5	27	3	17-19	0	0	1	38	148

					Pun	iting			Field Goals			Kickoffs						
Date	Opponent	no.	yds	avg	long	blkd	tb	fc	50+	i20	md-att	long	blkd	no.	yds	avg	tb	ob
Sep 1	at Martin Luther	3	125	41.7	49	0	0	0	0	2	0-0	0	0	6	319	53.2	0	0
Sep 08	STOUT	7	194	27.7	39	0	0	2	0	3	1-1	32	0	4	228	57.0	1	1
Sep 15	SAINT JOHN'S	4	154	38.5	49	0	0	1	0	0	0-1	0	1	3	170	56.7	0	0
Sep 22	at Bethel	7	195	27.9	64	1	0	1	1	1	0-0	0	0	2	110	55.0	1	1
Oct 06	CONCORDIA	5	155	31.0	43	0	0	3	0	1	0-0	0	0	5	213	42.6	0	0
Oct 13	at Hamline University	1	27	27.0	27	0	0	1	0	0	0-1	0	0	7	376	53.7	2	0
Gustavı	is Adolphus	27	850	31.5	64	1	0	8	1	7	1-3	32	1	27	1416	52.4	4	2
		30	901	30.0	56	3	1	5	1	8	3-5	30	0	27	1546	57.3	5	0

2018 GAME RECAPS



It took some time for the Gustavus football team to find its footing Saturday in the season opener at Martin Luther College, but after trailing by two at halftime the Gusties made the necessary adjustments to outscore the Knights 14-0 in the final 30 minutes and came out on top 32-20.

"The adjustment in the second half really had to take place within our hearts," Head Coach Peter Haugen said. "We were really jacked up at the beginning of the game and I thought we were going to come out strong, and we did in the first minute of the game, but it may have gotten us a little complacent. You have to give Martin Luther credit. They gave us some more man coverage than we anticipated, but we made a couple adjustments there and settled down in the second half."

Martin Luther established its rushing game with 223 yards on the ground, but the Gustie defense limited the Knights to 84 yards through the air. Conversely, the Gusties had more success in the passing game with 248 yards compared to 106 yards on the ground for a total of 354 yards.

On the first play from scrimmage, the Gustie defense forced and recovered a fumble, which turned into six points four plays later on a three-yard rushing touchdown by Brayton Finch (Jr., Mount Morris, III.). But the majority of the first half belonged to the home team as it responded with three touchdowns over its next six drives. A 70-yard scoring drive gave MLC a 7-6 lead with 11:47 left in the first quarter. The Knights increased their lead to 13-6 on their next possession with a 10-play, 65-yard drive.

Early in the second quarter, Gustavus brought the score within one after a seven-play 67yard drive, capped by a Michael Veldman (Sr., Becker, Minn.) to Hunter O'Bert (So., Eden Prairie, Minn.) two-yard touchdown pass. But the Knights answered right back by recovering a muffed punt and driving 23 yards in six plays to increase their lead to 20-12 with 2:27 left in the half.

The Gusties were able to put together a nine-play, 66-yard scoring drive on their last possession of the half as Veldman connected with Finch on a four-yard strike to make the score 20-18 at halftime.

After trading three-and-outs to start the third quarter, Gustavus got the ball back at the Martin Luther 20 ensuing a six-yard punt. On the next play, Veldman once again found Finch, this time down the left side for a 20-yard touchdown. The scoring play gave the Black and Gold a lead they would not relinquish.

After the Finch touchdown, the Knights had four more possessions, but each ended with Gustavus getting the ball back. Late in the third quarter, Veldman capped a six-play, 82-yard drive by lowering his shoulder for a six-yard touchdown run, making the score 32-20 which

would stand for the remainder of the game.

Martin Luther had 48 offensive plays in the second half, but the Gustie defense did not allow a score in the final 30 minutes. The Knights saw some success on third down, converting 11of-23 chances along with 3-of-7 fourth downs. Gustavus was 5-for-10 on third down.

Veldman finished the day completing 20-of-35 passes for 248 yards and three touchdowns along with running one across the goal stripe. Brice Panning (Jr., Hamburg, Minn.) was his top target with seven catches for 143 yards and a long of 43. Finch had a productive day both on the ground and in the aerial attack with 13 carries for 57 yards and a touchdown along with four receptions for 43 yards and two scores. Matt Berkner (Sr., Sleepy Eye, Minn.) led the defense with 11 tackles.

"We need to do a better job of taking care of the ball. That's key," Haugen said. "And we need to be better at the tackle point. We had a few opportunities to get them into fourth down and we just need to wrap up there."

							GAC		MLC			
		Score					32		20			
		FIRST	DOWN	S			17		22			
		RUSHE	S-YAR	DS (N	ET)		24-106	64-	223			
		PASSI					248		84			
		Passes					35-20-0	26-	12-0			
		TOTAL			AVG	-VAD			307			
		Fumble				, 140	0-0	50	0-0			
		Punt Re			5		2-18		0-0			
		Kickoff					4-74	6	106			
							0-0	0-	0-0			
		Interce			- Talc	15						
		Punts (I		r-Avg)			3-41.7	5	26.6			
		Fumble					3-3		6-1			
		Penaltie					6-55		1-32			
		Possess					21:48		3:12			
		Third-D					5 of 10		f 23			
		Fourth-					0 of 2	3	of 7			
		Red-Zo	ne Scor	res-Cha	ance	s	5-6		2-3			
Gustavus Adol	phus						Martin Luther					
	•		Net	TD 1			Duching	No. C				
Rushing		ain Loss 59 2			<u>g</u> A	4.4	Rushing		iain Los 97		et TD 4 2	23 3.6
Brayton Finch	13 4	59 2 35 1				4.4 8.5	Austin DeNoyer	26		3 9 0 6		23 5.6
David Peal							Elliott Butler	12	67			
Michael Veldman	r 2	6 0 5 0		1		6.0 2.5	Zach Bloomquist	15 8	41 1 26	4 2		15 1.8 4 3.2
Nathan Schroepfe	r 2	5 0	5	U	3.	2.5	Nate Stein	8	26	0 2	6 0	4 3.2
Passing	C-A	-і ү	ds TD	Long	i Sa	ick	Passing	C-4	A-I	Yds 1	FD Lor	ng Sack
Michael Veldman	20-3	5-0 2	48 3	43	3	0	Zach Bloomquist	12-2	26-0	84	0 3	21 1
Receiving		Yards		Long			Receiving		Yards	TD	Long	
Brice Panning	7	143	0	43			Josh Arndt	6	51	0	21	
Brayton Finch	4	43	2	20			Austin DeNoyer	2	14	0	8	
Todd Johnson	3	12	0	8			Mike Radue	2	11	0	8	
Charles Wachtler	2	15	0	14			Schroeder	1	7	0	7	
Punting	No.	Yds A	va l o	na In	20	тв	Punting	No.	Yds	Δva	Long I	in20 TB
Brayton Finch	3	125 41		49	2	0	Ian Paulsen	5		26.6	33	1 0
Punt Returns	No.	Yards	TD L	ong			Punt Returns	No.	Yards	TD	Long	
Dutch Claybaugh	1	5	0	2								
Avery Bachman	1	13	0	13								
Kick Returns	No.	Yards	TD L	.ong			Kick Returns	No.	Yards	TD	Long	
Avery Bachman	3	74	0	34			Elliott Butler	5	89	0	21	
Noah Decker	1	0	0	0			Chernohorsky	1	17	0	17	
Tackles		Total	Sack	s .	TFL		Tackles	UA-A	Total		cks	TFL
Matt Berkner	2-9	11	0.		0.0		Ian Paulsen	7-2	9		0.0	0.0
Jake Boykin	2-6	8	0.		1.0		Joe Herrewig	6-2	8		0.0	0.0
Jordan Kahlow	5-1	6	0.		0.0		Tristan Pankow	4-2	6	,	0.0	0.0
Tamir Beeler	4-2	6	1.	0	1.0		Kieselhorst	2-3	5		0.0	0.0
Qtr Time	Scoring											<u>V-Н</u>
1st 14:00							Johnson rush failed),		:51			6 - 0
11:47							1 Otto kick), 6-70 2:0					6 - 7
04:16							h Otto kick failed), 1					6 - 13
2nd 09:51							(Michael Veldman pass faile		12 - 13			
02:27							Otto kick), 6-23 2:2:	12 - 20				
00:04							(Michael Veldman pass into		:16			18 - 20
3rd 12:58							n (Sawyer Johnson kick), 1-2					25 - 20
02:46	GAC - I	Michael V	eldmar	n 6 yd	run ((Sawy	er Johnson kick), 6-	82 2:08				32 - 20

2018 GAME RECAPS

Despite holding a 17-0 lead though 43 minutes of play Saturday, the Gustavus football team suffered a deflating 24-23 overtime loss to UW-Stout in the home opener. The Blue Devils scored the game-tying touchdown with eight seconds remaining in regulation, scored a touchdown on their first overtime possession, and blocked the would-be game-tying extra point to complete the improbable comeback.

UW-Stout outgained the Gusties 351-308 with 182 rushing yards. Gustavus totaled 210 yards through the air and 98 on the ground.

The first quarter proved to be a defensive battle with both Gustavus drives ending on punts, while two UW-Stout drives ended on missed field goals of 47 and 45 yards.

It wasn't until the Gusties' fifth possession that they found the endzone on a 14-yard touchdown pass from Michael Veldman (Sr., Becker, Minn.) to Brayton Finch (Jr., Mount Morris, III.) with 6:10 remaining in the first half. The Gusties took a 10-0 lead on their next drive as Sawyer Johnson's (Jr., Mounds View, Minn.) 32-yard field goal went through the uprights.

Gustavus's defense held UW-Stout scoreless on all six of its first half drives, which included 30 plays.

The home team gained a 17-0 advantage on its first drive of the second half as David Peal (Fy., Worcester, Mass.) capped an eight-play, 45-yard series with a five-yard touchdown run. The bend-but-don't break Gustie defense finally gave up a field goal with 1:54 left in the third quarter.

On their first drive of the fourth quarter, the Blue Devils found the endzone for the first time on a 15-yard pass to make the score 17-10. Each team ended their next drives on punts before the Gusties drove 58 yards in nine plays and were threatening to score, but the momentum quickly turned as the visitors intercepted a pass at their own 32-yard line. The Blue Devils proceeded to go 64 yards in 17 plays, capped by a four-yard touchdown pass with eight seconds on the clock, forcing overtime.

UW-Stout started overtime with a touchdown after five plays. The Gusties immediately answered with a 25-yard touchdown strike from Veldman to Ellis Hirman (Sr., Zumbrota, Minn.), but the extra point was blocked to end the game.

Veldman completed 20-of-41 passes for 210 yards, two touchdowns, and two interceptions. Finch was the top target with six catches for 51 yards and a touchdown. The junior tight end also rushed a team-high 16 times for 75 yards. Josh Kirk (Jr., Garvin, Minn.) posted 128 all-purpose yards, highlighted by 111 kick return yards. Matt Berkner (Sr., Sleepy Eye, Minn.) led the defense for the second straight game, totaling 12 tackles.

Quickie Statistics (Final) STOUT vs Gustavus Adolphus (Sep 08, 2018 at St. Peter, Minn.)

		Scor FIRS	ST D	OWN				24 22		23 20				
		FIRS	ST D							20				
		RUS	HES	VAD	nc /									
				- TAK	DS (NET)	48-182	29	9-98				
		PAS	SING	G YDS	5 (N	ET)		169		210				
				t-Con				31-14-1	41-2	20-2				
		TOT	AL O	FFEN	ISE I	PLA	YS-YAR	DS 79-351	70-	308				
		Fum	ble R	eturn	s-Ya	rds		0-0		0-0				
				ırns-Y				0-0		0-0				
								2-30	4-					
							rds							
					-Avg)			7-					
									1					
		Red-	Zone	Scor	es-C	hanc	es	4-6		3-3				
								Gustavus Adol	phus					
								Rushing						
ter	20	83	27	56	1	15	2.8	Brayton Finch	16	76		75 0		4.7
۱														
														2.2
Graham	1 9	22	0	22	0	8	2.4	karaei Soriano	1	2	U	2 0	2	2.0
	C-A	-I	Yd	s TD	Loi	ng S	Sack	Passing	C-/	A-I	Yds	TD Lo	ng Sa	ack
gerding							0	Michael Veldman	20-4	1-2	210	2	26	3
1	9-1	3-1	10	3 0		43	1							
q	No.	Yard	sТ	DL	.ong			Receiving	No.	Yards	тр	D Long	a	
ier	5	5	3	1	20			Brayton Finch	6	51		1	5	
zalez								Brice Panning			0) 1()	
¢								Ellis Hirman						
mour	1	1	5	1	15			Ethan Sindelir	2	13	C) (3	
	No.	Yds	Ave	Loi	ng 1	in20	тв	Punting	No.	Yds	Avg	Long	In20	тв
agee	5	159						Brayton Finch	7	194	27.7	39	3	0
ī.	1	16	16.0	2	16	0	0							
urns	No.	Yard	sт	DL	ong			Punt Returns	No.	Yards	TD	Long		
			_										-	
					ong 7									
her	1			ŏ	23			JUSH KIK	-	111	0			
				· · · ·	_			To shite a						
aol														
		-												
			2											
	2.5			0.1	-	0.	•	brady riller	2 4			0.0	5.0	
Time													V-H	
									44 2:27					
									5					
01:54 12:55									1.45 1-20				3 - 1	
17:32								ding (Drew Pearson kick), 4 g (Drew Pearson kick), 17-6					17 - 1	
00.00									4 2.41					
00:08													24 - 1	17
00:08 15:00 00:00	STOUT	- K. C	Carpe	nter :	1 yd	run	(Drew P	earson kick), 5-25 ((Sawyer Johnson kick block	0:00	00			24 - 1 24 - 2	
	erding Graham erding g g mour iggee iums urns urns gel iiller Time 06:10 00:02 99:52	ter 20 8 perding 5 Graham 9 C-A 9 Graham 9 C-A 9 I 9 I 9 I 9 I 9 I 9 I 9 I 9 I	Inter Punt Fum Pene Poss Thir Four Red ter 20 83 Fording 5 40 Fording	Intercept Funds (NK, Funds (NK, Funds (NK, Funds (NK, Possession Third-Down Fourth-Dr. Red-Zone ter 20 83 27 i- 63 i- 20 C-A-I Yde gending 5-18-0 i- 92 O C-A-I gending 5-13-0 i- 13-1 gending 5-13-0 i- 13-1 gending 5-13-0 i- 13-1 gending 5-13-0 i- 13-1 gending 5-13-1 i- 159 i- 1 i-	Interception R: Fumbles-Lost Functs (Number Fumbles-Lost Penables-Vard Possession Tim Third-Down Co Fourth-Down Co Red-Zone Score Graham 9 22 C-A-I Yds TD Graham 9 22 0 gene 5 1 Graham 9 22 0 2 C-A-I Yds TD 1 gee 5 1 16 alez 3 44 0 gee 5 159 3 mour 1 15 1 Umms No. Yards <td< td=""> L umms No. Yards TD L umms No. Yards TD L</td<>	Interception Return Fumbles-Lost Punts (Number-Awg Fumbles-Lost Penaltics-Vards Possession Time Third-Down Conver Routh-Down Conver Formatics-Vards Possession Time Carl Loss No. Gain Loss Net Conver Formatics-Vards Possession Time Gain Loss No. Gain Loss No. Gain Loss Vards Possession Graham 9 - 20 C-A-I Yet 9 - 20 C-A-I Yet 9 - 20 C-A-I Yet 9 - 20 2 9 - 13-1 105 105 106 115 115 116 16 116 116 116 117 118 118 118 <tr< td=""><td>Punts (Number-Avg) Fumbles-Lost Penalties-Vards Penalties-Vards Possession Time Third-Down Conversion Fourth-Down Conversion Red-Zone Scores-Chance No. Gain Loss Net TD Eter 20 8 3 9 20 20 20 9 20 9 20 9 20 9 20 9 20 9 20 9 20 9 13-1 108 0 9 13-1 108 0 1 15 1 1 1 1 1 1 1 1 1 1 1 1 1 1 1 1 1 1 1 1 1 1<td>$\begin{tabular}{ c c c c c c c } \hline Interception Returns-Yards \\ Fumbles-Lost \\ Penaltics-Yards \\ Penaltics-Yards \\ Possession Time \\ Third-Down Conversions \\ Fourth-Down Conversions \\ Red-Zone Scores-Chances \\ \hline Red-Zone Scores \\ \hline Red-Zone Score \\ \hline Red-Zone Score \\ \hline Red-Zone Score \\ \hline Red-Sore \\ \hline Red-Score \\ \hline Re$</td><td>Interception Returns-Yards 2-4 Punts (Number-Avg) 6-29.2 Furmbles-Lost 3-0 Penatiles-Yards 5-35 Possession Time 30.37 Third-Down Conversions 9 of 20 Fourth-Down Conversions 2 of 2 Red-Zone Scores-Chances 4-6 Monoma Conversions 2 of 2 Red-Zone Scores-Chances 4-6 Monoma Conversions 2 of 2 Red-Zone Scores-Chances Rushing Brayton Finch Brayton Finch ierding 6 63 21 2 Graham 922 0 8.0 David Peal Graham 922 0 2.4 Rafeel Soriano gene 5 3 1 2.0 8 David Peal grayton Finch 9 9 2.0 8 Pasting gene 5 3.1 2.0 8 Pasting gene 5 3.1 2.0 8 Pasting gene <</td><td>Interception Returns-Yards 2-4 Punts (Number-Avg) 6-29.2 7. Fumbles-Lost 3-0 Penatics-Yards 5-35 9. Possession Time 30:37 22 Third-Down Conversions 9 of 20 7. Red-Zone Scores-Chances 4-6 4 Start Adolphus Rushing No. C Third-Down Conversions 2 of 2 1 Red-Zone Scores-Chances 4-6 8 Ter 20 83 27 56 1 5.3 1.0 Graham 9.22 0 2.0 8.2 4.6 8 1.1 1.1 Graham 9.22 0 2.0 8 2.4 Rafe Soriano 1 a No. Yards TD Long Brayton Finch 6 a 4 0 43 Britce Painting 4 20-4 a 7 1.0 1.5 1.5 2.8 Brayton Finch 7 <td>Interception Returns-Vards 2-4 1-0 Punts (Number-Avg) 6-29.2 7-27.7 Fumbles-Lost 3-0 0-0 Penalties-Vards 5-35 5-45 Possession Time 30:37 29:23 Third-Down Conversions 9 of 20 7 of 17 Fourth-Down Conversions 2 of 2 1 of 1 Red-Zone Scores-Chances 4-6 3-3 Third-Down Conversions 2 of 2 1 of 1 Red-Zone Scores-Chances 2 of 2 1 of 1 Red-Grame 83.27 56 1 15 2.8 Graham 9 22 0 22 8.40 11 16 Graham 9 22 0 22 8.40 Ratel Soriano 1 2 Graham 9 22 0 23 0 1 1 1 A Yet STD Long Sack Passing C-A-I Graham 9 23 1 23 David Peal 5 17 Grafa 2 0 41 2 0 41 2 0 41 2 0 41 2 0 41</td><td>Interception Returns-Vards 2-4 1-0 Punts (Number-Avg) 6-29.2 7-27.7 Fumbles-Lost 3-0 0-0 Penabiles-Vards 5-35 5-45 Possession Time 30:37 29:23 Third-Down Conversions 2 of 2 1 of 1 Red-Zone Scores-Chances 2 of 2 1 of 1 Red-Zone Scores-Chances 2 of 2 1 of 1 Red-Zone Scores-Chances 2 of 2 1 of 1 Graham 9 of 20 7 of 17 6 Fourth-Down Conversions 2 of 2 1 of 1 0 Ierding 6 63 21 42 0 15 52 Josh Kirk 1 11 0 Ierding 5 40 0 40 18 8.0 David Peal 5 17 6 Graham 9 22 0 22 8 2 7 40 7 40 ger 5 43 1 20 0 1 1 0 ger 5 33 1 20 0 1 1 0 0 0 gege</td><td>Interception Returns-Yards 2-4 1-0 Punts (Number-Avg) 6-29.2 7-27.7 Fumbles-Lost 3-0 0-0 Penatites-Yards 5-35 5-45 Possession Time 30:37 29:23 Third-Down Conversions 2 of 2 1 of 1 Red-Zone Scores-Chances 4-6 3-3 No. Gain Loss Net TD Lg Avg Rushing No. Gain Loss Net TD fer 20 83 27 56 1 1 2.0 20 10 fl 11 0 10 0 fer 20 83 27 56 1 5.25 5 17 6 11 1 0 1 0 7 6 1 1 0 1 0 2 0 2 0 2 0 2 0 2 0 2 0 2 0 2 0 2 0 2 0 1 1 0</td><td>Interception Returns-Vards 2-4 1-0 Punts (Number-Avg) 6-29.2 7-27.7 Fumbles-Lost 3-0 0-0 Penabiles-Vards 5-35 5-45 Possession Time 30:37 29:23 Third-Down Conversions 2 of 2 1 of 1 Red-Zone Scores-Chances 2 of 2 1 of 1 Red-Zone Scores-Chances 4-6 3-3 Custavus Adolphus Brayton Finch 16 76 1 7 0 18 ferr 20 83 27 56 1 52.2 Skirk 1 11 0 11 0 11 0 11 0 11 0 11 0 11 0 11 0 11 0 12 0 2 0 2 0 2 0 2 0 2 0 2 0 2 0 2 0 2 0 2 0 2 0 2 0 2 0 2 0 2 0 2 0 2 0 2 0 2 0 2<!--</td--></td></td></td></tr<>	Punts (Number-Avg) Fumbles-Lost Penalties-Vards Penalties-Vards Possession Time Third-Down Conversion Fourth-Down Conversion Red-Zone Scores-Chance No. Gain Loss Net TD Eter 20 8 3 9 20 20 20 9 20 9 20 9 20 9 20 9 20 9 20 9 20 9 13-1 108 0 9 13-1 108 0 1 15 1 1 1 1 1 1 1 1 1 1 1 1 1 1 1 1 1 1 1 1 1 1 <td>$\begin{tabular}{ c c c c c c c } \hline Interception Returns-Yards \\ Fumbles-Lost \\ Penaltics-Yards \\ Penaltics-Yards \\ Possession Time \\ Third-Down Conversions \\ Fourth-Down Conversions \\ Red-Zone Scores-Chances \\ \hline Red-Zone Scores \\ \hline Red-Zone Score \\ \hline Red-Zone Score \\ \hline Red-Zone Score \\ \hline Red-Sore \\ \hline Red-Score \\ \hline Re$</td> <td>Interception Returns-Yards 2-4 Punts (Number-Avg) 6-29.2 Furmbles-Lost 3-0 Penatiles-Yards 5-35 Possession Time 30.37 Third-Down Conversions 9 of 20 Fourth-Down Conversions 2 of 2 Red-Zone Scores-Chances 4-6 Monoma Conversions 2 of 2 Red-Zone Scores-Chances 4-6 Monoma Conversions 2 of 2 Red-Zone Scores-Chances Rushing Brayton Finch Brayton Finch ierding 6 63 21 2 Graham 922 0 8.0 David Peal Graham 922 0 2.4 Rafeel Soriano gene 5 3 1 2.0 8 David Peal grayton Finch 9 9 2.0 8 Pasting gene 5 3.1 2.0 8 Pasting gene 5 3.1 2.0 8 Pasting gene <</td> <td>Interception Returns-Yards 2-4 Punts (Number-Avg) 6-29.2 7. Fumbles-Lost 3-0 Penatics-Yards 5-35 9. Possession Time 30:37 22 Third-Down Conversions 9 of 20 7. Red-Zone Scores-Chances 4-6 4 Start Adolphus Rushing No. C Third-Down Conversions 2 of 2 1 Red-Zone Scores-Chances 4-6 8 Ter 20 83 27 56 1 5.3 1.0 Graham 9.22 0 2.0 8.2 4.6 8 1.1 1.1 Graham 9.22 0 2.0 8 2.4 Rafe Soriano 1 a No. Yards TD Long Brayton Finch 6 a 4 0 43 Britce Painting 4 20-4 a 7 1.0 1.5 1.5 2.8 Brayton Finch 7 <td>Interception Returns-Vards 2-4 1-0 Punts (Number-Avg) 6-29.2 7-27.7 Fumbles-Lost 3-0 0-0 Penalties-Vards 5-35 5-45 Possession Time 30:37 29:23 Third-Down Conversions 9 of 20 7 of 17 Fourth-Down Conversions 2 of 2 1 of 1 Red-Zone Scores-Chances 4-6 3-3 Third-Down Conversions 2 of 2 1 of 1 Red-Zone Scores-Chances 2 of 2 1 of 1 Red-Grame 83.27 56 1 15 2.8 Graham 9 22 0 22 8.40 11 16 Graham 9 22 0 22 8.40 Ratel Soriano 1 2 Graham 9 22 0 23 0 1 1 1 A Yet STD Long Sack Passing C-A-I Graham 9 23 1 23 David Peal 5 17 Grafa 2 0 41 2 0 41 2 0 41 2 0 41 2 0 41</td><td>Interception Returns-Vards 2-4 1-0 Punts (Number-Avg) 6-29.2 7-27.7 Fumbles-Lost 3-0 0-0 Penabiles-Vards 5-35 5-45 Possession Time 30:37 29:23 Third-Down Conversions 2 of 2 1 of 1 Red-Zone Scores-Chances 2 of 2 1 of 1 Red-Zone Scores-Chances 2 of 2 1 of 1 Red-Zone Scores-Chances 2 of 2 1 of 1 Graham 9 of 20 7 of 17 6 Fourth-Down Conversions 2 of 2 1 of 1 0 Ierding 6 63 21 42 0 15 52 Josh Kirk 1 11 0 Ierding 5 40 0 40 18 8.0 David Peal 5 17 6 Graham 9 22 0 22 8 2 7 40 7 40 ger 5 43 1 20 0 1 1 0 ger 5 33 1 20 0 1 1 0 0 0 gege</td><td>Interception Returns-Yards 2-4 1-0 Punts (Number-Avg) 6-29.2 7-27.7 Fumbles-Lost 3-0 0-0 Penatites-Yards 5-35 5-45 Possession Time 30:37 29:23 Third-Down Conversions 2 of 2 1 of 1 Red-Zone Scores-Chances 4-6 3-3 No. Gain Loss Net TD Lg Avg Rushing No. Gain Loss Net TD fer 20 83 27 56 1 1 2.0 20 10 fl 11 0 10 0 fer 20 83 27 56 1 5.25 5 17 6 11 1 0 1 0 7 6 1 1 0 1 0 2 0 2 0 2 0 2 0 2 0 2 0 2 0 2 0 2 0 2 0 1 1 0</td><td>Interception Returns-Vards 2-4 1-0 Punts (Number-Avg) 6-29.2 7-27.7 Fumbles-Lost 3-0 0-0 Penabiles-Vards 5-35 5-45 Possession Time 30:37 29:23 Third-Down Conversions 2 of 2 1 of 1 Red-Zone Scores-Chances 2 of 2 1 of 1 Red-Zone Scores-Chances 4-6 3-3 Custavus Adolphus Brayton Finch 16 76 1 7 0 18 ferr 20 83 27 56 1 52.2 Skirk 1 11 0 11 0 11 0 11 0 11 0 11 0 11 0 11 0 11 0 12 0 2 0 2 0 2 0 2 0 2 0 2 0 2 0 2 0 2 0 2 0 2 0 2 0 2 0 2 0 2 0 2 0 2 0 2 0 2 0 2<!--</td--></td></td>	$\begin{tabular}{ c c c c c c c } \hline Interception Returns-Yards \\ Fumbles-Lost \\ Penaltics-Yards \\ Penaltics-Yards \\ Possession Time \\ Third-Down Conversions \\ Fourth-Down Conversions \\ Red-Zone Scores-Chances \\ \hline Red-Zone Scores \\ \hline Red-Zone Score \\ \hline Red-Zone Score \\ \hline Red-Zone Score \\ \hline Red-Sore \\ \hline Red-Score \\ \hline Re$	Interception Returns-Yards 2-4 Punts (Number-Avg) 6-29.2 Furmbles-Lost 3-0 Penatiles-Yards 5-35 Possession Time 30.37 Third-Down Conversions 9 of 20 Fourth-Down Conversions 2 of 2 Red-Zone Scores-Chances 4-6 Monoma Conversions 2 of 2 Red-Zone Scores-Chances 4-6 Monoma Conversions 2 of 2 Red-Zone Scores-Chances Rushing Brayton Finch Brayton Finch ierding 6 63 21 2 Graham 922 0 8.0 David Peal Graham 922 0 2.4 Rafeel Soriano gene 5 3 1 2.0 8 David Peal grayton Finch 9 9 2.0 8 Pasting gene 5 3.1 2.0 8 Pasting gene 5 3.1 2.0 8 Pasting gene <	Interception Returns-Yards 2-4 Punts (Number-Avg) 6-29.2 7. Fumbles-Lost 3-0 Penatics-Yards 5-35 9. Possession Time 30:37 22 Third-Down Conversions 9 of 20 7. Red-Zone Scores-Chances 4-6 4 Start Adolphus Rushing No. C Third-Down Conversions 2 of 2 1 Red-Zone Scores-Chances 4-6 8 Ter 20 83 27 56 1 5.3 1.0 Graham 9.22 0 2.0 8.2 4.6 8 1.1 1.1 Graham 9.22 0 2.0 8 2.4 Rafe Soriano 1 a No. Yards TD Long Brayton Finch 6 a 4 0 43 Britce Painting 4 20-4 a 7 1.0 1.5 1.5 2.8 Brayton Finch 7 <td>Interception Returns-Vards 2-4 1-0 Punts (Number-Avg) 6-29.2 7-27.7 Fumbles-Lost 3-0 0-0 Penalties-Vards 5-35 5-45 Possession Time 30:37 29:23 Third-Down Conversions 9 of 20 7 of 17 Fourth-Down Conversions 2 of 2 1 of 1 Red-Zone Scores-Chances 4-6 3-3 Third-Down Conversions 2 of 2 1 of 1 Red-Zone Scores-Chances 2 of 2 1 of 1 Red-Grame 83.27 56 1 15 2.8 Graham 9 22 0 22 8.40 11 16 Graham 9 22 0 22 8.40 Ratel Soriano 1 2 Graham 9 22 0 23 0 1 1 1 A Yet STD Long Sack Passing C-A-I Graham 9 23 1 23 David Peal 5 17 Grafa 2 0 41 2 0 41 2 0 41 2 0 41 2 0 41</td> <td>Interception Returns-Vards 2-4 1-0 Punts (Number-Avg) 6-29.2 7-27.7 Fumbles-Lost 3-0 0-0 Penabiles-Vards 5-35 5-45 Possession Time 30:37 29:23 Third-Down Conversions 2 of 2 1 of 1 Red-Zone Scores-Chances 2 of 2 1 of 1 Red-Zone Scores-Chances 2 of 2 1 of 1 Red-Zone Scores-Chances 2 of 2 1 of 1 Graham 9 of 20 7 of 17 6 Fourth-Down Conversions 2 of 2 1 of 1 0 Ierding 6 63 21 42 0 15 52 Josh Kirk 1 11 0 Ierding 5 40 0 40 18 8.0 David Peal 5 17 6 Graham 9 22 0 22 8 2 7 40 7 40 ger 5 43 1 20 0 1 1 0 ger 5 33 1 20 0 1 1 0 0 0 gege</td> <td>Interception Returns-Yards 2-4 1-0 Punts (Number-Avg) 6-29.2 7-27.7 Fumbles-Lost 3-0 0-0 Penatites-Yards 5-35 5-45 Possession Time 30:37 29:23 Third-Down Conversions 2 of 2 1 of 1 Red-Zone Scores-Chances 4-6 3-3 No. Gain Loss Net TD Lg Avg Rushing No. Gain Loss Net TD fer 20 83 27 56 1 1 2.0 20 10 fl 11 0 10 0 fer 20 83 27 56 1 5.25 5 17 6 11 1 0 1 0 7 6 1 1 0 1 0 2 0 2 0 2 0 2 0 2 0 2 0 2 0 2 0 2 0 2 0 1 1 0</td> <td>Interception Returns-Vards 2-4 1-0 Punts (Number-Avg) 6-29.2 7-27.7 Fumbles-Lost 3-0 0-0 Penabiles-Vards 5-35 5-45 Possession Time 30:37 29:23 Third-Down Conversions 2 of 2 1 of 1 Red-Zone Scores-Chances 2 of 2 1 of 1 Red-Zone Scores-Chances 4-6 3-3 Custavus Adolphus Brayton Finch 16 76 1 7 0 18 ferr 20 83 27 56 1 52.2 Skirk 1 11 0 11 0 11 0 11 0 11 0 11 0 11 0 11 0 11 0 12 0 2 0 2 0 2 0 2 0 2 0 2 0 2 0 2 0 2 0 2 0 2 0 2 0 2 0 2 0 2 0 2 0 2 0 2 0 2 0 2<!--</td--></td>	Interception Returns-Vards 2-4 1-0 Punts (Number-Avg) 6-29.2 7-27.7 Fumbles-Lost 3-0 0-0 Penalties-Vards 5-35 5-45 Possession Time 30:37 29:23 Third-Down Conversions 9 of 20 7 of 17 Fourth-Down Conversions 2 of 2 1 of 1 Red-Zone Scores-Chances 4-6 3-3 Third-Down Conversions 2 of 2 1 of 1 Red-Zone Scores-Chances 2 of 2 1 of 1 Red-Grame 83.27 56 1 15 2.8 Graham 9 22 0 22 8.40 11 16 Graham 9 22 0 22 8.40 Ratel Soriano 1 2 Graham 9 22 0 23 0 1 1 1 A Yet STD Long Sack Passing C-A-I Graham 9 23 1 23 David Peal 5 17 Grafa 2 0 41 2 0 41 2 0 41 2 0 41 2 0 41	Interception Returns-Vards 2-4 1-0 Punts (Number-Avg) 6-29.2 7-27.7 Fumbles-Lost 3-0 0-0 Penabiles-Vards 5-35 5-45 Possession Time 30:37 29:23 Third-Down Conversions 2 of 2 1 of 1 Red-Zone Scores-Chances 2 of 2 1 of 1 Red-Zone Scores-Chances 2 of 2 1 of 1 Red-Zone Scores-Chances 2 of 2 1 of 1 Graham 9 of 20 7 of 17 6 Fourth-Down Conversions 2 of 2 1 of 1 0 Ierding 6 63 21 42 0 15 52 Josh Kirk 1 11 0 Ierding 5 40 0 40 18 8.0 David Peal 5 17 6 Graham 9 22 0 22 8 2 7 40 7 40 ger 5 43 1 20 0 1 1 0 ger 5 33 1 20 0 1 1 0 0 0 gege	Interception Returns-Yards 2-4 1-0 Punts (Number-Avg) 6-29.2 7-27.7 Fumbles-Lost 3-0 0-0 Penatites-Yards 5-35 5-45 Possession Time 30:37 29:23 Third-Down Conversions 2 of 2 1 of 1 Red-Zone Scores-Chances 4-6 3-3 No. Gain Loss Net TD Lg Avg Rushing No. Gain Loss Net TD fer 20 83 27 56 1 1 2.0 20 10 fl 11 0 10 0 fer 20 83 27 56 1 5.25 5 17 6 11 1 0 1 0 7 6 1 1 0 1 0 2 0 2 0 2 0 2 0 2 0 2 0 2 0 2 0 2 0 2 0 1 1 0	Interception Returns-Vards 2-4 1-0 Punts (Number-Avg) 6-29.2 7-27.7 Fumbles-Lost 3-0 0-0 Penabiles-Vards 5-35 5-45 Possession Time 30:37 29:23 Third-Down Conversions 2 of 2 1 of 1 Red-Zone Scores-Chances 2 of 2 1 of 1 Red-Zone Scores-Chances 4-6 3-3 Custavus Adolphus Brayton Finch 16 76 1 7 0 18 ferr 20 83 27 56 1 52.2 Skirk 1 11 0 11 0 11 0 11 0 11 0 11 0 11 0 11 0 11 0 12 0 2 0 2 0 2 0 2 0 2 0 2 0 2 0 2 0 2 0 2 0 2 0 2 0 2 0 2 0 2 0 2 0 2 0 2 0 2 0 2 </td



In the first home night game since 1988, the Gustavus football team dropped a 45-13 decision to No. 9 Saint John's on Saturday night at Saint Peter High School's Floyd B. Johnson Memorial Field. The Gusties drop to 1-2 overall and 0-1 in the MIAC, while the Johnnies move to 2-0 overall and 1-0 in the league. The game was moved back to 7 p.m. from 1 p.m. due to afternoon heat and humidity levels that would have warranted significant delays.

A 15-yard throw-back pass from Michael Veldman (Sr., Becker, Minn.) to Brayton Finch (Jr., Mount Morris, III.) midway through the second quarter brought the Gustie deficit to 17-13, but the Johnnies were able to add another touchdown with 2:24 remaining in the half and held the home team scoreless the rest of the way. A 92-yard blocked field goal return for a touchdown put the game out of reach early in the fourth.

"In the fourth quarter, we need to kick a field goal and that gets us within two scores, but it gets blocked and goes back the other way. There are some holes in our kicking game right now," Head Coach Peter Haugen said. "Our kick coverage was spectacular tonight. Kickoff return was okay and we punted okay, but the PAT and field goals have been inconsistent so we'll have to figure that out."

Tonight's result may not have been favorable for Gustavus, but it was more than a game. It was an event that brought together the Gustavus and Saint Peter communities. Gusties and "townies," the affectionate name for the locals, enjoyed an atmosphere that may never happen again. It was the first night game Gustavus has hosted since Sept. 10, 1988 when it beat UW-Superior 45-14 under the lights of old Hollingsworth Field.

Gustavus and Saint Peter High School also rekindled a field-sharing use that dates back 89 years. Gustavus had the first lighted football field in Minnesota (and perhaps the Midwest) and played the first night game in 1929. That same year, Saint Peter High School used the field and gained the honor of playing the first night high school game in Minnesota.

Under Saturday night's lights, the Gusties scored their first touchdown of the day on their second drive as Veldman found Josh Kirk (Jr., Garvin, Minn.) on a five-yard pass, capping a nine-play, 75-yard drive highlighted by a 50-yard Brice Panning (Jr., Hamburg, Minn.) reception.

The Johnnies carried a 24-13 lead into halftime and outscored the home team 21-0 in the second half. Saint John's outgained the Black and Gold 409-313. Gustavus did well on third down, converting on 10-of-18 opportunities.

Veldman completed 19-of-34 passes for 255 yards, two touchdowns, and an interception. Kirk hauled in a game-high eight receptions for 63 yards and a score, while Panning made four catches for 140 yards. David Peal (Fy., Worcester, Mass.) led a pedestrian rushing attack with six carries for 20 yards. For the third consecutive game, Matt Berkner (Sr., Sleepy Eye, Minn.) led the defense with 10 tackles.

"I'm proud of the way our guys competed all day long," Haugen said. "No question that we've improved from week one. We just need to eliminate mistakes."

Quickie Statistics (Final) #9 Saint John's vs Gustavus Adolphus (Sep 15, 2018 at St. Peter, Minn.)

		UCS	GAC	
	Score	45	13	
	FIRST DOWNS	21	18	
	RUSHES-YARDS (NET) PASSING YDS (NET)	38-189 220	30-51 262	
	Passes Att-Comp-Int	19-12-0	35-20-1	
	TOTAL OFFENSE PLAYS-YAR		65-313	
	Fumble Returns-Yards	0-0	0-0	
	Punt Returns-Yards	2-11	0-0	
	Kickoff Returns-Yards	3-46	7-116	
	Interception Returns-Yards	1-1	0-0	
	Punts (Number-Avg)	3-39.3	4-38.5	
	Fumbles-Lost	1-0	1-1	
	Penalties-Yards	7-64	3-30	
	Possession Time	32:48	27:12	
	Third-Down Conversions	5 of 11	10 of 18	
	Fourth-Down Conversions	2 of 2	1 of 1	
	Red-Zone Scores-Chances	2 01 2	2-4	
Saint John's Rushing	No Coin Loop Not TD La Ave	Gustavus Adol		
Jackson Erdmar	No. Gain Loss Net TD Lg Avg n 8 65 11 54 0 41 6.8	Rushing David Peal	No. Gain Los 6 21	s Net TD Lg Avg 1 20 0 7 3.3
Kenneth Udoibo		Bravton Finch	11 19	2 17 0 7 1.5
Adam Essler	11 43 5 38 0 8 3.5	Michael Veldman	8 20 1	
Kai Barber	9 34 4 30 0 14 3.3	Josh Kirk		0 4 0 4 2.0
Passing	C-A-I Yds TD Long Sack	Passing	C-A-I	rds TD Long Sack
Jackson Erdmar		Michael Veldman		255 2 50 3
	12-19-0 220 5 42 2	Brett Hufendick	1-1-0	7 0 7 0
Receiving	No. Yards TD Long	Receiving	No. Yards	TD Long
Will Gillach	3 55 0 27	Josh Kirk	8 63	1 16
Joey Eckhoff	2 61 1 42	Brice Panning	4 140	0 50
Andrew VanErp	2 24 0 19	Ethan Sindelir	3 17	0 7
Jared Streit	1 30 1 30	Brayton Finch	3 15	1 15
Punting Naufahu Aniton	No. Yds Avg Long In20 TB 3 118 39.3 41 1 1	Punting Brayton Finch	No. Yds 4 4 154 3	Avg Long In20 TE
Punt Returns Max Jackson	No. Yards TD Long 2 11 0 14	Punt Returns	No. Yards	TD Long
Kick Returns	No. Yards TD Long	Kick Returns	No. Yards	TD Long
Brandon Beran	ek 1 5 0 5	Ellis Hirman	4 77	0 24
Adam Essler	1 20 0 20	Dutch Claybaugh	3 39	0 19
Tackles	UA-A Total Sacks TFL	Tackles	UA-A Total	Sacks TFL
Ted Kalina	1-7 8 0.5 1.5	Matt Berkner	1-9 10	0.0 1.0
Max Jackson	4-3 7 0.0 0.0	Ben Rengel	1-5 6	1.0 1.5
Alex Sais	3-4 7 0.0 0.0	Zachary Jakes	1-5 6	0.0 1.0
DPietruszewski	3-4 7 1.0 1.0	Avery Bachman	1-5 6	0.0 0.0
Qtr Time	Scoring Play			V- Н
1st 07:51		(Zach Banwick kick) 6-/// 3-0	18	7 - 0
04:10				7 - 6
				10 - 6
02.14			2.33	10 - 6
02:14		an (Brauton Finch kick), 3-43.	3.26	17 - 0
2nd 13:03				
2nd 13:03 09:32				
2nd 13:03 09:32 02:24	SJU - Joey Eckhoff 42 yd pass from Jackson Erdman	n (Zach Barwick kick), 7-68 4		24 - 13
2nd 13:03 09:32 02:24 3rd 11:06	SJU - Joey Eckhoff 42 yd pass from Jackson Erdman SJU - Kenneth Udoibok 1 yd run (Zach	n (Zach Barwick kick), 7-684 Barwick kick), 5-30	2:40	31 - 13
2nd 13:03 09:32 02:24	SJU - Joey Eckhoff 42 yd pass from Jackson Erdman SJU - Kenneth Udoibok 1 yd run (Zach SJU - Ryan LaCasse 92 yd blocked FG	n (Zach Barwick kick), 7-684 Barwick kick), 5-30 return (Zach Barwick	2:40 kick)	

2018 GAME RECAPS



The Gustavus football team suffered a 31-0 loss at Bethel on Saturday afternoon. The Gusties fall to 1-3 overall and 0-2 in the MIAC, while the Royals improve to 3-0 overall and 1-0 in the league.

Bethel started the game with possession and was driving deep into Gustavus territory, but a fumble forced by John Krohn (Sr., Richfield, Minn.) and recovered by Kolt Gorg (Jr., Blue Earth, Minn.) gave the Gusties the ball at their own 20-yard line. A quick three-and-out forced a Gustavus punt and the snap sailed over Brayton Finch's (Jr., Mount Morris, III.) head an into the end zone, resulting in what proved to be the game-winning safety.

The Royals ended their next three drives in the end zone, along with a blocked punt return for a score, and carried a 28-0 lead into halftime. The final score of the day came on a 28-yard field goal in the third quarter. Bethel outgained Gustavus 353-139. The Gusties were held to 84 yards passing and 55 yards on the ground. The home team also maintained possession for 35:36.

Michael Veldman (Sr., Becker, Minn.) completed 5-of-20 passes for 84 yards and was sacked three times. David Peal (Fy., Worcester, Mass.) gained 26 yards on 12 carries, and Josh Kirk (Jr., Garvin, Minn.) caught two passes for 52 yards. For the fourth-straight game, Matt Berkner (Sr., Sleepy Eye, Minn.) led the team with 11 tackles.

Quickie Statistics (Final) Gustavus Adolphus vs Bethel (Sep 22, 2018 at Arden Hills, Minn.) GAG 31 20 Score FIRST DOWNS RUSHES-YARDS (NET) PASSING YDS (NET) 10 37-55 20 50-251 102 14-10-0 Passes Att-Comp-Int TOTAL OFFENSE PLAYS-YAR Fumble Returns-Yards Punt Returns-Yards Kickoff Returns-Yards 20-3-0 57-139 0-0 0-0 Interception Returns-Yard 0-0 Punts (Number-Ava) 7-27.9 Fumbles-Lost 1-1 Penalties-Yards Possession Time 4-3 24:24 Third-Down Conversions Fourth-Down Conversions 5 of 1 0 of 2 Red-Zone Scores-Chances Bethel Gustavus Adolphus Rushing No. Gain Rushing 10. Gain Net Lg Avg 35 22 12 3 11 6 5 123 114 28 3 108 24 3 afael So 23 15 7 23 15 7 0000 Sam Giba Gideon E 22 8 Daltor Theler n Erhabo Sid Boros Nathan Schroenfe Passing Michael Veldr C-A-I 5-20-0 Yds 84 10 Long Sack Yds 102 0 Receiving Josh Kirk Brice Panning r**ds** 52 29 3 Receiving ng 35 25 15 15 11 15 15 11 0000 Bravton Finch Drew Larsen Grant Friedle ong In20 25 1 37 1 Punting Punti Brayto TEAM 25 37 195 0 0.0 0 Jaran Roste 37.0 Punt Return Punt Return Yards TD Long Yards Kick Returr Kick Return 1.0 0.0 2.0 0.0 0.5 Kyle Kilgore J - Brendan Whalen safety BU - Brendan Whalen safety BU - Jaran Roste 4 yd run (Blake Hottle kick), 10-50 5:01 BU - Jaran Roste 4 yd run (Jaran Roste pass failed), 11-89 6:38 BU - Brendan Whalen 28 yd blocked punt return (Blake Hottle k BU - Jaran Roste 2 yd run (Blake Hottle kick failed), 8-43 3:59 BU - Blake Hottle 28 yd field goal, 9-33 3:59 0 - 9 0 - 15 0 - 22 0 - 28 0 - 31 06:27 13:17 10:01 04:26 09:24



A strong defensive performance with a lopsided time of possession resulted in the Gustavus football team defeating Concordia 27-14 Saturday afternoon on its Homecoming. The Gusties controlled possession for more than 41 minutes and held the MIAC's top rushing attack to a pedestrian 20 yards on 23 carries (their fewest rushing yards since 2000). The Gusties snap a threegame losing streak to improve to 2-3 overall and 1-2 in the MIAC, while the Cobbers drop to 3-3 overall and 2-2 in the league.

"We've struggled in time of possession this season, but today we had the ball for 41 minutes and that was the difference in the game," Head Coach Peter Haugen said. "It was an incredible job by our defense. To hold a team like Concordia to 20 yards is really quite something. The execution of our offense on third down was special in some key areas. I'm really proud of our guys. We've had to fight through some adversity and come together as a group."

The first half was all Gustavus as it scored four touchdowns in the first 30 minutes, while holding the Cobbers scoreless. The momentum slightly turned in Concordia's favor in the second half as it scored a pair of touchdowns to bring the score within two possessions, but the Gusties made an interception on their own seven-yard line with 2:38 remaining in the game to thwart the visitor's comeback attempt.


Michael Veldman (Sr., Becker, Minn.) finished the game with a rushing touchdown and two passing scores. His first came on a one-yard run, capping a 13-play, 59-yard drive late in the first quarter. Veldman's first passing touchdown was a two-yard connection to Brayton Finch (Jr., Mount Morris, III.) with 4:17 remaining in the first half. The next was an 11-yard strike to Todd Johnson Jr. (So., Minneapolis, Minn.) with 21 seconds left in the half. David Peal (Fy., Worcester, Mass.) scored the other Gustie touchdown on an 11-yard rush, sprinting through the Cobber defense – as well as an official – 1:12 into the second quarter.

Gustavus outgained Concordia 387-194 in total offensive yards with 267 through the air and 120 on the ground. The Gusties also collected 25 first downs and held the Cobbers to 11.

Veldman completed 25-of-33 attempts for 267 yards, two touchdowns, and two interceptions. Peal led the rushing attack with 79 yards and a touchdown on 27 carries. Brice Panning (Jr., Hamburg, Minn.) hauled in a game-high six receptions for 73 yards. For the fifth-straight game, Matt Berkner (Sr., Sleepy Eye, Minn.) led the defense with seven tackles, including one for a loss.

Quickie Statistics (Final) Concordia vs Gustavus Adolphus (Oct 06, 2018 at St. Peter, Minn.)

conc		5 043	stavus	JAU	oipin	us	(000, 201	o at	5t. F	eter,		,	
							cc		GAC				
	S	core					14		27				
			DOWNS				11		25				
			S-YARD				23-20	46	-120				
			IG YDS)		174		267				
			Att-Com		NO VO		28-12-2		25-2				
			OFFENS			ARD	S 51-194 0-0	/9	-387				
			Returns- turns-Ya				1-6		0-0				
			Returns-				5-70		3-49				
			tion Ret		(ards		2-85		2-5				
			lumber-		iaias		5-36.0	5-	31.0				
		umbles					3-3		2-1				
			s-Yards				4-33		4-36				
	P	ossessi	ion Time	2			18:41	4	1:19				
			own Con				4 of 13	11 c	of 18				
			Down Co				1 of 2	1	of 1				
	R	led-Zor	ne Score	s-Cha	nces		2-3		4-6				
Concordia							Gustavus Adol						
Rushing Dane Ringquist	No. Gai 9 2		Net 1 26	1 (3 Avg 5 2.9		Rushing David Peal	27	Sain Lo 79		9 1	12 A	2.9
Blake Kragnes	9 3		19		5 2.5		Josh Kirk	1	15		5 0	15 1	
Ryan Cihak		3 0	3		3 3.0		Rafael Soriano	6	12		2 0		2.0
Rylie Sheridan		0 6	-6		0 -3.0		Michael Veldman	10			2 1		1.2
Passing	C-A-I		ds TD				Passing		<u>A-I</u>		TD Lor		
Blake Kragnes Matt Bye	12-27- 0-1-1	1 1.	74 1 0 0	46 0	2		Michael Veldman	25-3	33-2	267	2 :	32	2
Hate bye	011		0 0	0	0								
Receiving	No. Y			ong			Receiving		Yards		Long		
Kevin Marzolf	4	59	0	20			Brice Panning	6	73		20		
Tommy Pavek	2	57	1	46			Brayton Finch	5	30		8		
Ryan Cihak Dane Ringguist	2	37 21	0	27 12			Josh Kirk Ellis Hirman	4	51 56		28 32		
Dane Kingquist	2	21	U	12				2	50	0	52		
Punting	No. Y	ds Av	vg Long	g In2	20 ТЕ	в	Punting	No.	Yds	Avg	Long I	n20	тв
Chris Claussen	5 1	80 36	.0 4	5	1 (0	Brayton Finch	4	135	33.8	43	0	0
							Michael Veldman	1	20	20.0	20	1	0
Punt Returns	No. Ya	ards	TD Lo	ng			Punt Returns	No	Yards	TD	Long		
Aaron Ahrndt	1	6	0	6			Avery Bachman	1	4		4		
Kick Returns Matthew Burd	<u>No. Ya</u>	19	<u>TD Lo</u>	<u>ng</u> 20			Kick Returns Avery Bachman	<u>No.</u> 2	Yards 35		Long 23		
Rylie Sheridan	2	47	0	32			Matt Berkner	1	14		11		
,													
Tackles	UA-A		Sacks		FL		Tackles		A Tota		cks	TFL	
Sam Michel	2-17 n 2-16	19 18	0.5		0.5 1.0		Matt Berkner	0-7		7 6	0.0	1.0	
Andrew Thompso Noah Taylor	6-6	10	0.0		2.0		Zachary Jakes Brady Miller	2-3		5	0.0	0.0	
Gunnar Kollman	2-10	12	0.5		1.5		Kaleb Scott	3-1		4	0.0	0.0	
Gainiar Komman	2 10	12	0.5	-	1.5		Kaleb Scott	51		-	0.0	0.0	
Qtr Time	Scoring P											V-H	_
1st 03:14							amb kick), 13-59	5:27				0 - 7	
2nd 13:48							kick), 6-77 2:58					0 - 14	
04:17							acob Lamb kick), 9-46 5:2					0 - 2	
00:21 3rd 02:45							(Jacob Lamb kick failed), elecky kick), 4-6 1					0 - 2	
4th 09:42							y Kostelecky kick), 10-67					14 - 2	
			,				,						



Two blocked punts, one recovered for a touchdown, and a punt return touchdown highlighted the Gustavus football team's 42-14 win at Hamline on Saturday afternoon. The Gusties also had three rushing touchdowns and surpassed 400 yards of total offense for the first time this season to move to .500 at 3-3 overall and 2-2 in the MIAC.

"Proud of our guys, it's the kind of effort we needed today," Head Coach Peter Haugen said. "We didn't give up much on defense, made some big plays, and had some turnovers, so that was fun to see."

Jordan Kahlow (Sr., Le Sueur, Minn.) started the scoring for the Gusties as he recovered a blocked punt in the endzone after Hamline's first possession. Two plays into the Pipers' next drive, Jake Boykin (Jr., Las Cruces, N.M.) forced and recovered a fumble at the home 25-yard line. Rafael Soriano-Campos (Jr., Guadalajara, Mexico) ensued with four straight carries, finishing with a two-yard touchdown.

Gustavus took a 21-0 lead early in the second quarter as Brice Panning (Jr., Hamburg, Minn.) received a punt at the Gustie 42 and returned it 58 yards for the score. The punt return touchdown is the first by Gustavus since Ethan Armstrong did so in 2006 against Macalester.

Hamline ended the shutout midway through the second quarter after a nine-play, 76-yard drive, but the Gusties made it 28-7 just before halftime as Michael Veldman (Sr., Becker, Minn.) found Josh Kirk (Jr., Garvin, Minn.) for a 37-yard connection.

On the first Hamline drive of the second half, Gustavus forced a three-and-out and blocked the punt for the second time in the game. Four plays later, Soriano-Campos found the endzone for the second time.

Gustavus's last score came midway through the third quarter as David Peal (Fy., Worcester, Mass.) capped a four-play, 60-yard drive with a two-yard touchdown run. Peal started the drive with a 48-yard scamper, his longest of the season. Hamline scored a touchdown early in the fourth quarter, but that would be it as the Gusties held on for the convincing win.

"We need to be better in some short yardage situations," Haugen said. "We probably could have put a real stamp on the game early and we didn't do that. But thankfully we hung in there and kept playing." Gustavus out-gained Hamline 407-196 in total yards with a season-high 200 on the ground. Peal led the ground game with eight carries for 75 yards and a score. Soriano-Campos had 11 carries for 60 yards and two touchdowns. Veldman completed 15-of-22 passes for 204 yards, a touchdown, and an interception. Brayton Fich (Jr., Mount Morris, III.) was the top target with five catches for 43 yards. Panning finished with a game-high 120 all-purpose yards. Boykin led the team in tackles for the first time this season with six, including the forced fumble and recovery.

Quickie Statistics (Final) Gustavus Adolphus vs Hamline University (Oct 13, 2018 at St. Paul, Minn.

Rafael Soriano 11 61 1 60 2 22 5.5 Justice Spriggs 13 74 24 50 1 31 3.8 Datton Thelenel 9 5 54 0 28 6.0 27 5 2 50 6 0.4 0 1 1.0 8.0 6 0	Gustavus	Adolphus vs Hamline Unive	ersity (Oct 13	, 2018 at St. Paul, Minn.))
Score 42 14 FIRST DOWNS 20 12 RUSHES-VARDS (NET) 38-200 36-98 PASSING YDS (NET) 207 98 Passes Att-Comp-Int 24-16-2 23-10-2 TOTAL OFFENSE PLAYS-VARDS 62-407 59-196 Fumble Returns-Yards 5-107 0-0 Kickoff Returns-Yards 2-33 2-51 Punts (Number-Avg) 1-27.0 8-27.0 Fourth-Down Conversions 2 0 f10 2 0 f13 Fourth-Down Conversions 2 0 f10 2 of 13 Punts (Number-Avg) 1-27.0 8-27.0 David Peal 8 78 3 7 1-1 Ref-Zone Scores-Chances 3-7 1-1 1 1 David Peal 8 78 3 75 1 48 94 2ander Payne 13 63 4 59 0 24 4.5 Rushing No. Gain Loss Net TD Lg Avg Zander Payne 13 0.1 1.0 1 0 1 0 1 </th <th></th> <th></th> <th>GAC</th> <th>HU</th> <th></th>			GAC	HU	
FIRST DOWNS 20 12 RUSHES-YARDS (NET) 32-00 36-98 PASSING VDS (NET) 207 98 Passes Att: Comp-Int 24-16-2 23-10-2 TOTAL OFFENSE PLAYS-YARDS 62-407 59-196 Fumble Returns-Yards 5-107 0-0 Kick Off Returns-Yards 2-33 2-51 Punts (Number-Avg) 1-27.0 8-27.0 Fumbles-Lost 1-1 1-1 Pentits (Number-Avg) 1-27.0 8-27.0 Fourth-Down Conversions 0 of 3 1 of 3 Red-Zone Scores-Chances 3-7 1-1 Guidabout Deal 8 3 75 1 Guidabout Deal 8 3 16 3 4 50 0 31 3 3 Baidon Thelen 9 55 4 28 0 1 1.0 1 0 1 1.0 Baidon Thelen 9 55 4 28 0 2 20 6 <th></th> <th>Score</th> <th></th> <th></th> <th></th>		Score			
PASSING YDS (NET) 207 98 Passes Att-Comp-Int 24-16-2 231-16-2 TOTAL OFFENSE PLAYS-YARDS 62-407 55-195 Fumble Returns-Yards 0-0 0-0 Numble Returns-Yards 2-33 2-51 Punt Returns-Yards 2-33 2-51 Punts (Number-Arg) 1-27.0 8-27.0 Fumbles-Lost 1-1 1-1 Pressession Time 28:51 31:09 Third-Down Conversions 0 of 10 2 of 13 Fourth-Down Conversions 0 of 3 1 of 3 Bavid Peal 87 3 7 Bavid Peal 87 3 1 31 3 David Peal 87 3 0 3 1 1 Rushing No. Gain Loss Net TD Log Avg 2ander Payne 13 63 4 59 0 24 45 Bavid Peal 8 3 75 2 0 0 0 0 0 0 0 0		FIRST DOWNS	20	12	
Passes Att-Comp-Int 24-16-2 23-10-2 TOTAL OFFENS PLAYS-YARDS 62-007 59-196 Fumble Returns-Yards 0-0 0-0 Runk Returns-Yards 2-244 3-28 Interception Returns-Yards 2-33 2-51 Punts (Number-Avg) 1-1 1-1 Penalties-Vards 6-56 5-26 Prosession Time 28:51 31:09 Third-Down Conversions 2 of 10 2 of 13 Red-Zone Scores-Chances 3-7 1-1 Bavid Peal 8 7 1 48 9.4 Bavid Peal 8 7 2 4 5.3 Justice Spriggs David Peal 8 7 1 48 9.4 2 ader Payne 13 63 4 59 0 24 4.5 David Peal 8 7 5 2 0 6 0.4 Bavid Peal 8 3 75 1 48 9.4 0 1 1 0 1 1 0 0 <td></td> <td>RUSHES-YARDS (NET)</td> <td>38-200</td> <td>36-98</td> <td></td>		RUSHES-YARDS (NET)	38-200	36-98	
TOTAL OFFENSE PLAYS-YARDS 62-407 59-196 Fumble Returns-Yards 0-0 0-0 Numble Returns-Yards 2-44 3-28 Punts (Number-Arg) 1-27.0 8-27.0 Punts (Number-Arg) 1-27.0 8-27.0 Fumbles-Lost 1-1 Punts (Number-Arg) 1-27.0 8-27.0 Fumbles-Lost 1-1 Punting-Down Conversions 0 of 10 2 of 13 Fourth-Down Conversions 0 of 3 1 of 2 2 9 Fd4 9 Baying No. Gain Loss Net TD Lg Avg Baying Parison fine 1 1 1 1 1 1 1 1 1 1 2 2 1 3		PASSING YDS (NET)	207	98	
Fumble Returns-Yards 0-0 0-0 Runch Returns-Yards 2-44 3-28 Interception Returns-Yards 2-33 2-51 Punts (Number-Avg) 1-27.0 8-27.0 Fumbles-Lost 1-1 1-1 Penalties-Yards 6-56 5-26 Possession Time 28:51 31:09 Third-Down Conversions 0 of 3 1 of 3 Red-Zone Scores-Chances 3-7 1-1 Gustavus Adolphus Hamline University Rushing No. Gain Loss Net TD Lg Avg Rushing No. Gain Loss Net TD Lg Avg Zander Payne 13 63 4 59 0 24 4.5 Stavid Pead 8 7 1 48 9.4 2ander Payne 13 0 1					
Punk Returns-Yards 5-107 0-0 Kickoff Returns-Yards 2-34 3-28 Interception Returns-Yards 2-33 2-51 Punkts (Number-Arg) 1-27.0 8-27.0 Fumbles-Lost 1-1 1-1 Penalties-Yards 6-56 5-26 Possession Time 28:51 31:09 Third-Down Conversions 0 of 3 1 of 3 Fourth-Down Conversions 0 of 3 1 of 3 Bowld Peal 87 3 75 Bowld Peal 87 3 7 1-1 Gustavus Adolphus Hamline University Zander Payne 13 63 4 59 0 24 45 Bowld Peal 87 3 10 21 0 80 23.5 Justice Spriggs 13 13 3 3 1 10 1 1.0 1 0 1 0 1 1.0 1 1.0 1 1.0 1 1.0 1 1.0					
Kickoff Returns-Yards 2-44 3-28 Interception Returns-Yards 2-33 2-51 Punts (Number-Avg) 1-27.0 8-27.0 Furmbles-Lost 1-1 1-1 Penalties-Yards 6-56 5-26 Possession Time 28:51 31:09 Third-Down Conversions 2 of 10 2 of 13 Red-Zone Scores-Chances 3-7 1-1 Gustavus Adolphus Hamline University Rushing No. Gain Loss Net TD< Lg Avg					
Interception Returns-Yards 2-33 2-51 Puntls (Number-Arg) 1-27.0 8-27.0 Fumbles-Lost 1-1 1-1 Pensities-Yards 6-56 5-26 Possession Time 28:51 31:09 Third-Down Conversions 0 of 3 1 of 3 Fourth-Down Conversions 0 of 3 1 of 3 Boxid Peal 8 7 1 -1 Hamline University 2ander Payne 13 63 4 59 0 24 4/5 Boxid Peal 8 78 3 75 1 31 3 20 24 4/5 Boxid Peal 8 78 3 75 1 31 3 3 1 31 3 3 1 31 3 3 1 31 3 3 3 1 1 0 1 0 1 1 0 1 0 1 1 0 1 0 1 1 0 1 0 1 1 0 0 0 0 0 0 0 0 0 0 0 0 0 0 0 0					
Punts (Number-Avg) 1-27.0 8-27.0 Fumbles-Lost 1-1 1-1 Penalties-Vards 6-56 5-26 Possession Time 28:51 31:09 Third-Down Conversions 2 of 10 2 of 13 Red-Zone Scores-Chances 3-7 1-1 Gustavus Adolphus Hamline University Rushing No. Gain Loss Net TD Lg Avg Bavid Peal 8 78 3 75 1<48					
Fumbles-Lost 1-1 1-1 Penalties-Yards 6-56 5-26 Penalties-Yards 6-56 5-26 Penalties-Yards 0 of 10 2 of 13 Gustavus Adolphus Hamilie University Rushing No. Gain Loss Net TD Lg Avg Start AB 9.4 2.4 Pantine University Rushing No. Gain Loss Net TD Lg Avg David Peal 8 3 of 2.4 9.2 5.4 2.4 S david Pasing C -A-I Yd s TD Long Sack Michael Veldman 5.5 A david s david 0 0 0 0 0 1.1 David feal No. Gain Loss Net TD Lg Avg Pawing C -A-I Yd Avg Michael Veldman 1.5					
Penalties-Yards 6-56 5-26 Possession Time 28:51 31:09 Third-Down Conversions 2 of 10 2 of 13 Red-Zone Scores-Chances 3-7 1-1 Gustavus Adolphus Hamline University Rushing No. Gain Loss Net TD Lg Avg Baydin Peal 8 78 3 75 1 45 9.4 Baydin Peal 8 78 3 75 1 45 9.4 Batter Storano 1 61 1 60 2 25.5 Justice Spriggs 13 63 4 50 0 24 4.5 Batter Storano 5 31 10 21 0 18 4.2 Jake Kissling 1 1 0 1 1 0 1 0 1 0 1 1 0 0 0 0 0 0 0 0 0 0 0 0 0 0 0 0 0					
Possession Time 28:51 31:09 Third-Down Conversions 0 of 10 2 of 10 2 of 13 Fourth-Down Conversions 0 of 3 1 of 3 Red-Zone Scores-Chances 3-7 1-1 Gustavus Adolphus Hamilie University Rushing No. Gain Loss Net TD Lg Avg David Peal 63 7 1 3 7 5 4 No. Gain Loss Net TD Lg Avg David Peal No. Gain Loss Net TD Lg Avg David Peal 3 7 5 4 0 2 6 0 2 CA-1 Yd TD Long Sack Michael Veldman 1 2 2 2 2 2 2 2					
$ \begin{array}{ c c c c c c c c c c c c c c c c c c c$					
$ \begin{array}{c c c c c c c c c c c c c c c c c c c $					
Hamline University Rushing No. Gain Loss Net TD Lg Avg Zandër Payne No. Gain Loss Net TD Lg Avg Zandër Payne Bavid Peal S 3 7 5 2 0 2 4 9 1 3 6 4 9 0 24 45 Barled Soriano 1 61 1 60 2 2.5 5 Justice Spriggs 3 7 5 2 0 6 0.4 Michael Veldman 5 31 10 21 0 18 4.2 Jake Kissling 1 1 0 1 0 1 1.0 Passing C-A-1 Yds <td< th=""> Long Sack Justice Spriggs 10-1-2 10 0</td<>					
Rushing No. Gain Loss No. Total Savg Passing No. Gain Loss Net TD Lg Avg Bavid Peal 8 7 8 3 75 48 9.4 2ander Pave 13 63 4 59 0 24 45 Barles Daton Thelen 9 5 40 22 5.5 Justice Spriggs 13 74 24 50 1 31 38 Daton Thelen 9 5 40 28 6.0 28 6.0 24 4.5 0 1 1.0 1 1 0 1 1.0 1 1.0 1 1.0 1 1.0 1 1 0 1 0 1 1.0 1 1.0 1 1.0 1 1.0 1 1.0 1 1.0 1 1.0 1 1.0 1 1.0 1 1.0 1 1.0 1 1.0 1 <th></th> <th></th> <th></th> <th></th> <th></th>					
David Peal 8 78 3 75 1 48 9.4 Zander Payne 13 63 4 59 0 24 4.5 Rafel Sorinan 11 1 10 22 25 5.5 Justice Spriggs 13 74 24 50 0 11 31 3.8 Daiton Thelen 9 59 5 54 0 28 6.0 Brandon Miller 5 7 5 0 0 1 10 1 0 0 0 0 0<	Gustavus Adol	phus	Hamline Unive	rsity	
David Peal 8 78 3 75 1 48 9.4 Zander Payne 13 63 4 59 0 24 4.5 Rafel Sorinan 11 1 10 22 25 5.5 Justice Spriggs 13 74 24 50 0 11 31 3.8 Daiton Thelen 9 59 5 54 0 28 6.0 Brandon Miller 5 7 5 0 0 1 10 1 0 0 0 0 0<	Rushina	No. Gain Loss Net TD La Ava	Rushina	No. Gain Loss Net TD La Ava	
Dalton Thelen 9 59 5 54 0 28 6.0 Brandon Miller 5 7 5 2 0 6 0.4 Michael Veldman 5 31 10 21 0 18 4.2 Jake Kissling 1 1 0 1 1 0 3 1 Jake Kissling 0 22 0 3 2 0 3 0 0 0 0 0 0 0 0 0 0 0 0 0	David Peal				
Michael Veldman 5 31 10 21 0 18 4.2 Jake Kissling 1 1 0 1 0 1 1.0 Passing C-A-T Yds TD Long Sack Justice Springs 10-2-21 198 0 32 2 Receiving No. Yards TD Long Sack Justice Springs 10-2-21 10 0 0 322 2 Receiving No. Yards TD Long Tiston Thomas 4 34 0 17 1 0 0 322 2 Bride Panning 6 2 3 0 1 7 7 7 7 7 7 7 7 7 7 7 7 7 7 1 1 2 2 8 0 2 2 8 0 2 2 0 2 2 0 2 2	Rafael Soriano				
Passing C-A-1 Yds TD Long Sack Michael Veldman 15-22-1 204 1 37 1 Justice Spriggs 10-22-1 98 0 32 2 Carter Kopet 1-2-1 3 0 3 1 Justice Spriggs 10-22-1 98 0 32 2 Carter Kopet 1-2-1 3 0 3 1 Jake Kissling 0-1-1 0					
Michael Veldman 15-22-1 204 1 37 1 Justice Spriggs 10-22-1 98 0 32 2 Carter Kopet 1-2-1 3 0 3 1 Justice Spriggs 10-22-1 98 0 32 2 Receiving No. Yards TD Long Brice Panning 3 62 0 37 Matt Miller 2 28 0 17 Josh Kirk 3 50 1 37 Tann. Lunceford 2 4 0 6 Rafael Soriano 2 17 0 10 Punting No. Yards No Yards TB Punting No. Yards No Yards TD Long Punt Returns No. Yards TD Long Punt Returns No. Yards TD Long Avery Bachman 1 23 0 31 0 0 D Matt Miller <td>Michael Veldman</td> <td>5 31 10 21 0 18 4.2</td> <td>Jake Kissling</td> <td>1 1 0 1 0 1 1.0</td> <td></td>	Michael Veldman	5 31 10 21 0 18 4.2	Jake Kissling	1 1 0 1 0 1 1.0	
Carter Kopet 1-2-1 3 0 3 1 Jake Kissling 0-1-1 0 0 0 0 Receiving No. Yards TD Long Receiving No. Yards TD Long Breton Finch 5 43 0 15 Bries Panning 3 62 0 37 Triston Thomas 4 4 0 17 Stafel Soriano 2 17 0 10 Tann. Lunceford 2 28 0 25 Punting No. Yds Avg Long In20 TB Punting No. Yds Avg Long In20 TB Punt Returns No. Yards TD Long Punt Returns No. Yards TD Long Avery Bachman 1 23 0 30 0 0 0 0 0 0 0 0 0 0 0 0 0	Passing				
Receiving No. Yards TD Long Brayton Finch 5 43 0 15 Brice Panning 3 62 0 37 Brice Panning 3 62 0 37 Josh Kirk 3 50 1 37 Brayton Finch 1 27 0 0 Brayton Finch 1 27 27.0 0 0 Brayton Finch 1 27 27.0 27 0 0 Punting No. Yards TD Long Jardon Deno 4 170 42.5 56 1 0 Punt Returns No. Yards TD Long TEAM 3 9 0 0 0 Punt Returns No. Yards TD Long Kick Returns No. Yards TD Long Avery Bachman 1 23 0 23 Kindrick Miller 1					
Brayton Finch 5 43 0 15 Triston Thomas 4 34 0 17 Brice Panning 3 62 0 37 Triston Thomas 4 34 0 17 Josh Kirk 3 50 1 37 Tann. Lunceford 2 4 0 6 Rafeel Soriano 2 17 0 10 Harrison Jones 1 32 0 32 Punting No. Yds Avg Long In20 TB Punt Returns No. Yards TD Long Punt Returns No. Yards TD Long Punt Returns No. Yards TD Long Avery Bachman 1 23 0 30 0			-		
Brice Panning Dotsh Kirk 3 62 0 37 Matt Miller 2 28 0 25 Rafael Soriano 2 17 0 10 Tann. Lunceford 2 4 0 6 Brayton Finch 1 27 27.0 27 0 0 Punting No. Yds Avg Long In20 TB Punting No. Yds Avg Long In20 TB Punting No. Yds Avg Long In20 TB Punt Returns No. Yards TD Long Punt Returns No. Yards TD Long Kick Returns No. Yards TD Long Kick Returns No. Yards TD Long Avery Bachman 1 23 0 23 0 0 0 0 Jake Boykin 3-3 6 0.0 1.5 Jardon Deno 7-1 10 0 0 Jake Boykin 3-3 6 0.0 1.5 Jardon Deno 7-2 9 <t< td=""><td></td><td>No. Yards TD Long</td><td></td><td></td><td></td></t<>		No. Yards TD Long			
Josh Kirk 3 50 1 37 Tann. Lunceford 2 4 0 6 Rafeal Soriano 2 17 0 10 Tann. Lunceford 2 4 0 6 Punting No. Yds Avg Long In20 TB Punting No. Yds Avg Long In20 TB Punt Returns No. Yards TD Long Punt Returns No. Yards TD Long Avery Bachman 2 35 0 30 0 0 Punt Returns No. Yards TD Long Kick Returns No. Yards TD Long Kick Returns No. Yards TD Long Kick Returns No. Yards TD Long Kick Returns No. Yards TD Long Kick Returns No. Yards TD Long Kick Returns No. Yards TD Long <td></td> <td></td> <td></td> <td></td> <td></td>					
Kick Returns No. Yards TD Long Punting No. Yds Avg Long TB Punting No. Yds Avg Long TB Brayton Finch 1 27 27.0 0 0 TB Punting No. Yds Avg Long TB Brayton Finch 1 27 27.0 0 0 TB TD TD TB Punt Returns No. Yds Avg Long TA 1 170 42.5 56 1 0 0 0 TEAM TD Long TA TD Long No. Yards TD Long No.					
Brayton Finch 1 27 27.0 27 0 0 Jordon Deno Ted M 4 170 42.5 56 1 0 Punt Returns No. Yards TD Long Avery Bachman Punt Returns No. Yards TD Long Muthous Punt Returns No. Yards TD Long Soft Kirk 1 2 0 23 0 23 Max Fick 1 0 0 0 0 0 0 16 0	Rafael Soriano				
Brayton Finch 1 27 27.0 27 0 0 Jordon Deno Ted M 4 170 42.5 56 1 0 Punt Returns No. Yards TD Long Avery Bachman Punt Returns No. Yards TD Long Muthous Punt Returns No. Yards TD Long Soft Kirk 1 2 0 23 0 23 Max Fick 1 0 0 0 0 0 0 16 0	Punting	No. Yds Avg Long In20 TB	Punting	No. Yds Avg Long In20 T	R
Punt Returns No. Yards TD Long Avery Bachman 2 35 0 30 Dutch Claybachman 1 30 0 0 Kick Returns No. Yards TD Long Avery Bachman 1 23 0 23 Josh Kirk 1 21 0 23 Josh Kirk 1 21 0 21 Tackles UA-A Total Sacks TFL Jake Boykin 3-3 6 0.0 1.5 Luke Trudell 5-7 12 0.0 0.5 Zachary Jakes 3-1 4 0.0 3.5 Noah Jacobson 2-5 7 1.0 3.0 Tamir Beeler 2-2 4 0.0 1.0 Krei Ardeel Kickly, 4-25 149 1+0 1st 10/20 GAC - Tordan Kahlow 0 vd blocked punt return (Jacob Lamb kick), -27 7-0 21-0 1.0 Tamir Beeler 2-24 0.0 <	Brayton Finch			4 170 42.5 56 1	0
Avery Bachman 2 35 0 30 Nuch Claybaugh 1 1 0 0 Kick Returns No. Yards TD Long Avery Bachman 1 23 0 23 Josh Kirk 1 21 0 21 Reckles UA-A Total Sacks TFL Jake Boykin 3-3 6 0.0 1.5 Luke Trudell 5-7 12 0.0 0.5 Zachary Jakes 3-1 4 0.0 3.5 Noah Jacobson 2-2 9 1.0 2.0 0.5 Tamir Beeler 2-2 4 0.0 3.5 Noah Jacobson 2-5 7 1.0 3.0 Tamir Beeler 2-2 4 0.0 1.0 VH 1.0 3.0 Tamir Beeler 2-2 4 0.0 1.0 VH 1.1 0.0 1.0 Tist 10:20 GAC - Tordan Kaliwo V yd blocked punt retru			TEAM	3 9 3.0 9 0	0
Dutch Claybaugh 1 13 0 0 Kick Returns Avery Bachman No. Yards TD Long Kendrick Miller No. Yards TD Long Long Josh Kirk 1 23 0 23 Kick Returns No. Yards TD Long Josh Kirk 1 21 0 21 Max Fick 1 16 0 16 Jake Boykin 3-3 6 0.0 1.5 Juck on the secks TFL Luke Trudell 5-7 12 0.0 0.5 Acchary Jakes 3-1 4 0.0 3.5 Noah Jacobson 2-5 7 1.0 3.0 Tamir Beeler 2-2 4 0.0 1.0 Kyle Ketchmark 6-0 6 0.0 1.0 Tatil 10:20 GAC - Pardan Kahlow 0.yd blocked punt return (Jacob Lamb kick), 4-25 1:49 14 - 0 21 - 0 14 10:20 GAC - Nafael Soriano 2.yd run (Jacob Lamb kick), 9-76 1:19 21 - 0 21 - 0 21 - 0 21	Punt Returns		Punt Returns	No. Yards TD Long	
Operation 1 23 0 23 Kendrick Miller 1 16 0 16 Josh Kirk 1 21 0 21 Max Fick 1 0 0 0 Tackles UA-A Total Sacks TFL Max Fick 1 0 0 0 0 Tackles UA-A Total Sacks TFL Luke Trudell 5-7 12 0.0 0.5 Avery Bachman 1.4 0.0 3.5 Noah Jacobson 2-5 7 1.0 2.0 Zachary Jakes 3-1 4 0.0 3.5 Noah Jacobson 2-5 7 1.0 3.0 Tamir Beeler 2-2 4 0.0 3.5 Noah Jacobson 2-5 7 1.0 3.0 Tamir Beeler CAC Filme Soring Play 7 0 3.0 7 0 3.0 3.0 3.0 3.0 3.0 3.0 3.0	Dutch Claybaugh				
Operation 1 23 0 23 Kendrick Miller 1 16 0 16 Josh Kirk 1 21 0 21 Max Fick 1 0 0 0 Tackles UA-A Total Sacks TFL Max Fick 1 0 0 0 0 Tackles UA-A Total Sacks TFL Luke Trudell 5-7 12 0.0 0.5 Avery Bachman 1.4 0.0 3.5 Noah Jacobson 2-5 7 1.0 2.0 Zachary Jakes 3-1 4 0.0 3.5 Noah Jacobson 2-5 7 1.0 3.0 Tamir Beeler 2-2 4 0.0 3.5 Noah Jacobson 2-5 7 1.0 3.0 Tamir Beeler CAC Filme Soring Play 7 0 3.0 7 0 3.0 3.0 3.0 3.0 3.0 3.0 3.0	Kick Returns	No. Yards TD Long	Kick Returns	No. Yards TD Long	
Josh Kirk 1 21 0 21 Max Fick 1 0 0 0 Tackles UA-A Total Sacks TFL Tackles UA-A Total Sacks TFL Jake Boykin 3-3 6 0.0 1.5 Luke Trudell 5-7 12 0.0 0.5 Avery Bachman 1-4 5 0.0 0.5 Jordon Denol 7-2 9 1.0 3.0 Zachary Jakes 3-1 4 0.0 1.0 Kyle Ketchmark 6-0 6 0.0 1.0 Tamir Beeler 2-2 4 0.0 1.0 Kyle Ketchmark 6-0 6 0.0 1.0 Tamir Beeler GAC - Tordan Kahlow 0.yd blocked punt return (Jacob Lamb kick), 4-25 1:49 7 7 7 0.20 13t 10:20 GAC - Rafael Soriano 2 yd run (Jacob Lamb kick), 4-25 1:49 14 0 21 - 0 13d 30:20 GAC - Nathirk 3'yd yd yunt return (Jacob Lamb kick), 5-97 0:53					
Jake Boykin 3-3 6 0.0 1.5 Luke Trudell 5-7 1.2 0.0 0.5 Avery Bachman 1-4 5 0.0 0.5 Jordon Deno 7-2 9 1.0 2.0 Zachary Jakes 3-1 4 0.0 3.5 Noah Jacobson 2-5 7 1.0 3.0 Tamir Beeler 2-2 4 0.0 1.0 Kyle Ketchmark 6-0 6 0.0 1.0 Qtr <time< td=""> Scoring Play V=H 10:20 GAC - Nafael Soriano 2 yd run (Jacob Lamb kick), 4-25 1:49 7 0 01 31:53 GAC - Rafael Soriano 2 yd run (Jacob Lamb kick), 4-25 1:49 14 - 0 0 1.4 0 10:31:53 GAC - Nafael Soriano 2 yd run (Riley Bakken kick), 9-76 4:19 21 - 0 00:26 CAC - Nafael Soriano 2 yd run (Jacob Lamb kick), 5-97 0:53 28 - 7 00:26 GAC - Nafael Soriano 2 yd run (Jacob Lamb kick), 4-12 1:42 35 - 7 28 - 7 3rd 11:59 GAC - Rafael Soriano 2 yd run (Jacob Lamb kick), 4-12 1:42 35 - 7 3rd</time<>	Josh Kirk	1 21 0 21	Max Fick	1 0 0 0	
Avery Bachman 1-4 5 0.0 0.5 Jordon Deno 7-2 9 1.0 2.0 Zachary Jakes 3-1 4 0.0 3.5 Noah Jacobson 2-5 7 1.0 3.0 Tamir Beeler 2-2 4 0.0 1.0 Kyle Ketchmark 6-0 6 0.0 1.0 Image: Social participation GAC - Iordan Kahlow 0 yd blocked punt return (Jacob Lamb kick), 4-25 1:49 VH 14 0 11 10:20 GAC - Nordan Kahlow 0 yd blocked punt return (Jacob Lamb kick), 4-25 1:49 14 0 12 13:3 GAC - Rifeel Soriano 2 yd run (Jacob Lamb kick), 4-25 1:49 14 0 10 13:53 GAC - Rifeel Soriano 2 yd run (Riley Bakken kick), 9-76 1:19 21 - 0 00:26 10 13:53 GAC - Rifeel Soriano 2 yd run (Jacob Lamb kick), 4-12 1:42 28 - 7 28 - 7 3rd 11:59 GAC - Rafael Soriano 2 yd run (Jacob Lamb kick), 4-12 1:42 35 - 7 28 - 7 3rd 11:59 GAC - Rafael Soriano 2 yd run (Jacob Lamb kick), 4-12 1:42 35 - 7 36 -	Tackles		Tackles		
Zachary Jakes 3-1 4 0.0 3.5 Noah Jacobson 2-5 7 1.0 3.0 Tamir Beeler 2-2 4 0.0 1.0 Kyle Ketchmark 6-0 6 0.0 1.0 Otr Time Scoring Play Kyle Ketchmark 6-0 6 0.0 1.0 Otr Time Scoring Play V=H 10:20 GAC - Nafael Soriano 2 yd run (Jacob Lamb kick), 4-25 1:49 7 0 01 13:53 GAC - Rafael Soriano 2 yd run (Jacob Lamb kick), 4-25 1:49 14 - 0 0 21 - 0 09:30 HU - Justice Spriggs 12 yd run (Riley Bakken kick), 9-76 4:19 21 - 7 00:26 GAC - Nafael Soriano 2 yd run (Jacob Lamb kick), 4-25 1:49 21 - 7 00:26 GAC - Nafael Soriano 2 yd run (Jacob Lamb kick), 4-10 1:42 38 - 7 7 37 11:59 GAC - Rafael Soriano 2 yd run (Jacob Lamb kick), 4-12 1:42 35 - 7 36 - 7 36 - 7 36 - 7 36 - 7 35 - 7 36 - 7 36 - 7 36 - 7 36 - 7 36 - 7 36 - 7 36 - 7 36 - 7 36 - 7 36 - 7 36 - 7 36 - 7<	Jake Boykin				
Tamir Beeler 2-2 4 0.0 1.0 Kyle Ketchmark 6-0 6 0.0 1.0 Qtr Time Scoring Play VH 1st 10:0 GAC - 1ordan Kahlow 0 vd blocked punt return (Jacob Lamb kick), 4-25 1:49 7 - 0 7 - 0 10:1 3.6C - Rafael Soriano 2 vd run (Jacob Lamb kick), 4-25 1:49 14 - 0 21 - 0 21 - 0 10:3 GAC - Stroker Panning SB vd punt return (Jacob Lamb kick), 9-76 4:19 21 - 0 21 - 0 09:30 HU - Justice Spriggs 12 vd run (Riley Bakken kick), 9-76 4:19 28 - 7 28 - 7 3rd GAC - Rafael Soriano 2 vd run (Jacob Lamb kick), 4-12 1:42 38 - 7 28 - 7 3rd GAC - Rafael Soriano 2 vd run (Jacob Lamb kick), 4-12 1:42 32 - 7 36 - 7 08:32 GAC - Nardiel Peal vd man bick), 4-12 1:42 32 - 7 36 - 7					
Otr Time Scoring Play V-H 1st 10:20 GAC - Jordan Kahlow 0 yd blocked punt return (Jacob Lamb kick) 7 - 0 07:48 GAC - Rafael Soriano 2 yd run (Jacob Lamb kick), 4-25 1:49 14 - 0 2nd 13:53 GAC - Brice Panning 58 yd punt return (Jacob Lamb kick), 4-25 1:49 21 - 0 09:30 HU - Justice Spriggs 12 yd run (Riley Bakken kick), 9-74:19 21 - 7 00:26 GAC - Isoh Kirk 37 yd pass from Michael Veidman (Jacob Lamb kick), 5-97 0:53 28 - 7 3rd 11:59 GAC - Rafeel Soriano 2 yd run (Jacob Lamb kick), 4-12 1:42 35 - 7 08:32 GAC - Varid Peel 3 yd run (Jacob Lamb kick), 4-12 1:42 34 - 7	Zachary Jakes Tamir Beeler				
1st 10:20 GAC - Jordan Kahlow 0 vd blocked punt return (Jacob Lamb kick). 7 - 0 07:48 GAC - Rafeel Soriano 2 vd run (Jacob Lamb kick). 7-0 2nd 13:53 GAC - Bride Soriano 2 vd run (Jacob Lamb kick). 21-0 09:30 HU - Justice Spriggs 12 vd run (Riley Bakken kick). 9:76 4:19 21-7 00:26 GAC - Roth Kirk 37 vd pass from Michael Veldman (Jacob Lamb kick). 5-97 0:53 28 - 7 3rd GAC - Rotai Peal Soriano 2 vd run (Jacob Lamb kick). 4-12 1:42 35 - 7 08:32 GAC - Nariel Peal Y drun (Jacob Lamb kick). 4-12 1:42 35 - 7			,		
07:48 GAC - Rafeel Soriano 2 yd run (Jacob Lamb kick), 4-25 1:49 14 - 0 13:53 GAC - Brice Panning S8 yd puth return (Jacob Lamb kick) 21 - 0 09:30 HU - Justice Spriggs 12 yd run (Riley Bakken kick), 9-76 4:19 21 - 0 00:26 GAC - Rohs Kirk 37 yd pass from Michael Veldman (Jacob Lamb kick), 5-97 0:53 28 - 7 3rd 11:59 GAC - Rafeel Soriano 2 yd run (Jacob Lamb kick), 4-12 1:42 35 - 7 08:32 GAC - Rafeel Soriano 2 yd run (Jacob Lamb kick), 4-12 1:42 35 - 7	Qtr Time		return (lacob Lamb		
2nd 13:53 GAC - Brice Panning 58 'vd pun' return (Jacob Lámb kick) 21 - 0 09:30 HU - Justice Spriggs 12 vd run (Riley Bakken kick), 9-76 4:19 21 - 7 00:26 GAC - Josh Kirk 37 vd pass from Michael Veldman (Jacob Lamb kick), 5-97 0:53 28 - 7 3rd 11:59 GAC - Rafeel Soriano 2 vd run (Jacob Lamb kick), 4-12 1:42 35 - 7 08:32 GAC - David Peel 3 vd run (Jacob Lamb kick), 4-02 1:01 42 - 7					
09:30 HU - Justice Spriggs 12 yd run (Riley Bakken kick), 9-76 4:19 21 - 7 00:26 GAC - Iobs Kirk 37 yd puss from Michael Veldman (Jacob Lamb kick), 5-97 0:53 28 - 7 3rd 11:59 GAC - Rafeel Soriano 2 yd run (Jacob Lamb kick), 4-12 1:42 35 - 7 08:32 GAC - Pariel Positive Peel 3 yd run (Jacob Lamb kick), 4-02 2:01 42 - 7					
3rd 11:59 GAC - Rafael Soriano 2 yd run (Jacob Lamb kick), 4-12 1:42 35 - 7 08:32 GAC - David Peal 3 yd run (Jacob Lamb kick), 4-60 2:01 42 - 7	09:30	HU - Justice Spriggs 12 yd run (Riley Ba	akken kick), 9-76 4:	19 21 - 7	
08:32 GAC - David Peal 3 yd run (Jacob Lamb kick), 4-60 2:01 42 - 7				amb kick), 5-97 0:53 28 - 7	
	4th 15:38	no - sordon Deno 41 ya interception re	turri (Kiley Dakken k	ack) 42 - 14	