



1-2, 0-1 MIAC

2-0, 0-0 MIAC

SEPTEMBER 22, 2018

Royal Stadium | Arden Hills, Minn. | 1 p.m. Watch Live: https://portal.stretchinternet.com/bethel/ Live Stats: https://portal.stretchinternet.com/bethel/ Radio: AM 860 KNUJ - New Ulm, Minn. (Tom Wheeler play-by-play)

Head Coach				Head Coach	Saint Peter, Minn.
Peter Haugen (Bethel '91) Career Record: 43-50 (10th year)			-	Steve Johnson (Bethel '79) Career Record: 209-98-1 (30th year)	SEPTEMBER 22 Bethel University
STAT LEADERS	<u>22.7</u> <u>29.7</u>	Scoring Off. Scoring Def.	<u>36.5</u> 28.0	STAT LEADERS	Arden Hills, Minn.
RUSHING #44 Brayton Finch 40-149 1 TD, 3.7 ypc, 49.7 ypg	85.0 198.0 240.0	Rushing Off. Rushing Def. Passing Off.	225.0 80.0 184.0	RUSHING #25 Sam Gibas 47-272 5 TD, 5.8 ypc, 136.0 ypg	OCTOBER 6 ноте Concordia College Saint Peter, Minn.
PASSING #4 Michael Veldman 59-110-713 7 TD/3 INT, 237.7 ypg	<u>157.7</u> <u>325.0</u> <u>355.7</u>	Passing Def. Total Off. Total Def.	272.0 409.0 352.0	PASSING #9 Jaran Roste 19-25-270 3 TD/1 INT, 135.0 ypg	OCTOBER 13 Hamline Universit
RECEIVING #5 Brice Panning 15-313 0 TD, 20.9 ypr, 104.3 ypg	<u>4-4</u> <u>14-130</u>	Fumbles-Lost Penalties-Yards	<u>7-2</u> 15-191	RECEIVING #3 Joel Koenecke 8-135 1 TD, 16.8 ypr, 67.5 ypg	Saint Paul, Minn. OCTOBER 20
TACKLES #27 Matt Berkner 33 tackles 1.0 TFL	26:08 49% 50%	Time of Possessior 3rd Down Conv. 4th Down Conv.	46.7%	TACKLES #7 Dawson Brown 26 tackles 2 INT, 1.5 TFL	Augsburg Univers Saint Peter, Minn.
					OCTOBER 27

THE SERIES: Saturday's game marks the 41st all-time meeting between the Gustavus and Bethel football programs. The Royals lead the series 23-17 and have won the past nine meetings. In last season's matchup at Hollingsworth Field, Bethel scored the first touchdown and never trailed en route to a 24-3 victory.

GUSTIES IN 102nd SEASON: The Gustavus football team continues its 102nd season Saturday at Royal Stadium. Over the previous 101 seasons, the Gusties have compiled an overall record of 496-356-21, including a record of 232-131-8 in Saint Peter. With 22 Minnesota Intercollegiate Athletic Conference (MIAC) championships, Gustavus has claimed the second-most league titles in the 99-year history of the conference. Only Saint John's (32) has claimed more MIAC championships.

LAST WEEK: In the first home night game since 1988, the Gustavus football team dropped a 45-13 decision to No. 9 Saint John's last Saturday night at Saint Peter High School's Floyd B. Johnson Memorial Field. The Gusties dropped to 1-2 overall and 0-1 in the MIAC, while the Johnnies moved to 2-0 overall and 1-0 in the league. The game was moved back to 7 p.m. from 1 p.m. due to afternoon heat and humidity levels that would have warranted significant delays. The Johnnies carried a 24-13 lead into halftime and outscored the home team 21-0 in the second half. Saint John's outgained the Black and Gold 409-313. Gustavus did well on third down, converting on 10-of-18 opportunities. Michael Veldman (Sr., Becker, Minn.) completed 19-of-34 passes for 255 yards, two touchdowns, and an interception. Josh Kirk (Jr., Garvin, Minn.) hauled in a game-high eight receptions for 63 yards and a score, while Brice Panning (Jr., Hamburg, Minn.) made four catches for 140 yards. David Peal (Fy., Worcester, Mass.) led a pedestrian rushing attack with six carries for 20 yards. For the third consecutive game, Matt Berkner (Sr., Sleepy Eye, Minn.) led the defense with 10 tackles.











2018 Football Game Notes Contact: CJ Siewert, Sports Information Director siewert@gustavus.edu | (507) 933-7647

2018 SCHEDULE

SEPTEMBER 1 Martin Luther College New Ulm, Minn. | W 32-20



SEPTEMBER 8 Wisconsin-Stout Saint Peter, Minn. | L 23-24 OT

SEPTEMBER 15 Saint John's University . | L 13-45

ı. | 1 p.m.

necoming/Hall of Fame ae . | 1 p.m.

ty |1 p.m.

rsity . | 1 p.m.

Carleton College Northfield, Minn. | 1 p.m.

NOVEMBER 3 Senior Day University of St. Thomas Saint Peter, Minn. | 1:10 p.m.

NOVEMBER 10 St. Olaf College Northfield, Minn. | 1 p.m.



QUICK FACTS

GUSTAVUS ADOLPHUS COLLEGE 1862

Founded: Location: Address:

Enrollment: Nickname: School Colors: Home Field: Surface:

Conference:

President: Athletic Director: AD Office Phone: Sports Information Director: SID Office Phone: Website:

800 West College Ave. Saint Peter, MN 56082 2,200 Golden Gusties Black and Gold Hollingsworth Field SPINTURF Ultrablade **DFE 42** Minnesota Intercollegiate Athletic (MIAC) Rebecca M. Bergman Tom Brown (507) 933-7005

Saint Peter, Minnesota

CJ Siewert (507) 933-7647 gustavus.edu/athletics/fb

GUSTAVUS ADOLPHUS COLLEGE 2-DEEP (SEPT. 22 @ BETHEL)

DEFENSE

OFFENSE

0	Quarterback				1JL	Left Tackle								
4	Michael Veldman	Sr.	6-4	210	Becker, Minn./Becker	54	Sam Jones	So.	6-3	298	Jacksonville, Fla./Trinity Christian Acad.			
18	Carter Kopet	Fy.	6-2	195	Cleveland, Minn./Cleveland	57	Nicholas Jacques	Jr.	6-1	243	Orono, Minn./Orono			
10	curter hoper	• •	02	155	cievelana, rinni, cievelana	51	Menolas sacques	51.	01	215				
Left	Tackle					Nos	e Tackle							
72	Tommy Bigaouette	So.	6-1	253	North Mankato, Minn./West	93	Zeke Erickson	Jr.	6-1	273	Clarks Grove, Minn./NRHEG			
60	Mitchell Borchardt	Fy.	6-4	334	Le Sueur, Minn./LSH	22	John Krohn	Sr.	6-0	242	Richfield, Minn./Richfield			
	Guard						it End							
74	Blake Sikes	Jr.	5-10		Valrico, Fla./Newsome	33	Tanner Sparrow	Sr.	6-3	235	Edina, Minn./Edina			
76	Ben Gilman	Jr.	6-4	304	Lake Crystal, Minn./LCWM	16	Zachary Jakes	Fy.	6-0	252	North Mankato, Minn./West			
Cen	tor					Outo	side Linebacker							
71	Tommy Jech	Sr.	6-0	269	Chatfield, Minn./Chatfield	3	Ben Rengel	Sr.	6-3	220	Sartell, Minn./Sartell			
66	Logan Holley	S0.	5-9	253	Fort Worth, Texas/Southwest Christian	26	Landon Rauen	Fy.	5-11	203	Zumbrota, Minn./Zumbrota-Mazeppa			
00	Logari Honey	50.	55	255	Fort worth, fexus/southwest emistion	20	Landon Raden	iy.	511	205				
Rig	ht Guard					Mid	dle Linebacker							
66	Logan Holley	So.	5-9	253	Fort Worth, Texas/Southwest Christian	14	Jake Boykin	Jr.	5-11	211	Las Cruces, N.M./Centennial			
59	Davis Delaram	Jr.	6-1	305	Apple Valley, Minn./St. Thomas Acad.	7	Kolt Gorg	Jr.	5-10	201	Blue Earth, Minn./Blue Earth			
-	ht Tackle						dle Linebacker							
70	Gunnar Johnson	S0.	6-1	258	St. Cloud, Minn./St. Cloud Tech	27	Matt Berkner	Sr.	6-0	225	Sleepy Eye, Minn./Sleepy Eye			
62	Jordan Grovum	Jr.	6-2	284	Cottage Grove, Minn./Cretin-Derham	52	Jack Sorenson	Sr.	5-10	212	West St. Paul, Minn./St. Thomas Acad.			
Wid	le Receiver 1					Outo	side Linebacker							
5	Brice Panning	Jr.	6-3	190	Hamburg, Minn./Central	32	Avery Bachman	Jr.	5-10	200	St. Peter, Minn./St. Peter			
19	Charles Wachtler	So.	6-0	170	White Bear Lake, Minn./White Bear Lake	47	Tamir Beeler	S0.	5-11	176	Roseville, Minn./Roseville Area			
									5.11					
Wid	le Receiver 2					Corr	erback							
81	Josh Kirk	Jr.	6-2	211	Garvin, Minn./Tracy Area	2	Jordan Kahlow	Sr.	6-0	195	Le Sueur, Minn./LSH			
17	Todd Johnson Jr.	So.	5-11	157	Minneapolis, Minn./Patrick Henry	46	Graham Nistler	Fy.	5-11	175	St. Cloud, Minn./St. Cloud Tech			
	le Receiver 3	6	<i>с</i> 7	201	7		ng Safety	6	<i>с</i> 0	101	Delever Misse /Delever			
84	Ellis Hirman	Sr.	6-3 6-0	201 178	Zumbrota, Minn./Zumbrota-Mazeppa	25 40	Brady Miller Jake Krull	Sr. Jr.	6-0 6-1	191 186	Delano, Minn./Delano			
1	Cameron Witt	Fy.	0-0	1/8	Champlin, Minn./Champlin Park	40	Jake Kiuli	٦I.	0-1	100	Plymouth, Minn./Wayzata			
Run	ning Back					Free	Safety							
44	Brayton Finch	Jr.	6-2	220	Mount Morris, III./Oregon	23	Dutch Claybaugh	Sr.	5-8	167	Kaneohe, Hawaii/Damien Memorial			
2	David Peal	Fy.	5-8	182	Worcester, Mass./Holy Name Central Catholic	36	Austin Fest	So.	5-10		West Des Moines, Iowa/Valley			
-		.,.			····· , ····· , ····· · ··· · · · · · ·						,			
Tigl	nt End					Corr	erback							
98	Michael Hensch	Sr.	6-1	260	North Branch, Minn./North Branch	1	Kaleb Scott	So.	5-11	165	Gardena, Calif./Verbum Dei			
96	Ethan Sindelir	Fy.	6-3	225	Wells, Minn./Maple River	24	Matthew Montplaisir	Jr.	5-11	179	Buffalo, Minn./Buffalo			

SPECIAL TEAMS

		SPE		\L	IEAMS
Kick	Return				
81	Josh Kirk	Jr.	6-2	211	Garvin, Minn./Tracy Area
32	Avery Bachman	Jr.	5-10	200	St. Peter, Minn./St. Peter
Punt	Return				
32	Avery Bachman	Jr.	5-10	200	St. Peter, Minn./St. Peter
23	Dutch Claybaugh	Sr.	5-8	167	Kaneohe, Hawaii/Damien Memorial
Kicke	er/Punter				
44	Brayton Finch	Jr.	6-2	220	Mount Morris, III./Oregon
Snap	per				
28	August Raarup	Jr.	6-0	190	Eagan, Minn./St. Thomas Acad.
Hold	er				
23	Dutch Claybaugh	Sr.	5-8	167	Kaneohe, Hawaii/Damien Memorial

BETHEL 2-DEEP

POS.	#	PLAYER	YEAR	HEIGHT	WEIGHT
QB	7	JARAN ROSTE	FR	6-3	230
	2	JAKE MARSH	JR	6-1	208
RB	25	SAM GIBAS	S0	5-10	168
	40	BRYCE KUNKLE	FR	5-11	195
RB	29	GIDEON ERHABOR	SO	5-9	203
	28	SID BOROS	FR	6-0	172
WR	6	DREW LARSEN	JR	6-0	175
	14	JOHN CARLSON	JR	6-2	198
WR	3	JOEL KOENECKE	JR	6-1	188
	81	ANDREW COLE	SO	6-6	209
	15	JON PYTLAK	JR	6-2	195
TE	82	MATHIAS DURIE	JR	6-5	231
	83	GRANT FRIEDLEIN	JR	6-3	222
T	59	ALEX EDWARDS	SR	6-2	285
	73	TRAVIS SINCLAIR	FR	6-4	285
G	51	DANNY MUNOZ	JR	6-0	248
	70	JAKE WYNIA	SR	6-4	315
C	66	NOLAN RICHARDSON	SR	6-1	289
	69	BRAXTON FILLEBROWN	SO	6-0	281
G	56	TOM DELICH	SR	6-2	270
	79	BRAEDEN PETERSON	JR	6-3	301
Т	55	JACK FIEDLER	SO	6-3	281
	65	JONATHAN ANDERSON	SO	6-5	263

BETHEL OFFENSE

BETHEL DEFENSE

POS.	#	PLAYER	YEAR	HEIGHT	WEIGHT
DE	44	JOHN SFIRE	FR	6-3	230
	42	MICHAEL JUDD	FR	6-2	224
NG	45	LEVI DUININCK	JR	5-10	202
	9 7	LOGAN PANTILLA	SO	6-1	295
DT	49	CAM MONSON	SR	6-4	253
	50	ELIJAH BERVIK	JR	6-4	249
DE	31	KYLE KILGORE	SR	6-4	245
	60	JACOB BURGOON	SO	6-0	224
ILB	20	DREW RAGSDALE	SR	6-1	230
	16	COLLIN CURTIS	FR	6-0	208
ILB	34	KYLE PEACH	JR	6-0	208
	22	MIKE DELICH	FR	6-0	220
WS	8	BRENDAN WHALEN	SR	6-1	198
	41	ZACH SPADY	SO	5-11	175
CB	23	TAVIAN SWANSON	SO	5-10	181
	36	ANTHONY HOCKETT	JR	5-9	187
SS	7	DAWSON BROWN	SR	6-3	217
	4	MATT FELDICK	FR	5-10	193
FS	24	CALE FERRIN	JR	6-3	216
	18	JACOB HALL	SO	6-1	203
CB	5	RILEY MCCANN	JR	5-10	179
	13	JASON PAFKO	SR	6-3	205

BETHEL SPECIALISTS

POS.	#	PLAYER	YEAR	HEIGHT	WEIGHT
P	27	BLAKE HOTTLE	JR	6-2	175
	7	JARAN ROSTE	FR	6-3	230
K	27	BLAKE HOTTLE	JR	6-2	175
	7	JARAN ROSTE	FR	6-3	230
LS	58	CALEB RICHARDSON	FR	5-10	221
	14	COLIN BEIL	SO	6-0	187
H	14	JOHN CARLSON	JR	6-2	198
	2	TREY ANDERSON	SR	6-2	202
PR	23	TAVIAN SWANSON	S0	5-10	181
	17	NIC JONES	FR	5-7	187
KR	3	JOEL KOENECKE	JR	6-1	188
	23	TAVIAN SWANSON	SO	5-10	181

GAME NOTES

SCOUTING THE GUSTIES

Gustavus enters Saturday's game 1-2 overall and 0-1 in the Minnesota Intercollegiate Athletic Conference after losing 45-13 to Saint John's last Saturday under the lights of Saint Peter High School's Floyd B. Johnson Memorial Field.

A 15-yard throw-back pass from Michael Veldman (Sr., Becker, Minn.) to Brayton Finch (Jr., Mount Morris, III.) midway through the second quarter brought the Gustie deficit to 17-13, but the Johnnies were able to add another touchdown with 2:24 remaining in the half and held the home team scoreless the rest of the way. A 92-yard blocked field goal return for a touchdown put the game out of reach early in the fourth.

After three games this season, Gustavus leads the league on third down having converted on 22-of-45 chances. The Gusties also lead the conference with 15 kick returns for 301 yards for an average of 20.1 yards. Their 293 total tackles are most in the MIAC as well.

Behind center, Veldman has completed 59-of-110 passes for 713 yards, all marks that rank second in the MIAC. Veldman also has thrown for seven touchdowns and three interceptions. The passing game averages 240 yards per game, led on the receiving end by Brice Panning (Jr., Hamburg, Minn.) with 15 catches for 313 yards. Panning ranks second in the MIAC in total receiving yards, yards per game (104.3), and yards per catch (20.9). The rushing attack is paced by Finch with 40 carries for 149 yards and a touchdown. Matt Berkner (Sr., Sleepy Eye, Minn.) leads the defense with 33 tackles.

SCOUTING THE ROYALS

After enjoying its bye last week, Bethel enters its conference opening matchup 2-0. The Royals started the season with a 41-29 victory at Simpson followed by a 32-27 win over UW-River Falls on Sept. 8. Against the Falcons, Bethel outgained the opposition 468-324 with a balanced offensive attack (253 passing, 215 rushing). The Royals were able to control the clock, holding possession for 37:59. A 20-point first quarter gave the Royals a cushion and they were able to hold off a fourth quarter comeback.

Through two games, Bethel has been efficient in the red zone, scoring nine times in 10 opportunities, which is the best percentage in the MIAC. The Royals also lead the conference in time of possession, averaging 36:52 per game. Their offense averages 36.5 points and 409.0 yards per game, both marks that rank third in the league.

The ground game is led by Sam Gibas, who has 272 yards and five touchdowns on 47 carries. His 136.0 yards per game leads the conference. Jaren Roste has led a two-quarterback system, completing 19-of-25 passes for 270 yards, three touchdowns, and one interception. Jake Marsh has also spent time under center, going 9-for-20 for 98 yards, a touchdown, and two interceptions. Joel Koenecke is the leading receiver with eight catches for 135 yards and a touchdown. On defense, Dawson Brown lead the MIAC with 13.0 tackles per game. He also has two interceptions and 1.5 tackles for loss.

FOLLOW THE GUSTIES ON KNUJ

KNUJ AM 860 out of New Ulm, Minn. once again broadcasts all 10 Gustavus regular season games this year. The voice of the Golden Gusties, Tom Wheeler, handles the play-by-play duties for the 13th consecutive season. Wheeler is once again joined by 1984 Gustavus graduate and former Gustie football player Ken Ericson on the live call of this year's games.

Fans can listen to the KNUJ broadcasts on the Internet through the Gustavus Athletics website. Gustavus provides a high definition video stream of all home games for viewing on your computer, tablet, or smart phone through GameCentral by Stretch Internet. GameCentral is available at portal.stretchinternet.com/gac.

GUSTIES AROUND THE GLOBE

The 2018 Gustavus football team features a total of 100 players from 13 different states and, for the seventh-straight year, countries outside of the United States.

Of those 100 players, 73 claim Minnesota as their native state. Five players call Florida home, four from California, three from Texas, two from Hawaii, two from New Mexico, two from Iowa, and one player each from Massachusetts, Louisiana, Illinois, Wisconsin, Colorado, and Alaska represent the Stars and Stripes. For the first time in Head Coach Peter Haugen's tenure, three countries outside the United States are represented in Mexico, Germany, and Ghana.

HAUGEN FACES ALMA MATER

Gustavus Head Coach Peter Haugen, a 1991 graduate of Bethel College, is facing his alma mater today for the 10th time in his coaching career at Gustavus. Not only is Haugen facing his former team, but he is also facing his former coach in Steve Johnson. Haugen played tight end for the Royals from 1987-90 and was on Johnson's first team in 1989 when the Royals went 2-6-1.

SATURDAY NIGHT LIGHTS

For the first time since Sept. 10, 1988, Gustavus hosted a home night game last Saturday against Saint John's at Saint Peter High School's Floyd B. Johnson Memorial Field. Gustavus and Saint Peter High School also rekindled a field-sharing use that dates back 89 years. Gustavus had the first lighted football field in Minnesota (and perhaps the Midwest) and played the first night game in 1929. That same year, Saint Peter High School used the field and gained the honor of playing the first night high school game in Minnesota.

MAGIC No. 24

Dating back to the 2015 season, Gustavus is 11-1 when scoring at least 24 points. Under Head Coach Peter Haugen, the Gusties are 38-10 when putting up 24 points dating back to his first season in 2009.

BIG PLAY PANNING

Brice Panning has proven himself to be the big-play target this season with four catches of over 40 yards. Last week against Saint John's, Panning hauled in a 50-yard catch on third down and later in the game he was on the receiving end of a 45-yard broken play, again on third down.



Scout Offensive Player of the Week #49 Jakob Costley Fy., South Lake Tahoe, Calif.



Scout Defensive Player of the Week #35 Ryan Zamzow So., Windom, Minn.



Offensive Player of the Week #5 Brice Panning Jr., Hamburg, Minn.



Defensive Player of the Week #16 Zach Jakes Fy., North Mankato, Minn.

2018 GUSTAVUS COMBINED STATS

The Automated ScoreBook Gustavus Adolphus Combined Team Statistics (as of Sep 21, 2018) All games

Date Oppon Sep 1, 2018 at Marti Sep 08, 2018 STOUT * Sep 15, 2018 #9 SAII	in Luther W 32-20 L 23-24	Att. 1200 1873 1947	Record: All games Conference Non-Conference	Overall 1-2 0-1 1-1	Home 0-2 0-1 0-1	Away 1-0 0-0 1-0	Neutral 0-0 0-0 0-0
Rushing g Brayton Finch David Peal Josh Kirk Michael Veldman Rafael Soriano Nathan Schroepfer Max Kahn Brett Hufendick Total Opponents	$\begin{array}{c ccccccccccccccccccccccccccccccccccc$	49.7 21.7 5.0 4.3 2.0 2.0 2.0 2.0 5 2.0 8 5.0 2.0 8 5.0	Team Statistics FIRST DOWNS Rushing Passing Penalty RUSHING YARDAGE Rushing Attempts Average Per Rush Average Per Game TDs Rushing PASSING YARDAGE Comp-Att-Int		8	AC 55 16 32 7 255 83 3.1 5.0 3 720 1.3	OPP 65 40 18 7 594 150 4.0 198.0 6 473 38-76-1
Passing g Michael Veldman Brett Hufendick Total Opponents	pp effic comp-att-int pct yds td 3 123.63 59-110-3 53.6 713 7 1 158.80 1-1-0 100.0 7 0 3 123.95 60-111-3 54.1 720 7 3 121.36 38-76-1 50.0 473 5	lg avg/g 50 237.7 7 7.0 50 240.0 43 157.7	Average Per Pass Average Per Catch Average Per Game TDs Passing TOTAL OFFENSE Average Per Play		1 24 9	6.5 2.0 0.0 7 975 5.0	6.2 12.4 157.7 5 1067 4.7
Receiving g Brice Panning Brayton Finch Josh Kirk Ellis Hirman Ethan Sindelir Todd Johnson Charles Wachtler Rafael Soriano Michael Hensch Nathan Schroepfer	p no. yds avg td lg avg/g 3 15 313 20.9 0 50 104.3 3 13 109 8.4 4 20 36.3 3 11 88 8.0 1 19 29.3 3 6 106 17.7 1 26 35.3 3 5 30 6.0 0 8 10.0 3 4 30 7.5 0 18 10.0 3 2 15 7.5 0 14 5.0 3 1 12 12.0 0 12 4.0 3 1 9 9.0 9 3.0 3.0 3.1 3 1 6 6.0 0 6 2.0		Average Per Game KICK RETURNS: #-Y PUNT RETURNS: #-Y INT RETURNS: #-Yar FUMBLES-LOST PENALTIES-Yards PUNTS-AVG TIME OF POSSESSI 3RD-DOWN Conversi 4TH-DOWN Conversi	/ards ds DN/Game ons	32 15- 2 14- 14-3 26 22	5.0 301 -18 1-0 4-4 130	11-182 2-11 3-5 10-1 16-131 14-30.4 33:52 25/54 7/11
Hunter O'Bert Total Opponents	3 1 2 0 0 0 2.0 2 1 2 2.0 1 2 1.0 3 60 720 12.0 7 50 240.0 3 38 473 12.4 5 43 157.7		Interceptions Jordan Kahlow	1	yds avg to 0 0.0 0	Ō	50. hll
Field Goals Sawyer Johnson Brayton Finch	1-1 100.0 0-0 0-0 1-1 0-0 (0-99 lg blk D-0 32 0 D-0 0 1	Punting Brayton Finch Punt Returns Avery Bachman	no. yds 14 473 no. 1		035	50+ blk 0 0
Scoring Brayton Finch Sawyer Johnson Josh Kirk David Peal Michael Veldman Hunter O'Bert Ellis Hirman Total Opponents	$\begin{array}{cccccccccccccccccccccccccccccccccccc$	saf pts - 31 - 7 - 6 - 6 - 6 - 6 - 6 - 68 - 89	Kick Returns Josh Kirk Ellis Hirman Avery Bachman Dutch Claybaugh Noah Decker Total Opponents	1 2 2 no. 4 3 3 1 15	yds avg td 111 5.5 0 yds avg td 111 5.5 0 77 19.2 0 74 24.7 0 39 13.0 0 0 0.0 0 301 20.1 0 182 16.5 0	2 13 14 35 24 34 19 0 35	
Score by Quarters Gustavus Adolphus Opponents	<u>1st 2nd 3rd 4th OT Total</u> 12 29 21 0 6 68 23 21 10 28 7 89		All PurposegBrice Panning3Brayton Finch3Josh Kirk3Ellis Hirman3Avery Bachman3Total3Opponents3	0 3 ⁻ 149 10 15 8 0 10 255 72	cv pr ki 13 0 0 09 0 0 08 0 111 06 0 77 0 13 74 20 18 301 73 11 182	0 3 0 2 0 2 0 1 0 1 0 12	tal avg/g 13 104.3 58 86.0 14 71.3 83 61.0 87 29.0 94 431.3 65 421.7
			Total Offense Michael Veldman Brayton Finch David Peal Josh Kirk Brett Hufendick Total Opponents	3 4 3 5 1 3 19	25 13 40 149 15 65 4 15 4 2 94 255		avg/g 242.0 49.7 21.7 5.0 9.0 325.0 355.7
##Defensive Leaders27Matt Berkner14Jake Boykin3Ben Rengel32Avery Bachman32Jordan Kahlow	Tackles gp ua a tot 3 6 27 33 3 4 19 23 3 5 14 19 3 4 14 18 3 0 7 16	tfl/yds no 1.0-2 2.0-3	Sacks Pass defen p-yds int-yds bru 0.5-2 0.24 1.0		Fumbles rcv-yds 1-0	blk ff kic 1	

2018 BETHEL COMBINED STATS

Date Sep 01, 2018 Sep 08, 2018	Opponen at Simpso UW-RIVE	n	S		N N	4	core 1-29 2-27		At 82 312	1
Rushing Sam Gibas Gideon Erhabor Jaran Roste	gp 2 2	att 47 31 19	gain 277 117 59	loss 5 9 15	net 272 108 44	avg 5.8 3.5 2.3		Ig 38 15 12	avg 136 54 22	.0 .0
Bryce Kunkle Jake Marsh Total Opponents	2 2 2 2 2	3 10 112 66	26 15 494 202	13 1 11 44 42	25 4 450 160	2.3 8.3 0.4 4.0 2.4	0 0 6 3	25 6 38 13	12	.5 .0 .0
Passing Jaran Roste	gp 2	effic 198.32	com	p -att-in 9-25-1	t p 76	oct	yds 270	td 3	lg 33	avg/g 135.0
Jake Marsh	2	82.66	9	-20-2	45	.0	98	1	19	49.0
Total Opponents	2	146.92 123.94		3-45-3)-76-4	62 52		368 544	4 5	33 40	184.0 272.0
Receiving	gp	no.	yds	avg	td	lg	avg			
Joel Koenecke Drew Larsen	2	8 7	135 96	16.9 13.7	1 2	27 23	67. 48.			
Gideon Erhabor	2 2 2 2 1	4	23	5.8	ō	21	11	.5		
Sam Gibas Mathias Durie	2	3 3	49 44	16.3 14.7	0	33 16	24 22			
John Carlson	2	3 2	44 16	8.0	0 0	10	16			
Mike Delich	2	1	5	5.0	1	5	2			
Total Opponents	2 2 2	28 40	368 544	13.1 13.6	4 5	33 40	184. 272.			
Field Goals	fç	g po	:t. 01-	19 20-	29 3	0-39	40-49	50-	-99	lg blk
. .					PAT					
Scoring Sam Gibas	to 5		K	ick r -	ush -	rcv	pass -	dxp -	sat	pts 30
Drew Larsen	2	2 -		-	-	-	-	-	-	12
Dawson Brown Joel Koenecke	1			-	-	-	-		-	6 6
Gideon Erhabor	1	-		-	-	-	-	-	-	6
Mike Delich	1			-	-	-	-	-	-	6
Jaran Roste Blake Hottle				- : -7	2-2	-	:	-	-	4 3
Total	11		3	-7	2-3	-	0-1	-	-	73
Opponents	8	1-1	5	-7	-	-	0-1	-	-	56
Score by Quarte Bethel	rs	1st 20	2nd 14	3rd 13	4th 26	<u>от</u> 0	Тс	otal 73		
Opponents		13	3	20	20 20	0		73 56		

Record: All games Conference Non-Conference	Overall 2-0 0-0 2-0	Home 1-0 0-0 1-0	Away 1-0 0-0 1-0	Neutral 0-0 0-0 0-0
Team Statistics FIRST DOWNS Rushing			BU 42 22	OPP 43 8
Passing Penalty RUSHING YARDAGE	=		18 2 450	26 9 160
Rushing Attempts Average Per Rush	-		112 4.0	66 2.4
Average Per Game TDs Rushing	_		225.0 6	80.0 3
PASSING YARDAGE Comp-Att-Int Average Per Pass	:	2	368 8-45-3 8.2	544 40-76-4 7.2
Average Per Catch Average Per Game			13.1 184.0	13.6 272.0
TDs Passing TOTAL OFFENSE Average Per Play			4 818 5.2	5 704 5.0
Average Per Game KICK RETURNS: #-Y	ards		409.0 9-138	352.0 10-275
PUNT RETURNS: #-` INT RETURNS: #-Ya FUMBLES-LOST			6-118 4-67 7-2	0-0 3-39 0-0
PENALTIES-Yards PUNTS-AVG			15-191 9-41.8	14-108 13-44.8
TIME OF POSSESSI 3RD-DOWN Convers 4TH-DOWN Convers	ions		36:52 14/30 5/7	22:37 6/27 2/5
Interceptions	no.	yds avg	td Ig	
Dawson Brown Cale Ferrin Drew Ragsdale	2 1 1	52 26.0 0 0.0 15 15.0	1 32 0 0 0 15	
Punting	no. yo	ds avg lo	y tb fc	i20 50+ blk
Blake Hottle Jaran Roste		40 42.5 60 36 36.0 36		$\begin{array}{cccc} 1 & 1 & 0 \\ 1 & 0 & 0 \end{array}$
Punt Returns	no.	yds avg	td lg	
Tavian Swanson Trey Anderson Total Opponents	4 2 6 0	110 27.5 8 4.0 118 19.7 0 0.0	$egin{array}{ccc} 0 & 53 \ 0 & 10 \ 0 & 53 \ 0 & 0 \ \end{array}$	
Kick Returns Joel Koenecke Riley McCann Jacob Burgoon Tavian Swanson Gideon Erhabor	no. 3 2 1 1	yds avg 89 29.7 26 13.0 7 7.0 16 16.0 0 0.0	td lg 0 42 0 19 0 7 0 16 0 0	

				Та	ackles		Sacks	Pass defense		Fumbles		blkd		
##	Defensive Leaders	gp	ua	а	tot	tfl/yds	no-yds	int-yds	brup	qbh	rcv-yds	ff	kick	saf
7	Dawson Brown	2	13	13	26	1.5-1		2-52	2				1	
34	Kyle Peach	2	2	13	15	1.5-6								
24	Cale Ferrin	2	4	10	14	1.0-2		1-0						
45	Levi Duininck	2	5	7	12	2.5-5	0.5-2			1				
8	Brendan Whalen	2	4	6	10	0.5-2			1					
20	Drew Ragsdale	2		10	10			1-15						
31	Kyle Kilgore	2	2	7	9	1.0-3	2.5-18			2				
22	Mike Delich	2	3	5	8								1	
44	Sfire John	2	1	4	5	0.5-1	1.0-2							
23	Tavian Swanson	2	3	2	5				1					
49	Cameron Monson	2	2	3	5	0.5-2				2				

THE LAST TIME IT HAPPENED ...

Individual Rushing

100+ Yards: 155 - Karim Ortiz vs. Hamline (9/24/16) 200+ Yards: 200 - Karim Ortiz vs. St. Olaf (10/28/17) 3+ Touchdowns: 3 - Luke Martinez vs. Westminster (9/3/16)

4+ Touchdowns: 4 - Jeffrey Dubose vs. Carleton (11/9/13)

Run of 50+ Yards: 69 - Karim Ortiz vs. St. Olaf (10/28/17)

30+ Carries: 34 - Karim Ortiz vs. Hamline (9/24/16) Opponent 100+ Yards: 100 - Josh Parks, 100 (11/4/17)

Individual Passing

300+ Yards: 322 - Michael Veldman vs. Carleton (11/11/17)

400+ Yards: 430 - Michael Veldman vs. Augsburg (9/16/17)

500+ Yards: 504 - Mitch Hendricks vs. Augsburg (9/27/14)

30+ Completions: 35 - Michael Veldman vs. Augsburg (9/16/17)

50+ Attempts: 54 - Mitch Hendricks vs. Concordia (11/8/14)

4+ Touchdowns: 4 - Michael Veldman vs. Carleton (11/11/17)

5+ Touchdowns: 5 - Jackson Erdmann, Saint John's (10/21/17)

6+Touchdowns: 7 - Mitch Hendricks vs. Augsburg (9/27/14)

Opponent 300+ Yards: 320 - Jackson Erdmann, Saint John's (10/21/17)

Individual Receiving

100+ Yards: 140 - Brice Panning vs. Saint John's (9/15/18) 200+ Yards: 217 - Matt Boyce vs. Crown (9/5/15)

3+ Touchdowns: 3 - Jake Douglas vs. St. Olaf (10/10/15)

Reception of 50+ Yards: 50 - Brice Panning vs. Saint John's (9/15/18)

10+ Receptions: 11 - Hunter Johnson vs. Hamline (9/23/17)

Multiple Players w/100+ Receiving Yards: Brayton Finch (143), Hunter Johnson (100) vs. Hamline (9/23/17)

Opponent 100+ Yards: 159 - Dan Harrington, Saint John's (10/21/17)

Individual Special Teams

Punt Return TD: Ethan Armstrong vs. Macalester (10/21/06)

Kickoff Return TD: Greg Lane vs. Concordia (11/14/09)

Blocked Punt Return TD: Kevin Krohn vs. UW-River Falls (9/10/16)

Field Goal of 40+ Yards: 42 - Tom Huepenbecker vs. Mayville (9/17/11) Field Goal of 50+ Yards: 52 - Ryan Boutwell vs. Ma-

calester (9/20/97) Punt of 60+ Yards: 62 - Jordan Rudenick vs. Simp-

son (9/8/12) Punt of 70+ Yards: 74 - Shane McClinton vs. St.

Thomas (10/5/96)

Opponent Punt Return TD: Zach Schwalback, Hamline (9/19/15)

Opponent Kick Return TD: Joel Koenecke, Bethel (10/14/17)

Individual Defense

2+ Interceptions: 2 - Michael Hintze vs. Bethel (11/1/14) 3+ Interceptions: 3 - Mike Fabel vs. Concordia (11/15/08) Interception Return TD: Jordan Kahlow vs. St. Olaf (10/28/17) Fumble Return TD: Beau Bachman vs. Hamline (10/5/13) 3+ Sacks: 3.0 - Andrew Lonneman vs. Simpson (9/8/12)

Team Rushing

200+ Yards: 222 vs. Carleton (11/11/17) 300+ Yards: 320 vs. St. Olaf (9/22/12) Fewer Than 100 Yards: 98 vs. UW-Stout (9/8/18) Negative Yards: -2 vs. St. Thomas (11/4/17) Multiple Players w/100+ Yards: Jeffrey Dubose (131) and Muresuk Mena (116) vs. Hamline (9/29/12) 4+ Touchdowns: 4 vs. Westminster (9/3/16) 5+ Touchdowns: 5 vs. Hamline (9/19/15) 50+ Carries: 54 vs. St. Thomas (10/11/03) Opponent 200+ Yards: 223 vs. Martin Luther (9/1/18) Opponent 300+ Yards: 400 vs. Concordia (10/1/16) Opponent Fewer than 100 Yards: 55 vs. Carleton (11/11/17)Opponent Negative Yards: -16 vs. Macalester (9/25/99)

Team Passing

300+ Yards: 322 vs. Carleton (11/11/17) 400+ Yards: 429 vs. Hamline (9/23/17) Fewer Than 100 Yards: 77 vs. St. Olaf (9/22/12) 30+ Completions: 35 vs. Augsburg (9/16/17) 50+ Attempts: 55 vs. Concordia (11/8/14) 4+ Touchdowns: 4 vs. Carleton (11/11/17) 5+ Touchdowns: 5 vs. Hamline (9/23/17) 6+ Touchdowns: 7 vs. Augsburg (9/27/14) Opponent 300+ Yards: 319 vs. St. Thomas (11/4/17) Opponent 400+ Yards: 451 vs. Augsburg (9/16/17) Opponent Fewer Than 100 Yards: 31 vs. Concordia (9/30/17)

Team Scoring

40+ Points: 52 vs. Carleton (11/11/17) 50+ Points: 52 vs. Carleton (11/11/17) 60+ Points: 63 vs. Carleton (10/3/15) Opponent 40+ Points: 45 vs. Saint John's (9/15/18) Opponent 50+ Points: 58 vs. St. Thomas (11/4/17) Was Shut Out: 10/13/12 vs. Valley City State Shut Out Opponent: 11/11/17 vs. Carleton (52-0)

Team Offense

400+ Total Yards: 544 vs. Carleton (11/11/17) 500+ Total Yards: 544 vs. Carleton (11/11/17) 600+ Total Yards: 683 vs. Crown (9/5/15) Fewer Than 100 Total Yards: 1 vs. St. Thomas (11/4/17)

Team Defense

Opponent Fewer Than 150 Yards: 58 vs. Carleton (10/4/14) Opponent More Than 400+ Yards: 409 vs. Saint John's (9/15/18) Opponent More Than 500+ Yards: 550 vs. St. Thomas (11/4/17)

Overtime

Win: 23-20 vs. Saint John's 20T (11/2/13) Loss: 23-24 vs. UW-Stout (9/8/18)

GUSTAVUS HEAD COACH PETER HAUGEN



HometownMinneapolis, Minn.

Education

Bachelor's Degree:
Physical Education (Bethel '91)
Master's Degree:
Educational Leadership
(Bethel '98)
Educational Administrative
Licensure K-12 (Saint Mary's '07)

Coaching

1992-93: Offensive Line Coach, Bethel University
1994-2008: Head Coach, Washburn High School
2009-present: Head Coach, Gustavus Adolphus College

Year-by-Year at Gustavus											
Year	Overall	MIAC	Conf. Finish								
2009	4-6	3-5	7th								
2010	4-6	3-5	6th								
2011	2-8	2-6	7th								
2012	3-7	2-6	7th								
2013	6-4	4-4	5th								
2014	6-4	4-4	5th								
2015	7-3	5-3	3rd								
2016	5-5	3-5	5th								
2017	5-5	4-4	5th								
2018	1-2	0-1	-								
Total	43-50	30-43									

10th season as Gustavus Head Coach

- 43-50 overall record
- 30-43 MIAC record
- 2015 MIAC Co-Coach of the Year
- 2 All-America selections
- 2 CoSIDA Academic All-America selections
- 23 All-Conference selections

Peter Haugen, a native of Minneapolis and a 1991 graduate of Bethel University, is in his 10th year as head football coach at Gustavus Adolphus College for the 2018 season.

Last season, the Gustavus football team posted a 5-5 overall record with a MIAC mark of 4-4. The Golden Gusties started the season winning three of their first four games and averaged 36 points per game during that time. The Gusties bookend the 2017 campaign with shutout performances, beating Westminster 38-0 to start the year and then topping Carleton 52-0 to end the season.

In the MIAC's 2017 postseason honors, defensive end/punter Casey Decker (Sr., Mapleton, Minn.) earned first team all-conference honors. Second team members included Brayton Finch (So., Mount Morris, III.), Kevin Krohn (Sr., Richfield, Minn.), Matt Berkner (Jr., Sleepy Eye, Minn.), and Brendan Boche (Sr., Lakeville, Minn.). In addition, Hunter Johnson (Sr., Cannon Falls, Minn.), Karim Ortiz (Sr., Cancun, Mexico), and Michael Veldman (Jr., Becker, Minn.) earned honorable mention honors.

In nine seasons at the head of the Gustavus Adolphus football program, Haugen has compiled an overall record of 42-48 and a MIAC record of 30-42.

Haugen, who was the head football coach at Washburn High School for 15 years prior to coming to Gustavus, compiled an overall record of 111-44 during that span, while winning 11 league championships and posting a league record of 76–8. He directed the Millers to the Class AAAA quarterfinals in 2007 finishing with a mark of 9–3. In his last season as the Millers' head coach, Haugen's squad posted a mark of 8–2. While building the program at Washburn, Haugen increased player participation from 35 players in 1994 to 110 players in 2008. He also implemented academic monitoring and meal programs for student-athletes as well as creating and directing the highly successful Washburn Athletic Leadership Academy. He has also served as the chair of the Minneapolis Football Conference and he is an active clinician working at many local and regional clinics including the NIKE Coach of the Year clinic. Haugen was also a member of the Metro coaching staff for the Minnesota All-Star game in 1998. He started his coaching career at his alma mater, serving as the offensive line coach during the 1992 and 1993 seasons.

A three-sport standout at Bethel, Haugen was a starting tight end on the football team, a starting goaltender on the hockey team, and a starting catcher on the baseball team in the late '80s and early '90s. In his senior year, he earned all-conference honors in football, and was selected Most Valuable Player of the hockey team.

Haugen became the 17th head coach in the 101-season history of Gustavus football in 2009. The Golden Gusties have a long and storied football tradition that includes 22 MIAC titles. The program ranks in the top-50 all-time in Division III (out of 246 institutions) with a 58.0 winning percentage (496–356–21). The Gusties will soon join an elite group of 57 NCAA Division III institutions whose football teams have won 500 games.

Along with great teams, Gustavus has also been blessed with many outstanding individual players, which includes 31 players who have received All-America honors, 16 who have received CoSIDA Academic All-America honors, and five who have received NCAA Postgraduate Scholarships.

Peter, and his wife, Brenda live in St. Peter and have three children, Zeke, Zoe, and Zetta.

2018 GUSTAVUS ASSISTANT COACHES

CHARLIE COSGROVE CO-OFFENSIVE COORDINATOR, OFFENSIVE LINE

Charlie Cosgrove is in his 10th season on the Gustavus football coaching staff, serving as the team's co-offensive coordinator and offensive line coach for the seventh straight year. Prior to coming to Gustavus, Cosgrove served as a graduate assistant at St. Cloud State University for two years.

A 2005 graduate of St. Cloud State with a degree in mass communications, Cosgrove was a standout defensive end for the Huskie football squad, earning All-Conference honors three times and being named to the National Football Coaches Association All-America Team in 2005. He was also named the North Central Conference Defensive Lineman of the Year his senior season. In St. Cloud State football history, Cosgrove graduated ranked first in tackles for loss (47.5) and quarterback hurries (28), and second in sacks (23.5) and forced fumbles (7).

Charlie lives in St. Peter with his wife, Elizabeth and their two children, Luella and Vincent.

CARLIN SHOEMAKER

CO-OFFENSIVE COORDINATOR, QUARTERBACKS

Carlin Shoemaker returns for his seventh season on the Gustavus Adolphus football coaching staff as the co-offensive coordinator and guarterbacks coach.

A 2003 graduate of Bethel High School in Spanaway, Washington, Shoemaker brings an extensive offensive background to the Gustavus coaching staff. Shoemaker completed his undergraduate studies in the spring of 2007, earning a degree in psychology from Kenyon College. While at Kenyon, Shoemaker went on to have one of the best receiving careers in the history of Lords football. A two-time captain in 2006 and 2007, Carlin made a total of 239 catches for 3,000 yards with 18 receiving touchdowns over his four-year career. His 239 receptions rank second all-time at Kenyon, while his total yards mark ranks third. To go along with his offensive production, he is also the program's top kick returner, recording 93 returns for 1,873 yards. A three-time All North Coast Athletic Conference (NCAC) performer in 2004, 2006, and 2007, Carlin concluded his career by being named the team's MVP his senior season.

Following his playing career at Kenyon, Shoemaker served as a graduate assistant coach at St. Cloud State University from 2008 to 2010. While on staff at St. Cloud State, he served as the wide receivers coach. Shoemaker made his way into the MIAC with Carleton College in 2010 where he served as the quarterbacks coach. After a year in Northfield and prior to taking the job at Gustavus, he took a position as the co-offensive coordinator at his alma mater, Kenyon, for the 2011 season.

Carlin currently resides in St. Peter with his wife, Courtney.

LUCAS KLEINSCHRODT DEFENSIVE COORDINATOR, DEFENSIVE BACKS

Lucas Kleinschrodt begins his third season on staff for the Gustavus Adolphus football team in 2018, and second season as the defensive coordinator.

A native of Alden, Minnesota, Kleinschrodt graduated from Alden-Conger High School in 2010. From there, Lucas attended Gustavus where he graduated in 2013 with an undergraduate degree in Health Fitness.

Kleinschrodt was a four-year letterwinner for the Gusties as a linebacker. He recorded 146 tackles in 38 career games at Gustavus, ranking fifth on his team with a career-high 42 tackles his senior season in 2013. He finished his career with three interceptions, two fumble recoveries, four pass break-ups and four tackles for loss.

Kleinschrodt currently lives in St. Peter with his wife, Ali.

CHRISTIAN WHITE KICKERS

Christian White is in his 10th year as a coach under head coach Peter Haugen. White, who has assisted the Gustavus football program off and on over the past decade, specifically works with the team's kickers and punters.

A native of Northfield, Minn., White was a four-year member of the Gustavus football team from 1997-2000. A First-Team All-Conference placekicker in 1999, Christian majored in management and earned his degree in 2001 from Gustavus. Following his Gustavus career, White began flight school in Orlando, Fla. in June of 2001. He worked as a flight instructor in Atlanta for a year before taking jobs at Mesaba Airlines and Skyway Airlines of Milwaukee. Christian is currently a captain for Air Wisconsin Airlines Corporation, the largest independently held regional airline in the United States, a position he has held since November of 2005. White currently resides in Northfield, Minn.

ZACH VINE DEFENSIVE LINE

Zach Vine begins his fourth season on the Gustavus Adolphus staff in 2018 as the defensive line coach and strength and conditioning coordinator.

Vine graduated from Gustavus in 2015, majoring in Health Fitness, and played for the Gustie football team for four seasons. During his time of the gridiron for the Gusties, Vine played in 25 games and started at offensive guard in all 10 games his senior year. During the 2014 season, Vine was a captain and was honored with the Lee Krough Award, MIAC Sportsmanship Award and the Gustavus Servant Leadership Award.

A native of Lino Lakes, Minn. and 2011 graduate of Centennial High School, Zach is a Certified Strength and Conditioning Specialist through the National Strength and Conditioning Association. Aside from his coaching duties at Gustavus, Vine is also a wrestling coach at St. Peter High School. Vine lives in St. Peter.

MARC BACHMAN Cornerbacks

Marc (Woody) Bachman is in his seventh season with the Gustie football program in 2018, serving as a defensive backs coach. Prior to taking the job at Gustavus, Bachman was the head football coach at St. Peter High School for 12 seasons and for the past two years was the head coach at Mankato Loyola. Bachman has also served as defensive line coach at Augsburg University and Eden Prairie High School.

A 1988 graduate of Gustavus with majors in history and secondary social studies teaching, Bachman was a four-year member of the football team and was a contributor on the 1987 MIAC Championship team. A Fairmont, Minn. native, Bachman was a three-year letterwinner as a running back and nose guard for the Gusties.

He is currently the operations and maintenance supervisor for the St. Peter High School District where he coaches girls hockey and track. Bachman also serves as a member of the executive committee for the Minnesota Football Coaches Association. Marc lives in St. Peter with his wife Wendy ('87) and they have four children, Beau ('14), Alina ('17), Chloe, and Avery ('20).

BRETT AAMOT

RUNNING BACKS

Brett Aamot is on the Gustavus football staff for the second straight season in 2018. He previously served as an assistant varsity offensive coach for the Willmar Cardinals high school football team from 2009 through 2016, coaching both running backs, and wide receivers. Aamot is a 1978 graduate of Willmar High School, and a 1982 graduate of Gustavus Adolphus College where he played football as a running back and kick returner for head coach Dennis Raarup.

Aamot is the managing partner of Conway, Deuth & Schmiesing, PLLP, a regional public accounting firm headquartered in Willmar, Minn., and lives in Spicer, Minn. with his wife Kathy and their two daughters, Bria and Mariel.

ERIC MATTSON

SAFETIES

Eric Mattson is in his third consecutive season on the Gustavus football staff in 2018 as the safeties coach.

Mattson is a 2000 graduate of Gustavus where he played linebacker for the Gusties. After graduating, Mattson earned his master's degree in health fitness at St. Cloud State University. Previously, he was the linebackers coach at Minnetonka High School. Mattson is a native of Carver, Minn. And currently owns Fitness Together in Chanhassen.

HUNTER JOHNSON WIDE RECEIVERS

Hunter Johnson joins the Gustavus football coaching staff in 2018 as the wide receivers coach.

Johnson graduated from Gustavus in the spring of 2018 and spent four years on the Gustie football team as a receiver, quarterback, and returner. The Cannon Falls, Minn. native earned MIAC All-Conference honorable mention last season after catching 38 passes for 371 yards and three touchdowns, while completing 35 passes for 403 yards and two touchdowns.

LYLE OPDAHL Offensive line

Lyle Opdahl joins the Gustavus football coaching staff in 2018 as an offensive line coach.

Opdahl graduated from Gustavus in 2013 and spent four years on the Gustie football team as an offensive lineman. Opdahl was a starter throughout his senior season on an offense that averaged over 300 yards per game.

RYAN LANDHERR

OFFENSIVE LINE

Ryan Landherr joins the Gustavus football coaching staff in 2018 as an offensive line coach.

Landherr graduated from Gustavus in 2017 and was a four-year member of the Gustie football team. The Prior Lake, Minn. native earned MIAC All-Conference Second Team honors his senior season as an offensive lineman. Landherr was a two-year starter and blocked for a passing offense that set seven school records in 2014.

STUDENT COACHES EVAN JAKES - LINEBACKERS LUKE SCHAVEY - DEFENSIVE BACKS ADAM MORKEN - MANAGER


2018 GUSTAVUS ROSTER

			-				10		-		F 44	175	
<u>No.</u>	Name	Yr.	Pos.	Ht.	Wt.	Hometown/High School	46	Graham Nistler	Fy.	DB	5-11	175	St. Cloud, Minn./St. Cloud Tech
1	Cameron Witt	Fy.	WR	6-0	178	Champlin, Minn./Champlin Park	47	Tamir Beeler	So.	LB	5-11	176	Roseville, Minn./Roseville Area
1	Kaleb Scott	So.	DB	5-11	165	Gardena, Calif./Verbum Dei	48	Hunter O'Bert	So.	TE	5-10	223	Eden Prairie, Minn./Eden Prairie
2	David Peal	Fy.	RB	5-8	182	Worcester, Mass./Holy Name Central Catholic	49	Jakob Costley	Fy.	RB	5-6	166	South Lake Tahoe, Calif./South Tahoe
2	Jordan Kahlow	Sr.	DB	6-0	195	Le Sueur, Minn./Le Sueur-Henderson	50	Colton Aydt	So.	LB	5-10	206	Champlin, Minn./Champlin Park
3	Anthony Massman	Fy.	WR	6-1	182	Sauk Rapids, Minn./Sauk Rapids	51	Alexander Ploechinger	Fy.	LB	5-10	210	Stuttgart, Germany/Stuttgart
3	Ben Rengel	Sr.	LB	6-3	220	Sartell, Minn./Sartell	52	Jack Sorenson	Sr.	LB	5-10	212	West St. Paul, Minn./St. Thomas Academy
4	Michael Veldman	Sr.	QB	6-4	210	Becker, Minn./Becker	53	Jimmy Heinzen	Fy.	LB	5-9	227	Elk River, Minn./Elk River
4	Nicholas Negron	Fy.	DB	5-11	189	Garland, Texas/Namaan Forest	54	Sam Jones	So.	DL	6-3	298	Jacksonville, Fla./Trinity Christian Academy
5	Brice Panning	Jr.	WR	6-3	190	Hamburg, Minn./Central	55	Adam Hanson	Fy.	LB	6-0	216	Bemidji, Minn./Chisago Lakes
5	Alexander Vang	Fy.	DB	5-6	162	Minneapolis, Minn./Patrick Henry	57	Nicholas Jacques	Jr.	DL	6-1	243	Orono, Minn./Orono
6	Patrick Voigt	So.	WR	6-1	175	Richfield, Minn./Richfield	58	Lucas Oleson	Fy.	DL	5-11	198	South St. Paul, Minn./South St. Paul
6	Kaikea Gonsales	Fy.	DB	5-9	170	Kaneohe, Hawaii/University Laboratory	59	Davis Delaram	Jr.	0L	6-1	305	Apple Valley, Minn./St. Thomas Academy
7	Kolt Gorg	Jr.	LB	5-10	201	Blue Earth, Minn./Blue Earth Area	60	Mitchell Borchardt	Fy.	0L	6-4	334	Le Sueur, Minn./Le Sueur-Henderson
8	Brett Hufendick	So.	QB	6-1	186	Edina, Minn./Edina	61	Jack Milford	Fy.	0L	6-0	237	Los Angeles, Calif./Hollywood
9	Rafael Soriano-Campos	Jr.	RB	6-0	185	Guadalajara, Mexico/Tecnologio de Monterrey	62	Jordan Grovum	Jr.	0L	6-2	284	Cottage Grove, Minn./Cretin-Derham Hall
10	Nathan Schroepfer	So.	RB	5-11	188	Sleepy Eye, Minn./Sleepy Eye St. Mary's	64	Kyle Nicholson	Fy.	0L	6-8	270	Hinckley, Minn./Hinckley-Finlayson
11	Taylor MacDonald	Jr.	DL	6-2	247	Wayzata, Minn./Wayzata	66	Logan Holley	So.	0L	5-9	253	Fort Worth, Texas/Southwest Christian
12	Chance Prejean	Fy.	QB	6-0	196	Lafayette, La./Carencro	67	John McDermott	Fy.	DL	5-11	231	Inver Grove Heights, Minn./Simley
13	Chase Androff	So.	TE	6-3	200	Richfield, Minn./Richfield	68	Jackson Sud	Fy.	DL	6-3	241	Andover, Minn./Andover
14	Jake Boykin	Jr.	LB	5-11	211	Las Cruces, N.M./Centennial	69	Trevor Sanders	Jr.	0L	6-0	270	Dexter, N.M./Dexter
15	Nathan Gallegos	So.	WR	5-7	161	South St. Paul, Minn./South St. Paul	70	Gunnar Johnson	So.	0L	6-1	258	St. Cloud, Minn./St. Cloud Tech
15	Zach Baldwin	So.	QB	5-9	167	Jacksonville, Fla./Christ's Church Academy	71	Tommy Jech	Sr.	0L	6-0	269	Chatfield, Minn./Chatfield
16	Zachary Jakes	Fy.	DL/FB	6-0	252	North Mankato, Minn./Mankato West	72	Tommy Bigaouette	So.	0L	6-1	253	North Mankato, Minn./Mankato West
17	Todd Johnson Jr.	So.	WR	5-11	157	Minneapolis, Minn./Patrick Henry	73	Joe Fortwengler	Fy.	TE	6-3	255	New Ulm, Minn./New Ulm
18	Carter Kopet	Fy.	QB	6-2	194	Cleveland, Minn./Cleveland	74	Blake Sikes	Jr.	OL	5-10	272	Valrico, Fla./Newsome
19	Charles Wachtler	So.	WR	6-0	170	White Bear Lake, Minn./White Bear Lake	75	Oliver Frempong	Fy.	DL	5-8	245	Accra, Ghana/Presbyterian Boys Secondary
20	Jeret Corty	Fy.	RB	5-10	176	Frederic, Wis./Frederic	76	Ben Gilman	Jr.	OL	6-4	304	Lake Crystal, Minn./LCWM
21	Clifford McDonald	Jr.	DB	5-7	152	El Paso, Texas/Captain John L. Chapin	77	Alex Peterson	Fy.	0L	5-11	243	St. Michael, Minn./St. Michael-Albertville
21	Nicholas Azar	Fy.	RB	5-7	179	Edina, Minn./Edina	78	Spencer Kuhn	Fy.	0L	6-0	305	Riceville, Iowa/Riceville Community
22	John Krohn	Sr.	DL	6-0	242	Richfield, Minn./Richfield	80	Lucas Dertinger	Fy.	WR	5-11	206	Becker, Minn./Becker
23	Dutch Claybaugh	Sr.	DB	5-8	167	Kaneohe, Hawaii/Damien Memorial	81	Josh Kirk	Jr.	WR	6-2	211	Garvin, Minn./Tracy Area
24	Matthew Montplaisir	Jr.	DB	5-11	179	Buffalo, Minn./Buffalo	82	Jamison Beulke	Sr.	WR	5-11	200	Montgomery, Minn./Tri-City United
25	Brady Miller	Sr.	DB	6-0	191	Delano, Minn./Delano	83	Zachary Forbrook	Fy.	WR	5-11	181	St. Peter, Minn./Mankato East
26	Landon Rauen	Fy.	LB	5-11	203	Zumbrota, Minn./Zumbrota-Mazeppa	84	Ellis Hirman	Sr.	WR	6-3	201	Zumbrota, Minn./Zumbrota-Mazeppa
27	Matt Berkner	Sr.	LB	6-0	225	Sleepy Eye, Minn./Sleepy Eye	85	Jacob Lamb	Jr.	K	5-10	170	Madison Lake, Minn./St. Peter
28	August Raarup	Jr.	DB	6-0	180	Eagan, Minn./St. Thomas Academy	86	Xander DuMoulin	Fy.	WR	6-1	183	Excelsior, Minn./Southwest Christian
29	Dalton Thelen	Fy.	RB/WR	5-8	150	Cold Spring, Minn./Rocori	87	Wyatt Quiring	Fy.	WR	6-3	164	Fairmont, Minn./Fairmont
30	Max Kahn	So.	RB	5-8	185	Medina, Minn./Orono	88	Brady Essig	Fy.	WR	5-8	163	Dodge Center, Minn./Triton
31	Ezekiel Sundberg	Fy.	DB	6-0	168	Lakewood, Colo./Lakewood	89	Dawson Felde	, Fy.	WR	5-10	193	Homer, Alaska/Homer
32	Avery Bachman	Jr.	DB	5-10	200	St. Peter, Minn./St. Peter	90	Adam Kunkel	So.	DL	6-4	235	Madison Lake, Minn./Cleveland
33	Tanner Sparrow	Sr.	DL	6-3	235	Edina, Minn./Edina	91	Andrew Bradley	Fy.	DL	6-0	236	Miami, Fla./Monsignor Edward Pace
34	Sean Kelly	Sr.	RB	5-9	173	Shorewood, Minn./Minnetonka	92	Richard Lopez	So.	DL	5-8	226	Buena Park, Calif./Servite
35	Ryan Zamzow	So.	WR	5-8	154	Windom, Minn./Windom Area	93	Zeke Erickson	Jr.	DL	6-1	273	Clarks Grove, Minn./NRHEG
36	Austin Fest	So.	DB	5-10	175	West Des Moines, Iowa/Valley	94	Jesper Salverda	Fy.	TE	6-5	230	Inver Grove Heights, Minn./St. Paul Academy
37	Ivan Saurez	So.	LB	6-0	230	Miami, Fla./Monsignor	96	Ethan Sindelir	Fy.	TE	6-3	222	Wells, Minn./Maple River
38	Edgar Avila	So.	DB	5-10	179	Worthington, Minn./Worthington	97	Seamus Wilson	Jr.	DL	5-11	276	Eagan, Minn./Eagan
40	Jake Krull	Jr.	DB	6-1	186	Plymouth, Minn./Wayzata	98	Michael Hensch	Sr.	DL/FB	6-1	260	North Branch, Minn./North Branch
40	Noah Decker	л. So.	LB	5-11	227	Mapleton, Minn./Maple River	50	rachaer nehben	э.	UYIU	01	200	noran branch, rinning noran branch
41	Karl Holman	50. Fy.	DB	5-11	170	Northfield, Minn./Northfield							
42	Jake Hintermeister	Fy.	DB	5-11 5-11	151	Garfield, Minn./Brandon-Evansville							
45 44	Brayton Finch	ry. Jr.	TE	6-2	220	Mount Morris, III./Oregon							
44 45	Avery Troy	٦١. ٥	IR	0-2 5-9		Riaine Minn /Riaine							

So. LB 5-9 180 Blaine, Minn./Blaine

45 Avery Troy

THE SENIORS



2018 GOLDEN GUSTIE SENIORS

Front row, from left: John Krohn, Ben Rengel, Tommy Jech, Matt Berkner, Peter Haugen, Jamison Beulke, Tanner Sparrow, Brady Miller, Jack Sorenson Back row, from left: Dutch Claybaugh, Michael Veldman, Ellis Hirman, Luke Schavey, Evan Jakes, Jordan Kahlow, Sean Kelly

JORDAN KAHLOW

Defensive Back



Height: 6-0 | Weight: 195 Le Sueur, Minn. Le Sueur-Henderson High School

Senior defensive back majoring in management ... 2015 graduate of Le Sueur-Henderson High School ... son of Dan and Monie Kahlow of Le Sueur, Minn.

BEN RENGEL





Height: 6-3 | Weight: 220 Sartell, Minn. Sartell High School Senior linebacker majoring in many

Senior linebacker majoring in management ... 2015 graduate of Sartell High School ... son of Mitch and Debbie Rengel of Sartell, Minn.

MICHAEL VELDMAN



Height: 6-4 | Weight: 210 Becker, Minn. Becker High School

Senior quarterback majoring in management... 2015 graduate of Becker High School ... son of Gregg and Stacy Veldman of Becker, Minn.

JOHN KROHN

Defensive Line



Height: 6-0 | Weight: 242 Richfield, Minn. Richfield High School

Senior defensive lineman majoring in athletic training and exercise physiology ... 2015 graduate of Richfield High School... son of Steve and Carol Krohn of Richfield, Minn.

DUTCH CLAYBAUGH

Defensive Back



Height: 5-8 | Weight: 167 Kaneohe, Hawaii



Damien Memorial High School Senior defensive back majoring in management... 2015

graduate of Damien Memorial High School ... son of Matthew and Sylvia Claybaugh of Kaneohe, Hawaii.

BRADY MILLER

Defensive Back

Height: 6-0 | V Delano, Minn. Delano High S Senior defensive

Height: 6-0 | Weight: 191 Delano, Minn. Delano High School



Senior defensive back majoring in management ... 2015 graduate of Delano High School ... Jason Miller of Delano, Minn. and Tina Altuvilla Miller of Buffalo, Minn.



MATT BERKNER

Linebacker



Height: 6-0 | Weight: 225 Sleepy Eye, Minn. Sleepy Eye High School

Senior linebacker majoring in public accounting ... 2015 graduate of Sleepy Eye High School ... son of Gay Lynn Harmacek of Avon, S.D. and Glenn Berkner of Sleepy Eye, Minn.

TANNER SPARROW

Defensive Line



Height: 6-3 | Weight: 235 Edina, Minn. Edina High School

33



Senior defensive lineman majoring in English ... 2015 graduate of Edina High School ... son of Jim and Katie Sparrow of Edina, Minn.

TOMMY JECH

Offensive Lineman



Height: 6-0 | Weight: 269 Chatfield, Minn. **Chatfield High School**



Senior offensive lineman majoring in management $\dots 2015$ graduate of Chatfield High School ... son of Scott and Chris Jech of Chatfield, Minn.

JAMISON BEULKE

Wide Receiver



Height: 5-11 | Weight: 200 Montgomery, Minn. Tri-City United High School

Senior wide receiver majoring in exercise physiology ... 2015

graduate of Tri-City United High School ... son of Bob and Paula Beulke of Montgomery, Minn.

SEAN KELLY

Running Back



Height: 5-9 | Weight: 173 Shorewood, Minn. Minnetonka High School

Senior running back majoring in philosophy ... 2015 graduate of Minnetonka High School ... son of Tom Kelly and Lori Carsen Kelly of Shorewood, Minn.

ELLIS HIRMAN

Wide Receiver



Zumbrota, Minn. Zumbrota-Mazeppa High School

Height: 6-3 | Weight: 201

Senior wide receiver majoring in geography with GIS and environmental studies ... 2014 graduate of Zumbrota-Mazeppa High School ... son of Matthew and Carmen Hirman of Zumbrota, Minn.

JACK SORENSON

Linebacker



Height: 5-10 | Weight: 212 West St. Paul, Minn. St. Thomas Academy

Senior linebacker majoring in biology ... 2015 graduate of St. Thomas Academy ... son of Mark Sorenson and Lucy Poole of West St. Paul, Minn.

MICHAEL HENSCH

Defensive Lineman/Fullback



Height: 6-1 | Weight: 260 North Branch, Minn. North Branch School

Senior defensive lineman and fullback majoring in exercise physiology ... 2015 graduate of North Branch High School ... son of Dennis and Barb Hensch of North Branch, Minn.



PLAYERS BY POSITION

OFFENSIVE LINE

Front row, from left: Spencer Kuhn, Blake Sikes, Tommy Jech, Coach Charlie Cosgrove, Coach Ryan Landherr, Davis Delaram, Joe Fortwengler, Logan Holley

Back row, from left: Tommy Bigaouette, Mitchell Borchardt, Gunnar Johnson, Kyle Nicholson, Trevor Sanders, Alex Peterson, Jack Milford, Ben Gilman, Jordan Grovum

DEFENSIVE LINE

Front row, from left: Seamus Wilson, Zeke Erickson, Nicholas Jacques, John Krohn, Coach Zach Vine, Taylor MacDonald, Richard Lopez, John McDermott

Back row, from left: Oliver Frempong, Lucas Oleson, Zachary Jakes, Jackson Sud, Adam Kunkel, Sam Jones, Tanner Sparrow

DEFENSIVE BACKS

Front row, from left: August Raarup, Matthew Montplaisir, Dutch Claybaugh, Jordan Kahlow, Coach Marc Bachman, Coach Eric Mattson, Brady Miller, Austin Fest, Kaikea Gonsales


Back row, from left: Nicholas Negron, Ezekiel Sundberg, Edgar Avila, Kaleb Scott, Jake Krull, Graham Nistler, Jake Hintermeister, Karl Holman, Clifford McDonald














LINEBACKERS

Front row, from left: Ivan Saurez, Avery Troy, Noah Decker, Avery Bachman, Matt Berkner, Coach Lucas Kleinschrodt, Ben Rengel, Jack Sorenson, Kolt Gorg, Andrew Bradley

Back row, from left: Alexander Ploechinger, Tamir Beeler, Colton Aydt, Landon Rauen, Nicholas Negron, Coach Luke Schavey, Coach Evan Jakes, Jake Boykin, Zach Baldwin, Jimmy Heinzen, Adam Hanson

RUNNING BACKS

Front row, from left: Nathan Schroepfer, Jamison Beulke, Coach Brett Aamot, Sean Kelly, David Peal

Back row, from left: Jakob Costley, Rafael Soriano-Campos, Nicholas Azar, Jeret Corty, Nathan Gallegos, Max Kahn

QUARTERBACKS

From left: Carter Kopet, Michael Veldman, Coach Carlin Shoemaker, Brett Hufendick, Chance Prejean

PLAYERS BY POSITION


RECEIVERS


Front row, from left: Ryan Zamzow, Zachary Forbrook, Todd Johnson Jr., Ellis Hirman, Coach Hunter Johnson, Brice Panning, Patrick Voigt, Charles Wachtler, Dalton Thelen


Back row, from left: Brady Essig, Xander DuMoulin, Dawson Felde, Lucas Dertinger, Josh Kirk, Wyatt Quiring, Cameron Witt, Anthony Massman

TIGHT ENDS

Front left: Jesper Salverda, Chase Androff, Brayton Finch, Coach Peter Haugen, Hunter O'Bert, Ethan Sindelir







SPECIALISTS

Front row, from left: Sawyer Johnson, Avery Bachman, Chase Androff, Brayton Finch, Coach Marc Bachman, Coach Peter Haugen, Dutch Claybaugh, August Raarup, Jack Milford

Back row, from left: Carter Kopet, Xander DuMoulin, Brett Hufendick, Joe Fortwengler, Ethan Sindelir, Seamus Wilson, Dalton Thelen

The Automated ScoreBook Gustavus Adolphus Overall Team Statistics (as of Sep 21, 2018) All games

Team Statistics	GAC	OPP
SCORING	68	89
Points Per Game	22.7	29.7
Points Off Turnovers	6	24
FIRST DOWNS	55	65
Rushing	16	40
Passing	32	18
Penalty	7	7
RUSHING YARDAGE	255	594
Yards gained rushing	304	681
Yards lost rushing	49	87
Rushing Attempts	83	150
Average Per Rush	3.1	4.0
Average Per Game	85.0	198.0
TDs Rushing	3	6
PASSING YARDAGE	720	473
Comp-Att-Int	60-111-3	38-76-1
Average Per Pass	6.5	6.2
Average Per Catch	12.0	12.4
Average Per Game	240.0	157.7
TDs Passing	7	5
TOTAL OFFENSE	975	1067
Total Plays	194	226
Average Per Play	5.0	4.7
Average Per Game	325.0	355.7
KICK RETURNS: #-Yards	15-301	11-182
PUNT RETURNS: #-Yards	2-18	2-11
INT RETURNS: #-Yards	1-0	3-5
KICK RETURN AVERAGE	20.1	16.5
PUNT RETURN AVERAGE	9.0	5.5
INT RETURN AVERAGE	0.0	1.7
FUMBLES-LOST		10-1
PENALTIES-Yards	4-4	
	14-130	16-131
Average Per Game	43.3	43.7
PUNTS-Yards	14-473	14-426
Average Per Punt	33.8	30.4
Net punt average	33.0	27.7
KICKOFFS-Yards	13-717	16-916
Average Per Kick	55.2	57.2
Net kick average	39.2	36.9
TIME OF POSSESSION/Game	26:08	33:52
3RD-DOWN Conversions	22/45	25/54
3rd-Down Pct	49%	46%
4TH-DOWN Conversions	2/4	7/11
4th-Down Pct	50%	64%
SACKS BY-Yards	4-35	6-28
MISC YARDS	0	92
TOUCHDOWNS SCORED	10	12
FIELD GOALS-ATTEMPTS	1-2	2-4
ON-SIDE KICKS	0-0	0-0
RED-ZONE SCORES	(10-13) 77%	(10-13) 77%
RED-ZONE TOUCHDOWNS	(9-13) 69%	(8-13) 62%
PAT-ATTEMPTS	(5-7) 71%	(11-12) 92%
ATTENDANCE	3820	1200
Games/Avg Per Game	2/1910	1/1200
Neutral Site Games		0/0
Score by Quarters 1st 2nd 3rd 4th		
Gustavus Adolphus 12 29 21 0	6 68	

Score by Quarters	1st	2nd	3rd	4th	01	Total
Gustavus Adolphus	12	29	21	0	6	68
Opponents	23	21	10	28	7	89

The Automated ScoreBook Gustavus Adolphus Overall Individual Statistics (as of Sep 21, 2018) All games

Rushing	gp	att	gain	loss	net	avg	td	lg	avg	/g
Brayton Finch	3	40	154	5	149	3.7	1	18	49	.7
David Peal	3	15	73	8	65	4.3	1	29	21	.7
Josh Kirk	3	4	15	0	15	3.8	0	11	5	.0
Michael Veldman	3	15	40	27	13	0.9	1	13	4	.3
Rafael Soriano	3	2	6	0	6	3.0	0	5		.0
Nathan Schroepfer	3	2	5	0	5	2.5	0	3	1	.7
Max Kahn	3	1	2	0	2	2.0	0	2	0	.7
Brett Hufendick	1	3	9	7	2	0.7	0	6	2	.0
TEAM	2	1	0	2	-2	-2.0	0	0	-1	.0
Total	3	83	304	49	255	3.1	3	29	85	.0
Opponents	3	150	681	87	594	4.0	6	41	198	.0
Passing	gp			np-att-in		ct	yds	td	lg	avg/g
Michael Veldman	3	123.63		-110-3	53		713	7	50	237.7
Brett Hufendick	1	158.80		1-1-0	10		7	0	7	7.0
Total	3	123.95		-111-3	54		720	7		240.0
Opponents	3	121.36	38	8-76-1	50	.0	473	5	43	157.7
_								,		
Receiving	gp	no.	yds	avg	td	lg				
Brice Panning	3	15	313	20.9	0	50	104			
Brayton Finch	3	13	109	8.4	4	20	36			
Josh Kirk	3	11	88	8.0	1	19	29			
Ellis Hirman	3	6	106	17.7	1	26	35			
Ethan Sindelir	3	5	30	6.0	0	8	10			
Todd Johnson	3	4	30	7.5	0	18	10			
Charles Wachtler	3	2	15	7.5	0	14	5			
Rafael Soriano	3	1	12	12.0	0	12	4			
Michael Hensch	3	1	9	9.0	0	9	3			
Nathan Schroepfer	3	1	6	6.0	0	6	2			
Hunter O'Bert	2	1	2	2.0	1	2	1.	_		
Total	3	60	720	12.0	7	50				
Opponents	3	38	473	12.4	5	43	157.	.7		

Punt Returns	no.	yds	avg	td	lg
Dutch Claybaugh	1	5	5.0	0	2
Avery Bachman	1	13	13.0	0	13
Total	2	18	9.0	0	13
Opponents	2	11	5.5	0	14
Interceptions	no.	yds	avg	td	lg
Jordan Kahlow	1	0	0.0	0	
Total	1	0	0.0	0	00
Opponents	3	5	1.7	0	4
Kick Returns	no.	yds	avg	td	lg
Josh Kirk	4	111	27.8	0	35
Ellis Hirman	4	77	19.2	0	24
Dutch Claybaugh	3	39	13.0	0	19
Avery Bachman	3	74	24.7	0	34
Noah Decker	1	0	0.0	0	0
Total	15	301	20.1	0	35
Opponents	11	182	16.5	0	23
Fumble Returns	no.	yds	avg	td	lg
Total	0	0	0.0	0	0
Opponents	0	0	0.0	1	0

The Automated ScoreBook Gustavus Adolphus Overall Defensive Statistics (as of Sep 21, 2018) All games

				Та	ckles		Sacks	Pass	defens	e	Fumbles		blkd	
#	Defensive Leaders	gp	ua	а	tot	tfl/yds	no-yds	int-yds	brup	qbh	rcv-yds	ff	kick	saf
27	Matt Berkner	3	6	27	33	1.0-2								
14	Jake Boykin	3	4	19	23	2.0-3	0.5-2					1		
3	Ben Rengel	3	5	14	19	4.5-29	2.0-24			2	1-0			
32	Avery Bachman	3	4	14	18				1	2				
2	Jordan Kahlow	3	9	7	16			1-0	1					
25	Brady Miller	3	3	12	15	1.0-2			2					
16	Zachary Jakes	3	3	10	13	1.0-4								
22	John Krohn	3	1	11	12	0.5-1	0.5-1							
1	Kaleb Scott	3	6	5	11				2					
47	Tamir Beeler	3	5	6	11	1.0-8	1.0-8					1		
23	Dutch Claybaugh	3	4	6	10				1					
7	Kolt Gorg	3	2	8	10									
93	Zeke Erickson	3	3	7	10	1.5-2								
54	Sam Jones	3	1	9	10	1.5-3						1		
98	Michael Hensch	3	2	7	9	1.0-1								
57	Nicholas Jacques	3	1	8	9									
24	Matthew Montplaisir	3	2	6	8				1					
33	Tanner Sparrow	3	2	6	8	1.5-2								
41	Noah Decker	3	2	6	8							1		
26	Landon Rauen	3	2	5	7									
11	Taylor MacDonald	3		7	7	1.5-3								
40	Jake Krull	3	3	2	5	1.0-1								
36	Austin Fest	3	2	2	4									
21	Clifford McDonald	3	1	2	3									
17	Todd Johnson	3	1	2	3									
52	Jake Sorenson	3		2	2									
12	Chance Prejean	1		1	1									
28	August Raarup	3		1	1									
31	Ezekiel Sundberg	2		1	1									
45	Avery Troy	1	1		1									
30	Max Kahn	3		1	1									
18	Carter Kopet	1		1	1									
19	Charles Wachtler	3		1	1									
84	Ellis Hirman	3	1		1									
TM	TEAM	2	1		1							1		
	Total	3	77	216	293	19-61	4-35	1-0	8	4	1-0	5		
	Opponents	3	71	126	197	14-50	6-28	3-5	15	1	4-0	2	2	

The Automated ScoreBook Gustavus Adolphus Team Game-by-Game (as of Sep 21, 2018) All games

TEAM STATISTICS

			Rushing	g		F	Receivir	ng		Pas	sing			Kic	k Reti	urns		Pu	nt Reti	urns		tot
Date	Opponent	no.	yds	td	lg	no.	yds	td	lg	cmp-att-int	yds	td	lg	no.	yds	td	lg	no.	yds	td	lg	off
Sep 1	at Martin Luther	24	106	2	29	20	248	3	43	20-35-0	248	3	43	4	74	0	34	2	18	0	13	354
Sep 08	STOUT	29	98	1	18	20	210	2	26	20-41-2	210	2	26	4	111	0	35	0	0	0	0	308
Sep 15	SAINT JOHN'S	30	51	0	7	20	262	2	50	20-35-1	262	2	50	7	116	0	24	0	0	0	0	313
		83	255	3	29	60	720	7	50	60-111-3	720	7	50	15	301	0	35	2	18	0	13	975
Opponent	S	150	594	6	41	38	473	5	43	38-76-1	473	5	43	11	182	0	23	2	11	0	14	1067

Games: 3 • Avg/rush: 3.1 • Avg/catch: 12.0 • Pass effic: 123.95 • KR avg: 20.1 • PR avg: 9.0 • All purpose avg/game: 431.3 • Total offense avg/gm: 325.0

			Та	ckles		Sacks	Fun	nble	Pass I	Defens	e	blkd	PAT A	Attempt	s		off	
Date C	Opponent	ua	а	total	tfl-yds	no-yds	ff	fr-yds	int-yds	qbh	brup	kick	kick	rush	rcv	saf	t/o	pts
Sep 1 a	at Martin Luther	39	76	115	9.0-19	1.0-8	3	1-0	0-0	4	4	0	2-2	0	0	0	6	32
Sep 08 S	STOUT	24	68	92	5.0-22	1.0-16	1	0-0	1-0	0	3	0	2-3	0	0	0	0	23
Sep 15 S	SAINT JOHN'S	14	72	86	5.0-20	2.0-11	1	0-0	0-0	0	1	0	1-2	0	0	0	0	13
		77	216	293	19.0-61	4.0-35	5	1-0	1-0	4	8	0	5-7	0	0	0	6	68
Opponent	ts	71	126	197	14.0-50	6.0-28	2	4-0	3-5	1	15	2	11-12	0	0	0	24	89

				Pun	ting					Field	Goals			Ki	ckoffs		
Date Opponent	no.	yds	avg	long	blkd	tb	fc	50+	i20	md-att	long	blkd	no.	yds	avg	tb	ob
Sep 1 at Martin Luther	3	125	41.7	49	0	0	0	0	2	0-0	0	0	6	319	53.2	0	0
Sep 08 STOUT	7	194	27.7	39	0	0	2	0	3	1-1	32	0	4	228	57.0	1	1
Sep 15 SAINT JOHN'S	4	154	38.5	49	0	0	1	0	0	0-1	0	1	3	170	56.7	0	0
	14	473	33.8	49	0	0	3	0	5	1-2	32	1	13	717	55.2	1	1
Opponents	14	426	30.4	43	0	1	2	0	4	2-4	30	0	16	916	57.2	1	0

2018 GAME RECAPS



It took some time for the Gustavus football team to find its footing Saturday in the season opener at Martin Luther College, but after trailing by two at halftime the Gusties made the necessary adjustments to outscore the Knights 14-0 in the final 30 minutes and came out on top 32-20.

"The adjustment in the second half really had to take place within our hearts," Head Coach Peter Haugen said. "We were really jacked up at the beginning of the game and I thought we were going to come out strong, and we did in the first minute of the game, but it may have gotten us a little complacent. You have to give Martin Luther credit. They gave us some more man coverage than we anticipated, but we made a couple adjustments there and settled down in the second half."

Martin Luther established its rushing game with 223 yards on the ground, but the Gustie defense limited the Knights to 84 yards through the air. Conversely, the Gusties had more success in the passing game with 248 yards compared to 106 yards on the ground for a total of 354 yards.

On the first play from scrimmage, the Gustie defense forced and recovered a fumble, which turned into six points four plays later on a three-yard rushing touchdown by Brayton Finch (Jr., Mount Morris, III.). But the majority of the first half belonged to the home team as it responded with three touchdowns over its next six drives. A 70-yard scoring drive gave MLC a 7-6 lead with 11:47 left in the first quarter. The Knights increased their lead to 13-6 on their next possession with a 10-play, 65-yard drive.

Early in the second quarter, Gustavus brought the score within one after a seven-play 67yard drive, capped by a Michael Veldman (Sr., Becker, Minn.) to Hunter O'Bert (So., Eden Prairie, Minn.) two-yard touchdown pass. But the Knights answered right back by recovering a muffed punt and driving 23 yards in six plays to increase their lead to 20-12 with 2:27 left in the half.

The Gusties were able to put together a nine-play, 66-yard scoring drive on their last possession of the half as Veldman connected with Finch on a four-yard strike to make the score 20-18 at halftime.

After trading three-and-outs to start the third quarter, Gustavus got the ball back at the Martin Luther 20 ensuing a six-yard punt. On the next play, Veldman once again found Finch, this time down the left side for a 20-yard touchdown. The scoring play gave the Black and Gold a lead they would not relinquish.

After the Finch touchdown, the Knights had four more possessions, but each ended with Gustavus getting the ball back. Late in the third quarter, Veldman capped a six-play, 82-yard drive by lowering his shoulder for a six-yard touchdown run, making the score 32-20 which

would stand for the remainder of the game.

Martin Luther had 48 offensive plays in the second half, but the Gustie defense did not allow a score in the final 30 minutes. The Knights saw some success on third down, converting 11of-23 chances along with 3-of-7 fourth downs. Gustavus was 5-for-10 on third down.

Veldman finished the day completing 20-of-35 passes for 248 yards and three touchdowns along with running one across the goal stripe. Brice Panning (Jr., Hamburg, Minn.) was his top target with seven catches for 143 yards and a long of 43. Finch had a productive day both on the ground and in the aerial attack with 13 carries for 57 yards and a touchdown along with four receptions for 43 yards and two scores. Matt Berkner (Sr., Sleepy Eye, Minn.) led the defense with 11 tackles.

"We need to do a better job of taking care of the ball. That's key," Haugen said. "And we need to be better at the tackle point. We had a few opportunities to get them into fourth down and we just need to wrap up there."

							GAC		4LC			
		Score					32		20			
		FIRST	DOW	NS			17		22			
		RUSHE	S-YA	RDS (NET)	24-106	64-	223			
		PASSI	NG YE	DS (N	ET)		248		84			
		Passes					35-20-0	26-1	2-0			
		TOTAL				S-YAR			307			
		Fumble				• • • • •	0-0	50	0-0			
		Punt Re					2-18		0-0			
		Kickoff					4-74	6	106			
		Interce				rde	0-0	0	0-0			
		Punts (lus	3-41.7	5.1	26.6			
		Fumble			,,		3-3	J-2	6-1			
		Penaltie					6-55		-32			
		Possess					21:48		3:12			
		Third-D					5 of 10	11 0				
		Fourth-					0 of 2	3	of 7			
		Red-Zo	ne Sco	pres-C	nanc	es	5-6		2-3			
C							Mantin Luthan					
Gustavus Adol	pnus						Martin Luther					
Rushing	No. G	ain Loss	5 Net	t TD	Lg .	Avg	Rushing	No. G	ain Los	s Ne	at TD	Lg Avg
Brayton Finch	13	59 2			15	4.4	Austin DeNoyer	26			94 2	23 3.6
David Peal	4	35 1			29	8.5	Elliott Butler	12				23 5.6
Michael Veldman	1	6 (6	6.0	Zach Bloomquist	15	41 1	4 2	27 1	15 1.8
Nathan Schroepfer	r 2	5 () 5	5 0	3	2.5	Nate Stein	8	26	0 2	26 0	4 3.2
Passing	C-A		'ds T	D Lor	ng S	ack	Passing	C-A	-I '	r∕ds '	TD Lor	ng Sack
Michael Veldman	20-3	5-0 2	48	3 4	43	0	Zach Bloomquist	12-2	6-0	84	0 2	21 1
Receiving		Yards	TD	Long			Receiving		Yards	TD	Long	
Brice Panning	7	143	0	43			Josh Arndt	6	51	0	21	
Brayton Finch	4	43	2	20			Austin DeNoyer	2	14	0	8	
Todd Johnson	3	12	0	8			Mike Radue	2	11	0	8	
Charles Wachtler	2	15	0	14			Schroeder	1	7	0	7	
Punting	No.	Yds A		ong I		тв	Punting	No.	Yds /		Long I	n20 TB
Brayton Finch	3		1.7	49	2	- 10	Ian Paulsen	5		26.6	33	1 0
Didycon mien	5	125 4	1.7	45	2	0	Iun uusen	5	155 2	.0.0	55	1 0
Punt Returns	No.	Yards	TD	Long			Punt Returns	No.	Yards	TD	Long	
Dutch Claybaugh	1	5	0	2						-		
Avery Bachman	1	13	0	13								
Kick Returns		Yards	TD	Long			Kick Returns		Yards	TD	Long	
Avery Bachman	3	74	0	34			Elliott Butler	5	89	0	21	
Noah Decker	1	0	0	0			Chernohorsky	1	17	0	17	
Tackles		T	Sac		TFL		Tackles		Total	6-	cks	TFL
Matt Berkner	UA-A 2-9			<u>ks</u>).0	0.0		Ian Paulsen	7-2	9		0.0	0.0
Jake Bovkin	2-9	11 8		0.0	1.0		Joe Herrewig	6-2	8		0.0	0.0
Jordan Kahlow	2-0 5-1	6		0.0	0.0		Tristan Pankow	4-2	6		0.0	0.0
Tamir Beeler	4-2	6		.0	1.0		Kieselhorst	2-3	5		0.0	0.0
	4-2	0	1		1.0	,	NIESEIIIUISL	2-5	5		0.0	0.0
Qtr Time	Scoring	Play										V-H
1st 14:00			-inch	3 vd ri	in (S	awver	Johnson rush failed),	4-29.0	·51			6 - 0
11:47							0 Otto kick), 6-70 2:0					6 - 7
04:16							h Otto kick failed), 1		00			6 - 13
2nd 09:51							(Michael Veldman pass faile					12 - 13
02:27							Otto kick), 6-23 2:21		.24			12 - 13
00:04							(Michael Veldman pass into		16			12 - 20
3rd 12:58							n (Sawyer Johnson kick), 1-2		.10			25 - 20
02:46							er Johnson kick), 6-8					23 - 20
02.40	JAC -	and a character t	ciuille	o yi	aruli	Juny	C. Somison Kick), 0-0	2.00				22 20

2018 GAME RECAPS

Despite holding a 17-0 lead though 43 minutes of play Saturday, the Gustavus football team suffered a deflating 24-23 overtime loss to UW-Stout in the home opener. The Blue Devils scored the game-tying touchdown with eight seconds remaining in regulation, scored a touchdown on their first overtime possession, and blocked the would-be game-tying extra point to complete the improbable comeback.

UW-Stout outgained the Gusties 351-308 with 182 rushing yards. Gustavus totaled 210 yards through the air and 98 on the ground.

The first quarter proved to be a defensive battle with both Gustavus drives ending on punts, while two UW-Stout drives ended on missed field goals of 47 and 45 yards.

It wasn't until the Gusties' fifth possession that they found the endzone on a 14-yard touchdown pass from Michael Veldman (Sr., Becker, Minn.) to Brayton Finch (Jr., Mount Morris, III.) with 6:10 remaining in the first half. The Gusties took a 10-0 lead on their next drive as Sawyer Johnson's (Jr., Mounds View, Minn.) 32-yard field goal went through the uprights.

Gustavus's defense held UW-Stout scoreless on all six of its first half drives, which included 30 plays.

The home team gained a 17-0 advantage on its first drive of the second half as David Peal (Fy., Worcester, Mass.) capped an eight-play, 45-yard series with a five-yard touchdown run. The bend-but-don't break Gustie defense finally gave up a field goal with 1:54 left in the third quarter.

On their first drive of the fourth quarter, the Blue Devils found the endzone for the first time on a 15-yard pass to make the score 17-10. Each team ended their next drives on punts before the Gusties drove 58 yards in nine plays and were threatening to score, but the momentum quickly turned as the visitors intercepted a pass at their own 32-yard line. The Blue Devils proceeded to go 64 yards in 17 plays, capped by a four-yard touchdown pass with eight seconds on the clock, forcing overtime.

UW-Stout started overtime with a touchdown after five plays. The Gusties immediately answered with a 25-yard touchdown strike from Veldman to Ellis Hirman (Sr., Zumbrota, Minn.), but the extra point was blocked to end the game.

Veldman completed 20-of-41 passes for 210 yards, two touchdowns, and two interceptions. Finch was the top target with six catches for 51 yards and a touchdown. The junior tight end also rushed a team-high 16 times for 75 yards. Josh Kirk (Jr., Garvin, Minn.) posted 128 all-purpose yards, highlighted by 111 kick return yards. Matt Berkner (Sr., Sleepy Eye, Minn.) led the defense for the second straight game, totaling 12 tackles.

Quickie Statistics (Final) STOUT vs Gustavus Adolphus (Sep 08, 2018 at St. Peter, Minn.)

		Scor FIRS	ST D	OWN				24 22		23 20				
		FIRS	ST D							20				
		RUS	HES	VAD	nc /									
				- TAK	DS (NET)	48-182	29	9-98				
		PAS	SING	G YDS	5 (N	ET)		169		210				
				t-Con				31-14-1	41-2	20-2				
		TOT	AL O	FFEN	ISE I	PLA	YS-YAR	DS 79-351	70-	308				
		Fum	ble R	eturn	s-Ya	rds		0-0		0-0				
				ırns-Y				0-0		0-0				
								2-30	4-					
							rds							
					-Avg)			7-					
									1					
		Red-	Zone	Scor	es-C	hanc	es	4-6		3-3				
								Gustavus Adol	phus					
								Rushing						
ter	20	83	27	56	1	15	2.8	Brayton Finch	16	76		75 0		4.7
۱														
														2.2
Graham	1 9	22	0	22	0	8	2.4	karaei Soriano	1	2	U	2 0	2	2.0
	C-A	-I	Yd	s TD	Loi	ng S	Sack	Passing	C-/	A-I	Yds	TD Lo	ng Sa	ack
gerding							0	Michael Veldman	20-4	1-2	210	2	26	3
1	9-1	3-1	10	3 0		43	1							
q	No.	Yard	sТ	DL	.ong			Receiving	No.	Yards	тр	D Long	a	
ier	5	5	3	1	20			Brayton Finch	6	51		1	5	
zalez								Brice Panning			0) 1()	
¢								Ellis Hirman						
mour	1	1	5	1	15			Ethan Sindelir	2	13	C) (3	
	No.	Yds	Ave	Loi	ng 1	in20	тв	Punting	No.	Yds	Avg	Long	In20	тв
agee	5	159						Brayton Finch	7	194	27.7	39	3	0
ī.	1	16	16.0	2	16	0	0							
urns	No.	Yard	sт	DL	ong			Punt Returns	No.	Yards	TD	Long		
			_										-	
					ong 7									
her	1			ŏ	23			JUSH KIK	-		0			
				· · · ·	_			To shite a						
aol														
		-												
			2											
	2.5			0.1	-	0.	•	brady riller	2 4			0.0	5.0	
Time													V-Н	
									44 2:27					
									5					
01:54 12:55									1.45 1-20				3 - 1	
17:32								ding (Drew Pearson kick), 4 g (Drew Pearson kick), 17-6					17 - 1	
00.00									4 2.41					
00:08													24 - 1	17
00:08 15:00 00:00	STOUT	- K. C	Carpe	nter :	1 yd	run	(Drew P	earson kick), 5-25 ((Sawyer Johnson kick block	0:00	00			24 - 1 24 - 2	
	erding Graham erding g g mour iggee iums urns urns gel iiller Time 06:10 00:02 99:52	ter 20 8 perding 5 Graham 9 C-A 9 C-A 9 1 9 1 9 1 0 1 0 0 0 0 0 0 0 1 0 0 0 0 0 0 0 0 0 0 0 0 0	Inter Punt Fum Pene Poss Thir Four Red ter 20 83 Fording 5 40 Fording	Intercept Funds (NK, Funds (NK, Funds (NK, Funds (NK, Possession Third-Down Fourth-Dr. Red-Zone ter 20 83 27 i- 63 i- 20 C-A-I Yde gending 5-18-0 i- 92 O C-A-I gending 5-13-0 i- 13-1 gending 5-13-0 i- 13-1 gending 5-13-0 i- 13-1 gending 5-13-0 i- 13-1 gending 5-13-1 i- 159 i- 1 i-	Interception R: Fumbles-Lost Functs (Number Fumbles-Lost Penables-Vard Possession Tim Third-Down Co Fourth-Down Co Red-Zone Score Graham 9 22 C-A-I Yds TD Graham 9 22 0 gene 5 1 Graham 9 22 0 2 C-A-I Yds TD 1 gee 5 1 16 alez 3 44 0 gee 5 159 3 mour 1 15 1 Umms No. Yards <td< td=""> L umms No. Yards TD L umms No. Yards TD L</td<>	Interception Return Fumbles-Lost Punts (Number-Awg Fumbles-Lost Penaltics-Vards Possession Time Third-Down Conver Routh-Down Conver Formatics-Vards Possession Time Carl Loss No. Gain Loss Net Conver Formatics-Vards Possession Time Gain Loss No. Gain Loss No. Gain Loss Vards Possession Graham 9 - 20 22 C-A-I Yes 9 - 13-1 105 106 115 No. Yards TD No. Yards TD Yes 115 No. Yards TD Yes 116 16 17 17 18 116 10 110 11	Punts (Number-Avg) Fumbles-Lost Penalties-Vards Penalties-Vards Possession Time Third-Down Conversion Fourth-Down Conversion Red-Zone Scores-Chance No. Gain Loss Net TD Eter 20 8 3 9 20 20 20 9 20 9 20 9 20 9 20 9 20 9 20 9 20 9 13-1 108 0 9 13-1 108 0 1 15 1 1 1 1 1 1 1 1 1 1 1 1 1 1 1 1 1 1 1 1 1 1 <td>$\begin{tabular}{ c c c c c c c } \hline Interception Returns-Yards \\ Fumbles-Lost \\ Penaltics-Yards \\ Penaltics-Yards \\ Possession Time \\ Third-Down Conversions \\ Fourth-Down Conversions \\ Red-Zone Scores-Chances \\ \hline Red-Zone Scores \\ \hline Red-Zone Score \\ \hline Red-Zone Score \\ \hline Red-Zone Score \\ \hline Red-Sore \\ \hline Red-Score \\ \hline Re$</td> <td>Interception Returns-Yards 2-4 Punts (Number-Avg) 6-29.2 Furmbles-Lost 3-0 Penatiles-Yards 5-35 Possession Time 30.37 Third-Down Conversions 9 of 20 Fourth-Down Conversions 2 of 2 Red-Zone Scores-Chances 4-6 Monoma Conversions 2 of 2 Red-Zone Scores-Chances 4-6 Monoma Conversions 2 of 2 Red-Zone Scores-Chances Rushing Brayton Finch Brayton Finch ierding 6 63 21 42 0 15 2.2 Josh Kirk Graham 922 0 8 40 1 David Peal Graham 922 0 2.4 Rafeel Soriano Michael Veldman a A. 40 43 1 Brayton Finch ale 3 44 0 3 Brayton Finch ale 3 44 0 3 Brayton Finch alege 5 159 31.8 43 0</td> <td>Interception Returns-Yards 2-4 Punts (Number-Avg) 6-29.2 7. Fumbles-Lost 3-0 Penatics-Yards 5-35 9. Possession Time 30:37 22 Third-Down Conversions 9 of 20 7. Red-Zone Scores-Chances 4-6 4 Start Adolphus Rushing No. C Third-Down Conversions 2 of 2 1 Red-Zone Scores-Chances 4-6 8 Cer 20 83 27 56 1 5.35 10 Graham 9.22 0 2.4 8.4 6 1 1 1 Graham 9.22 0 2.4 Rafe Soriano 1 1 1 a No. Yards TD Long Brayton Finch 6 a 40 0 10 1 1 1 1 1 1 a Add 0 30 3 Brayton Finch 6<td>Interception Returns-Vards 2-4 1-0 Punts (Number-Avg) 6-29.2 7-27.7 Fumbles-Lost 3-0 0-0 Penalties-Vards 5-35 5-45 Possession Time 30:37 29:23 Third-Down Conversions 9 of 20 7 of 17 Fourth-Down Conversions 2 of 2 1 of 1 Red-Zone Scores-Chances 4-6 3-3 Third-Down Conversions 2 of 2 1 of 1 Red-Zone Scores-Chances 2 of 2 1 of 1 Red-Grame 83.27 56 1 15 2.8 Graham 9 22 0 8.40 11 16 Ierding 5 40 0 40 18 8.0 David Peal 5 Graham 922 0 8.0 David Peal 5 17 Graham 9.23 10 43 1 1 1 a No. Yards<td< td=""> Long Baryton Finch 6 5 ale 3</td<></td><td>Interception Returns-Yards 2-4 1-0 Punts (Number-Avg) 6-29.2 7-27.7 Fumbles-Lost 3-0 0-0 Penabiles-Yards 5-35 5-45 Possession Time 30:37 29:23 Third-Down Conversions 2 of 2 1 of 1 Red-Zone Scores-Chances 2 of 2 1 of 1 Red-Zone Scores-Chances 2 of 2 1 of 1 Red-Zone Scores-Chances 2 of 2 1 of 1 Graham 9 of 20 7 of 17 6 Fourth-Down Conversions 2 of 2 1 of 1 0 Ierding 6 63 21 42 0 15 52 Josh Kirk 1 11 0 Ierding 5 40 0 40 18 8.0 David Peal 5 17 6 Graham 9 22 0 22 8 2 7 40 7 40 ger 5 43 1 20 0 1 1 0 ger 5 43 1 20 8 8 0 1 2 0 ger<</td><td>Interception Returns-Yards 2-4 1-0 Punts (Number-Avg) 6-29.2 7-27.7 Fumbles-Lost 3-0 0-0 Penatites-Yards 5-35 5-45 Possession Time 30:37 29:23 Third-Down Conversions 2 of 2 1 of 1 Red-Zone Scores-Chances 4-6 3-3 No. Gain Loss Net TD Lg Avg Rushing No. Gain Loss Net TD fer 20 83 27 56 1 1 2.0 20 10 fl 11 0 10 0 ferding 5 63 1 42 0 15 2.0 Josh Kirk 1 11 11<0</td> 0 2 0 ierding 5 40 0 40 0 18 8.0 David Peal 5 17 6 11 10 0 Graham 9 22 0 20 0 1 8 7 10 2 0 1 anour 1 15 1 20 B</td> <td>Interception Returns-Vards 2-4 1-0 Punts (Number-Avg) 6-29.2 7-27.7 Fumbles-Lost 3-0 0-0 Penabiles-Vards 5-35 5-45 Possession Time 30:37 29:23 Third-Down Conversions 2 of 2 1 of 1 Red-Zone Scores-Chances 2 of 2 1 of 1 Red-Zone Scores-Chances 4-6 3-3 Custavus Adolphus Brayton Finch 16 76 1 7 0 18 ferr 20 83 27 56 1 52.2 Skirk 1 11 0 11 0 11 0 11 0 11 0 11 0 11 0 11 0 11 0 12 0 2 0 2 0 2 0 2 0 2 0 2 0 2 0 2 0 2 0 2 0 2 0 2 0 2 0 2 0 2 0 2 0 2 0 2 0 2 0 2<!--</td--></td>	$\begin{tabular}{ c c c c c c c } \hline Interception Returns-Yards \\ Fumbles-Lost \\ Penaltics-Yards \\ Penaltics-Yards \\ Possession Time \\ Third-Down Conversions \\ Fourth-Down Conversions \\ Red-Zone Scores-Chances \\ \hline Red-Zone Scores \\ \hline Red-Zone Score \\ \hline Red-Zone Score \\ \hline Red-Zone Score \\ \hline Red-Sore \\ \hline Red-Score \\ \hline Re$	Interception Returns-Yards 2-4 Punts (Number-Avg) 6-29.2 Furmbles-Lost 3-0 Penatiles-Yards 5-35 Possession Time 30.37 Third-Down Conversions 9 of 20 Fourth-Down Conversions 2 of 2 Red-Zone Scores-Chances 4-6 Monoma Conversions 2 of 2 Red-Zone Scores-Chances 4-6 Monoma Conversions 2 of 2 Red-Zone Scores-Chances Rushing Brayton Finch Brayton Finch ierding 6 63 21 42 0 15 2.2 Josh Kirk Graham 922 0 8 40 1 David Peal Graham 922 0 2.4 Rafeel Soriano Michael Veldman a A. 40 43 1 Brayton Finch ale 3 44 0 3 Brayton Finch ale 3 44 0 3 Brayton Finch alege 5 159 31.8 43 0	Interception Returns-Yards 2-4 Punts (Number-Avg) 6-29.2 7. Fumbles-Lost 3-0 Penatics-Yards 5-35 9. Possession Time 30:37 22 Third-Down Conversions 9 of 20 7. Red-Zone Scores-Chances 4-6 4 Start Adolphus Rushing No. C Third-Down Conversions 2 of 2 1 Red-Zone Scores-Chances 4-6 8 Cer 20 83 27 56 1 5.35 10 Graham 9.22 0 2.4 8.4 6 1 1 1 Graham 9.22 0 2.4 Rafe Soriano 1 1 1 a No. Yards TD Long Brayton Finch 6 a 40 0 10 1 1 1 1 1 1 a Add 0 30 3 Brayton Finch 6 <td>Interception Returns-Vards 2-4 1-0 Punts (Number-Avg) 6-29.2 7-27.7 Fumbles-Lost 3-0 0-0 Penalties-Vards 5-35 5-45 Possession Time 30:37 29:23 Third-Down Conversions 9 of 20 7 of 17 Fourth-Down Conversions 2 of 2 1 of 1 Red-Zone Scores-Chances 4-6 3-3 Third-Down Conversions 2 of 2 1 of 1 Red-Zone Scores-Chances 2 of 2 1 of 1 Red-Grame 83.27 56 1 15 2.8 Graham 9 22 0 8.40 11 16 Ierding 5 40 0 40 18 8.0 David Peal 5 Graham 922 0 8.0 David Peal 5 17 Graham 9.23 10 43 1 1 1 a No. Yards<td< td=""> Long Baryton Finch 6 5 ale 3</td<></td> <td>Interception Returns-Yards 2-4 1-0 Punts (Number-Avg) 6-29.2 7-27.7 Fumbles-Lost 3-0 0-0 Penabiles-Yards 5-35 5-45 Possession Time 30:37 29:23 Third-Down Conversions 2 of 2 1 of 1 Red-Zone Scores-Chances 2 of 2 1 of 1 Red-Zone Scores-Chances 2 of 2 1 of 1 Red-Zone Scores-Chances 2 of 2 1 of 1 Graham 9 of 20 7 of 17 6 Fourth-Down Conversions 2 of 2 1 of 1 0 Ierding 6 63 21 42 0 15 52 Josh Kirk 1 11 0 Ierding 5 40 0 40 18 8.0 David Peal 5 17 6 Graham 9 22 0 22 8 2 7 40 7 40 ger 5 43 1 20 0 1 1 0 ger 5 43 1 20 8 8 0 1 2 0 ger<</td> <td>Interception Returns-Yards 2-4 1-0 Punts (Number-Avg) 6-29.2 7-27.7 Fumbles-Lost 3-0 0-0 Penatites-Yards 5-35 5-45 Possession Time 30:37 29:23 Third-Down Conversions 2 of 2 1 of 1 Red-Zone Scores-Chances 4-6 3-3 No. Gain Loss Net TD Lg Avg Rushing No. Gain Loss Net TD fer 20 83 27 56 1 1 2.0 20 10 fl 11 0 10 0 ferding 5 63 1 42 0 15 2.0 Josh Kirk 1 11 11<0</td> 0 2 0 ierding 5 40 0 40 0 18 8.0 David Peal 5 17 6 11 10 0 Graham 9 22 0 20 0 1 8 7 10 2 0 1 anour 1 15 1 20 B	Interception Returns-Vards 2-4 1-0 Punts (Number-Avg) 6-29.2 7-27.7 Fumbles-Lost 3-0 0-0 Penalties-Vards 5-35 5-45 Possession Time 30:37 29:23 Third-Down Conversions 9 of 20 7 of 17 Fourth-Down Conversions 2 of 2 1 of 1 Red-Zone Scores-Chances 4-6 3-3 Third-Down Conversions 2 of 2 1 of 1 Red-Zone Scores-Chances 2 of 2 1 of 1 Red-Grame 83.27 56 1 15 2.8 Graham 9 22 0 8.40 11 16 Ierding 5 40 0 40 18 8.0 David Peal 5 Graham 922 0 8.0 David Peal 5 17 Graham 9.23 10 43 1 1 1 a No. Yards <td< td=""> Long Baryton Finch 6 5 ale 3</td<>	Interception Returns-Yards 2-4 1-0 Punts (Number-Avg) 6-29.2 7-27.7 Fumbles-Lost 3-0 0-0 Penabiles-Yards 5-35 5-45 Possession Time 30:37 29:23 Third-Down Conversions 2 of 2 1 of 1 Red-Zone Scores-Chances 2 of 2 1 of 1 Red-Zone Scores-Chances 2 of 2 1 of 1 Red-Zone Scores-Chances 2 of 2 1 of 1 Graham 9 of 20 7 of 17 6 Fourth-Down Conversions 2 of 2 1 of 1 0 Ierding 6 63 21 42 0 15 52 Josh Kirk 1 11 0 Ierding 5 40 0 40 18 8.0 David Peal 5 17 6 Graham 9 22 0 22 8 2 7 40 7 40 ger 5 43 1 20 0 1 1 0 ger 5 43 1 20 8 8 0 1 2 0 ger<	Interception Returns-Yards 2-4 1-0 Punts (Number-Avg) 6-29.2 7-27.7 Fumbles-Lost 3-0 0-0 Penatites-Yards 5-35 5-45 Possession Time 30:37 29:23 Third-Down Conversions 2 of 2 1 of 1 Red-Zone Scores-Chances 4-6 3-3 No. Gain Loss Net TD Lg Avg Rushing No. Gain Loss Net TD fer 20 83 27 56 1 1 2.0 20 10 fl 11 0 10 0 ferding 5 63 1 42 0 15 2.0 Josh Kirk 1 11 11<0	Interception Returns-Vards 2-4 1-0 Punts (Number-Avg) 6-29.2 7-27.7 Fumbles-Lost 3-0 0-0 Penabiles-Vards 5-35 5-45 Possession Time 30:37 29:23 Third-Down Conversions 2 of 2 1 of 1 Red-Zone Scores-Chances 2 of 2 1 of 1 Red-Zone Scores-Chances 4-6 3-3 Custavus Adolphus Brayton Finch 16 76 1 7 0 18 ferr 20 83 27 56 1 52.2 Skirk 1 11 0 11 0 11 0 11 0 11 0 11 0 11 0 11 0 11 0 12 0 2 0 2 0 2 0 2 0 2 0 2 0 2 0 2 0 2 0 2 0 2 0 2 0 2 0 2 0 2 0 2 0 2 0 2 0 2 0 2 </td



In the first home night game since 1988, the Gustavus football team dropped a 45-13 decision to No. 9 Saint John's on Saturday night at Saint Peter High School's Floyd B. Johnson Memorial Field. The Gusties drop to 1-2 overall and 0-1 in the MIAC, while the Johnnies move to 2-0 overall and 1-0 in the league. The game was moved back to 7 p.m. from 1 p.m. due to afternoon heat and humidity levels that would have warranted significant delays.

A 15-yard throw-back pass from Michael Veldman (Sr., Becker, Minn.) to Brayton Finch (Jr., Mount Morris, III.) midway through the second quarter brought the Gustie deficit to 17-13, but the Johnnies were able to add another touchdown with 2:24 remaining in the half and held the home team scoreless the rest of the way. A 92-yard blocked field goal return for a touchdown put the game out of reach early in the fourth.

"In the fourth quarter, we need to kick a field goal and that gets us within two scores, but it gets blocked and goes back the other way. There are some holes in our kicking game right now," Head Coach Peter Haugen said. "Our kick coverage was spectacular tonight. Kickoff return was okay and we punted okay, but the PAT and field goals have been inconsistent so we'll have to figure that out."

Tonight's result may not have been favorable for Gustavus, but it was more than a game. It was an event that brought together the Gustavus and Saint Peter communities. Gusties and "townies," the affectionate name for the locals, enjoyed an atmosphere that may never happen again. It was the first night game Gustavus has hosted since Sept. 10, 1988 when it beat UW-Superior 45-14 under the lights of old Hollingsworth Field.

Gustavus and Saint Peter High School also rekindled a field-sharing use that dates back 89 years. Gustavus had the first lighted football field in Minnesota (and perhaps the Midwest) and played the first night game in 1929. That same year, Saint Peter High School used the field and gained the honor of playing the first night high school game in Minnesota.

Under Saturday night's lights, the Gusties scored their first touchdown of the day on their second drive as Veldman found Josh Kirk (Jr., Garvin, Minn.) on a five-yard pass, capping a nine-play, 75-yard drive highlighted by a 50-yard Brice Panning (Jr., Hamburg, Minn.) reception.

The Johnnies carried a 24-13 lead into halftime and outscored the home team 21-0 in the second half. Saint John's outgained the Black and Gold 409-313. Gustavus did well on third down, converting on 10-of-18 opportunities.

Veldman completed 19-of-34 passes for 255 yards, two touchdowns, and an interception. Kirk hauled in a game-high eight receptions for 63 yards and a score, while Panning made four catches for 140 yards. David Peal (Fy., Worcester, Mass.) led a pedestrian rushing attack with six carries for 20 yards. For the third consecutive game, Matt Berkner (Sr., Sleepy Eye, Minn.) led the defense with 10 tackles.

"I'm proud of the way our guys competed all day long," Haugen said. "No question that we've improved from week one. We just need to eliminate mistakes."

Quickie Statistics (Final) #9 Saint John's vs Gustavus Adolphus (Sep 15, 2018 at St. Peter, Minn.)

		UCS	GAC	
	Score	45	13	
	FIRST DOWNS	21	18	
	RUSHES-YARDS (NET) PASSING YDS (NET)	38-189 220	30-51 262	
	Passes Att-Comp-Int	19-12-0	35-20-1	
	TOTAL OFFENSE PLAYS-YAR		65-313	
	Fumble Returns-Yards	0-0	0-0	
	Punt Returns-Yards	2-11	0-0	
	Kickoff Returns-Yards	3-46	7-116	
	Interception Returns-Yards	1-1	0-0	
	Punts (Number-Avg)	3-39.3	4-38.5	
	Fumbles-Lost	1-0	1-1	
	Penalties-Yards	7-64	3-30	
	Possession Time	32:48	27:12	
	Third-Down Conversions	5 of 11	10 of 18	
	Fourth-Down Conversions	2 of 2	1 of 1	
	Red-Zone Scores-Chances	2 01 2	2-4	
Saint John's Rushing	No Coin Loop Not TD La Ave	Gustavus Adol		
Jackson Erdmar	No. Gain Loss Net TD Lg Avg n 8 65 11 54 0 41 6.8	Rushing David Peal	No. Gain Los 6 21	s Net TD Lg Avg 1 20 0 7 3.3
Kenneth Udoibo		Bravton Finch	11 19	2 17 0 7 1.5
Adam Essler	11 43 5 38 0 8 3.5	Michael Veldman	8 20 1	
Kai Barber	9 34 4 30 0 14 3.3	Josh Kirk		0 4 0 4 2.0
Passing	C-A-I Yds TD Long Sack	Passing	C-A-I	rds TD Long Sack
Jackson Erdmar		Michael Veldman		255 2 50 3
	12-19-0 220 5 42 2	Brett Hufendick	1-1-0	7 0 7 0
Receiving	No. Yards TD Long	Receiving	No. Yards	TD Long
Will Gillach	3 55 0 27	Josh Kirk	8 63	1 16
Joey Eckhoff	2 61 1 42	Brice Panning	4 140	0 50
Andrew VanErp	2 24 0 19	Ethan Sindelir	3 17	0 7
Jared Streit	1 30 1 30	Brayton Finch	3 15	1 15
Punting Naufahu Aniton	No. Yds Avg Long In20 TB 3 118 39.3 41 1 1	Punting Brayton Finch	No. Yds 4 4 154 3	Avg Long In20 TE
Punt Returns Max Jackson	No. Yards TD Long 2 11 0 14	Punt Returns	No. Yards	TD Long
Kick Returns	No. Yards TD Long	Kick Returns	No. Yards	TD Long
Brandon Beran	ek 1 5 0 5	Ellis Hirman	4 77	0 24
Adam Essler	1 20 0 20	Dutch Claybaugh	3 39	0 19
Tackles	UA-A Total Sacks TFL	Tackles	UA-A Total	Sacks TFL
Ted Kalina	1-7 8 0.5 1.5	Matt Berkner	1-9 10	0.0 1.0
Max Jackson	4-3 7 0.0 0.0	Ben Rengel	1-5 6	1.0 1.5
Alex Sais	3-4 7 0.0 0.0	Zachary Jakes	1-5 6	0.0 1.0
DPietruszewski	3-4 7 1.0 1.0	Avery Bachman	1-5 6	0.0 0.0
Qtr Time	Scoring Play			V- Н
1st 07:51		(Zach Banwick kick) 6-/// 3-0	18	7 - 0
04:10				7 - 6
				10 - 6
02.14			2-33	10 - 6
02:14		an (Brauton Finch kick), 3-43.	3.26	17 - 0
2nd 13:03				
2nd 13:03 09:32				
2nd 13:03 09:32 02:24	SJU - Joey Eckhoff 42 yd pass from Jackson Erdman	n (Zach Barwick kick), 7-68 4		24 - 13
2nd 13:03 09:32 02:24 3rd 11:06	SJU - Joey Eckhoff 42 yd pass from Jackson Erdman SJU - Kenneth Udoibok 1 yd run (Zach	n (Zach Barwick kick), 7-684 Barwick kick), 5-30	2:40	31 - 13
2nd 13:03 09:32 02:24	SJU - Joey Eckhoff 42 yd pass from Jackson Erdman SJU - Kenneth Udoibok 1 yd run (Zach SJU - Ryan LaCasse 92 yd blocked FG	n (Zach Barwick kick), 7-684 Barwick kick), 5-30 return (Zach Barwick	2:40 kick)	