

www.gustavus.edu/athletics/hky

@GustieAthletics

2016-17 GUSTAVUS SCHEDULE

DATE OPPONENT	TIME/RESULT
10/28 Saint John's (MIAC Showcase)	L 2-5
10/29 St. Olaf (MIAC Showcase)	W 4-1
11/4 NO. 1 UW-STEVENS POINT	T 3-3 (OT)
11/5 UW-Stout	L 1-2
11/11 UNIVERSITY OF ST. THOMAS*	L 1-3
11/12 University of St. Thomas*	L 2-5
11/18 No. 10 Augsburg College*	L 0-3
11/19 NO. 10 AUGSBURG COLLEGE*	L1-2
12/1 Saint John's University*	L1-3
12/3 SAINT JOHN'S UNIVERSITY*	T 2-2 (SW)
12/9 COLLEGE OF ST. SCHOLASTICA (Parents We	ekend) L1-4
12/10 NO. 7 UW-EAU CLAIRE (Parents Weekend) T 2-2 (OT)
1/7 UW-STOUT	T 3-3 (OT)
1/13 UW-Superior	L 3-5
1/14 UW-River Falls	L 1-4
1/20 ST. OLAF COLLEGE*	L 2-3 (OT)
1/21 St. Olaf College*	W 3-2 (OT)
1/27 Concordia College*	L 0-4
1/28 Concordia College*	L 2-3 (OT)
2/3 Saint Mary's University*	L 1-3
2/4 SAINT MARY'S UNIVERSITY*	L 0-2
2/10 Bethel University*	W 6-2
2/11 BETHEL UNIVERSITY*	W 3-0
2/17 Hamline University*	7 p.m.
2/18 HAMLINE UNIVERSITY* (Senior Night)	7:05 p.m.

HOME GAMES in BOLD FACE CAPS; all times Central * MIAC game

GUSTAVUS QUICK FACTS

dosintos a	
Location:	St. Peter, Minnesota
Address:	800 West College Ave.
	St. Peter, MN 56082
Founded:	1862
Enrollment:	2,400
Nickname:	Golden Gusties
School Colors:	Black and Gold
Home Arena:	Don Roberts Ice Rink
Conference:	Minnesota Intercollegiate Athletic
NCAA Affiliation:	NCAA Division III
President:	Rebecca M. Bergman
Athletic Director:	Tom Brown
Assistant Athletic Director	: Jared Phillips
Athletic Trainer:	Troy Banse
Equipment Manager:	Jed Friedrich
Sports Information Direct	or: CJ Siewert
Sports Information Gradu	ate Assistant: Trent Jackson

Brett Petersen HEAD COACH

216-186-49 RECORD AT GAC, 17th SEASON



Corv Lavlin

34-31-14

RECORD AT HU. 3rd SEASON

24

Minnesota Intercollegiate Athletic Conference

St. Paul, Minn.

Oscar Johnson Arena (300) Friday, February 17, 2017

7:00 p.m.

Minnesota Intercollegiate Athletic Conference

St. Peter. Minn.

Don Roberts Ice Rink (1,500) Saturday, February 18, 2017 7:05 p.m.

Live Stats:

https://portal.stretchinternet.com/hamline/ Watch Live:

https://portal.stretchinternet.com/hamline/

Live Stats:

https://gustavus.edu/athletics/hky/LIVE/xlive.htm Watch Live:

https://portal.stretchinternet.com/gac/

SETTING THE SCENE

The Gustavus men's hockey team is set to take on Hamline in its final Minnesota Intercollegiate Athletic Conference series of the season this weekend. Friday's game in St. Paul begins at 7 p.m., while Saturday's game in St. Peter starts at 7:05 p.m. The Gusties enter the series 4-15-4 overall and 3-10-1 in the MIAC after sweeping Bethel last weekend, while the Pipers are 10-8-5 overall and 7-4-3 in the league after tying with Augsburg twice and winning both shootouts.



TWITTER











MEN'S HOCKEY MEDIA CONTACT

Sports Information Director: CJ Siewert

Email: siewert@gustavus.edu • Cell: 507-779-4135 • Office: 507-933-7647



STATISTICAL COMPARISON

Gustavus		Hamline
1.91 (9th)	Goals For	3.35 (3rd)
2.64 (4th)	Goals Against	2.79 (6th)
11/75-14.7% (8th)	Power Play	18/102-17.6% (6th)
16/68-76.5% (9th)	Penalty Kill	13/94-86.2% (2nd)
174 (9th)	Penalty Minutes	344 (2nd)

- 2016-17 overall per game averages with MIAC ranks

THE SERIES

10/26/12

VC	HA	MI	INIT
V 7	ПΑ	М	ш

All-Time Last Meetin Current Stre		97-20-5 L 3-6 (2/20/1 L - 1
Head Coach Record at G	Brett Petersen ustavus vs. Hamline	216-186-49 22-10-4
Head Coach Record at H	Cory Laylin amline vs. Gustavus	34-31-14 1-0-4
Last Ten Date 2/20/16 2/19/16 10/31/15 11/22/14 11/23/13 11/22/13 2/2/13	Location Oscar Johnson Arena Don Roberts Ice Rink Baline, Minn. (MIAC Showcase) Don Roberts Ice Rink Drake Ice Arena Oscar Johnson Arena Don Roberts Ice Rink Don Roberts Ice Rink	5-1-4 <u>Result</u> L 3-6 T 1-1 (SL) T 3-3 T 2-2 T 3-3 W 5-1 W 5-2 W 4-2
2/1/13	Rosemount Community Center	W 7-4

CAREER SCORING VS. HAMLINE

Fogerty Ice Arena

W 2-0

Player	Games	Goals	Assists	<u>Points</u>
Sam Majka	7	2	3	5
Drew Aspinwall	7	1	3	4
Jake Bushey	5	1	2	3
Joncarlo Westerlund	5	1	1	2
Alex Koopmeiners	3	0	2	2
Jared Docken	7	0	1	1
Tim Donohue	5	0	1	1
Colin Hernon	5	0	1	1
Jake McCann	3	0	1	1
Ross Kovacs	3	0	0	0
Will Holtan	3	0	0	0
Evan Erickson	3	0	0	0
Van Sullivan	3	0	0	0
Joe Lindberg	2	0	0	0
Goaltending	Record	Min.	GA	Saves
Erik Johnson	0-0-3	195:00	6	77
Chris Amsden	0-1-1	123:40	7	54

GAME NOTES

GUSTAVUS EMBARKS ON 75TH SEASON OF MEN'S HOCKEY

One of the most storied programs in collegiate men's hockey, Gustavus Adolphus College embarked on its 75th season with an all-time record of 863-641-81 and a mark of 573-436-50 in the Minnesota Intercollegiate Athletic Conference, including 14 league championships. The Gusties have earned a place in the NCAA Division III Tournament six times, which includes a runner-up finish in 2009.

Gustavus first recognized a men's hockey team in 1937 when then Director of Physical Education George Myrum became interested in the sport and raised the funds to sponsor a team. The Gusties fell to Carleton in their first ever intercollegiate game in 1936 and it would take until 1939, the first year Gustavus played on natural ice in the on-campus fieldhouse, for Gustavus to record the first victory in the program's history.

Gustavus went without a hockey team for a few years during World War II and was unable to attract enough players in 1951 and 1963, resulting in lost seasons. But in 1964, Athletics Director Lloyd Hollingsworth asked Don Roberts to restart the program and he accepted even though he had never played or coached hockey prior to taking over the reins of the fledgling Gustavus program. In Roberts' first season at the helm of the hockey program, the Golden Gusties skated to a record of 1-14 before quickly becoming a dominant force in the Minnesota Intercollegiate Athletic Conference (MIAC), securing 12 of the next 13 league titles. Roberts' teams also had success on the national stage, where they finished in the top four at the National Association of Intercollegiate Athletics (NAIA) championships for 10 consecutive years (1968-77). Gustavus finished second at the NAIA championships three times—1972, 1975. and 1977.

After Gustavus joined the NCAA in 1980, Roberts' Gusties would go on to play in the NCAA national tournament seven times, including an appearance in the Frozen Four in 1982 (where they finished third). Roberts coached the Golden Gusties to an overall record of 532-290-25 in 33 seasons (1964-97) and his teams claimed 13 league titles. His 532 wins currently rank 20th all-time across all divisions of college hockey and sixth in Division III.

Under the tutelage of 19 head coaches, the Gusties are nearing the program's 900th win with a winning percentage of .571. Gustavus boasts 46 All-Americans in its 75-season history, including one AHCA Player of the Year in David Martinson (2010).

GUSTAVUS COACHING STAFF

Brett Petersen enters his 17th season as the head coach of the Gustavus Adolphus men's hockey team for the 2016-17 season.

In his 16-year tenure behind the Gustavus bench, Petersen has compiled a 212-171-45 overall record. His 212 wins at Gustavus rank second behind legendary coach Don Roberts. He has been named MIAC Coach of the Year twice, once in 2001-02 after helping the Gusties make the jump from ninth place the year before to a second place finish in the conference, and again in 2009-10 after leading the Gusties to their first MIAC title since 1993. While at Gustavus, Petersen has worked with 18 All-Conference players, three MIAC Player of the Year recipients, eight AHCA All-Americans and one National Player of the Year (David Martinson, 2010).

Petersen, a Roseville, Minn. native, received his Bachelor of Science degree in business administration from the University of Denver in 1992 and his Master of Science degree in athletic administration in 2000 from St. Cloud State

Former men's hockey player Rory Dynan is in his second season as the assistant men's hockey coach at Gustavus. A 2010 graduate of Gustavus, Dynan is a former forward for the Gusties and a native of Maple Plaine, Minn. During his three seasons wearing the three-crowned sweater, Dynan played in 72 games, recording 24 goals and 23 assists for 47 points. Dynan was a member of the 2008-09 team that made it all the way to



GUSTAVUS HOCKEY FACTS

2015-16 Record:	6-14-5
2015-16 MIAC Record/Finish:	5-8-3/Eighth
All-Time Record:	863-643-81
All-Time MIAC Record:	573-438-50
MIAC Championships :	14
All-MIAC Honorees Returning/Lost:	0/0

GUSTAVUS'S 2016-17 RECORD WHEN..

G031AV03 3 2010-17	KECOKO WITEN
At home	1-5-4
On the road	2-9-0
Neutral Site	1-1-0
GAC scores 4 or more goals	2-0-0
GAC scores 3 goals	2-1-2
GAC scores 2 or fewer goals	0-14-2
GAC scores first	3-4-2
Opponent scores first	1-11-2
GAC leads after 1st period	2-0-1
Opponent leads after 1st period	1-8-1
Tied after 1st period	1-6-2
GAC leads after 2nd period	3-0-2
Opponent leads after 2nd period	1-10-1
Tied after 2nd period	0-3-1
Games decided by one goal	1-4-0
Games decided by two goals	0-5-0
Games decided by three goals	2-4-0
Games decided by four or more	1-1-0
GAC scores on the power play	3-3-2
GAC scoreless on the power play	1-11-1
GAC scores two or more PP goals	1-0-1
GAC outshoots opponent	3-5-3
GAC outshot by opponent	1-9-1
Shots equal	0-1-0
Thursday	0-1-0
Friday	1-7-1
Saturday	3-7-3
Sunday	0-0-0
In October In November In December In January In February	1-1-0 0-5-1 0-2-2 1-5-1 2-2-0
Following a win	1-1-1
Following a loss	3-10-2
Following a tie	0-2-0

GAME NOTES

the NCAA Division III championship game. During that remarkable season, Dynan was third on the team with 24 points (eight goals, 16 assists).

LAST SEASON AT A GLANCE

The Gustavus men's hockey team had a down year last season as it posted a 6-14-5 overall record and 5-8-3 mark in the MIAC. The five wins in the MIAC matched the 2014-15 campaign. For the second straight season, the Gusties missed the playoffs after posting a string of 13 consecutive MIAC Playoff appearances as well as a streak of seven straight winning seasons.

Although no Gustie made the MIAC All-Conference Team, Chris Amsden (So., St. Peter, Minn.) was named to the All-Rookie Team. Amsden completed his rookie campaign wearing the three-crowned sweater with 13 games played and 12 starts. He posted a 2.62 goals against average, .911 save percentage, and a 2-8-2 overall record – both his goals against average and save percentage ranked fourth in the MIAC. The local St. Peter product allowed 35 goals and made 358 saves after logging 801:36 between the pipes.

MINNESOTA GROWN

Gustavus' 2016-17 roster includes 28 players, 20 of which hail from the State of Hockey. Seven come from out of state - Russell Barone (Fy., Mohena, III.), Reid Brown (Fy., Superior, Colo.), Garrett Elmore (Fy., Brentwood, Tenn.), Seth Ensor (Fy., Sugar Land, Texas), Ross Kovacs (Sr., Dickinson, N.D.), Van Sullivan (So., Brentwood, Tenn.), and J.T. Walters (Jr., Escondido, Calif.), while one, first-year Axel Hallin, comes from Hovas, Sweden.

PRIOR EXPERIENCE

Twenty-six of the 28 players on this season's roster previously played junior hockey before beginning their collegiate careers. Joe Lindberg (Jr. Excelsior, Minn.) and Nick Sheak (Jr., Woodbury, Minn.) are the only two Gusties to come straight out of high school with no junior hockey experience.

Junior Hockey League - number of Gusties
North American Hockey League (NAHL) - 8
North American Tier III Hockey League (NA3HL) - 7
Eastern Junior Hockey League (EJHL) - 2
Western States Hockey League (WSHL) - 2
Minnesota Junior Hockey League (MNJHL) - 1
Superior International Junior Hockey League (SIJHL) - 1
British Columbia Hockey League (BCHL) - 1
Central Canada Hockey League (CCHL) - 1
American West Hockey League (AWHL) - 1
Northern Ontario Junior Hockey League (NOJHL) - 1

CAPTAIN'S LOG

The 2016-17 Gustavus men's hockey team is led by senior captains Sam Majka (Wayzata, Minn.), Drew Aspinwall (Maple Grove, Minn.) and Jared Docken (Northfield, Minn.). Majka wears the "C" on his Gustie sweater, while Aspinwall and Docken wear the "A." In the 75-year history of Gustavus men's hockey, Majka is the 89th student-athlete to earn the right of wearing a "C" on his Gustavus sweater, as he is now doing for the second straight season.

SENIOR LEADERSHIP

The Gusties have gone from just two seniors last season to eight this year. Sam Majka, Jared Docken, Joncarlo Westerlund, Alex Koopmeiners, Ross Kovacs, Drew Aspinwall, Joe Lindberg, and Erik Johnson are in their final season wearing the Black and Gold.

THE LONG AND WINDING ROAD

To go along with the team's standard 16 Minnesota Intercollegiate Athletic Conference contests, this season's long and winding schedule features non-conference games against teams belonging to the MIAC, WIAC and NCHA. In addition to non-league games against conference foes Saint John's and St. Olaf to begin the season at the MIAC Showcase, Gustavus faces UW-Stevens Point (Nov. 4), UW-Stout (Nov. 5, Jan. 7), UW-Eau



2016-17 MIAC STANDINGS

SCHOOL	POINTS	MIAC	OVERALL
St. Thomas ^	30	9-3-2	11-7-5
Augsburg ^	30	8-1-5	14-3-6
Saint Mary's ^	29	9-6-1	13-9-3
Hamline	26	7-4-3	10-8-5
Concordia	22	6-6-2	12-9-2
Saint John's	20	6-6-2	11-9-3
St. Olaf	18	5-7-2	7-13-3
Gustavus	11	3-10-1	4-15-4
Bethel	6	1-11-2	2-19-2
^ MIAC Playoff qualifier			

2015-16 MIAC AWARDS

Player-of-the-Year

Charlie Adams, Hamline (Sr., Forward, Mahtomedi, Minn.)

Coach-of-the-Year

Chris Brown, Augsburg (10th season)

2016-17 MIAC PRESEASON POLL

Rank	Institution	Total
1	Augsburg (5)	61
2	St. Thomas (2)	57
3	Saint John's (2)	49
4	Saint Mary's	40
5	Concordia	37
6	Gustavus	27
7	Hamline	25
8	St. Olaf	20
9	Bethel	8

USCHO.COM DIII POLL (FEB. 13)

No.	Team	Record	Points	Last Poll
1	Norwich (19)	21-1-3	298	1
2	St. Norbert	18-4-1	278	2
3	Oswego	18-4-1	259	3
4	Wisconsin-Stevens Point (1)	18-4-3	243	4
5	Adrian	16-5-2	188	8
6	Wisconsin-Eau Claire	16-6-3	170	7
7	Hobart	15-4-4	168	5
8	Geneseo	15-5-3	165	6
9	Hamilton	15-3-4	155	9
10	Endicott	17-3-2	127	10
11	Augsburg	14-3-6	115	11
12	Trinity	13-6-3	58	14
13	Buffalo State	16-6-1	56	12
14	Colby	11-6-4	31	13
15	Utica	17-7-0	24	NR

Read more: http://www.uscho.com/rankings/d-iii-mens-poll

GAME NOTES

Claire (Dec. 10), UW-Superior (Jan. 13) and UW-River Falls (Jan. 14) of the WIAC, and St. Scholastica (Dec. 9) of the NCHA. The Gusties play 11 of its games at home at Don Roberts Ice Rink.

LAST TIME OUT

The Gustavus men's hockey team completed the series sweep over Bethel Saturday at Don Roberts Ice Rink with a 3-0 shutout victory. The win marks the first shutout for the Gusties in two seasons and first sweep since Feb. 2014.

Tim Donohue (Jr., Bloomington, Minn.) scored what proved to be the game winner at the 12:59 mark in the first period on a power play, assisted by Drew Aspinwall (Sr., Maple Grove, Minn.) and Jake Bushey (Jr., Duluth, Minn.). Immediately after the score, hundreds of Teddy Bears and stuffed animals flooded the rink for the inaugural Teddy Bear Toss. After discussing the play at length, the officials confirmed the goal as players and workers cleared the ice. All of the of Teddy Bears and stuffed animals were donated to Gillette Children's Specialty Healthcare and Partners for Affordable Housing. The Gusties led 1-0 at the first intermission.

On the second power play opportunity of the night, Donohue tallied his second score of the night and fourth of the season on a redirected shot by Aspinwall; Bushey was also credited with the assist. With time winding down in the period, Sam Majka (Sr., Wayzata, Minn.) took advantage of a breakaway and backhanded a shot past the left shoulder of Bethel goalie Aaron Furlano, giving the Gusties a 3-0 lead with 12 seconds remaining in the frame

Neither team could find the back of the net in the final period as the Gusties picked up the shutout victory. Gustavus controlled play for the majority of the contest, outshooting the Royals 47-16, just one shot shy of its season high. The 16 shots allowed marks the fewest this season.

Aspinwall finished with a hat trick of assists for the first three-point game of his career. Chris Amsden (So., St. Peter, Minn.) recorded his first career shutout after making 16 saves. Special teams was the key of the night as the Gusties went 2-for-3 on the power play and killed all three opportunities by the Royals.

LAST TIME THEY MET - GUSTIES VS. PIPERS

It was a fight to end Feb. 20, 2016 at Oscar Johnson Arena, but the Gustavus men's hockey team was unable to come out on top, losing 6-3 to Hamline University in its final game of the season.

Drew Aspinwall (Jr., Maple Grove, Minn.) got the scoring going at the 4:32 mark in the first period, tallying his fourth goal of the season on a power play. Jake Bushey (So., Duluth, Minn.) and Sam Majka (Jr., Wayzata, Minn.) were credited with the assists. The Pipers took little time to tie the score at 1-1 with a goal nine seconds later. Hamline wasn't done there as it took a 2-1 lead at the 8:28 mark and then went ahead by two goals with 7:09 remaining in the first period. The Pipers led 3-1 at the first intermission.

Hamline widened its lead to three goals 3:46 into the second frame and looked every bit in control at that point. But with a power play opportunity late in the second, the Gusties cut into their deficit with a goal at the 16:40 mark. Makja tallied his fifth goal of the season with a power play score on an assist from Colin Hernon (So., Bloomington, Minn.). After 40 minutes of play, Hamline led 4-2.

Gustavus made it a one-goal game 3:07 into the final period on a goal from Gavin Tufte (Sr., Blaine, Minn.), assisted by Jake McCann (So., Shoreview, Minn.), and positioned itself to make a comeback. The two squads battled back and forth for the remainder of the contest, but with time dwindling down, the Gusties pulled Chris Amsden (Fy., St. Peter, Minn.) out of goal and the Pipers took advantage of a turnover and scored on an empty net with 56 seconds on the clock. Hamline won the ensuing draw and scored another empty-netter two seconds later to take a 6-3 lead, which stood for a final.



HEAD COACH BRETT PETERSEN

17th Season 216-186-49 at Gustavus Office: 507-933-7615

Email: bpeters4@gustavus.edu

Brett Petersen enters his 17th season as the head coach of the Gustavus Adolphus men's hockey team for the 2016-17 season.

In his 16-year tenure behind the Gustavus bench, Petersen has compiled a 212-171-45 overall record. His 212 wins at Gustavus rank second behind legendary coach Don Roberts. He has been named MIAC Coach of the Year twice, once in 2001-02 after helping the Gusties make the jump from ninth place the year before to a second place finish in the conference, and again in 2009-10 after leading the Gusties to their first MIAC title since 1993. While at Gustavus, Petersen has worked with 18 All-Conference players, three MIAC Player of the Year recipients, eight AHCA All-Americans and one National Player of the Year (David Martinson, 2010).



Petersen, a Roseville, Minnesota native, started his coaching career with the St. Paul Vulcans of the United States Hockey League (USHL) from 1992-1994. He was named assistant coach at St. Cloud State University of the Western Collegiate Hockey Association (WCHA) in the spring of 1994. During his six years at St. Cloud State, he coordinated the recruiting process for head coach Craig Dahl, while also being closely involved with practice planning, player development and bench coaching.

In the classroom, Petersen received his Bachelor of Science degree in business administration from the University of Denver in 1992 and his Master of Science degree in athletic administration in 2000 from St. Cloud State. He was a four-year letter winner in hockey while at Denver and was named to the WCHA All-Academic team for three years. Petersen served as the team's assistant captain during his junior and senior seasons.

Petersen had the opportunity to represent USA Hockey on several difference occasions during his playing career including the U.S. Olympic Festival in Oklahoma City in 1990 and the World University Games in Sapporo, Japan in 1991. He was drafted by the Calgary Flames of the National Hockey League (NHL), but did not play professional hockey.

Along with his coaching duties at Gustavus, Petersen's responsibilities include managing Lund Arena, the College's multi-purpose facility that houses the ice sheet from October through March for team practices and games. The facility is then used for physical education classes, concerts and conventions the rest of the year.

Brett lives in St. Peter with his wife, Linda, and their daughters, Katherine and Natalie.

THE PETERSEN FILE					
Hometown	Coaching	<u>Year</u>	Overall	MIAC	<u>Finish</u>
Roseville, Minnesota	• 1992-94 - Assistant Coach, St. Paul Vulcans	2000-01	6-16-3	3-11-2	9th
,	(USHL)	2001-02	14-9-4	9-4-4	2nd
Education	• 1994-00 - Assistant Coach, St. Cloud State	2002-03	14-12-1	8-7-1	4th
Education	· · · · · · · · · · · · · · · · · · ·	2003-04	12-11-3	9-5-2	3rd
Bachelor's Degree: Business	(WCHA)	2004-05	10-14-1	7-8-1	T-5th
Administration (Denver `92)		2005-06	14-11-1	9-7-0	5th
Master's Degree: Sport Administration	Coaching Awards	2006-07	11-13-2	9-6-1	5th
(St. Cloud State `00)	• MIAC Coach of the Year - 2002, 2010	2007-08	13-12-1	10-6-0	4th
(· · · · · · · · · · · · · · · · · · ·	2008-09	19-11-0	10-6-0	T-2nd
Familia	NCAA A	2009-10	20-7-2	12-2-2	1st
Family	NCAA Appearances	2010-11	15-10-2	8-6-2	T-4th
Wife, Linda; daughters Katherine and	• 2009, 2010, 2012	2011-12	17-7-5	8-5-3	2nd
Natalie.		2012-13	17-8-3	9-5-2	4th
	MIAC Titles	2013-14	16-7-4	12-3-1	2nd
	• 2010	2014-15	8-9-8	5-5-6	7th
	* 2010	2015-16	6-13-4	5-7-2	8th
		2016-17	4-15-4	3-10-1	
		TOTALS	216-186-49	137-101-30	1 Title



GAME 2016-17 GUSTAVUS TEAM SUPERLATIVES

Largest Margin of Victory: 4, 6-2 win at Bethel (Feb. 10)

Largest Margin of Defeat: 4, 4-0 loss at Concordia (Jan. 27)

Most Goals, Game: 6, 6-2 win at Bethel (Feb. 10)

Most Goals, 1st Period: 3, 6-2 win at Bethel (Feb. 10)

Most Goals, 2nd Period: 3, 4-1 win against St. Olaf (Oct. 29)

Most Goals, 3rd Period: 2 (2x), most recent 3-0 win vs. Bethel (Feb. 11)

Most Goals Allowed, 1st Period: 2 (5x), most recent at Concordia (Jan. 28)

Most Goals Allowed, 2nd Period: 3 (2x), most reecent 4-0 loss at Concordia (Jan. 27)

Most Goals Allowed, 3rd Period: 3, 2-5 loss against Saint John's (Oct. 28)

Most Shots, Game: 48, vs. UW-Stout (Jan. 7)

Most Shots, 1st Period: 15, 3-0 win vs. Bethel (Feb. 11)

Most Shots, 2nd Period: 20, 3-0 win vs. Bethel (Feb. 11)

Most Shots, 3rd Period: 19, 2-5 loss against Saint John's (Oct. 28)

Most Shots, OT: 5, vs. UW-Stout (Jan. 7)

Most Shots Allowed, Game: 41, 2-5 loss against St. Thomas (Nov. 12)

Most Shots Allowed, 1st Period: 14 (3x), most recently vs. Saint Mary's (Feb. 4)

Most Shots Allowed, 2nd Period: 17 (3x), most recently 4-0 loss at Concordia (Jan. 27)

Most Shots Allowed, 3rd Period: 15, 1-2 loss against UW-Stout (Nov. 5)

Most Shots Allowed, OT: 3 (3x), most recently vs. UW-Stout (Jan. 7)

Fewest Shots, Game: 16, 5-1 loss at UW-Stevens Point (Nov. 6)

Fewest Shots, Regulation Period: 2, 1-3 loss against St. Thomas (Nov. 11)

Fewest Shots, 1st Period: 2, 1-3 loss against St. Thomas (Nov. 11)

Fewest Shots, 2nd Period: 4, 2-2 tie vs. Saint John's (Dec. 3)

Fewest Shots, 3rd Period: 3, 5-3 loss vs. UW-Superior (Jan. 13)

Fewest Shots, OT: 0, 3-3 tie against UW-Stevens Point (Nov. 4)

Fewest Shots Allowed, Game: 16, 3-0 win vs. Bethel (Feb. 11)

Fewest Shots Allowed, 1st Period: 3, 3-0 win vs. Bethel (Feb. 11)

Fewest Shots Allowed, 2nd Period: 4 (3x), most recent 3-2 loss at Concordia (Jan. 28)

Fewest Shots Allowed, 3rd Period: 4, 2-0 loss vs. Saint Mary's (Feb. 4)

Fewest Shots Allowed, OT: 1 (3x), most recent 3-2 win at St. Olaf (Jan. 21)

Most PIM, Game: 13, 5-3 loss vs. UW-Superior (Jan. 13)

Most Opponent PIM, Game: 15, 2-2 tie against UW-Eau Claire (Dec. 10)

Most Combined PIM: 25 (2x), most recent 5-3 loss vs. UW-Superior (Jan. 13)

Fewest PIM, Game: 2, 4-1 win against St. Olaf (Oct. 29)

Fewest Opponent PIM, Game: 4 (4x), most recently 3-2 win at St. Olaf (Jan. 21)

Fewest Combined PIM, Game: 6, 4-1 win against St. Olaf (Oct. 29)

Most PPG, Game: 2 (2x), most recent 3-0 win vs. Bethel (Feb. 11)

Best PP, Game: 2-3, 3-0 win vs. Bethel (Feb. 11)

Most PP Opportunities, Game: 7, 3-3 tie against UW-Stevens Point (Nov. 4)

Best PK: 0-5 (2x), most recently 2-0 loss vs. Saint Mary's (Feb. 4)

Most Opponent PPG, Game: 3, 2-5 loss against Saint John's (Oct. 28)

Most Opponent PP Opportunities, Game: 5 (2x), most recently 2-0 loss vs. Saint Mary's (Feb. 4)

Best Opponent PK: 0-5 (3x), most recent 4-0 loss at Concordia (Jan. 27)



2016-17 GUSTAVUS MEN'S HOCKEY ROSTER

<u>NO.</u>	<u>NAME</u>	<u>YR</u>	<u>POS</u>	<u>HGT</u>	WGT	<u>HOMETOWN</u>	HIGH SCHOOL	LAST TEAM
1	Chris Amsden	So.	G	6-4	190	St. Peter, Minn.	St. Peter	North Iowa (NA3HL)
3	Jared Docken ^A	Sr.	D	5-10	180	Northfield, Minn.	Northfield	Brookings (NAHL)
4	Joe Lindberg	Sr.	D	6-1	190	Excelsior, Minn.	Minnetonka	Minnetonka HS
5	Drew Aspinwall ^A	JSr	D	6-1	195	Maple Grove, Minn.	Maple Grove	Fresno (NAHL)
6	Ross Kovacs	Sr.	D	6-3	215	Dickinson, N.D.	Dickinson	Hawksbury (CCHL)
7	Joncarlo Westerlund	Sr.	F	5-10	190	Baudette, Minn.	Lake of the Woods	Dallas (WSHL)
8	Jared Bromberg	Fy.	D	6-1	195	Rochester, Minn.	John Marshall	La Crosse (NA3HL)
9	Jake McCann	Jr.	F	5-9	170	Shoreview, Minn.	Roseville	Minot (NAHL)
10	Colton Schmidt	Fy.	F	5-10	185	Eden Prairie, Minn.	Eden Prairie	Brookings (NAHL)
11	Jake Bushey	Jr.	D	6-1	185	Dulut <mark>h, Mi</mark> nn.	Duluth Marshall	Fairbanks (NAHL)
12	Kegan Couture	Fy.	F	5-10	190	Peq <mark>uot Lake</mark> s, Minn.	Pequot Lakes	Bozeman (NA3HL)
13	Will Holtan	So.	D	6-3	235	Ro <mark>chester, Min</mark> n.	Rochester Mayo	Wisconsin (NA3HL)
14	Tim Donohue	So.	F	5-11	195	B <mark>loomington, M</mark> inn.	Bloomington Jefferson	Minot (NAHL)
15	Nick Green	Fy.	F	6-1	185	Minnetonka, Minn.	Minnetonka	Yellowstone (NA3HL)
17	Reid Brown	Fy.	F	6-1	185	Superior, Colo.	Shattuck-St. Mary's	La Crosse (NA3HL)
18	Colin Hernon	Jr.	F	5-11	190	Bloomington, Minn.	Bloomington Jefferson	MN Magicians (NAHL)
19	Sam Majka ^C	Sr.	F	6-0	185	Wayzata, M <mark>inn.</mark>	Wayzata	Coquitlam (BCHL)
20	Nick Sheak	Jr.	F	5-11	170	Woodbury, M <mark>inn.</mark>	Woodbury	Woodbury HS
21	Garrett Elmore	Fy.	F	6-5	210	Brentwood, Tenn.	Brentwood	Brookings (NAHL)
22	Evan Erickson	So.	F	5-9	175	Woodbury, Minn.	Wo odbury	MN Iron Rangers (SIJHL)
24	Van Sullivan	So.	F	6-1	195	Brentwood, Tenn.	<mark>Rave</mark> nwood	Valley Jr Warriors (EJHL)
25	Russell Barone	Fy.	F	5-9	180	Mohena, III.	Lincolnway East	Wisconsin (NA3HL)
26	Alex Koopmeiners	Sr.	F	5-10	185	St. Cloud, Minn.	St. Cloud Cathedral	Concordia (MIAC)
27	Alex Hallin	Fy.	D	5-8	175	Hovas, Sweden	National Sports Academy	Vermont (EHL)
28	Mike Fabie	Jr.	F	6-2	195	St. Paul, Minn.	Minnehaha Acaedmy	Fresno (WSHL)
29	Seth Ensor	So.	F	5-11	205	Sugar Land, Texas	Monarch	Finlandia (NCHA)
30	Isaak Tjaden	Jr.	G	5-9	160	Northfield, Minn.	Northfield	Billings (AWHL)
35	Erik Johnson	Sr.	G	6-0	180	Sauk Rapids, Minn.	Sauk Rapids-Rice	Rochester (MNJHL)

HEAD COACH: Brett Petersen (17th Season)


ASSISTANT COACH: Rory Dynan

C: Denotes Captain

A: Denotes Assistant Captain



2016-17 GUSTAVUS MEN'S HOCKEY PRONUNCIATION GUIDE



FRONT ROW (L TO R) | Erik Johnson, Colin Hernon, Alex Koopmeiners, Ross Kovacs, Jared Docken, Sam Majka, Drew Aspinwall, Joe Lindberg, Joncarlo Westerlund, Isaak Tjaden

SECOND ROW (L TO R) | Head Coach Brett Petersen, Chris Amsden, Tim Donohue, J.T. Walters, Van Sullivan, Jared Bromberg, Garrett Elmore, Will Holtan, Nick Greene, Manager Carter Lindley and Assistant Coach Rory Dynan

TOP ROW (L TO R) | Evan Erickson, Axel Hallin, Colton Schmidt, Nick Sheak, Jake Bushey, Reid Brown, Seth Ensor, Kegan Couture, Russell Barone, and Jake McCann

PRONUNCIATION GUIDE

8	Jared Bromberg (BROHM-berg)	20	Nick Sheak (sheek)
12	Kegan Couture (KO-tour)	25	Russell Barone (BA-rohn)
14	Tim Donohue (DON-ah-hue)	26	Alex Koopmeiners (COUP-miners)
18	Colin Hernon (HER-nun)	27	Axel Hallin (hay-LEEN)
19	Sam Majka (MAY-kuh)	30	Isaak Tjaden (CHAY-den)



2016-17 INDIVIDUAL GAME HIGHS



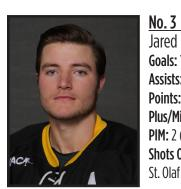
No. 1 Chris Amsden Fewest Goals: 0, 3-0 win vs. Bethel 2/11 Most Saves: 36, 11/4 vs. UW-Stevens Point **Most Minutes:** 65:00 (3x), most recent 12/10 vs. UW-Eau Claire Winning-Streak: 1



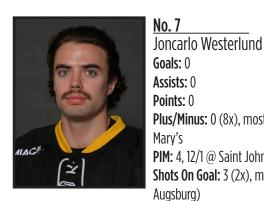
Ross Kovacs Goals: 1. 1/28 @ Concordia Assists: 2, 2/10 @ Bethel **Points:** 2, 2/10 @ Bethel **Plus/Minus:** +4, 2/10 @ Bethel PIM: 2 (3x), most recent 2/4 vs. Saint Mary's **Shots On Goal:** 2 (2x), most recent 2/10 @

No. 6

Bethel




Jared Docken Goals: 1, 1/27 @ Concordia Assists: 1 (2x), most recent 2/10 @ Bethel Points: 1 (3x), most recent 2/10 @ Bethel Plus/Minus: +1 (2x), most recent 2/10 @ Bethel PIM: 2 (8x), most recent 2/11 vs. Bethel Shots On Goal: 3 (2x), most recent 1/20 @ St. Olaf




Assists: 0 Points: 0 Plus/Minus: 0 (8x), most recent 2/4 vs. Saint **PIM:** 4, 12/1 @ Saint John's **Shots On Goal:** 3 (2x), most recent 11/19 vs. Augsburg)



No. 4 Joe Lindberg **Goals:** 1 (3x), most recent 2/10 @ Bethel Assists: 1 (2x), most recent 1/21 @ St. Olaf Points: 2, 1/21 @ St. Olaf Plus/Minus: +1 (3x), most recent 2/11 vs. Bethel **PIM:** 0 Shots On Goal: 5, 11/18 vs Augsburg



Jared Bromberg Goals: 0 Assists: 0 Points: () Plus/Minus: 0 (2x), most recent 2/11 vs. Bethel **PIM**: 0 Shots On Goal: 2, 2/4 vs. Saint Mary's



No. 5 Drew Aspinwall Goals: 1 (3x), most recent 12/10 vs. UW-Eau Claire Assists: 3, 2/11 vs. Bethel **Points:** 3, 2/11 vs. Bethel Plus/Minus: +2 (2x), most recent 12/3 vs. Saint John's PIM: 4, 2/4 vs. Saint Mary's

Shots On Goal: 7, 1/7 vs. UW-Stout



No. 9 Jake McCann **Goals:** 1, 1/20 vs. St. Olaf **Assists:** 1, 1/20 vs. St. Olaf **Points:** 2, 1/20 vs. St. Olaf **Plus/Minus:** +2, 1/20 vs. St. Olaf PIM: 2 (5x), most recent 1/28 @ Concordia **Shots On Goal:** 5 (2x), most recent 2/11 vs. Bethel




2016-17 INDIVIDUAL GAME HIGHS



No. 10 Colton Schmidt **Goals:** 1, 2/10 @ Bethel

Assists: 1 (3x), most recent 1/28 @ Concordia **Points:** 1 (4x), most recent 2/10 @ Bethel Plus/Minus: +1 (4x) most recent 2/11 vs. Bethel PIM: 2 (3x), most recent 1/27 @ Concordia Shots On Goal: 6. 1/7 vs. UW-Stout



No. 14 Tim Donohue **Goals:** 2, 2/11 vs. Bethel Assists: 1 (4x), most recent 2/10 @ Bethel Points: 2, 2/11 vs. Bethel **Plus/Minus:** +2, 1/20 vs. St. Olaf **PIM:** 5 (2x), most recent 1/21 @ St. Olaf Shots On Goal: 4, 2/11 vs. Bethel



No. 11 Jake Bushev Goals: 1 (4x), most recent 2/10 @ Bethel

Assists: 2 (5x), most recent 2/11 vs. Bethel **Points:** 2 (6x), most recent 2/11 vs. Bethel Plus/Minus: +2 (2x), most recent 1/7 vs.

UW-Stout

PIM: 2 (3x), most recent 1/13 @ UW-Superior





No. 15 Nick Greene **Goals:** 1. 11/12 @ St. Thomas Assists: 1, 1/13 @ UW-Superior **Points:** 1 (2x), most recent 1/13 @ UW-Superior

Plus/Minus: +1, 2/11 vs. Bethel PIM: 2 (2x), most recent 1/20 vs. St. Olaf Shots On Goal: 5, 1/7 vs. UW-Stout



No. 12 Kegan Couture Goals: 0

Assists: 1, 2/10 @ Bethel **Points:** 1, 2/10 @ Bethel

Plus/Minus: +1 (2x), 2/10 @ Bethel **PIM:** 2 (2x), 2/11 vs. Bethel

Shots On Goal: 5, 2/4 vs. Saint Mary's



No. 17 Reid Brown Goals: 1, 1/7 vs. UW-Stout

Assists: 1 (3x), most recent 1/28 @ Concordia **Points:** 1 (4x), most recent 1/28 @ Concordia **Plus/Minus:** +1 (3x), most recent 1/28 @

Concordia

PIM: 4, 12/10 vs. UW-Eau Claire Shots On Goal: 5, 2/11 vs. Bethel



No. 13 Will Holtan Goals: 0 Assists: 0 Points: ()

Plus/Minus: +2, 1/20 vs. St. Olaf

PIM: 4, 1/20 vs. St. Olaf

Shots On Goal: 3, 12/10 vs. UW-Eau Claire



No. 18 Colin Hernon Goals: 1 (5x), most recent 2/10 @Bethel

Assists: 1 (5x), most recent 2/10 @ Bethel **Points:** 2 (2x), most recent 2/10 @ Bethel Plus/Minus: +1 (7x), most recent 2/10 @

Bethel

PIM: 2. 11/4 vs. UW-Stevens Point Shots On Goal: 7, 12/3 vs. Saint John's



2016-17 INDIVIDUAL GAME HIGHS



No. 19
Sam Majka
Goals: 1 (4x), most recent 2/11 vs. Bethel
Assists: 1 (4x), most recent 2/10 @ Bethel
Points: 1 (8x), most recent 2/11 vs. Bethel
Plus/Minus: +1 (6x), most recent 2/11 vs. Bethel
PIM: 2 (4x), most recent 2/11 vs. Bethel
Shots On Goal: 6, 2/11 vs. Bethel



No. 23
J.T. Walters
Goals: 0
Assists: 1, 2/10 @ Bethel
Points: 1, 2/10 @ Bethel
Plus/Minus: +4, 2/10 @ Bethel
PIM: 2 (3x), most recent 2/10 @ Bethel
Shots On Goal: 2, 1/28 @ Concordia

No. 24



No. 20
Nick Sheak
Goals: 1, 2/10 @ Bethel
Assists: 2, 12/3 vs. Saint John's
Points: 2, 12/3 vs. Saint John's
Plus/Minus: +2, 12/3 vs. Saint John's
PIM: 2 (5x), most recent 2/10 @ Bethel
Shots On Goal: 4 (2x), most recent 2/11 vs.
Bethel



Van Sullivan
Goals: 1 (2x), most recent 12/3 vs. Saint John's
Assists: 1 (5x), most recent 1/20 vs. St. Olaf
Points: 1 (6x), most recent 1/13 @ UW-Superior
Plus/Minus: +1 (8x), most recent 2/10 @
Bethel
PIM: 2 (5x), most recent 1/28 @ Concordia

Shots On Goal: 7, 10/29 vs. St. Olaf



No. 21
Garrett Elmore
Goals: 0
Assists: 1, 10/28 vs. Saint John's
Points: 1, 10/28 vs. Saint John's
Plus/Minus: +1, 10/28 vs Saint John's
PIM: 0
Shots On Goal: 2, 10/28 vs Saint John's

No. 22

Evan Erickson



No. 25
Russell Barone
Goals: 1 (2x), most recent 12/1 vs. Saint John's
Assists: 0
Points: 1 (2x), most recent 12/1 vs. Saint John's
Plus/Minus: +1 (2x), most recent 2/10 @
Bethel
PIM: 2, 11/5 vs. UW-Stout
Shots On Goal: 3, 10/29 vs. St. Olaf



Goals: 2, 1/13 @ UW-Superior
Assists: 1 (2x), most recent 11/4 vs UWStevens Point
Points: 2 (2x), most recent 1/13 @ UW-Superior
Plus/Minus: +1 (2x), most recent 1/21 @ St. Olaf
PIM: 2 (3x), most recent 1/13 @ UW-Superior
Shots On Goal: 4 (6x), most recent 2/3 @
Saint Mary's



No. 26
Alex Koopmeiners
Goals: 1 (2x), most recent 2/3 @ Saint Mary's
Assists: 1 (2x), most recent 2/10 @ Bethel
Points: 1 (4x), most recent 2/10 @ Bethel
Plus/Minus: +1, 2/10 @ Bethel
PIM: 2 (3x), most recent 2/11 vs. Bethel
Shots On Goal: 3 (2x), most recent 1/28 @
Concordia



2016-17 INDIVIDUAL GAME HIGHS




No. 27
Axel Hallin
Goals: 0
Assists: 2, 10/29 vs. St. Olaf
Points: 2, 10/29 vs. St. Olaf
Plus/Minus: +2, 10/29 vs. St. Olaf
PlM: 4, 1/13 @ UW-Superior
Shots On Goal: 2, 1/14 @ UW-Superior




No. 30 Isaak Tjaden Fewest Goals: 4 Most Saves: 28 Most Minutes: 58:52 Winning-Streak: 0



No. 29
Seth Ensor
Goals: 1, 2/10 @ Bethel
Assists: 1, 11/12 @ St. Thomas
Points: 1 (2x), most recent 2/10 @ Bethel
Plus/Minus: +1, 2/10 @ Bethel
PIM: 2, 2/10 @ Bethel
Shots On Goal: 4, 2/10 @ Bethel



No. 35
Erik Johnson
Fewest Goals: 1, 10/29 vs. St. Olaf
Most Saves: 36, 11/12 @ St. Thomas
Most Minutes: 65:00, 1/7 vs. UW-Stout
Winning-Streak: 1





2016-17 COMBINED STATISTICS

The Automated ScoreBook Gustavus Adolphus Combined Team Statistics (as of Feb 17, 2017) All games

Date	Opponent		Score	Att.
Oct 28	vs Saint John's Univ.	L	2-5	232
Oct 29	vs St. Olaf	W	4-1	208
Nov 04	#1 UW-STEVENS POINT	Tot	3-3	597
Nov 05	at UW-Stout	L	1-2	289
* Nov 11	ST. THOMAS	L	1-3	503
* Nov 12	at St. Thomas	L	2-5	192
* 11/18/16	at #10 Augsburg College	L	0-3	312
* Nov 19	#10 AUGŠBURĞ COLLEGE	L	1-2	512
* Dec 01	at Saint John's Univ.	L	1-3	117
* Dec 03	SAINT JOHN'S UNIV.	To2	2-2	322
Dec 09	ST. SCHOLASTICA	L	1-4	247
Dec 10	#7 UW-EAU CLAIRE	Tot	2-2	321
Jan 07	UW-STOUT	Tot	3-3	321
Jan 13	at WisSuperior	L	3-5	142
Jan 14	at UW-River Falls	Ē	1-4	293
* Jan 20	ST. OLAF	Lot	2-3	230
* Jan 21	at St. Olaf College	Wot	3-2	213
* Jan 27	at Concordia-M'head	L	0-4	401
* Jan 28	at Concordia-M'head	Lot	2-3	298
* Feb 03	at Saint Mary's	L	1-3	315
* Feb 04	SAINT MARY'S	Ĺ	0-2	310
* Feb 10	at Bethel University	W	6-2	140
* Feb 11	BETHEL UNIVERSITY	W	3-0	515
TEAM STAT		GACM		OPP
Goals-Shot		44-684		66-683
Shot pct.		.064		.097
Goals/Gam	9	1.9		2.9
Shots/Game	9	29.7		29.7
POWER PLA	YS			
Goals-Powe	er Plavs	11-75		16-67
Conversion	Percent	.147		.239
Shot Attemp	ots	118		110
Shot Percer	nt	.093		.145
GOAL BREA	KDOWN			
Power Play		11		16
Short-hande	ed	0		0
Empty net		0		4
Penalty		0		0
Unassisted		1		6
Overtime		1		2
Shootout		0		0
Delayed Pe	nalty	0		0
PENALTIES	•			
Number		84		92
Minutes		174		187
Penalties/G	ame	3.7		4.0
Pen minutes	******	7.6		8.1
SHOOTOUT		1-3		0-3
	, ,			

Record:		Overa	II	Hon	ne		Away	ı	Neutral		
ALL	GAMES	4-15-4	4	1-5	-4		2-9-0		1-1-0		
CO	NFERENCE	3-10-	1	1-4	-1		2-6-0		0-0-0		
NO	N-CONFERENCE	1-5-3		0-1-	-3		0-3-0		1-1-0		
##	Player	g	p g	а	pts	sh	sh%	pen-min	pp	sh	
11	Jake Bushey	2		16	20	47	.085	3-6	1	0	
18	Colin Hernon		2 5	5	10	50	.100	1-2	1	0	
22	Evan Erickson	2			9	54	.130	3-6	2	0	
14	Tim Donohue	2	1 4	4	8	34	.118	5-16	3	0	
19	Sam Majka		8 4		8	51	.078	4-8	1	0	
5	Drew Aspinwall	1	9 3		8	50	.060	5-10	2	0	
24	Van Sullivan	2	2 2		7	41	.049	5-10	0	0	
20	Nick Sheak		6 1	5	6	26	.038	5-10	0	0	
4	Joe Lindberg		8 3	2	5	44	.068	0-0	1	0	
6	Ross Kovacs	1	8 1	4	5	3	.333	3-6	0	0	
26	Alex Koopmeiners	2		2	4	24	.083	3-6	0	0	
17	Reid Brown		7 1	3	4	29	.034	6-12	0	0	
10	Colton Schmidt	2	3 1	3	4	52	.019	3-6	0	0	
3	Jared Docken	2	2 1	2	3	31	.032	8-16	0	0	
25	Russell Barone	1	5 2	0	2	12	.167	1-2	0	0	
29	Seth Ensor		5 1	1	2	5	.200	1-2	0	0	
15	Nick Greene	1	9 1	1	2	22	.045	2-4	0	0	
9	Jake McCann	2	2 1	1	2	32	.031	5-10	0	0	
27	Axel Hallin		7 0	2	2	4	.000	2-4	0	0	
12	Kegan Couture	1	2 0	1	1	20	.000	2-4	0	0	
21	Garrett Elmore		1 0	1	1	2	.000	0-0	0	0	
23	J.T. Walters	1	2 0	1	1	8	.000	3-6	0	0	
1	Chris Amsden	1	0 0	0	0	0	.000	1-2	0	0	
8	Jared Bromberg		8 0	0	0	3	.000	0-0	0	0	
28	Mike Fabie		1 0	0	0	0	.000	0-0	0	0	
13	Will Holtan	2	0 0	0	0	24	.000	7-14	0	0	
7	Joncarlo Westerlund	1	3 0	0	0	16	.000	5-10	0	0	
TM	TEAM		9 0	0	0	0	.000	1-2	0	0	
	Total	2	3 44	70	114	684	.064	84-174	11	0	
	Opponents	2	3 66	102	168	683	.097	92-187	16	0	
##	Goalie	gp	m	in ga	g	aavg	saves	save%	w-l-t		
1	Chris Amsden	10	614:0	8 26		2.54	258	.908	1-6-3	3	
35	Erik Johnson	12	725:1			2.73	331	.909	3-8-	1	
30	Isaak Tjaden	1	58:5	2 3		3.06	28	.903	0-1-0)	
TM	EMPTY NET	9	10:5			-	0	.000	0-0-0		
	Total	23	1409:1			2.81	617	.903	4-15-		
	Opponents	23	1409:1	4 44		1.87	640	.936	15-4-	4	

Attandance Summany				GACM		Onnonent
Attendance Summary						Opponent
Total				3878		2712
Dates/Avg Per Date				10/388		11/247
Neutral Site #/Avg				2/220		
Goals by Period	1st	2nd	3rd	ОТ	Total	
Gustavus Adolphus	11	17	15	1	44	
Opponents	20	26	18	2	66	
Saves by Period	1st	2nd	3rd	ОТ	Total	
Gustavus Adolphus	210	202	191	14	617	
Opponents	208	235	188	9	640	



2016-17 TEAM STATISTICS

The Automated ScoreBook Gustavus Adolphus Overall Team Statistics (as of Feb 17, 2017) All games

Overall: 4-15-4 Conf: 3-10-1 Home: 1-5-4 Away: 2-9-0 Neut: 1-1-0

TEAM STATISTICS	GACM	OPP
SHOT STATISTICS		
Goals-Shot attempts	44-684	66-683
Shot pct.	.064	.097
Goals/Game	1.9	2.9
Shots/Game	29.7	29.7
Assists	70	102
POWER PLAYS		
Goals-Power Plays	11-75	16-67
Conversion Percent	.147	.239
Shot Attempts	118	110
Shot Percent	.093	.145
GOAL BREAKDOWN		
Total Goals	44	66
Power Play	11	16
Short-handed	0	0
Empty net	0	4
Penalty	0	0
Unassisted	1	6
Overtime	1	2
Shootout	0	0
Delayed Penalty	0	0
PENALTIES		
Number	84	92
Minutes	174	187
Penalties/Game	3.7	4.0
Pen minutes/Game	7.6	8.1
Minor	80	91
Major	2	0
10-minute Misconduct	0	0
Game Misconduct	0	1
Gross Misconduct	0	0
Match	0	0
SHOOTOUTS (Made-Att)	1-3	0-3
ATTENDANCE		
Total	3878	2712
Dates/Avg Per Date	10/388	11/247
Neutral Site #/Avg	2/220	

Goals by Period	1st	2nd	3rd	ОТ	Total
Gustavus Adolphus	11	17	15	1	44
Opponents	20	26	18	2	66

Saves by Period	1st 2nd 3rd	ОТ	Total
Gustavus Adolphus	210 202 191	14	617
Opponents	208 235 188	9	640



2016-17 INDIVIDUAL STATISTICS

The Automated ScoreBook Gustavus Adolphus Overall Individual Statistics (as of Feb 17, 2017) All games

Overall: 4-15-4 Conf: 3-10-1 Home: 1-5-4 Away: 2-9-0 Neut: 1-1-0

					Shots				Penalties			Goals									
##	Player	gp	g	а	pts	sh	sh%	+-	pen-min	min	maj	oth	pp	sh	fg	gw	gt	ot	ht	pn	ua
11	Jake Bushey	23	4	16	20	47	.085	-5	3-6	3	0	0	1	0	1	0	0	0	0	0	0
18	Colin Hernon	22	5	5	10	50	.100	-2	1-2	1	0	0	1	0	2	0	0	0	0	0	0
22	Evan Erickson	21	7	2	9	54	.130	-13	3-6	3	0	0	2	0	0	1	1	1	0	0	1
14	Tim Donohue	21	4	4	8	34	.118	-4	5-16	3	2	0	3	0	1	1	0	0	0	0	0
19	Sam Majka	18	4	4	8	51	.078	-3	4-8	4	0	0	1	0	0	0	0	0	0	0	0
5	Drew Aspinwall	19	3	5	8	50	.060	-3	5-10	5	0	0	2	0	0	0	1	0	0	0	0
24	Van Sullivan	22	2	5	7	41	.049	+1	5-10	5	0	0	0	0	1	0	0	0	0	0	0
20	Nick Sheak	16	1	5	6	26	.038	-1	5-10	5	0	0	0	0	0	0	0	0	0	0	0
4	Joe Lindberg	18	3	2	5	44	.068	-6	0-0	0	0	0	1	0	1	0	0	0	0	0	0
6	Ross Kovacs	18	1	4	5	3	.333	+6	3-6	3	0	0	0	0	0	0	0	0	0	0	0
26	Alex Koopmeiners	21	2	2	4	24	.083	-9	3-6	2	0	0	0	0	0	0	0	0	0	0	0
17	Reid Brown	17	1	3	4	29	.034	0	6-12	6	0	0	0	0	0	0	1	0	0	0	0
10	Colton Schmidt	23	1	3	4	52	.019	-5	3-6	3	0	0	0	0	0	1	0	0	0	0	0
3	Jared Docken	22	1	2	3	31	.032	-9	8-16	8	0	0	0	0	1	0	0	0	0	0	0
25	Russell Barone	15	2	0	2	12	.167	-1	1-2	0	0	0	0	0	1	1	0	0	0	0	0
29	Seth Ensor	5	1	1	2	5	.200	-2	1-2	1	0	0	0	0	0	0	0	0	0	0	0
15	Nick Greene	19	1	1	2	22	.045	-8	2-4	2	0	0	0	0	0	0	0	0	0	0	0
9	Jake McCann	22	1	1	2	32	.031	-4	5-10	5	0	0	0	0	1	0	0	0	0	0	0
27	Axel Hallin	7	0	2	2	4	.000	-3	2-4	2	0	0	0	0	0	0	0	0	0	0	0
12	Kegan Couture	12	0	1	1	20	.000	-1	2-4	2	0	0	0	0	0	0	0	0	0	0	0
21	Garrett Elmore	1	0	1	1	2	.000	+1	0-0	0	0	0	0	0	0	0	0	0	0	0	0
23	J.T. Walters	12	0	1	1	8	.000	0	3-6	3	0	0	0	0	0	0	0	0	0	0	0
1	Chris Amsden	10	0	0	0	0	.000	0	1-2	1	0	0	0	0	0	0	0	0	0	0	0
8	Jared Bromberg	8	0	0	0	3	.000	-6	0-0	0	0	0	0	0	0	0	0	0	0	0	0
28	Mike Fabie	1	0	0	0	0	.000	-1	0-0	0	0	0	0	0	0	0	0	0	0	0	0
13	Will Holtan	20	0	0	0	24	.000	-9	7-14	7	0	0	0	0	0	0	0	0	0	0	0
7	Joncarlo Westerlund	13	0	0	0	16	.000	-5	5-10	5	0	0	0	0	0	0	0	0	0	0	0
TM	TEAM	9	0	0	0	0	.000	0	1-2	1	0	0	0	0	0	0	0	0	0	0	0
	Total	23	44	70	114	684	.064	-92	84-174	80	2	0	11	0	9	4	3	1	0	0	1
	Opponents	23	66	102	168	683	.097	-	92-187	91	0	1	16	0	14	14	1	2	0	0	6

			Goal a	verage		Save	s		Recor	d			Goals	allow	ed	
##	Goalie	gp-gs	minutes	ga	avg	saves	pct	w	ı	t	sho	рр	sh	en	pen	sog
1	Chris Amsden	10-10	614:08	26	2.54	258	.908	1	6	3	1	10	0	0	0	0
35	Erik Johnson	12-12	725:17	33	2.73	331	.909	3	8	1	0	5	0	0	0	0
30	Isaak Tjaden	1-1	58:52	3	3.06	28	.903	0	1	0	0	1	0	0	0	0
TM	EMPTY NET	9-0	10:57	4	-	0	.000	0	0	0	0	0	0	4	0	0
	Total	23-0	1409:14	66	2.81	617	.903	4	15	4	1	16	0	4	0	0
	Opponents	23-0	1409:14	44	1.87	640	.936	15	4	4	3	11	0	0	0	0



2016-17 CATEGORY LEADERS

The Automated ScoreBook Gustavus Adolphus Category Leaders (as of Feb 17, 2017) All games

50

## Points	GP	G	Α	Pts
11 Jake Bushey	23	4	16	20
18 Colin Hernon	22	5	5	10
22 Evan Erickson	21	7	2	9
14 Tim Donohue	21	4	4	8
19 Sam Majka	18	4	4	8
5 Drew Aspinwall	19	3	5	8
24 Van Sullivan	22	2	5	7
20 Nick Sheak	16	1	5	6
4 Joe Lindberg	18	3	2	5
6 Ross Kovacs	18	1	4	5
## Caala	GP	_		D4-
## Goals 22 Evan Erickson	21	G	A 2	Pts 9
18 Colin Hernon	22	5	5	10
11 Jake Bushev	23	4	16	20
14 Tim Donohue	21	4	4	8
19 Sam Majka	18	4		8
5 Drew Aspinwall	19	3	5	8
4 Joe Lindberg	18	3	2	5
24 Van Sullivan	22	2	2 5	8 5 7
26 Alex Koopmeiners	21	2	2	4
25 Russell Barone	15	2	0	2
## Power-Play Goals	GP	P	<u>PG</u>	
14 Tim Donohue	21		3 2 2	
5 Drew Aspinwall	19		2	
22 Evan Erickson	21		2	
## Short-Handed Goals	GP	SI	1G	
""		-		
## Game-Winning Goals 10 Colton Schmidt	GP	GV	_	
14 Tim Donohue	23 21		1	
22 Evan Erickson	21		1	
25 Russell Barone	15		1	
23 Russell Daloile	13		1	
## Plus/Minus	GP	+	<u>/-</u>	
6 Ross Kovacs	18	-	+6	
24 Van Sullivan	22		+1	
21 Garrett Elmore	1	-	+1	

## Acciete	GP	G		Pts	Sh	
## Assists 11 Jake Bushey	23	4	A	20	47	
18 Colin Hernon	22	5	5	10	50	
5 Drew Aspinwall	19	3	5	8	50	
24 Van Sullivan	22	2	5	7	41	
20 Nick Sheak	16	1	5	6	26	
14 Tim Donohue	21	4	4	8	34	
19 Sam Majka	18	4	4	8	51	
6 Ross Kovacs	18	1	4	5	3	
17 Reid Brown	17	1	3	4	29	
10 Colton Schmidt	23	1	3	4	52	
10 Cotton Schiller	23	1	3	7	32	
## Shots	GP	G	Α	Pts	Sh	Sh%
22 Evan Erickson	21	7	2	9	54	.130
10 Colton Schmidt	23	1	3	4	52	.019
19 Sam Majka	18	4	4	8	51	.078
18 Colin Hernon	22	5	5	10	50	.100
5 Drew Aspinwall	19	3	5	8	50	.060
11 Jake Bushey	23	4	16	20	47	.085
4 Joe Lindberg	18	3	2	5	44	.068
24 Van Sullivan	22	2	5	7	41	.049
14 Tim Donohue	21	4	4	8	34	.118
9 Jake McCann	22	1	1	2	32	.031
## Shot Pct.	GP	G	Α	Pts	Sh	Sh%
6 Ross Kovacs	18	1	4	5	3	.333
29 Seth Ensor	5	1	1	2	5	.200
25 Russell Barone	15	2	Ō	2	12	.167
22 Evan Erickson	21	7	2	9	54	.130
14 Tim Donohue	21	4	4	8	34	.118
18 Colin Hernon	22	5	5	10	50	.100
11 Jake Bushey	23	4	16	20	47	.085
26 Alex Koopmeiners	21	2	2	4	24	.083
19 Sam Majka	18	4	4	8	51	.078
4 Joe Lindberg	18	3	2	5	44	.068
3						
## Penalties	GP	Р	en O	Min		
3 Jared Docken	22 20		8	16		
13 Will Holtan 17 Reid Brown	17		7 6	14 12		
24 Van Sullivan	22		5	10		
14 Tim Donohue	22		5	16		
	13		5			
				10		
9 Jake McCann	22		5 5	10		
20 Nick Sheak	16			10		
5 Drew Aspinwall	19		5 4	10		
19 Sam Majka	18		4	8		
## Penalty Minutes	GP	P	en	Min		
14 Tim Donohue	21		5	16		
3 Jared Docken	22		8	16		
13 Will Holtan	20		7	14		
17 Reid Brown	17		6	12		

22

Joncarlo Westerlund

9 Jake McCann

5 Drew Aspinwall

20 Nick Sheak

24 Van Sullivan

19 Sam Majka