# GUSTAVUS MEN'S HOCKEY



# 2016-17 GAME NOTES

www.gustavus.edu/athletics/hky

@GustieAthletics

## 2016-17 GUSTAVUS SCHEDULE

DATE OPPONENT	TIME/RESULT
10/28 Saint John's (MIAC Showcase)	L 2-5
10/29 St. Olaf (MIAC Showcase)	W 4-1
11/4 NO. 1 UW-STEVENS POINT	T 3-3 (OT)
11/5 UW-Stout	L 1-2
11/11 UNIVERSITY OF ST. THOMAS*	L 1-3
11/12 University of St. Thomas*	L 2-5
11/18 No. 10 Augsburg College*	L 0-3
11/19 NO. 10 AUGSBURG COLLEGE*	L1-2
12/1 Saint John's University*	L1-3
12/3 SAINT JOHN'S UNIVERSITY*	T 2-2 (SW)
12/9 COLLEGE OF ST. SCHOLASTICA (Parents W	eekend) L1-4
12/10 NO. 7 UW-EAU CLAIRE (Parents Weekend	d) T 2-2 (OT)
1/7 UW-STOUT	T 3-3 (OT)
1/13 UW-Superior	L 3-5
1/14 UW-River Falls	L 1-4
1/20 ST. OLAF COLLEGE*	L 2-3 (OT)
1/21 St. Olaf College*	W 3-2 (OT)
1/27 Concordia College*	7 p.m.
1/28 Concordia College*	2 p.m.
2/3 Saint Mary's University*	7 p.m.
2/4 SAINT MARY'S UNIVERSITY*	7:05 p.m.
2/10 Bethel University*	7 p.m.
2/11 BETHEL UNIVERSITY*	7:05 p.m.
2/17 Hamline University*	7:05 p.m.
2/18 HAMLINE UNIVERSITY* (Senior Night)	7 p.m.

HOME GAMES in BOLD FACE CAPS; all times Central \* MIAC game

## **GUSTAVUS QUICK FACTS**

dosintos a	
Location:	St. Peter, Minnesota
Address:	800 West College Ave.
	St. Peter, MN 56082
Founded:	1862
Enrollment:	2,400
Nickname:	Golden Gusties
School Colors:	Black and Gold
Home Arena:	Don Roberts Ice Rink
Conference:	Minnesota Intercollegiate Athletic
NCAA Affiliation:	NCAA Division III
President:	Rebecca M. Bergman
Athletic Director:	Tom Brown
Assistant Athletic Director	: Jared Phillips
Athletic Trainer:	Troy Banse
Equipment Manager:	Jed Friedrich
Sports Information Direct	or: CJ Siewert
Sports Information Gradu	<b>ate Assistant:</b> Trent Jackson

-6-**Brett Petersen** 214-182-49 RECORD AT GAC, 17th SEASON HEAD COACH 87-110-28 Chris Howe HFAD COACH RECORD AT CC. 9th SEASON Minnesota Intercollegiate Athletic Conference Live Stats: Moorhead, Minn. http://concordiamn.prestosports.com/sports/ 18 Moorhead Sports Center Hockey Arena mice/2016-17/boxscores/20170127\_layp.xml Friday, January 27, 2017 Watch Live: http://www.ustream.tv/channel/concordia-college 7:00 p.m. Minnesota Intercollegiate Athletic Conference Live Stats: http://concordiamn.prestosports.com/sports/ Moorhead, Minn.

#### SETTING THE SCENE

2:00 p.m.

19

The Gustavus men's hockey team is set for an away Minnesota Intercollegiate Athletic Conference series at Concordia this weekend. Friday's game begins at 7 p.m., while Saturday's puckdrop is set for 2 p.m. Both games will be played at the Moorhead Sports Center Hockey Arena. The Gusties enter the weekend with a 2-11-4 overall record and 1-6-1 mark in the MIAC after a split with St. Olaf, while the Cobbers are 9-7-1 overall and 3-4-1 in the league after being swept at Augsburg.







mice/2016-17/boxscores/20170128 y1o0.xml

Watch Live:

http://www.ustream.tv/channel/concordia-college



Moorhead Sports Center Hockey Arena

Saturday, January 28, 2017



#### **MEN'S HOCKEY MEDIA CONTACT**

Sports Information Director: CJ Siewert
Email: siewert@gustavus.edu • Cell: 507-779-4135 • Office: 507-933-7647



## STATISTICAL COMPARISON

Gustavus		Concordia
1.88 (9th)	Goals For	2.59 (6th)
2.76 (4th)	Goals Against	2.80 (5th)
8/54-14.8% (7th)	Power Play	12/66-18.2% (4th)
11/49-77.6% (9th)	Penalty Kill	11/66-83.3% (5th)
124 (9th)	Penalty Minutes	218 (6th)

- 2016-17 overall per game averages with MIAC ranks

## THE SERIES

NIC	CON	CADE	A I A
~~~	1111	M	шл

All-Time Last Meeting Current Strea	k	83-27-6 L 0-3 (1/30/1) L - 1
Head Coach B Record at Gus Head Coach C Record at Con	tavus vs. Concordia <b>hris Howe</b>	214-182-49 21-12-6 87-110-28 9-7-4
Last Ten <u>Date</u> Jan. 30, 2016 Jan. 29, 2016 Nov. 15, 2014	Location St. Peter, Minn. St. Peter, Minn. Moorhead, Minn.	<b>5-3-2</b> <u>Result</u> L 0-3 W 6-3 T 3-3 (SL)
Nov. 14, 2014 Nov. 16, 2013 Nov. 15, 2013 Jan. 25, 2013 Jan. 26, 2013 Jan 28, 2012 Jan. 27, 2012	Moorhead, Minn. St. Peter, Minn. St. Peter, Minn. Moorhead, Minn. Moorhead, Minn. St. Peter, Minn. St. Peter, Minn.	W 2-1 W 3-1 L 3-1 W 7-4 L 3-1 W 2-0 T 4-4

## **CAREER SCORING VS. CONCORDIA**

Player	Games	Goals	Assists	Points
Tim Donohue	4	2	3	5
Sam Majka	4	2	2	4
Van Sullivan	2	0	3	3
Colin Hernon	3	1	1	2
Jared Docken	6	1	0	1
Jake McCann	4	0	1	1
Evan Erickson	2	0	1	1
Alex Koopmeiners	2	0	1	1
Goaltending	Record	Min.	GA	Saves
Erik Johnson	2-0-1	185:00	7	76
Chris Amsden	0-0-1	60:00	3	20

#### **GAME NOTES**

#### **GUSTAVUS EMBARKS ON 75TH SEASON OF MEN'S HOCKEY**

One of the most storied programs in collegiate men's hockey, Gustavus Adolphus College embarked on its 75th season with an all-time record of 863-641-81 and a mark of 573-436-50 in the Minnesota Intercollegiate Athletic Conference, including 14 league championships. The Gusties have earned a place in the NCAA Division III Tournament six times, which includes a runner-up finish in 2009.

Gustavus first recognized a men's hockey team in 1937 when then Director of Physical Education George Myrum became interested in the sport and raised the funds to sponsor a team. The Gusties fell to Carleton in their first ever intercollegiate game in 1936 and it would take until 1939, the first year Gustavus played on natural ice in the on-campus fieldhouse, for Gustavus to record the first victory in the program's history.

Gustavus went without a hockey team for a few years during World War II and was unable to attract enough players in 1951 and 1963, resulting in lost seasons. But in 1964, Athletics Director Lloyd Hollingsworth asked Don Roberts to restart the program and he accepted even though he had never played or coached hockey prior to taking over the reins of the fledgling Gustavus program. In Roberts' first season at the helm of the hockey program, the Golden Gusties skated to a record of 1-14 before quickly becoming a dominant force in the Minnesota Intercollegiate Athletic Conference (MIAC), securing 12 of the next 13 league titles. Roberts' teams also had success on the national stage, where they finished in the top four at the National Association of Intercollegiate Athletics (NAIA) championships for 10 consecutive years (1968-77). Gustavus finished second at the NAIA championships three times—1972, 1975, and 1977.

After Gustavus joined the NCAA in 1980, Roberts' Gusties would go on to play in the NCAA national tournament seven times, including an appearance in the Frozen Four in 1982 (where they finished third). Roberts coached the Golden Gusties to an overall record of 532-290-25 in 33 seasons (1964-97) and his teams claimed 13 league titles. His 532 wins currently rank 20th all-time across all divisions of college hockey and sixth in Division III.

Under the tutelage of 19 head coaches, the Gusties are nearing the program's 900th win with a winning percentage of .571. Gustavus boasts 46 All-Americans in its 75-season history, including one AHCA Player of the Year in David Martinson (2010).

#### **GUSTAVUS COACHING STAFF**

Brett Petersen enters his 17th season as the head coach of the Gustavus Adolphus men's hockey team for the 2016-17 season.

In his 16-year tenure behind the Gustavus bench, Petersen has compiled a 212-171-45 overall record. His 212 wins at Gustavus rank second behind legendary coach Don Roberts. He has been named MIAC Coach of the Year twice, once in 2001-02 after helping the Gusties make the jump from ninth place the year before to a second place finish in the conference, and again in 2009-10 after leading the Gusties to their first MIAC title since 1993. While at Gustavus, Petersen has worked with 18 All-Conference players, three MIAC Player of the Year recipients, eight AHCA All-Americans and one National Player of the Year (David Martinson, 2010).

Petersen, a Roseville, Minn. native, received his Bachelor of Science degree in business administration from the University of Denver in 1992 and his Master of Science degree in athletic administration in 2000 from St. Cloud State

Former men's hockey player Rory Dynan is in his second season as the assistant men's hockey coach at Gustavus. A 2010 graduate of Gustavus, Dynan is a former forward for the Gusties and a native of Maple Plaine, Minn. During his three seasons wearing the three-crowned sweater, Dynan played in 72 games, recording 24 goals and 23 assists for 47 points. Dynan was a member of the 2008-09 team that made it all the way to



## **GUSTAVUS HOCKEY FACTS**

2015-16 Record:	6-14-5
2015-16 MIAC Record/Finish:	5-8-3/Eighth
All-Time Record:	863-643-81
All-Time MIAC Record:	573-438-50
MIAC Championships :	14
All-MIAC Honorees Returning/Lost:	0/0

### **GUSTAVUS'S 2016-17 RECORD WHEN..**

At home 0-4-4 On the road 1-6-0 Neutral Site 1-1-0  GAC scores 4 or more goals 1-0-0 GAC scores 3 goals 1-1-2 GAC scores 2 or fewer goals 0-10-2  GAC scores first 1-3-2 Opponent scores first 1-8-2  GAC leads after 1st period 0-0-1 Opponent leads after 1st period 1-5-1 Tied after 1st period 1-5-2 GAC leads after 2nd period 1-0-2 Opponent leads after 2nd period 1-0-2 Opponent leads after 2nd period 1-7-1 Tied after 2nd period 1-7-1 Games decided by one goal 1-3-0 Games decided by two goals 0-3-0 Games decided by three goals 1-4-0 Games decided by four or more 0-0-0  GAC scores on the power play 1-3-2 GAC scores two or more PP goals 0-0-1  GAC outshoots opponent 2-2-3 GAC outshot by opponent 0-8-1 Shots equal 0-1-0  Thursday 0-1-0 Friday 0-5-1 Saturday 2-5-3 Sunday 0-0-0
Neutral Site  1-1-0  GAC scores 4 or more goals
GAC scores 4 or more goals GAC scores 3 goals 1-1-2 GAC scores 2 or fewer goals 0-10-2  GAC scores first 1-3-2 Opponent scores first 1-8-2  GAC leads after 1st period Opponent leads after 1st period 1-5-1 Tied after 1st period GAC leads after 2nd period 1-5-2 GAC leads after 2nd period 1-0-2 Opponent leads after 2nd period 1-7-1 Tied after 2nd period 1-7-1 Games decided by one goal Games decided by two goals Games decided by two goals Games decided by four or more 0-0-0  GAC scores on the power play GAC scoreless on the power play GAC scores two or more PP goals 0-0-1  GAC outshoots opponent CAC outshoots opponen
GAC scores 3 goals GAC scores 2 or fewer goals  GAC scores first  1-3-2 Opponent scores first  1-8-2  GAC leads after 1st period Opponent leads after 1st period 1-5-1 Tied after 1st period GAC leads after 2nd period 1-5-2 GAC leads after 2nd period 1-0-2 Opponent leads after 2nd period 1-7-1 Tied after 2nd period 1-7-1 Tied after 2nd period 0-3-1  Games decided by one goal Games decided by two goals Games decided by three goals Games decided by four or more 0-0-0  GAC scores on the power play GAC scoreless on the power play GAC scores two or more PP goals 0-0-1  Thursday Thursday 0-1-0  Thursday 0-1-0  Thursday 0-1-0  Thursday 0-1-0  Saturday 0-1-0  Saturday 0-0-0
GAC scores 2 or fewer goals  GAC scores first  1-3-2 Opponent scores first  1-8-2  GAC leads after 1st period Opponent leads after 1st period 1-5-1 Tied after 1st period GAC leads after 2nd period 1-5-2 GAC leads after 2nd period 1-0-2 Opponent leads after 2nd period 1-7-1 Tied after 2nd period 1-7-1 Games decided by one goal Games decided by two goals Games decided by three goals Games decided by three goals GAC scores on the power play GAC scores on the power play GAC scores two or more PP goals  GAC outshoots opponent CAC outshoots opponent C
GAC scores first  1-3-2 Opponent scores first  1-8-2  GAC leads after 1st period Opponent leads after 1st period 1-5-1 Tied after 1st period GAC leads after 2nd period 1-5-2 GAC leads after 2nd period 1-0-2 Opponent leads after 2nd period 1-7-1 Tied after 2nd period 0-3-1  Games decided by one goal Games decided by two goals Games decided by three goals Games decided by three goals Games decided by four or more  GAC scores on the power play GAC scores on the power play GAC scores two or more PP goals  GAC outshoots opponent CAC outshoots opponen
Opponent scores first  GAC leads after 1st period Opponent leads after 1st period Tied after 1st period GAC leads after 2nd period 1-5-1 Tied after 1st period GAC leads after 2nd period 1-0-2 Opponent leads after 2nd period 1-7-1 Tied after 2nd period 0-3-1  Games decided by one goal Games decided by two goals Games decided by three goals Games decided by four or more 0-0-0  GAC scores on the power play GAC scores son the power play GAC scores two or more PP goals 0-0-1  GAC outshoots opponent 2-2-3 GAC outshot by opponent O-8-1 Shots equal 0-1-0  Thursday 0-1-0 Friday 0-5-1 Saturday 2-5-3 Sunday 0-0-0
Opponent scores first  GAC leads after 1st period Opponent leads after 1st period Tied after 1st period GAC leads after 2nd period 1-5-1 Tied after 1st period GAC leads after 2nd period 1-0-2 Opponent leads after 2nd period 1-7-1 Tied after 2nd period 0-3-1  Games decided by one goal Games decided by two goals Games decided by three goals Games decided by four or more 0-0-0  GAC scores on the power play GAC scores son the power play GAC scores two or more PP goals 0-0-1  GAC outshoots opponent 2-2-3 GAC outshot by opponent O-8-1 Shots equal 0-1-0  Thursday 0-1-0 Friday 0-5-1 Saturday 2-5-3 Sunday 0-0-0
GAC leads after 1st period 0-0-1 Opponent leads after 1st period 1-5-1 Tied after 1st period 1-5-2 GAC leads after 2nd period 1-0-2 Opponent leads after 2nd period 1-7-1 Tied after 2nd period 1-7-1 Games decided by one goal 1-3-0 Games decided by two goals 0-3-0 Games decided by three goals 1-4-0 Games decided by four or more 0-0-0  GAC scores on the power play 1-3-2 GAC scores son the power play 1-7-1 GAC scores two or more PP goals 0-0-1  GAC outshoots opponent 2-2-3 GAC outshoots opponent 0-8-1 Shots equal 0-1-0  Thursday 0-1-0 Friday 0-5-1 Saturday 2-5-3 Sunday 0-0-0
Opponent leads after 1st period 1-5-1 Tied after 1st period 1-5-2 GAC leads after 2nd period 1-0-2 Opponent leads after 2nd period 1-7-1 Tied after 2nd period 1-7-1 Tied after 2nd period 1-3-0 Games decided by one goal 1-3-0 Games decided by two goals 0-3-0 Games decided by three goals 1-4-0 Games decided by four or more 0-0-0  GAC scores on the power play 1-3-2 GAC scores on the power play 1-7-1 GAC scores two or more PP goals 0-0-1  GAC outshoots opponent 2-2-3 GAC outshoots opponent 0-8-1 Shots equal 0-1-0  Thursday 0-1-0 Friday 0-5-1 Saturday 2-5-3 Sunday 0-0-0-0
Tied after 1st period 1-5-2 GAC leads after 2nd period 1-0-2 Opponent leads after 2nd period 1-7-1 Tied after 2nd period 0-3-1  Games decided by one goal 1-3-0 Games decided by two goals 0-3-0 Games decided by three goals 1-4-0 Games decided by four or more 0-0-0  GAC scores on the power play 1-3-2 GAC scores on the power play 1-7-1 GAC scores two or more PP goals 0-0-1  GAC outshoots opponent 2-2-3 GAC outshot by opponent 0-8-1 Shots equal 0-1-0  Thursday 0-1-0  Friday 0-5-1 Saturday 2-5-3 Sunday 0-0-0
GAC leads after 2nd period 1-0-2 Opponent leads after 2nd period 1-7-1 Tied after 2nd period 0-3-1  Games decided by one goal 1-3-0 Games decided by two goals 0-3-0 Games decided by three goals 1-4-0 Games decided by four or more 0-0-0  GAC scores on the power play 1-7-1 GAC scores two or more PP goals 0-0-1  GAC outshoots opponent 2-2-3 GAC outshot by opponent 0-8-1 Shots equal 0-1-0  Thursday 0-5-1 Saturday 2-5-3 Sunday 0-0-0
Opponent leads after 2nd period Tied after 2nd period O-3-1  Games decided by one goal Games decided by two goals Games decided by three goals Games decided by four or more O-0-0  GAC scores on the power play GAC scores two or more PP goals O-0-1  GAC outshoots opponent CAC
Tied after 2nd period 0-3-1  Games decided by one goal 1-3-0 Games decided by two goals 0-3-0 Games decided by three goals 1-4-0 Games decided by four or more 0-0-0  GAC scores on the power play 1-3-2 GAC scoreless on the power play 1-7-1 GAC scores two or more PP goals 0-0-1  GAC outshoots opponent 2-2-3 GAC outshot by opponent 0-8-1 Shots equal 0-1-0  Thursday 0-1-0 Friday 0-5-1 Saturday 2-5-3 Sunday 0-0-0
Games decided by one goal Games decided by two goals Games decided by three goals Games decided by four or more  GAC scores on the power play GAC scoreless on the power play GAC scores two or more PP goals  GAC outshoots opponent GAC outshoots opponent GAC outshoots opponent CHAC outshoots opp
Games decided by two goals Games decided by three goals Games decided by four or more  GAC scores on the power play GAC scoreless on the power play GAC scores two or more PP goals  GAC outshoots opponent GA
Games decided by two goals Games decided by three goals Games decided by four or more  GAC scores on the power play GAC scoreless on the power play GAC scores two or more PP goals  GAC outshoots opponent GA
Games decided by three goals Games decided by four or more  GAC scores on the power play GAC scoreless on the power play GAC scores two or more PP goals  GAC outshoots opponent GAC outshot by opponent Shots equal  Thursday Thursday Thursday Thursday Tol-0  Saturday Saturday Saturday Solution Solutio
Games decided by four or more 0-0-0  GAC scores on the power play 1-3-2 GAC scoreless on the power play 1-7-1 GAC scores two or more PP goals 0-0-1  GAC outshoots opponent 2-2-3 GAC outshot by opponent 0-8-1 Shots equal 0-1-0  Thursday 0-1-0 Friday 0-5-1 Saturday 2-5-3 Sunday 0-0-0
GAC scores on the power play GAC scoreless on the power play GAC scoreless on the power play GAC scores two or more PP goals  GAC outshoots opponent GAC outshot by opponent O-8-1 Shots equal  Thursday O-1-0 Friday O-5-1 Saturday Saturday Saturday O-0-0
GAC scoreless on the power play GAC scores two or more PP goals  GAC outshoots opponent GAC outshot by opponent Shots equal  Thursday Thursday Friday Saturday Saturday Sunday  O-0-0
GAC scoreless on the power play GAC scores two or more PP goals  GAC outshoots opponent CAC outshoots opponent CAC outshoot by opponent CAC outshoots opponent CAC outshoot by opponen
GAC scores two or more PP goals  GAC outshoots opponent  GAC outshoot by opponent  Shots equal  Thursday  Thursday  Friday  Saturday  Saturday  Sunday  O-0-0
GAC outshot by opponent 0-8-1 Shots equal 0-1-0  Thursday 0-1-0 Friday 0-5-1 Saturday 2-5-3 Sunday 0-0-0
GAC outshot by opponent 0-8-1 Shots equal 0-1-0  Thursday 0-1-0 Friday 0-5-1 Saturday 2-5-3 Sunday 0-0-0
Shots equal 0-1-0  Thursday 0-1-0  Friday 0-5-1 Saturday 2-5-3 Sunday 0-0-0
Thursday 0-1-0 Friday 0-5-1 Saturday 2-5-3 Sunday 0-0-0
Friday 0-5-1 Saturday 2-5-3 Sunday 0-0-0
Saturday 2-5-3 Sunday 0-0-0
Sunday 0-0-0
In October 1-1-0
III OCCODEI
In November 0-5-1
In December 0-2-2
In January 1-3-1
In February 0-0-0
Following a win 0-0-1
Following a loss 2-7-2
Following a tie 0-2-0
020

#### **GAME NOTES**

the NCAA Division III championship game. During that remarkable season, Dynan was third on the team with 24 points (eight goals, 16 assists).

#### **LAST SEASON AT A GLANCE**

The Gustavus men's hockey team had a down year last season as it posted a 6-14-5 overall record and 5-8-3 mark in the MIAC. The five wins in the MIAC matched the 2014-15 campaign. For the second straight season, the Gusties missed the playoffs after posting a string of 13 consecutive MIAC Playoff appearances as well as a streak of seven straight winning seasons.

Although no Gustie made the MIAC All-Conference Team, Chris Amsden (So., St. Peter, Minn.) was named to the All-Rookie Team. Amsden completed his rookie campaign wearing the three-crowned sweater with 13 games played and 12 starts. He posted a 2.62 goals against average, .911 save percentage, and a 2-8-2 overall record – both his goals against average and save percentage ranked fourth in the MIAC. The local St. Peter product allowed 35 goals and made 358 saves after logging 801:36 between the pipes.

#### **MINNESOTA GROWN**

Gustavus' 2016-17 roster includes 28 players, 20 of which hail from the State of Hockey. Seven come from out of state - Russell Barone (Fy., Mohena, III.), Reid Brown (Fy., Superior, Colo.), Garrett Elmore (Fy., Brentwood, Tenn.), Seth Ensor (Fy., Sugar Land, Texas), Ross Kovacs (Sr., Dickinson, N.D.), Van Sullivan (So., Brentwood, Tenn.), and J.T. Walters (Jr., Escondido, Calif.), while one, first-year Axel Hallin, comes from Hovas, Sweden.

#### PRIOR EXPERIENCE

Twenty-six of the 28 players on this season's roster previously played junior hockey before beginning their collegiate careers. Joe Lindberg (Jr. Excelsior, Minn.) and Nick Sheak (Jr., Woodbury, Minn.) are the only two Gusties to come straight out of high school with no junior hockey experience.

Junior Hockey League - number of Gusties
North American Hockey League (NAHL) - 8
North American Tier III Hockey League (NA3HL) - 7
Eastern Junior Hockey League (EJHL) - 2
Western States Hockey League (WSHL) - 2
Minnesota Junior Hockey League (MNJHL) - 1
Superior International Junior Hockey League (SIJHL) - 1
British Columbia Hockey League (BCHL) - 1
Central Canada Hockey League (CCHL) - 1
American West Hockey League (AWHL) - 1
Northern Ontario Junior Hockey League (NOJHL) - 1

#### CAPTAIN'S LOG

The 2016-17 Gustavus men's hockey team is led by senior captains Sam Majka (Wayzata, Minn.), Drew Aspinwall (Maple Grove, Minn.) and Jared Docken (Northfield, Minn.). Majka wears the "C" on his Gustie sweater, while Aspinwall and Docken wear the "A." In the 75-year history of Gustavus men's hockey, Majka is the 89th student-athlete to earn the right of wearing a "C" on his Gustavus sweater, as he is now doing for the second straight season.

#### SENIOR LEADERSHIP

The Gusties have gone from just two seniors last season to eight this year. Sam Majka, Jared Docken, Joncarlo Westerlund, Alex Koopmeiners, Ross Kovacs, Drew Aspinwall, Joe Lindberg, and Erik Johnson are in their final season wearing the Black and Gold.

#### THE LONG AND WINDING ROAD

To go along with the team's standard 16 Minnesota Intercollegiate Athletic Conference contests, this season's long and winding schedule features non-conference games against teams belonging to the MIAC, WIAC and NCHA. In addition to non-league games against conference foes Saint John's and St. Olaf to begin the season at the MIAC Showcase, Gustavus faces UW-Stevens Point (Nov. 4), UW-Stout (Nov. 5, Jan. 7), UW-Eau



## 2016-17 MIAC STANDINGS

SCH00L	POINTS	MIAC	OVERALL
Augsburg	20	6-1-1	12-3-2
St. Thomas	19	6-1-1	8-5-4
Saint Mary's	18	6-4	10-7-2
Saint John's	17	5-3-2	10-6-3
Hamline	16	5-4-1	8-8-3
Concordia	11	3-4-1	9-7-1
St. Olaf	11	3-6-1	5-12-2
Gustavus	5	1-6-1	2-11-4
Bethel	3	0-6-2	1-14-2

## **2015-16 MIAC AWARDS**

#### Player-of-the-Year

Charlie Adams, Hamline (Sr., Forward, Mahtomedi, Minn.)

#### Coach-of-the-Year

Chris Brown, Augsburg (10th season)

## 2016-17 MIAC PRESEASON POLL

Rank	Institution	Total
1	Augsburg (5)	61
2	St. Thomas (2)	57
3	Saint John's (2)	49
4	Saint Mary's	40
5	Concordia	37
6	Gustavus	27
7	Hamline	25
8	St. Olaf	20
9	Bethel	8

## USCHO.COM DIII POLL (JAN. 23)

No.	Team	Record	Points	Last Poll		
1	St. Norbert (18)	14-2-1	298	1		
2	Norwich (2)	17-1-2	282	2		
3	Oswego	14-3-1	260	3		
4	Geneseo	12-2-3	230	5		
5	Wisconsin-Stevens Point	13-4-3	220	4		
6	Wisconsin-Eau Claire	13-4-3	187	6		
7	Hobart	11-2-3	170	9		
8	Hamilton	12-2-2	146	8		
9	Adrian	12-5-2	145	7		
10	Buffalo State	13-3-1	129	10		
11	Augsburg	12-3-2	119	11		
12	Amherst	11-3-1	52	NR		
12	Endicott	12-3-2	52	12		
14	Colby	7-4-4	27	14		
15	Neumann	11-5-2	21	13		
15	Trinity	10-5-1	21	NR		
Read	Read more: http://www.uscho.com/rankings/d-iii-mens-poll					

#### **GAME NOTES**

Claire (Dec. 10), UW-Superior (Jan. 13) and UW-River Falls (Jan. 14) of the WIAC, and St. Scholastica (Dec. 9) of the NCHA. The Gusties play 11 of its games at home at Don Roberts Ice Rink.

#### **LAST TIME OUT**

The Gustavus men's hockey team got retribution Saturday, defeating St. Olaf 3-2 in overtime one day removed from a 3-2 overtime loss to the Olas

St. Olaf took a 2-0 lead in the first period, scoring a power play goal a the 7:48 mark and then an even-strength score with 1:14 left in the frame. Shots were even 9-9 after the first 20 minutes. The Gusties outshot the Oles 11-4 in the second but were unable to find the back of the net and the home squad carried a two-goal lead into the third.

The Gusties got a power play opportunity at the 3:35 mark in the third period and took advantage a minute in to the man advantage as Colin Hernon (Jr., Bloomington, Minn.) scored his fourth goal of the season, assisted by Joe Lindberg (Sr., Excelsior, Minn.) and Jake Bushey (Jr., Duluth, Minn.). Five minutes later, Bushey found Lindberg for the equalizer. Bushey now has 13 assists (3rd/MIAC) and 16 points (7th/MIAC), both marks that lead the team.

Halfway through the extra period, Evan Erickson (So., Woodbury, Minn.) found the back of the net for a team-best seventh time this season, giving the Gusties their first league win of the season.

Erik Johnson (Sr., Sauk Rapids, Minn.) got his second straight start in net for the Gusties and earned the win after making 20 saves.

#### **LAST TIME THEY MET - GUSTIES VS. COBBERS**

The Gusties suffered a 3-0 shutout by Concordia College on Jan. 30, 2016 at Don Roberts Ice Rink. While the Gusties fought hard, with both teams going scoreless in the first period, Gustavus allowed three Cobber goals during the remainder of the game.

The first period went scoreless, despite Gustavus's 12 shots on goal versus Concordia's seven. The Cobbers had two power play opportunities, but were still unable to find the back of the net, going into the second tied at zero.

Concordia upped its game, scoring two goals in the second. The first goal came at the 5:25 mark from Jon Grebosky with the assist going to Mario Bianchi and Zach Doerring. This marks Grebosky's tenth goal of the season, while Bianchi and Doerring improve their number of assists to four and ten, respectively. The Cobbers' second goal of the period was netted by Garrett Hendrickson, and assisted by Jordie Bancroft and Jake Zeleznikar. Hendrickson's goal gave Concordia a two-goal advantage going into the third period 2-0.

Not even two minutes into the final period, the Cobbers found the back of the net for a third time. The goal came from Adam Wiertzema, as he scored his third goal of the season after only 1:55 of play, with an assist from Tucker Coborn and Doerring. In the end, Gustavus was defeated 3-0, with goalie Chris Amsden (Fy., St. Peter, Minn.) tallying 20 saves.

Gustavus outshot Concordia 27-23 in total, but gave the man-advantage to the Cobbers four times throughout the game, versus only two Gustie power plays. Concordia was also nearly doubled the number of Gustie faceoff wins 41-24.



#### **HEAD COACH BRETT PETERSEN**

17th Season 214-182-49 at Gustavus Office: 507-933-7615

Email: bpeters4@gustavus.edu

Brett Petersen enters his 17th season as the head coach of the Gustavus Adolphus men's hockey team for the 2016-17 season.

In his 16-year tenure behind the Gustavus bench, Petersen has compiled a 212-171-45 overall record. His 212 wins at Gustavus rank second behind legendary coach Don Roberts. He has been named MIAC Coach of the Year twice, once in 2001-02 after helping the Gusties make the jump from ninth place the year before to a second place finish in the conference, and again in 2009-10 after leading the Gusties to their first MIAC title since 1993. While at Gustavus, Petersen has worked with 18 All-Conference players, three MIAC Player of the Year recipients, eight AHCA All-Americans and one National Player of the Year (David Martinson, 2010).



Petersen, a Roseville, Minnesota native, started his coaching career with the St. Paul Vulcans of the United States Hockey League (USHL) from 1992-1994. He was named assistant coach at St. Cloud State University of the Western Collegiate Hockey Association (WCHA) in the spring of 1994. During his six years at St. Cloud State, he coordinated the recruiting process for head coach Craig Dahl, while also being closely involved with practice planning, player development and bench coaching.

In the classroom, Petersen received his Bachelor of Science degree in business administration from the University of Denver in 1992 and his Master of Science degree in athletic administration in 2000 from St. Cloud State. He was a four-year letter winner in hockey while at Denver and was named to the WCHA All-Academic team for three years. Petersen served as the team's assistant captain during his junior and senior seasons.

Petersen had the opportunity to represent USA Hockey on several difference occasions during his playing career including the U.S. Olympic Festival in Oklahoma City in 1990 and the World University Games in Sapporo, Japan in 1991. He was drafted by the Calgary Flames of the National Hockey League (NHL), but did not play professional hockey.

Along with his coaching duties at Gustavus, Petersen's responsibilities include managing Lund Arena, the College's multi-purpose facility that houses the ice sheet from October through March for team practices and games. The facility is then used for physical education classes, concerts and conventions the rest of the year.

Brett lives in St. Peter with his wife, Linda, and their daughters, Katherine and Natalie.

THE PETERSEN FILE						
Hometown	Coaching	<u>Year</u>	Overall	MIAC	Finish	
Roseville, Minnesota	• 1992-94 - Assistant Coach, St. Paul Vulcans	2000-01	6-16-3	3-11-2	9th	
,	(USHL)	2001-02	14-9-4	9-4-4	2nd	
Education	• 1994-00 - Assistant Coach, St. Cloud State	2002-03	14-12-1	8-7-1	4th	
	(WCHA)	2003-04	12-11-3	9-5-2	3rd	
Bachelor's Degree: Business	(WCHA)	2004-05	10-14-1	7-8-1	T-5th	
Administration (Denver `92)		2005-06	14-11-1	9-7-0	5th	
<ul> <li>Master's Degree: Sport Administration</li> </ul>	Coaching Awards	2006-07	11-13-2	9-6-1	5th	
(St. Cloud State `00)	<ul> <li>MIAC Coach of the Year - 2002, 2010</li> </ul>	2007-08	13-12-1	10-6-0	4th	
,	,	2008-09	19-11-0	10-6-0	T-2nd	
Family	NCAA Annonyangas	2009-10	20-7-2	12-2-2	1st	
Family	NCAA Appearances	2010-11	15-10-2	8-6-2	T-4th	
Wife, Linda; daughters Katherine and	• 2009, 2010, 2012	2011-12	17-7-5	8-5-3	2nd	
Natalie.		2012-13	17-8-3	9-5-2	4th	
	MIAC Titles	2013-14	16-7-4	12-3-1	2nd	
	• 2010	2014-15	8-9-8	5-5-6	7th	
	2010	2015-16	6-13-4	5-7-2	8th	
		<u>2016-17</u>	2-11-4	1-6-1		
		TOTALS	214-182-49	135-97-30	1Title	



#### **GAME 2016-17 GUSTAVUS TEAM SUPERLATIVES**

**Largest Margin of Victory:** 3, 4-1 win against St. Olaf (Oct. 29)

**Largest Margin of Defeat:** 3 (4x), most recently 4-1 loss vs. UW-River Falls (Jan. 14)

**Most Goals, Game:** 4, 4-1 win against St.Olaf (Oct. 29)

**Most Goals, 1st Period:** 1 (5x), most recently 5-3 loss at UW-Superior (Jan. 13)

**Most Goals, 2nd Period:** 3, 4-1 win against St. Olaf (Oct. 29)

Most Goals, 3rd Period: 2 vs. UW-Stout (Jan. 7)

**Most Goals Allowed, 1st Period:** 2 (4x), most recent at St. Olaf (Jan. 21)

Most Goals Allowed, 2nd Period: 3, 2-5 loss against St. Thomas (Nov. 12)

**Most Goals Allowed, 3rd Period:** 3, 2-5 loss against Saint John's (Oct. 28)

**Most Shots, Game:** 48,vs. UW-Stout (Jan. 7)

Most Shots, 1st Period: 12, 3-0 loss against Augsburg (Nov. 18)

Most Shots, 2nd Period: 17 (2x), most recently vs. UW-Stout (Jan. 7)

**Most Shots, 3rd Period:** 19, 2-5 loss against Saint John's (Oct. 28)

Most Shots, OT: 5, vs. UW-Stout (Jan. 7)

**Most Shots Allowed, Game:** 41, 2-5 loss against St. Thomas (Nov. 12)

**Most Shots Allowed, 1st Period:** 14 (2x), most recently vs. UW-Stout (Jan. 7)

**Most Shots Allowed, 2nd Period:** 17 (2x), most recently 3-0 loss against Augsburg (Nov. 18)

Most Shots Allowed, 3rd Period: 15, 1-2 loss against UW-Stout (Nov. 5)

**Most Shots Allowed, OT:** 3 (3x), most recently vs. UW-Stout (Jan. 7)

**Fewest Shots, Game: 16, 5-1** loss at UW-Stevens Point (Nov. 6)

**Fewest Shots, Regulation Period:** 2, 1-3 loss against St. Thomas (Nov. 11)

**Fewest Shots, 1st Period:** 2, 1-3 loss against St. Thomas (Nov. 11)

Fewest Shots, 2nd Period: 4, 2-2 tie vs. Saint John's (Dec. 3)

Fewest Shots, 3rd Period: 3, 5-3 loss vs. UW-Superior (Jan. 13)

Fewest Shots, OT: 0, 3-3 tie against UW-Stevens Point (Nov. 4)

Fewest Shots Allowed, Game: 24, 4-1 win against St. Olaf (Oct. 29)

**Fewest Shots Allowed, 1st Period:** 5, 2-2 tie against UW-Eau Claire (Dec. 10)

**Fewest Shots Allowed, 2nd Period:** 4 (2x), most recent 3-2 win at St. Olaf (Jan. 21)

**Fewest Shots Allowed, 3rd Period:** 7, 3-0 loss against Augsburg (Nov. 18)

**Fewest Shots Allowed, OT:** 1 (3x), most recent 3-2 win at St. Olaf (Jan. 21)

**Most PIM, Game:** 13, 5-3 loss vs. UW-Superior (Jan. 13)

**Most Opponent PIM, Game:** 15, 2-2 tie against UW-Eau Claire (Dec. 10)

**Most Combined PIM:** 25 (2x), most recent 5-3 loss vs. UW-Superior (Jan. 13)

**Fewest PIM, Game**: 2, 4-1 win against St. Olaf (Oct. 29)

**Fewest Opponent PIM, Game:** 4 (4x), most recently 3-2 win at St. Olaf (Jan. 21)

**Fewest Combined PIM, Game:** 6, 4-1 win against St. Olaf (Oct. 29)

**Most PPG, Game:** 2, 3-3 tie against UW-Stevens Point (Nov. 4)

**Best PP, Game:** 1-2, 2-5 loss against St. Thomas (Nov. 12)

**Most PP Opportunities, Game:** 7, 3-3 tie against UW-Stevens Point (Nov. 4)

**Best PK:** 0-5, 3-3 tie against UW-Stevens Point (Nov. 4)

Most Opponent PPG, Game: 3, 2-5 loss against Saint John's (Oct. 28)

**Most Opponent PP Opportunities, Game:** 5, 2-2 tie against UW-Eau Claire (Dec. 10)

**Best Opponent PK:** 0-5 (2x), most recent 4-1 loss vs. UW-River Falls (Jan. 14)



#### 2016-17 GUSTAVUS MEN'S HOCKEY ROSTER

<u>NO.</u>	<u>NAME</u>	<u>YR</u>	<u>POS</u>	<u>HGT</u>	WGT	<u>HOMETOWN</u>	HIGH SCHOOL	LAST TEAM
1	Chris Amsden	So.	G	6-4	190	St. Peter, Minn.	St. Peter	North Iowa (NA3HL)
3	Jared Docken <sup>A</sup>	Sr.	D	5-10	180	Northfield, Minn.	Northfield	Brookings (NAHL)
4	Joe Lindberg	Sr.	D	6-1	190	Excelsior, Minn.	Minnetonka	Minnetonka HS
5	Drew Aspinwall <sup>A</sup>	JSr	D	6-1	195	Maple Grove, Minn.	Maple Grove	Fresno (NAHL)
6	Ross Kovacs	Sr.	D	6-3	215	Dickinson, N.D.	Dickinson	Hawksbury (CCHL)
7	Joncarlo Westerlund	Sr.	F	5-10	190	Baudette, Minn.	Lake of the Woods	Dallas (WSHL)
8	Jared Bromberg	Fy.	D	6-1	195	Rochester, Minn.	John Marshall	La Crosse (NA3HL)
9	Jake McCann	Jr.	F	5-9	170	Shoreview, Minn.	Roseville	Minot (NAHL)
10	Colton Schmidt	Fy.	F	5-10	185	Eden Prairie, Minn.	Eden Prairie	Brookings (NAHL)
11	Jake Bushey	Jr.	D	6-1	185	Dulut <mark>h, Mi</mark> nn.	Duluth Marshall	Fairbanks (NAHL)
12	Kegan Couture	Fy.	F	5-10	190	Peq <mark>uot Lake</mark> s, Minn.	Pequot Lakes	Bozeman (NA3HL)
13	Will Holtan	So.	D	6-3	235	Ro <mark>chester, Min</mark> n.	Rochester Mayo	Wisconsin (NA3HL)
14	Tim Donohue	So.	F	5-11	195	B <mark>loomington, M</mark> inn.	Bloomington Jefferson	Minot (NAHL)
15	Nick Green	Fy.	F	6-1	185	Minnetonka, Minn.	Minnetonka	Yellowstone (NA3HL)
17	Reid Brown	Fy.	F	6-1	185	Superior, Colo.	Shattuck-St. Mary's	La Crosse (NA3HL)
18	Colin Hernon	Jr.	F	5-11	190	Bloomington, Minn.	Bloomington Jefferson	MN Magicians (NAHL)
19	Sam Majka <sup>C</sup>	Sr.	F	6-0	185	Wayzata, M <mark>inn.</mark>	Wayzata	Coquitlam (BCHL)
20	Nick Sheak	Jr.	F	5-11	170	Woodbury, M <mark>inn.</mark>	Woodbury	Woodbury HS
21	Garrett Elmore	Fy.	F	6-5	210	Brentwood, Tenn.	Brentwood	Brookings (NAHL)
22	Evan Erickson	So.	F	5-9	175	Woodbury, Minn.	<b>Wo</b> odbury	MN Iron Rangers (SIJHL)
24	Van Sullivan	So.	F	6-1	195	Brentwood, Tenn.	<mark>Rave</mark> nwood	Valley Jr Warriors (EJHL)
25	Russell Barone	Fy.	F	5-9	180	Mohena, III.	Lincolnway East	Wisconsin (NA3HL)
26	Alex Koopmeiners	Sr.	F	5-10	185	St. Cloud, Minn.	St. Cloud Cathedral	Concordia (MIAC)
27	Alex Hallin	Fy.	D	5-8	175	Hovas, Sweden	National Sports Academy	Vermont (EHL)
28	Mike Fabie	Jr.	F	6-2	195	St. Paul, Minn.	Minnehaha Acaedmy	Fresno (WSHL)
29	Seth Ensor	So.	F	5-11	205	Sugar Land, Texas	Monarch	Finlandia (NCHA)
30	Isaak Tjaden	Jr.	G	5-9	160	Northfield, Minn.	Northfield	Billings (AWHL)
35	Erik Johnson	Sr.	G	6-0	180	Sauk Rapids, Minn.	Sauk Rapids-Rice	Rochester (MNJHL)

**HEAD COACH:** Brett Petersen (17th Season)


**ASSISTANT COACH:** Rory Dynan

**C:** Denotes Captain

A: Denotes Assistant Captain



#### 2016-17 GUSTAVUS MEN'S HOCKEY PRONUNCIATION GUIDE



**FRONT ROW (L TO R)** | Erik Johnson, Colin Hernon, Alex Koopmeiners, Ross Kovacs, Jared Docken, Sam Majka, Drew Aspinwall, Joe Lindberg, Joncarlo Westerlund, Isaak Tjaden

**SECOND ROW (L TO R)** | Head Coach Brett Petersen, Chris Amsden, Tim Donohue, J.T. Walters, Van Sullivan, Jared Bromberg, Garrett Elmore, Will Holtan, Nick Greene, Manager Carter Lindley and Assistant Coach Rory Dynan

**TOP ROW (L TO R)** | Evan Erickson, Axel Hallin, Colton Schmidt, Nick Sheak, Jake Bushey, Reid Brown, Seth Ensor, Kegan Couture, Russell Barone, and Jake McCann

#### **PRONUNCIATION GUIDE**

8	Jared Bromberg (BROHM-berg)	20	Nick Sheak (sheek)
12	Kegan Couture (KO-tour)	25	Russell Barone (BA-rohn)
14	Tim Donohue (DON-ah-hue)	26	Alex Koopmeiners (COUP-miners)
18	Colin Hernon (HER-nun)	27	Axel Hallin (hay-LEEN)
19	Sam Majka (MAY-kuh)	30	Isaak Tjaden (CHAY-den)



#### 2016-17 INDIVIDUAL GAME HIGHS




No. 1 Chris Amsden

Fewest Goals: 2 (3x), most recent 12/10 vs.

**UW-Eau Claire** 

**Most Saves:** 36, 11/4 vs UW-Stevens Point **Most Minutes:** 65:00 (3x), most recent 12/10

vs. UW-Eau Claire Winning-Streak: 0



No. 6
Ross Kovacs
Goals: 0

Assists: 1 (2x), most recent 1/13 @ UW-Superior Points: 1 (2x), most recent 1/13 @ UW-Superior

Plus/Minus: +2, 10/28 vs Saint John's

**PIM:** 2, 11/5 at UW-Stout

Shots On Goal: 1, 1/13 @ UW-Superior



No. 3 Jared Docken Goals: 0


Assists: 0
Points: 0

**Plus/Minus:** +1, 11/4 vs. UW-Stevens Point **PIM:** 2 (4x), most recent 12-3/16 vs. Saint

John's

Shots On Goal: 3 (2x), most recent 1/20 @

St. Olaf



No. 7

Joncarlo Westerlund

Goals: 0 Assists: 0 Points: 0

Plus/Minus: 0 (4x), most recent 1/7 vs. UW-

Stout

**PIM:** 4, 12/1 @ Saint John's

Shots On Goal: 3 (2x), most recent 11/19 vs.

Augsburg)



No. 4

Joe Lindberg

**Goals:** 1 (2x), most recent 1/21 @ St. Olaf **Assists:** 1 (2x), most recent 1/21 @ St. Olaf

Points: 2, 1/21 @ St. Olaf

Plus/Minus: +1 (2x), most recent 1/21 @ St.

Olaf **PIM:** 0

Shots On Goal: 5, 11/18 vs Augsburg



No. 8

Jared Bromberg

Goals: 0
Assists: 0
Points: 0

Plus/Minus: 0, 11/5 @ UW-Stout

**PIM:** 0

Shots On Goal: 0



No. 5

Drew Aspinwall

Goals: 1 (3x), most recent 12/10 vs. UW-Eau

Claire

Assists: 1 (2x), most recent 1/20 vs. St. Olaf Points: 1 (5x), most recent 1/20 vs. St. Olaf Plus/Minus: +2 (2x), most recent 12/3 vs.

Saint John's **PIM:** 0

Shots On Goal: 7, 1/7 vs. UW-Stout



No. 9

Jake McCann

**Goals:** 1, 1/20 vs. St. Olaf **Assists:** 1, 1/20 vs. St. Olaf **Points:** 2, 1/20 vs. St. Olaf

**Plus/Minus:** +2, 1/20 vs. St. Olaf **PIM:** 2 (3x), most recent 1/20 vs. St. Olaf

**Shots On Goal:** 5, 1/20 vs. St. Olaf



#### 2016-17 INDIVIDUAL GAME HIGHS



No. 10
Colton Schmidt
Goals: 0
Assists: 1 (2x) most recent 11/4

Assists: 1 (2x), most recent 11/4 vs. UW-

Stevens Point

Points: 1 (2x), most recent 11/4 vs UW-Stevens Point Plus/Minus: +1 (2x) most recent 11/5 @ UW-Stout PIM: 2 (2x), most recent 12/1 @ Saint John's Shots On Goal: 6, 1/7 vs. UW-Stout



No. 14
Tim Donohue
Goals: 1 (2x), most recent 1/20 vs. St. Olaf
Assists: 1 (2x), most recent 12/10 vs. UW-Eau Claire
Points: 1 (4x), most recent 1/20 vs. St. Olaf
Plus/Minus: +2, 1/20 vs. St. Olaf
PlM: 5 (2x), most recent 1/21 @ St. Olaf
Shots On Goal: 3 (3x), most recent 11/19 vs.
Augsburg



No. 11
Jake Bushey
Goals: 1 (2x), most recent 1/14 @ UW-River Falls
Assists: 2 (4x) most recent 1/21 @ St. Olaf

Assists: 2 (4x), most recent 1/21 @ St. Olaf Points: 2 (4x), most recent 1/21 @ St. Olaf Plus/Minus: +2 (2x), most recent 1/7 vs.

**UW-Stout** 

**PIM:** 2 (3x), most recent 1/13 @ UW-Superior **Shots On Goal:** 4, 1/7 vs. UW-Stout



No. 15
Nick Greene
Goals: 1, 11/12 @ St. Thomas
Assists: 1, 1/13 @ UW-Superior

**Points:** 1 (2x), most recent 1/13 @ UW-Superior **Plus/Minus:** 0 (9x), most recent 1/21 @ St.

0laf

**PIM:** 2 (2x), most recent 1/20 vs. St. Olaf **Shots On Goal:** 5, 1/7 vs. UW-Stout



No. 12 Kegan Couture Goals: 0 Assists: 0 Points: 0

**Plus/Minus:** +1, 10/29 vs. St. Olaf **PIM:** 2, 10/29 vs. St. Olaf

Shots On Goal: 2 (2x), most recent 10/29 vs

St. Olaf



No. 17 Reid Brown Goals: 1, 1/7 vs. UW-Stout

Assists: 1 (2x), most recent 11/11 vs. St. Thomas Points: 1 (3x), most recent 11/7 vs. UW-Stout Plus/Minus: +1 (2x), most recent 11/11 vs St.

Thomas

**PIM:** 4, 12/10 vs. UW-Eau Claire **Shots On Goal:** 4, 11/11 vs. St. Thomas




No. 13 Will Holtan Goals: 0 Assists: 0 Points: 0

**Plus/Minus:** +2, 1/20 vs. St. Olaf

**PIM:** 4, 1/20 vs. St. Olaf

Shots On Goal: 3, 12/10 vs. UW-Eau Claire



No. 18
Colin Hernon
Goals: 1 (4x), most recent 1/21 @ St. Olaf
Assists: 1 (4x), most recent 1/13 @ UW-Superior

**Points:** 2, 10/29 vs. St. Olaf


Plus/Minus: +1 (6x), most recent 1/13 @

**UW-Superior** 

**PIM:** 2, 11/4 vs. UW-Stevens Point **Shots On Goal:** 7, 12/3 vs. Saint John's



#### 2016-17 INDIVIDUAL GAME HIGHS



No. 19 Sam Majka

Goals: 1 (3x), most recent 1/13 @ UW-Superior Assists: 1 (2x), most recent 1/7 vs. UW-Stout Points: 1 (5x), most recent 1/13 @ UW-Superior Plus/Minus: +1 (4x), most recent 1/13 vs. UW-Superior

**PIM:** 2 (3x), most recent 12/3 vs. Saint John's **Shots On Goal:** 5 (3x), most recent 11/19 vs. Augsburg



No. 23 J.T. Walters Goals: 0 Assists: 0 Points: 0

Plus/Minus: 0 (3x), most recent 1/21 @ St. Olaf

**PIM:** 2 (2x), most recent 11/11 vs. St. Thomas **Shots On Goal:** 1 (2x), most recent 11/11 vs. St. Thomas



No. 20 Nick Sheak Goals: 0

Assists: 2, 12/3 vs. Saint John's Points: 2, 12/3 vs. Saint John's Plus/Minus: +2, 12/3 vs. Saint John's

PIM: 2 (4x), most recent 1/14 @ UW-River Falls Shots On Goal: 4, 10/28 vs. Saint John's



No. 24 Van Sullivan

Goals: 1 (2x), most recent 12/3 vs. Saint John's Assists: 1 (5x), most recent 1/20 vs. St. Olaf Points: 1 (6x), most recent 1/13 @ UW-Superior Plus/Minus: +1 (7x), most recent 1/20 vs. St.

Olaf

**PIM:** 2 (4x), most recent 1/21 @ St. Olaf **Shots On Goal:** 7, 10/29 vs. St. Olaf



No. 21
Garrett Elmore
Goals: 0
Assists: 1, 10/28 vs. Saint John's
Points: 1, 10/28 vs. Saint John's
Plus/Minus: +1, 10/28 vs Saint John's

PIM: 0 Shots On Goal: 2, 10/28 vs Saint John's



No. 25

Russell Barone

**Goals:** 1 (2x), most recent 12/1 vs. Saint John's

Assists: 0

**Points:** 1 (2x), most recent 12/1 vs. Saint John's

**Plus/Minus:** +1, 10/29 vs. St. Olaf **PIM:** 2, 11/5 vs. UW-Stout

**Shots On Goal:** 3, 10/29 vs. St. Olaf



No. 22

Evan Erickson

**Goals:** 2, 1/13 @ UW-Superior

Assists: 1 (2x), most recent 11/4 vs UW-

Stevens Point

Points: 2 (2x), most recent 1/13 @ UW-Superior Plus/Minus: +1 (2x), most recent 1/21 @ St. Olaf PIM: 2 (3x), most recent 1/13 @ UW-Superior Shots On Goal: 4 (5x), most recent 1/14 @

**UW-River Falls** 



No. 26

Alex Koopmeiners

Goals: 1, 1/7 vs. UW-Stout

Assists: 1, 1/14 @ UW-River Falls

Points: 1 (2x), most recent 1/14 @ UW-River

Falls

**Plus/Minus:** 0 (10x), most recent 1/21 @ St.

0laf

**PIM:** 2, 11/5 vs. UW-Stout

Shots On Goal: 3, 11/11 vs. St. Thomas



#### 2016-17 INDIVIDUAL GAME HIGHS




No. 27
Axel Hallin
Goals: 0
Assists: 2, 10/29 vs. St. Olaf
Points: 2, 10/29 vs. St. Olaf
Plus/Minus: +2, 10/29 vs. St. Olaf
PlM: 4, 1/13 @ UW-Superior
Shots On Goal: 2, 1/14 @ UW-Superior




No. 30 Isaak Tjaden Fewest Goals: 4 Most Saves: 28 Most Minutes: 58:52 Winning-Streak: 0



No. 29
Seth Ensor
Goals: 0
Assists: 1, 11/12 @ St. Thomas
Points: 1, 11/12 @ St. Thomas
Plus/Minus: 0, 11/12 @ St. Thomas
PIM: 0
Shots On Goal: 1, 1/13 @ UW-Superior



No. 35
Erik Johnson
Fewest Goals: 1, 10/29 vs. St. Olaf
Most Saves: 36, 11/12 @ St. Thomas
Most Minutes: 65:00, 1/7 vs. UW-Stout
Winning-Streak: 1





#### 2016-17 COMBINED STATISTICS

## The Automated ScoreBook Gustavus Adolphus Combined Team Statistics (as of Jan 27, 2017) All games

Date	Opponent		Score	Att.
Oct 28	vs Saint John's Univ.	L	2-5	232
Oct 29	vs St. Olaf	W	4-1	208
Nov 04	#1 UW-STEVENS POINT	Tot	3-3	597
Nov 05	at UW-Stout	L	1-2	289
* Nov 11	ST. THOMAS	L	1-3	503
* Nov 12	at St. Thomas	L	2-5	192
* 11/18/16	at #10 Augsburg College	L	0-3	312
* Nov 19	#10 AUGSBURG COLLEGE	L	1-2	512
* Dec 01	at Saint John's Univ.	L	1-3	117
Dec 03	SAINT JOHN'S UNIV.	To2	2-2	322
Dec 09	ST. SCHOLASTICA	L	1-4	247
Dec 10	#7 UW-EAU CLAIRE	Tot	2-2	321
Jan 07	UW-STOUT	Tot	3-3	321
Jan 13	at WisSuperior	L	3-5	142
Jan 14	at UW-River Falls	L	1-4	293
Jan 20	ST. OLAF	Lot	2-3	230
Jan 21	at St. Olaf College	Wot	3-2	213
TEAM STAT		GACM		OPP
SHOT STAT		00.400		50 504
Goals-Shot	attempts	32-490		52-521
Shot pct.		.065		.100
Goals/Gam		1.9		3.1
Shots/Game		28.8		30.6
POWER PLA		0.54		44.40
Goals-Powe		8-54		.229
Conversion		.148		.229
Shot Attemp		.091		
Shot Percer GOAL BREA		.091		.131
		8		11
Power Play Short-hande		0		
	eu	0		0
Empty net Penalty		0		0
Unassisted		1		6
Overtime		1		1
Shootout		0		0
	malk.	0		0
Delayed Pe PENALTIES	naity	U		U
Number		59		67
Minutes		124		137
Penalties/G	ame	3.5		3.9
Pen minute		7.3		8.1
SHOOTOUT	-,	1-3		0.1
5.1001001	- (	10		0.0

Do	cord:	Overal		Hon			Away	,	Neutra	
	GAMES	2-11-4		0-4-			1-6-0	'	1-1-0	
	NFERENCE	1-6-1		0-4-			1-3-0		0-0-0	
	N-CONFERENCE	1-5-3		0-3-			0-3-0		1-1-0	
NO	IN-COMI LINENCE	1-0-0		0-1-			0-3-0		1-1-0	
##	Player	gı		а	pts	sh	sh%	pen-min	pp	sh
11	Jake Bushey	17		13	16	33	.091	3-6	1	0
22	Evan Erickson	17		2	9	44	.159	3-6	2	0
18	Colin Hernon	16		4	8	38	.105	1-2	1	0
24	Van Sullivan	17		5	7	31	.065	4-8	0	0
5	Drew Aspinwall	13		2	5	37	.081	1-2	2	0
19	Sam Majka	14		2	5	37	.081	3-6	1	0
14	Tim Donohue	17		2	4	27	.074	5-16	1	0
4	Joe Lindberg	13	3 2	2	4	32	.062	0-0	0	0
20	Nick Sheak	12		4	4	17	.000	4-8	0	0
17	Reid Brown	13	3 1	2	3	19	.053	5-10	0	0
25	Russell Barone	12	2 2	0	2	9	.222	1-2	0	0
15	Nick Greene	14	1 1	1	2	17	.059	2-4	0	0
26	Alex Koopmeiners	15	5 1	1	2	15	.067	1-2	0	0
9	Jake McCann	17		1	2	24	.042	4-8	0	0
27	Axel Hallin		5 0	2	2	4	.000	2-4	0	0
6	Ross Kovacs	13	3 0	2	2	1	.000	1-2	0	0
10	Colton Schmidt	17	7 0	2	2	34	.000	2-4	0	0
3	Jared Docken	16	3 0	1	1	26	.000	6-12	0	0
21	Garrett Elmore		1 0	1	1	2	.000	0-0	0	0
29	Seth Ensor	4	4 0	1	1	1	.000	0-0	0	0
8	Jared Bromberg	(	6 0	0	0	0	.000	0-0	0	0
12	Kegan Couture	-	7 0	0	0	8	.000	1-2	0	0
28	Mike Fabie		1 0	0	0	0	.000	0-0	0	0
13	Will Holtan	15	5 0	0	0	19	.000	5-10	0	0
23	J.T. Walters		7 0	0	0	3	.000	2-4	0	0
7	Joncarlo Westerlund		9 0	0	0	12	.000	3-6	0	0
TM	TEAM		7 0	0	0	0	.000	0-0	0	0
	Total	17		50	82	490	.065	59-124	8	0
	Opponents	17	7 52	78	130	521	.100	67-137	11	0
##	Goalie	gp	min	ga	qa	aavg	saves	save%	w-l-t	
35	Erik Johnson	9	546:10	25		2.75	252	.910	2-6-	
1	Chris Amsden	7	431:21	20		2.78	189	.904	0-4-3	
30	Isaak Tjaden	1	58:52	3		3.06	28	.903	0-1-0	
	EMPTY NET	7	8:53	4		_	0	.000	0-0-0	
	Total		1045:16	52		2.98	469	.900	2-11-	
	Opponents		1045:16	32		1.84	458	.935	11-2-	

			GACM		Opponent
			3053		1558
			8/382		7/223
			2/220		
1st	2nd	3rd	ОТ	Total	
6	14	11	1	32	
15	19	17	1	52	
1st	2nd	3rd	ОТ	Total	
155	151	150	13	469	
154	169	129	6	458	
	6 15 1st 155	6 14 15 19 1st 2nd 155 151	6 14 11 15 19 17 1st 2nd 3rd 155 151 150	3053 8/382 2/220 1st 2nd 3rd OT 6 14 11 1 15 19 17 1 1st 2nd 3rd OT 155 151 150 13	3053 8/382 2/220 1st 2nd 3rd OT Total 6 14 11 1 32 15 19 17 1 52 1st 2nd 3rd OT Total 155 151 150 13 469



#### 2016-17 TEAM STATISTICS

# The Automated ScoreBook Gustavus Adolphus Overall Team Statistics (as of Jan 27, 2017) All games

Overall: 2-11-4 Conf: 1-6-1 Home: 0-4-4 Away: 1-6-0 Neut: 1-1-0

TEAM STATISTICS	GACM	OPP
SHOT STATISTICS		_
Goals-Shot attempts	32-490	52-521
Shot pct.	.065	.100
Goals/Game	1.9	3.1
Shots/Game	28.8	30.6
Assists	50	78
POWER PLAYS		
Goals-Power Plays	8-54	11-48
Conversion Percent	.148	.229
Shot Attempts	88	84
Shot Percent	.091	.131
GOAL BREAKDOWN		
Total Goals	32	52
Power Play	8	11
Short-handed	0	0
Empty net	0	4
Penalty	0	0
Unassisted	1	6
Overtime	1	1
Shootout	0	0
Delayed Penalty	0	0
PENALTIES		
Number	59	67
Minutes	124	137
Penalties/Game	3.5	3.9
Pen minutes/Game	7.3	8.1
Minor	55	66
Major	2	0
10-minute Misconduct	0	0
Game Misconduct	0	1
Gross Misconduct	0	0
Match	0	0
SHOOTOUTS (Made-Att)	1-3	0-3
ATTENDANCE		
Total	3053	1558
Dates/Avg Per Date	8/382	7/223
Neutral Site #/Avg	2/220	

Goals by Period	1st	2nd	3rd	ОТ	<b>Total</b>
Gustavus Adolphus	6	14	11	1	32
Opponents	15	19	17	1	52

Saves by Period	1st 2nd 3rd	ОТ	Total
Gustavus Adolphus	155 151 150	13	469
Opponents	154 169 129	6	458

#### 2016-17 INDIVIDUAL STATISTICS

# The Automated ScoreBook Gustavus Adolphus Overall Individual Statistics (as of Jan 27, 2017) All games

Overall: 2-11-4 Conf: 1-6-1 Home: 0-4-4 Away: 1-6-0 Neut: 1-1-0

					Shots				Р	enaltie	s					G	oals				
##	Player	gp	g	а	pts	sh	sh%	+-	pen-min	min	maj	oth	рр	sh	fg	gw	gt	ot	ht	pn	ua
11	Jake Bushey	17	3	13	16	33	.091	-4	3-6	3	0	0	1	0	1	0	0	0	0	0	0
22	Evan Erickson	17	7	2	9	44	.159	-11	3-6	3	0	0	2	0	0	1	1	1	0	0	1
18	Colin Hernon	16	4	4	8	38	.105	-1	1-2	1	0	0	1	0	1	0	0	0	0	0	0
24	Van Sullivan	17	2	5	7	31	.065	0	4-8	4	0	0	0	0	1	0	0	0	0	0	0
5	Drew Aspinwall	13	3	2	5	37	.081	-1	1-2	1	0	0	2	0	0	0	1	0	0	0	0
19	Sam Majka	14	3	2	5	37	.081	-3	3-6	3	0	0	1	0	0	0	0	0	0	0	0
14	Tim Donohue	17	2	2	4	27	.074	-6	5-16	3	2	0	1	0	0	0	0	0	0	0	0
4	Joe Lindberg	13	2	2	4	32	.062	-4	0-0	0	0	0	0	0	1	0	0	0	0	0	0
20	Nick Sheak	12	0	4	4	17	.000	-1	4-8	4	0	0	0	0	0	0	0	0	0	0	0
17	Reid Brown	13	1	2	3	19	.053	-1	5-10	5	0	0	0	0	0	0	1	0	0	0	0
25	Russell Barone	12	2	0	2	9	.222	-2	1-2	0	0	0	0	0	1	1	0	0	0	0	0
15	Nick Greene	14	1	1	2	17	.059	-8	2-4	2	0	0	0	0	0	0	0	0	0	0	0
26	Alex Koopmeiners	15	1	1	2	15	.067	-7	1-2	0	0	0	0	0	0	0	0	0	0	0	0
9	Jake McCann	17	1	1	2	24	.042	-4	4-8	4	0	0	0	0	1	0	0	0	0	0	0
27	Axel Hallin	5	0	2	2	4	.000	-3	2-4	2	0	0	0	0	0	0	0	0	0	0	0
6	Ross Kovacs	13	0	2	2	1	.000	+2	1-2	1	0	0	0	0	0	0	0	0	0	0	0
10	Colton Schmidt	17	0	2	2	34	.000	-4	2-4	2	0	0	0	0	0	0	0	0	0	0	0
3	Jared Docken	16	0	1	1	26	.000	-9	6-12	6	0	0	0	0	0	0	0	0	0	0	0
21	Garrett Elmore	1	0	1	1	2	.000	+1	0-0	0	0	0	0	0	0	0	0	0	0	0	0
29	Seth Ensor	4	0	1	1	1	.000	-3	0-0	0	0	0	0	0	0	0	0	0	0	0	0
8	Jared Bromberg	6	0	0	0	0	.000	-5	0-0	0	0	0	0	0	0	0	0	0	0	0	0
12	Kegan Couture	7	0	0	0	8	.000	-1	1-2	1	0	0	0	0	0	0	0	0	0	0	0
28	Mike Fabie	1	0	0	0	0	.000	-1	0-0	0	0	0	0	0	0	0	0	0	0	0	0
13	Will Holtan	15	0	0	0	19	.000	-7	5-10	5	0	0	0	0	0	0	0	0	0	0	0
23	J.T. Walters	7	0	0	0	3	.000	-4	2-4	2	0	0	0	0	0	0	0	0	0	0	0
7	Joncarlo Westerlund	9	0	0	0	12	.000	-5	3-6	3	0	0	0	0	0	0	0	0	0	0	0
TM	TEAM	7	0	0	0	0	.000	0	0-0	0	0	0	0	0	0	0	0	0	0	0	0
	Total	17	32	50	82	490	.065	-92	59-124	55	2	0	8	0	6	2	3	1	0	0	1
	Opponents	17	52	78	130	521	.100	-	67-137	66	0	1	11	0	11	10	1	1	0	0	6

			Goal a	verage		Save	s		Recor	d			Goals	allow	ed	
##	Goalie	gp-gs	minutes	ga	avg	saves	pct	w	I	t	sho	рр	sh	en	pen	sog
35	Erik Johnson	9-9	546:10	25	2.75	252	.910	2	6	1	0	3	0	0	0	0
1	Chris Amsden	7-7	431:21	20	2.78	189	.904	0	4	3	0	7	0	0	0	0
30	Isaak Tjaden	1-1	58:52	3	3.06	28	.903	0	1	0	0	1	0	0	0	0
TM	EMPTY NET	7-0	8:53	4	-	0	.000	0	0	0	0	0	0	4	0	0
	Total	17-0	1045:16	52	2.98	469	.900	2	11	4	0	11	0	4	0	0
	Opponents	17-0	1045:16	32	1.84	458	.935	11	2	4	1	8	0	0	0	0



#### 2016-17 CATEGORY LEADERS

#### The Automated ScoreBook Gustavus Adolphus Category Leaders (as of Jan 27, 2017) All games

**Sh** 33

8 38 7 31

4 32 4 17 3 19

8 38

4 32

## Points	GP	G	Α
11 Jake Bushey	17	3	13
22 Evan Erickson	17	7	2
18 Colin Hernon	16	4	4
24 Van Sullivan	17	2	5
5 Drew Aspinwall	13	3	2
19 Sam Majka	14	3	2
14 Tim Donohue	17	4 2 3 3 2 2 0	4 5 2 2 2 2 4
4 Joe Lindberg	13	2	2
20 Nick Sheak	12	0	4
17 Reid Brown	13	1	2
## Goals	GP	G	Α
22 Evan Erickson	17	<b>G</b> 7	<b>A</b> 2
18 Colin Hernon	16	4	4
11 Jake Bushey	17	3	13
5 Drew Aspinwall	13	3	2
19 Sam Majka	14	3	2
24 Van Sullivan	17	4 3 3 2 2 2 2 1	4 13 2 2 5 2 2 0 2
14 Tim Donohue	17	2	2
4 Joe Lindberg	13	2	2
25 Russell Barone	12	2	0
17 Reid Brown	13	1	2
## Power-Play Goals	GP	PI	PG
22 Evan Erickson	17		
5 Drew Aspinwall	13		2
## Short-Handed Goals	GP	SI	<u>IG</u>
## Game-Winning Goals	GP	GV	
22 Evan Erickson	17		1
25 Russell Barone	12		1
## Plus/Minus	GP	+	/-
6 Ross Kovacs	13		+2
21 Garrett Elmore	1	-	+1

##	Assists	GP	G	Α	Pts	Sh	
$\overline{11}$	Jake Bushey	17	3	13	16	33	
24	Van Sullivan	17	2	5	7	31	
18	Colin Hernon	16	4	4	8	38	
20	Nick Sheak	12	0	4	4	17	
22	Evan Erickson	17	7	2	9	44	
5	Drew Aspinwall	13	3	2	5	37	
19	Sam Majka	14	3	2	5	37	
14	Tim Donohue	17	2	2	4	27	
4	Joe Lindberg	13	2	2	4	32	
17	Reid Brown	13	1	2	3	19	
##	Shots	GP	G	Α	Pts	Sh	Sh%
	Evan Erickson	17	7	2	9	44	.159
	Colin Hernon	16	4	4	8	38	.105
5	Drew Aspinwall	13	3		5	37	.081
	Sam Majka	14	3	2	5	37	.081
	Colton Schmidt	17	0	2	2	34	.000
	Jake Bushey	17	3	13	16	33	.091
4	Joe Lindberg	13	2	2	4	32	.062
	Van Sullivan	17	2	5	7	31	.065
	Tim Donohue	17	2	2	4	27	.074
3	Jared Docken	16	0	1	1	26	.000
	Shot Pct.	GP	G	<u>A</u> _	Pts	Sh	Sh%
25	Russell Barone	12	2	0	2	9	.222
25 22	Russell Barone Evan Erickson	12 17	2 7	0 2	2 9	9 44	.222
25 22 18	Russell Barone Evan Erickson Colin Hernon	12 17 16	2 7 4	0 2 4	2 9 8	9 44 38	.222 .159 .105
25 22 18 11	Russell Barone Evan Erickson Colin Hernon Jake Bushey	12 17 16 17	2 7 4 3	0 2 4 13	2 9 8 16	9 44 38 33	.222 .159 .105 .091
25 22 18 11 5	Russell Barone Evan Erickson Colin Hernon Jake Bushey Drew Aspinwall	12 17 16 17 13	2 7 4 3 3	0 2 4 13 2	2 9 8 16 5	9 44 38 33 37	.222 .159 .105 .091 .081
25 22 18 11 5 19	Russell Barone Evan Erickson Colin Hernon Jake Bushey Drew Aspinwall Sam Majka	12 17 16 17 13 14	2 7 4 3 3	0 2 4 13 2 2	2 9 8 16 5	9 44 38 33 37 37	.222 .159 .105 .091 .081
25 22 18 11 5 19	Russell Barone Evan Erickson Colin Hernon Jake Bushey Drew Aspinwall Sam Majka Tim Donohue	12 17 16 17 13 14	2 7 4 3 3 3 2	0 2 4 13 2 2 2	2 9 8 16 5 5	9 44 38 33 37 37 27	.222 .159 .105 .091 .081 .081
25 22 18 11 5 19 14 26	Russell Barone Evan Erickson Colin Hernon Jake Bushey Drew Aspinwall Sam Majka Tim Donohue Alex Koopmeiners	12 17 16 17 13 14 17	2 7 4 3 3 2 1	0 2 4 13 2 2 2	2 9 8 16 5 4 2	9 44 38 33 37 37 27 15	.222 .159 .105 .091 .081 .081 .074
25 22 18 11 5 19 14 26 24	Russell Barone Evan Erickson Colin Hernon Jake Bushey Drew Aspinwall Sam Majka Tim Donohue Alex Koopmeiners Van Sullivan	12 17 16 17 13 14 17 15	2 7 4 3 3 2 1 2	0 2 4 13 2 2 2 1 5	2 9 8 16 5 5 4 2 7	9 44 38 33 37 37 27 15 31	.222 .159 .105 .091 .081 .074 .067
25 22 18 11 5 19 14 26	Russell Barone Evan Erickson Colin Hernon Jake Bushey Drew Aspinwall Sam Majka Tim Donohue Alex Koopmeiners	12 17 16 17 13 14 17	2 7 4 3 3 2 1	0 2 4 13 2 2 2	2 9 8 16 5 4 2	9 44 38 33 37 37 27 15	.222 .159 .105 .091 .081 .081 .074
25 22 18 11 5 19 14 26 24 4	Russell Barone Evan Erickson Colin Hernon Jake Bushey Drew Aspinwall Sam Majka Tim Donohue Alex Koopmeiners Van Sullivan Joe Lindberg	12 17 16 17 13 14 17 15 17 13	2 7 4 3 3 2 1 2 2	0 2 4 13 2 2 2 1 5	2 9 8 16 5 5 4 2 7	9 44 38 33 37 37 27 15 31	.222 .159 .105 .091 .081 .074 .067
25 22 18 11 5 19 14 26 24 4	Russell Barone Evan Erickson Colin Hernon Jake Bushey Drew Aspinwall Sam Majka Tim Donohue Alex Koopmeiners Van Sullivan Joe Lindberg	12 17 16 17 13 14 17 15 17 13 <b>GP</b>	2 7 4 3 3 2 1 2 2	0 2 4 13 2 2 2 1 5 2	2 9 8 16 5 5 4 2 7 4 <b>Min</b>	9 44 38 33 37 37 27 15 31	.222 .159 .105 .091 .081 .074 .067
25 22 18 11 5 19 14 26 24 4	Russell Barone Evan Erickson Colin Hernon Jake Bushey Drew Aspinwall Sam Majka Tim Donohue Alex Koopmeiners Van Sullivan Joe Lindberg	12 17 16 17 13 14 17 15 17 13 <b>GP</b>	2 7 4 3 3 2 1 2 2	0 2 4 13 2 2 2 1 5 2 <b>en</b>	2 9 8 16 5 4 2 7 4 <b>Min</b> 12	9 44 38 33 37 37 27 15 31	.222 .159 .105 .091 .081 .074 .067
25 22 18 11 5 19 14 26 24 4 ## 3 13	Russell Barone Evan Erickson Colin Hernon Jake Bushey Drew Aspinwall Sam Majka Tim Donohue Alex Koopmeiners Van Sullivan Joe Lindberg  Penalties Jared Docken	12 17 16 17 13 14 17 15 17 13 <b>GP</b> 16 15 17	2 7 4 3 3 2 1 2 2	0 2 4 13 2 2 1 5 2 <b>en</b> 6 5	2 9 8 16 5 4 2 7 4 <b>Min</b> 12 10	9 44 38 33 37 37 27 15 31	.222 .159 .105 .091 .081 .074 .067
25 22 18 11 5 19 14 26 24 4 ## 3 13 14 17	Russell Barone Evan Erickson Colin Hernon Jake Bushey Drew Aspinwall Sam Majka Tim Donohue Alex Koopmeiners Van Sullivan Joe Lindberg  Penalties Jared Docken Will Holtan Tim Donohue Reid Brown	12 17 16 17 13 14 17 15 17 13 <b>GP</b> 16 15 17	2 7 4 3 3 2 1 2 2	0 2 4 13 2 2 2 1 5 2 <b>en</b> 6 5	2 9 8 16 5 5 4 2 7 4 <b>Min</b> 12 10 16	9 44 38 33 37 37 27 15 31	.222 .159 .105 .091 .081 .074 .067
25 22 18 11 5 19 14 26 24 4 ## 3 13 14 17 9	Russell Barone Evan Erickson Colin Hernon Jake Bushey Drew Aspinwall Sam Majka Tim Donohue Alex Koopmeiners Van Sullivan Joe Lindberg  Penalties Jared Docken Will Holtan Tim Donohue Reid Brown Jake McCann	12 17 16 17 13 14 17 15 17 13 <b>GP</b> 16 15 17 13	2 7 4 3 3 2 1 2 2	0 2 4 13 2 2 2 1 5 2 2 en 6 5 5 4	2 9 8 16 5 5 4 2 7 4 <b>Min</b> 12 10 16 10 8	9 44 38 33 37 37 27 15 31	.222 .159 .105 .091 .081 .074 .067
25 22 18 11 5 19 14 26 24 4 ## 3 13 14 17 9 24	Russell Barone Evan Erickson Colin Hernon Jake Bushey Drew Aspinwall Sam Majka Tim Donohue Alex Koopmeiners Van Sullivan Joe Lindberg  Penalties Jared Docken Will Holtan Tim Donohue Reid Brown Jake McCann Van Sullivan	12 17 16 17 13 14 17 15 17 13 <b>GP</b> 16 15 17 13 17	2 7 4 3 3 2 1 2 2	0 2 4 13 2 2 2 1 5 2 <b>en</b> 6 5 5 4 4	2 9 8 16 5 4 2 7 4 <b>Min</b> 12 10 16 10 8 8	9 44 38 33 37 37 27 15 31	.222 .159 .105 .091 .081 .074 .067
25 22 18 11 5 19 14 26 24 4 ## 3 13 14 17 9 24 20	Russell Barone Evan Erickson Colin Hernon Jake Bushey Drew Aspinwall Sam Majka Tim Donohue Alex Koopmeiners Van Sullivan Joe Lindberg  Penalties Jared Docken Will Holtan Tim Donohue Reid Brown Jake McCann Van Sullivan Nick Sheak	12 17 16 17 13 14 17 15 17 13 <b>GP</b> 16 15 17 13 17 13	2 7 4 3 3 2 1 2 2	0 2 4 13 2 2 2 1 5 2 <b>en</b> 6 5 5 4 4 4 4	2 9 8 16 5 4 2 7 4 <b>Min</b> 12 10 16 10 8 8 8	9 44 38 33 37 37 27 15 31	.222 .159 .105 .091 .081 .074 .067
25 22 18 11 5 19 14 26 24 4 ## 3 13 14 17 9 24 20	Russell Barone Evan Erickson Colin Hernon Jake Bushey Drew Aspinwall Sam Majka Tim Donohue Alex Koopmeiners Van Sullivan Joe Lindberg  Penalties Jared Docken Will Holtan Tim Donohue Reid Brown Jake McCann Van Sullivan	12 17 16 17 13 14 17 15 17 13 <b>GP</b> 16 15 17 13 17 13 17 17 17	2 7 4 3 3 2 1 2 2	0 2 4 13 2 2 2 1 5 2 en 6 5 5 4 4 4 4 3	2 9 8 16 5 4 2 7 4 <b>Min</b> 12 10 16 10 8 8 8	9 44 38 33 37 37 27 15 31	.222 .159 .105 .091 .081 .074 .067
25 22 18 11 5 19 14 26 24 4 #3 11 17 9 24 20 22 7	Russell Barone Evan Erickson Colin Hernon Jake Bushey Drew Aspinwall Sam Majka Tim Donohue Alex Koopmeiners Van Sullivan Joe Lindberg  Penalties Jared Docken Will Holtan Tim Donohue Reid Brown Jake McCann Van Sullivan Nick Sheak Evan Erickson Joncarlo Westerlund	12 17 16 17 13 14 17 15 17 13 <b>GP</b> 16 15 17 13 17 17 17 17 17	2 7 4 3 3 2 1 2 2	0 2 4 13 2 2 2 1 5 2 en 6 5 5 5 4 4 4 4 3 3	2 9 8 16 5 4 2 7 4 <b>Min</b> 12 10 16 10 8 8 8 6 6	9 44 38 33 37 37 27 15 31	.222 .159 .105 .091 .081 .074 .067
25 22 18 11 5 19 14 26 24 4 #3 11 17 9 24 20 22 7	Russell Barone Evan Erickson Colin Hernon Jake Bushey Drew Aspinwall Sam Majka Tim Donohue Alex Koopmeiners Van Sullivan Joe Lindberg  Penalties Jared Docken Will Holtan Tim Donohue Reid Brown Jake McCann Van Sullivan Nick Sheak Evan Erickson	12 17 16 17 13 14 17 15 17 13 <b>GP</b> 16 15 17 13 17 13 17 17 17	2 7 4 3 3 2 1 2 2	0 2 4 13 2 2 2 1 5 2 en 6 5 5 4 4 4 4 3	2 9 8 16 5 4 2 7 4 <b>Min</b> 12 10 16 10 8 8 8	9 44 38 33 37 37 27 15 31	.222 .159 .105 .091 .081 .074 .067

7 Joncarlo Westerlund