





www.gustavus.edu/athletics/hky

@GustieAthletics

2016-17 GUSTAVUS SCHEDULE

DATE OPPONENT	TIME/RESULT
10/28 Saint John's (MIAC SI	
10/29 St. Olaf (MIAC Showc	ase) W 4-1
11/4 NO. 1 UW-STEVENS P	OINT T 3-3 (OT)
11/5 UW-Stout	L1-2
11/11 UNIVERSITY OF ST. TH	HOMAS* L 1-3
11/12 University of St. Tho	mas* L 2-5
11/18 No. 10 Augsburg Coll	ege* L O-3
11/19 NO. 10 AUGSBURG CO	LLEGE* L 1-2
12/1 Saint John's Universi	ty* L 1-3
12/3 SAINT JOHN'S UNIVE	RSITY* T 2-2 (SW)
12/9 COLLEGE OF ST. SCHO	LASTICA (Parents Weekend) L1-4
12/10 NO. 7 UW-EAU CLAIR	E (Parents Weekend) T 2-2 (OT)
1/7 UW-STOUT	T 3-3 (OT)
1/13 UW-Superior	L 3-5
1/14 UW-River Falls	L 1-4
1/20 ST. OLAF COLLEGE*	7:05 p.m.
1/21 St. Olaf College*	7:30 p.m.
1/27 Concordia College*	7 p.m.
1/28 Concordia College*	2 p.m.
2/3 Saint Mary's Univers	ity* 7 p.m.
2/4 SAINT MARY'S UNIVE	RSITY* 7:05 p.m.
2/10 Bethel University*	7 p.m.
2/11 BETHEL UNIVERSITY*	7:05 p.m.
2/17 Hamline University*	7:05 p.m.
2/18 HAMLINE UNIVERSITY	/* (Senior Night) 7 p.m.

HOME GAMES in BOLD FACE CAPS; all times Central * MIAC game

GUSTAVUS QUICK FACTS

Location:	St. Peter, Minnesota
Address:	800 West College Ave
	St. Peter, MN 56082
Founded:	1862
Enrollment:	2,400
Nickname:	Golden Gusties
School Colors:	Black and Gold
Home Arena:	Don Roberts Ice Rink
Conference:	Minnesota Intercollegiate Athletic
NCAA Affiliation:	NCAA Division II
President:	Rebecca M. Bergmar
Athletic Director:	Tom Brown
Assistant Athletic Director	Jared Phillips
Athletic Trainer:	Troy Banse
Equipment Manager:	Jed Friedrich
Sports Information Director	or: CJ Siewer
Sports Information Gradua	ate Assistant: Trent Jacksor



SETTING THE SCENE

After completing this season's non-conference play last weekend, the Gustavus men's hockey team is set for the final stretch of Minnesota Intercollegiate Athletic Conference games, starting this weekend against St. Olaf. Friday's game at Don Roberts Ice Rink begins at 7:05 p.m., while Saturday's game at the Northfield Ice Arena begins at 7:30 p.m. The Gusties enter with a 1-10-4 overall record and 0-5-1 mark in the MIAC, while the Oles are 4-10-2 overall and 2-5-1 in the league.









FLICKR flickr.com/photos/gogusties

MEN'S HOCKEY MEDIA CONTACT Sports Information Director: CJ Siewert Email: siewert@gustavus.edu • Cell: 507-779-4135 • Office: 507-933-7647

instagram.com/gustieathletics

14-TIME MIAC CHAMPIONS



STATISTICAL COMPARISON

GUSIGVUS		SL. UIdi
1.80 (9th)	Goals For	2.31 (8th)
2.80 (6th)	Goals Against	2.89 (8th)
7/51-13.7% (8th)	Power Play	10/68-14.7% (6th)
9/44-79.5% (7th)	Penalty Kill	12/58-79.3% (8th)
105 (9th)	Penalty Minutes	175 (7th)

- 2016-17 overall per game averages with MIAC ranks

THE SERIES

VS. ST. OLAF					
All-Time Last Meeting Current Strea	k	63-26-9 T 3-3 (1/23/16) T - 2			
Head Coach B Record at Gus Head Coach M	tavus vs. St. Olaf	213-181-49 20-11-8			
Record at St. (4-10-2 0-0-0			
Last Ten		5-1-4			
<u>Date</u>	<u>Location</u>	Result			
Jan. 23, 2016	St. Peter, Minn.	T 3-3 (SL)			
Jan. 22, 2016	Northfield, Minn.				
		T 3-3 (SL)			
Dec. 6, 2014	Northfield, Minn.	L 2-4			
Dec. 6, 2014 Dec. 5, 2014	Northfield, Minn. St. Peter, Minn.	L 2-4 T 3-3 (SL)			
Dec. 6, 2014 Dec. 5, 2014 Nov. 2, 2014	Northfield, Minn. St. Peter, Minn. Blaine, Minn. (MIAC Showcase)	L 2-4 T 3-3 (SL) W 6-3			
Dec. 6, 2014 Dec. 5, 2014	Northfield, Minn. St. Peter, Minn.	L 2-4 T 3-3 (SL)			
Dec. 6, 2014 Dec. 5, 2014 Nov. 2, 2014 Dec. 7, 2013	Northfield, Minn. St. Peter, Minn. Blaine, Minn. (MIAC Showcase) St. Peter, Minn.	L 2-4 T 3-3 (SL) W 6-3 T 2-2 (SW)			
Dec. 6, 2014 Dec. 5, 2014 Nov. 2, 2014 Dec. 7, 2013 Dec. 6, 2013	Northfield, Minn. St. Peter, Minn. Blaine, Minn. (MIAC Showcase) St. Peter, Minn. Northfield, Minn.	L 2-4 T 3-3 (SL) W 6-3 T 2-2 (SW) W 3-1			

CAREER SCORING VS. ST. OLAF

Player	Games	Goals	Assists	Points
Drew Aspinwall	7	1	4	5
Jake Bushey	5	2	2	4
Sam Majka	6	2	2	4
Jake McCann	4	0	3	3
Colin Hernon	4	3	0	3
Evan Erickson	2	1	2	3
Van Sullivan	2	0	2	2
Jared Docken	7	0	1	1
Tim Donohue	5	0	1	1
Goaltending	Record	Min.	GA	Saves
Erik Johnson	1-1-2	248:08	13	114
Chris Amsden	0-0-1	65:00	3	23

GAME NOTES

GUSTAVUS EMBARKS ON 75TH SEASON OF MEN'S HOCKEY

One of the most storied programs in collegiate men's hockey, Gustavus Adolphus College embarked on its 75th season with an all-time record of 863-641-81 and a mark of 573-436-50 in the Minnesota Intercollegiate Athletic Conference, including 14 league championships. The Gusties have earned a place in the NCAA Division III Tournament six times, which includes a runner-up finish in 2009.

Gustavus first recognized a men's hockey team in 1937 when then Director of Physical Education George Myrum became interested in the sport and raised the funds to sponsor a team. The Gusties fell to Carleton in their first ever intercollegiate game in 1936 and it would take until 1939, the first year Gustavus played on natural ice in the on-campus fieldhouse, for Gustavus to record the first victory in the program's history.

Gustavus went without a hockey team for a few years during World War II and was unable to attract enough players in 1951 and 1963, resulting in lost seasons. But in 1964, Athletics Director Lloyd Hollingsworth asked Don Roberts to restart the program and he accepted even though he had never played or coached hockey prior to taking over the reins of the fledgling Gustavus program. In Roberts' first season at the helm of the hockey program, the Golden Gusties skated to a record of 1-14 before quickly becoming a dominant force in the Minnesota Intercollegiate Athletic Conference (MIAC), securing 12 of the next 13 league titles. Roberts' teams also had success on the national stage, where they finished in the top four at the National Association of Intercollegiate Athletics (NAIA) championships for 10 consecutive years (1968-77). Gustavus finished second at the NAIA championships three times—1972, 1975, and 1977.

After Gustavus joined the NCAA in 1980, Roberts' Gusties would go on to play in the NCAA national tournament seven times, including an appearance in the Frozen Four in 1982 (where they finished third). Roberts coached the Golden Gusties to an overall record of 532-290-25 in 33 seasons (1964-97) and his teams claimed 13 league titles. His 532 wins currently rank 20th all-time across all divisions of college hockey and sixth in Division III.

Under the tutelage of 19 head coaches, the Gusties are nearing the program's 900th win with a winning percentage of .571. Gustavus boasts 46 All-Americans in its 75-season history, including one AHCA Player of the Year in David Martinson (2010).

GUSTAVUS COACHING STAFF

Brett Petersen enters his 17th season as the head coach of the Gustavus Adolphus men's hockey team for the 2016-17 season.

In his 16-year tenure behind the Gustavus bench, Petersen has compiled a 212-171-45 overall record. His 212 wins at Gustavus rank second behind legendary coach Don Roberts. He has been named MIAC Coach of the Year twice, once in 2001-02 after helping the Gusties make the jump from ninth place the year before to a second place finish in the conference, and again in 2009-10 after leading the Gusties to their first MIAC title since 1993. While at Gustavus, Petersen has worked with 18 All-Conference players, three MIAC Player of the Year recipients, eight AHCA All-Americans and one National Player of the Year (David Martinson, 2010).

Petersen, a Roseville, Minn. native, received his Bachelor of Science degree in business administration from the University of Denver in 1992 and his Master of Science degree in athletic administration in 2000 from St. Cloud State.

Former men's hockey player Rory Dynan is in his second season as the assistant men's hockey coach at Gustavus. A 2010 graduate of Gustavus, Dynan is a former forward for the Gusties and a native of Maple Plaine, Minn. During his three seasons wearing the three-crowned sweater, Dynan played in 72 games, recording 24 goals and 23 assists for 47 points. Dynan was a member of the 2008-09 team that made it all the way to



GUSTAVUS HOCKEY FACTS

2015-16 Record:	6-14-5
2015-16 MIAC Record/Finish:	5-8-3/Eighth
All-Time Record:	863-643-81
All-Time MIAC Record:	573-438-50
MIAC Championships :	14
All-MIAC Honorees Returning/Lost:	0/0

GUSTAVUS'S 2016-17 RECORD WHEN ...

At home	0-3-4
On the road	0-6-0
Neutral Site	1-1-0
GAC scores 4 or more goals	1-0-0
GAC scores 3 goals	0-1-2
GAC scores 2 or fewer goals	0-9-2
GAC scores first	1-2-2
Opponent scores first	0-8-2
GAC leads after 1st period	0-0-1
Opponent leads after 1st period	0-5-1
Tied after 1st period	1-4-2
GAC leads after 2nd period	1-0-2
Opponent leads after 2nd period	0-6-1
Tied after 2nd period	0-3-1
Games decided by one goal	0-2-0
Games decided by two goals	0-3-0
Games decided by three goals	1-4-0
Games decided by four or more	0-0-0
GAC scores on the power play	0-3-2
GAC scoreless on the power play	1-6-1
GAC scores two or more PP goals	0-0-1
GAC outshoots opponent	1-2-3
GAC outshot by opponent	0-8-1
Shots equal	0-0-0
Thursday	0-1-0
Friday	0-4-1
Saturday	1-5-3
Sunday	0-0-0
In October	1-1-0
In November	0-5-1
In December	0-2-2
In January	0-2-1
In February	0-0-0
Following a win	0-0-1
Following a loss	1-6-2
Following a tie	0-2-0

GAME NOTES

the NCAA Division III championship game. During that remarkable season, Dynan was third on the team with 24 points (eight goals, 16 assists).

LAST SEASON AT A GLANCE

The Gustavus men's hockey team had a down year last season as it posted a 6-14-5 overall record and 5-8-3 mark in the MIAC. The five wins in the MIAC matched the 2014-15 campaign. For the second straight season, the Gusties missed the playoffs after posting a string of 13 consecutive MIAC Playoff appearances as well as a streak of seven straight winning seasons.

Although no Gustie made the MIAC All-Conference Team, Chris Amsden (So., St. Peter, Minn.) was named to the All-Rookie Team. Amsden completed his rookie campaign wearing the three-crowned sweater with 13 games played and 12 starts. He posted a 2.62 goals against average, .911 save percentage, and a 2-8-2 overall record – both his goals against average and save percentage ranked fourth in the MIAC. The local St. Peter product allowed 35 goals and made 358 saves after logging 801:36 between the pipes.

MINNESOTA GROWN

Gustavus' 2016-17 roster includes 28 players, 20 of which hail from the State of Hockey. Seven come from out of state - Russell Barone (Fy., Mohena, III.), Reid Brown (Fy., Superior, Colo.), Garrett Elmore (Fy., Brentwood, Tenn.), Seth Ensor (Fy., Sugar Land, Texas), Ross Kovacs (Sr., Dickinson, N.D.), Van Sullivan (So., Brentwood, Tenn.), and J.T. Walters (Jr., Escondido, Calif.), while one, first-year Axel Hallin, comes from Hovas, Sweden.

PRIOR EXPERIENCE

Twenty-six of the 28 players on this season's roster previously played junior hockey before beginning their collegiate careers. Joe Lindberg (Jr. Excelsior, Minn.) and Nick Sheak (Jr., Woodbury, Minn.) are the only two Gusties to come straight out of high school with no junior hockey experience.

Junior Hockey League - number of Gusties North American Hockey League (NAHL) - 8 North American Tier III Hockey League (NA3HL) - 7 Eastern Junior Hockey League (EJHL) - 2 Western States Hockey League (WSHL) - 2 Minnesota Junior Hockey League (MNJHL) - 1 Superior International Junior Hockey League (SIJHL) - 1 British Columbia Hockey League (BCHL) - 1 Central Canada Hockey League (CCHL) - 1 American West Hockey League (AWHL) - 1 Northern Ontario Junior Hockey League (NOJHL) - 1

CAPTAIN'S LOG

The 2016-17 Gustavus men's hockey team is led by senior captains Sam Majka (Wayzata, Minn.), Drew Aspinwall (Maple Grove, Minn.) and Jared Docken (Northfield, Minn.). Majka wears the "C" on his Gustie sweater, while Aspinwall and Docken wear the "A." In the 75-year history of Gustavus men's hockey, Majka is the 89th student-athlete to earn the right of wearing a "C" on his Gustavus sweater, as he is now doing for the second straight season.

SENIOR LEADERSHIP

The Gusties have gone from just two seniors last season to eight this year. Sam Majka, Jared Docken, Joncarlo Westerlund, Alex Koopmeiners, Ross Kovacs, Drew Aspinwall, Joe Lindberg, and Erik Johnson are in their final season wearing the Black and Gold.

THE LONG AND WINDING ROAD

To go along with the team's standard 16 Minnesota Intercollegiate Athletic Conference contests, this season's long and winding schedule features non-conference games against teams belonging to the MIAC, WIAC and NCHA. In addition to non-league games against conference foes Saint John's and St. Olaf to begin the season at the MIAC Showcase, Gustavus faces UW-Stevens Point (Nov. 4), UW-Stout (Nov. 5, Jan. 7), UW-Eau



2016-17 MIAC STANDINGS

<u>SCHOOL</u>	POINTS	MIAC	OVERALL
St. Thomas	19	6-1-1	8-5-3
Saint Mary's	15	5-3	9-6-2
Augsburg	14	4-1-1	10-3-2
Hamline	13	4-3-1	7-6-3
Concordia	11	3-2-1	9-5-1
Saint John's	11	3-3-2	8-6-3
St. Olaf	8	2-5-1	4-10-2
Bethel	3	0-4-2	1-12-2
Gustavus	2	0-5-1	1-10-4

2015-16 MIAC AWARDS

Player-of-the-Year

Charlie Adams, Hamline (Sr., Forward, Mahtomedi, Minn.)

Coach-of-the-Year

Chris Brown, Augsburg (10th season)

2016-17 MIAC PRESEASON POLL

Rank	Institution	Total
1	Augsburg (5)	61
2	St. Thomas (2)	57
3	Saint John's (2)	49
4	Saint Mary's	40
5	Concordia	37
6	Gustavus	27
7	Hamline	25
8	St. Olaf	20
9	Bethel	8

USCHO.COM DIII POLL (JAN. 16)

No.	Toom	Record	Points	Last Poll
<u>NU.</u>				LdSL PUII
1	St. Norbert (18)	12-2-1	297	1
2	Norwich (2)	15-1-2	280	2
3	Oswego	13-3-0	259	4
4	Wisconsin-Stevens Point	12-3-3	215	3
5	Geneseo	11-2-2	204	7
6	Wisconsin-Eau Claire	12-3-3	178	5
7	Adrian	12-3-2	177	8
8	Hamilton	11-1-2	170	6
9	Hobart	9-2-3	166	9
10	Buffalo State	11-3-1	128	10
11	Augsburg	10-3-2	107	11
12	Endicott	11-2-2	78	14
13	Neumann	11-4-2	67	15
14	Colby	6-4-2	11	NR
15	Salve Regina	9-4-2	10	13

GAME NOTES

Claire (Dec. 10), UW-Superior (Jan. 13) and UW-River Falls (Jan. 14) of the WIAC, and St. Scholastica (Dec. 9) of the NCHA. The Gusties play 11 of its games at home at Don Roberts Ice Rink.

LAST TIME OUT

The Gustavus men's hockey team lost 4-1 at the University of Wisconsin-River Falls last Saturday, dropping to 1-10-4 on the season.

The Falcons took a 2-0 lead in the first period, scoring at the 10:36 and 12:11 marks, and maintained the two-goal advantage into the second frame. At the 10:21 mark of the second, Jake Bushey (Jr., Duluth, Minn.) tallied his third goal of the season and team-leading 11th point, assisted by Alex Koopmeiners (Sr., St. Cloud, Minn.). River Falls answered 1:37 later, though, and then added an empty net goal late in the game for the 4-1 decision.

Isaak Tjaden (Jr., Northfield, Minn.) saw his first action of the season between the pipes, taking the loss after making 28 saves. The Falcons outshot the Gusties 32-23 and went 1-for-1 on the power play. Gustavus was 0-5 on the man advantage.

LAST TIME THEY MET - GUSTIES VS. OLES

The Gustavus men's hockey team earned a split at the Minnesota Intercollegiate Athletic Conference Showcase on Oct. 29 with a 4-1 victory over St. Olaf. Colin Hernon (Jr., Bloomington, Minn.) scored his second goal in as many days, while Russell Barone (Fy., Mohena, III.) netted his first collegiate goal soon after, which proved to be the game-winner.

The Oles scored their lone goal in the second period, but the Gusties responded with two unanswered goals in the third period off the sticks of Van Sullivan (So., Brentwood, Tenn.) and Sam Majka (Sr., Wayzata, Minn.).

The Gusties outshot the Oles 37-24, while Erik Johnson (Sr., Sauk Rapids, Minn.) earned the win in goal after making 23 saves.

MIAC TOP 10

Both Gustavus and St. Olaf have players ranked in the league's top 10 in many statistical categories.

<u>GUSTAVUS</u> Goals: Evan Erickson - 6 (8th) Assists: Jake Bushey - 11 (4th) Points: Jake Bushey - 14 (10th)

ST. OLAF

Goals: Drew Otto - 8 (4th), JT Paine - 6 (8th) Assists: Steven Sherman - 10 (6th) Points: Drew Otto - 15 (6th) Power play goals: Drew Otto - 3 (5th) Short-handed goals: Drew Otto - 2 (1st), Will Dittrich - 1 (3rd) Empty-net goals: JT Paine - 1 (1st) Game-winning goals: Drew Otto - 2 (4th) Shots: Drew Otto - 50 (9th)

Read more: http://www.uscho.com/rankings/d-iii-mens-poll

HEAD COACH BRETT PETERSEN

17th Season 213-181-49 at Gustavus Office: 507-933-7615 Email: bpeters4@gustavus.edu

Brett Petersen enters his 17th season as the head coach of the Gustavus Adolphus men's hockey team for the 2016-17 season.



In his 16-year tenure behind the Gustavus bench, Petersen has compiled a 212-171-45 overall record. His 212 wins at Gustavus rank second behind legendary coach Don Roberts. He has been named MIAC Coach of the Year twice, once in 2001-02 after helping the Gusties make the jump from ninth place the year before to a second place finish in the conference, and again in 2009-10 after leading the Gusties to their first MIAC title since 1993. While at Gustavus, Petersen has worked with 18 All-Conference players, three MIAC Player of the Year recipients, eight AHCA All-Americans and one National Player of the Year (David Martinson, 2010).

Petersen, a Roseville, Minnesota native, started his coaching career with the St. Paul Vulcans of the United States Hockey League (USHL) from 1992-1994. He was named assistant coach at St. Cloud State University of the Western Collegiate Hockey Association (WCHA) in the spring of 1994. During his six years at St. Cloud State, he coordinated the recruiting process for head coach Craig Dahl, while also being closely involved with practice planning, player development and bench coaching.

In the classroom, Petersen received his Bachelor of Science degree in business administration from the University of Denver in 1992 and his Master of Science degree in athletic administration in 2000 from St. Cloud State. He was a four-year letter winner in hockey while at Denver and was named to the WCHA All-Academic team for three years. Petersen served as the team's assistant captain during his junior and senior seasons.

Petersen had the opportunity to represent USA Hockey on several difference occasions during his playing career including the U.S. Olympic Festival in Oklahoma City in 1990 and the World University Games in Sapporo, Japan in 1991. He was drafted by the Calgary Flames of the National Hockey League (NHL), but did not play professional hockey.

Along with his coaching duties at Gustavus, Petersen's responsibilities include managing Lund Arena, the College's multi-purpose facility that houses the ice sheet from October through March for team practices and games. The facility is then used for physical education classes, concerts and conventions the rest of the year. Brett lives in St. Peter with his wife, Linda, and their daughters, Katherine and Natalie.

	THE PETERS	en File			
Hometown	Coaching	Year	Overall	MIAC	Finish
Roseville, Minnesota	• 1992-94 - Assistant Coach, St. Paul Vulcans	2000-01	6-16-3	3-11-2	9th
	(USHL)	2001-02	14-9-4	9-4-4	2nd
Education	• 1994-00 - Assistant Coach, St. Cloud State	2002-03	14-12-1	8-7-1	4th
		2003-04	12-11-3	9-5-2	3rd
Bachelor's Degree: Business	(WCHA)	2004-05	10-14-1	7-8-1	T-5th
Administration (Denver `92)		2005-06	14-11-1	9-7-0	5th
Master's Degree: Sport Administration	Coaching Awards	2006-07	11-13-2	9-6-1	5th
(St. Cloud State `00)	• MIAC Coach of the Year - 2002. 2010	2007-08	13-12-1	10-6-0	4th
		2008-09	19-11-0	10-6-0	T-2nd
The second s		2009-10	20-7-2	12-2-2	1st
Family	NCAA Appearances	2010-11	15-10-2	8-6-2	T-4th
• Wife, Linda; daughters Katherine and	• 2009, 2010, 2012	2011-12	17-7-5	8-5-3	2nd
Natalie.		2012-13	17-8-3	9-5-2	4th
	MIAC Titles	2013-14	16-7-4	12-3-1	2nd
		2014-15	8-9-8	5-5-6	7th
	• 2010	2015-16	6-13-4	5-7-2	8th
		<u>2016-17</u>	1-10-4	0-5-1	
		TOTALS	213-181-49	134-96-30	1 Title

GUSTAVUS ADOLPHUS MEN'S HOCKEY - GAME NOTES



GAME 2016-17 GUSTAVUS TEAM SUPERLATIVES

Largest Margin of Victory: 3, 4-1 win against St. Olaf (Oct. 29)

Largest Margin of Defeat: 3 (4x), most recently 4-1 loss vs. UW-River Falls (Jan. 14)

Most Goals, Game: 4, 4-1 win against St.Olaf (Oct. 29)

Most Goals, 1st Period: 1 (5x), most recently 5-3 loss at UW-Superior (Jan. 13)

Most Goals, 2nd Period: 3, 4-1 win against St. Olaf (Oct. 29)

Most Goals, 3rd Period: 2 vs. UW-Stout (Jan. 7)

Most Goals Allowed, 1st Period: 2 (3x), most recent vs. UW-River Falls (Jan. 14)

Most Goals Allowed, 2nd Period: 3, 2-5 loss against St. Thomas (Nov. 12)

Most Goals Allowed, 3rd Period: 3, 2-5 loss against Saint John's (Oct. 28)

Most Shots, Game: 48,vs. UW-Stout (Jan. 7)

Most Shots, 1st Period: 12, 3-0 loss against Augsburg (Nov. 18)

Most Shots, 2nd Period: 17 (2x), most recently vs. UW-Stout (Jan. 7)

Most Shots, 3rd Period: 19, 2-5 loss against Saint John's (Oct. 28)

Most Shots, OT: 5, vs. UW-Stout (Jan. 7)

Most Shots Allowed, Game: 41, 2-5 loss against St. Thomas (Nov. 12)

Most Shots Allowed, 1st Period: 14 (2x), most recently vs. UW-Stout (Jan. 7)

Most Shots Allowed, 2nd Period: 17 (2x), most recently 3-0 loss against Augsburg (Nov. 18)

Most Shots Allowed, 3rd Period: 15, 1-2 loss against UW-Stout (Nov. 5)

Most Shots Allowed, OT: 3 (3x), most recently vs. UW-Stout (Jan. 7)

Fewest Shots, Game: 16, 5-1 loss at UW-Stevens Point (Nov. 6)

Fewest Shots, Regulation Period: 2, 1-3 loss against St. Thomas (Nov. 11)

Fewest Shots, 1st Period: 2, 1-3 loss against St. Thomas (Nov. 11)

Fewest Shots, 2nd Period: 4, 2-2 tie vs. Saint John's (Dec. 3)

Fewest Shots, 3rd Period: 3, 5-3 loss vs. UW-Superior (Jan. 13)

Fewest Shots, OT: 0, 3-3 tie against UW-Stevens Point (Nov. 4)

Fewest Shots Allowed, Game: 24, 4-1 win against St. Olaf (Oct. 29)

Fewest Shots Allowed, 1st Period: 5, 2-2 tie against UW-Eau Claire (Dec. 10)

Fewest Shots Allowed, 2nd Period: 4, 1-2 loss against UW-Stout (Nov. 5)

Fewest Shots Allowed, 3rd Period: 7, 3-0 loss against Augsburg (Nov. 18)

Fewest Shots Allowed, OT: 1, 2-2 tie vs. Saint John's (Dec. 3)

Most PIM, Game: 13, 5-3 loss vs. UW-Superior (Jan. 13)

Most Opponent PIM, Game: 15, 2-2 tie against UW-Eau Claire (Dec. 10)

Most Combined PIM: 25 (2x), most recent 5-3 loss vs. UW-Superior (Jan. 13)

Fewest PIM, Game: 2, 4-1 win against St. Olaf (Oct. 29)

Fewest Opponent PIM, Game: 4 (3x), most recently 2-5 loss against St. Thomas (Nov. 12)

Fewest Combined PIM, Game: 6, 4-1 win against St. Olaf (Oct. 29)

Most PPG, Game: 2, 3-3 tie against UW-Stevens Point (Nov. 4)

Best PP, Game: 1-2, 2-5 loss against St. Thomas (Nov. 12)

Most PP Opportunities, Game: 7, 3-3 tie against UW-Stevens Point (Nov. 4)

Best PK: 0-5, 3-3 tie against UW-Stevens Point (Nov. 4)

Most Opponent PPG, Game: 3, 2-5 loss against Saint John's (Oct. 28)

Most Opponent PP Opportunities, Game: 5, 2-2 tie against UW-Eau Claire (Dec. 10)

Best Opponent PK: 0-5 (2x), most recent 4-1 loss vs. UW-River Falls (Jan. 14)



2016-17 GUSTAVUS MEN'S HOCKEY ROSTER

<u>NO.</u>	NAME	<u>YR</u>	<u>P0S</u>	<u>HGT</u>	<u>WGT</u>	<u>HOMETOWN</u>	HIGH SCHOOL	LAST TEAM
1	Chris Amsden	S0.	G	6-4	190	St. Peter, Minn.	St. Peter	North Iowa (NA3HL)
3	Jared Docken ^A	Sr.	D	5-10	180	Northfield, Minn.	Northfield	Brookings (NAHL)
4	Joe Lindberg	Sr.	D	6-1	190	Excelsior, Minn.	Minnetonka	Minnetonka HS
5	Drew Aspinwall ^A	JSr	D	6-1	195	Maple Grove, Minn.	Maple Grove	Fresno (NAHL)
6	Ross Kovacs	Sr.	D	6-3	215	Dickinson, N.D.	Dickinson	Hawksbury (CCHL)
7	Joncarlo Westerlund	Sr.	F	5-10	190	Baudette, Minn.	Lake of the Woods	Dallas (WSHL)
8	Jared Bromberg	Fy.	D	6-1	195	Rochester, Minn.	John Marshall	La Crosse (NA3HL)
9	Jake McCann	Jr.	F	5-9	170	Shoreview, Minn.	Roseville	Minot (NAHL)
10	Colton Schmidt	Fy.	F	5-10	185	Eden Prairie, Minn.	Eden Prairie	Brookings (NAHL)
11	Jake Bushey	Jr.	D	6-1	185	Dulut <mark>h, Min</mark> n.	Duluth Marshall	Fairbanks (NAHL)
12	Kegan Couture	Fy.	F	5-10	190	Peq <mark>uot Lake</mark> s, Minn.	Pequot Lakes	Bozeman (NA3HL)
13	Will Holtan	So.	D	6-3	235	Ro <mark>chester, Min</mark> n.	Rochester Mayo	Wisconsin (NA3HL)
14	Tim Donohue	So.	F	5-11	195	B <mark>loomington, M</mark> inn.	Bloomington Jefferson	Minot (NAHL)
15	Nick Green	Fy.	F	6-1	185	Minnetonka, Minn.	Minnetonka	Yellowstone (NA3HL)
17	Reid Brown	Fy.	F	6-1	185	Superior, Colo.	Shattuck-St. Mary's	La Crosse (NA3HL)
18	Colin Hernon	Jr.	F	5-11	190	Bloomington, Minn.	Bloomington Jefferson	MN Magicians (NAHL)
19	Sam Majka ^C	Sr.	F	6-0	185	Wayzata, M <mark>inn.</mark>	Wayzata	Coquitlam (BCHL)
20	Nick Sheak	Jr.	F	5-11	170	Woodbury, M <mark>inn.</mark>	Woodbury	Woodbury HS
21	Garrett Elmore	Fy.	F	6-5	210	Brentwood, Tenn.	Brentwood	Brookings (NAHL)
22	Evan Erickson	S0.	F	5-9	175	Woodbury, Minn.	Woodbury	MN Iron Rangers (SIJHL)
24	Van Sullivan	So.	F	6-1	<mark>19</mark> 5	Brentwood, Tenn.	<mark>Rave</mark> nwood	Valley Jr Warriors (EJHL)
25	Russell Barone	Fy.	F	5 <mark>-9</mark>	180	Mohena, III.	Lincolnway East	Wisconsin (NA3HL)
26	Alex Koopmeiners	Sr.	F	<mark>5-10</mark>	185	St. Cloud, Minn.	St. Cloud Cathedral	Concordia (MIAC)
27	Alex Hallin	Fy.	D	5-8	175	Hovas, Sweden	National Sports Academy	Vermont (EHL)
28	Mike Fabie	Jr.	F	6-2	195	St. Paul, Minn.	Minnehaha Acaedmy	Fresno (WSHL)
29	Seth Ensor	So.	F	5-11	205	Sugar Land, Texas	Monarch	Finlandia (NCHA)
30	lsaak Tjaden	Jr.	G	5-9	160	Northfield, Minn.	Northfield	Billings (AWHL)
35	Erik Johnson	Sr.	G	6-0	180	Sauk Rapids, Minn.	Sauk Rapids-Rice	Rochester (MNJHL)

HEAD COACH: Brett Petersen (17th Season)


ASSISTANT COACH: Rory Dynan

C: Denotes Captain

A: Denotes Assistant Captain



2016-17 GUSTAVUS MEN'S HOCKEY PRONUNCIATION GUIDE



FRONT ROW (L TO R) | Erik Johnson, Colin Hernon, Alex Koopmeiners, Ross Kovacs, Jared Docken, Sam Majka, Drew Aspinwall, Joe Lindberg, Joncarlo Westerlund, Isaak Tjaden

SECOND ROW (L TO R) Head Coach Brett Petersen, Chris Amsden, Tim Donohue, J.T. Walters, Van Sullivan, Jared Bromberg, Garrett Elmore, Will Holtan, Nick Greene, Manager Carter Lindley and Assistant Coach Rory Dynan

TOP ROW (L TO R) | Evan Erickson, Axel Hallin, Colton Schmidt, Nick Sheak, Jake Bushey, Reid Brown, Seth Ensor, Kegan Couture, Russell Barone, and Jake McCann


PRONUNCIATION GUIDE

- 8 Jared Bromberg (BROHM-berg)
- 12 Kegan Couture (KO-tour)
- 14 Tim Donohue (DON-ah-hue)
- 18 Colin Hernon (HER-nun)
- 19 Sam Majka (MAY-kuh)

- 20 Nick Sheak (sheek)
- 25 Russell Barone (BA-rohn)
- 26 Alex Koopmeiners (COUP-miners)
- 27 Axel Hallin (hay-LEEN)
- 30 Isaak Tjaden (CHAY-den)



2016-17 INDIVIDUAL GAME HIGHS



No. 1 Chris Amsden Fewest Goals: 2 (3x), most recent 12/10 vs. UW-Eau Claire Most Saves: 36, 11/4 vs UW-Stevens Point Most Minutes: 65:00 (3x), most recent 12/10 vs. UW-Eau Claire Winning-Streak: 0




Ross Kovacs Goals: 0 Assists: 1 (2x), most recent 1/13 @ UW-Superior Points: 1 (2x), most recent 1/13 @ UW-Superior Plus/Minus: +2, 10/28 vs Saint John's PIM: 2, 11/5 at UW-Stout Shots On Goal: 1, 1/13 @ UW-Superior

No. 6



No. 3 Jared Docken Goals: 0 Assists: 0 Points: 0 Plus/Minus: +1, 11/4 vs. UW-Stevens Point PIM: 2 (4x), most recent 12-3/16 vs. Saint John's Shots On Goal: 3, 10/28 vs. Saint John's



No. 7 Joncarlo Westerlund Goals: 0 Assists: 0 Points: 0 Plus/Minus: 0 (4x), most recent 1/7 vs. UW-Stout PIM: 4, 12/1 @ Saint John's Shots On Goal: 3 (2x), most recent 11/19 vs. Augsburg)




No. 4 Joe Lindberg Goals: 1, 12/10 vs. UW-Eau Claire Assists: 1, 12/1 @ Saint John's Points: 1, 12/1 @ Saint John's Plus/Minus: +1, 12/1 @ Saint John's PIM: 0 Shots On Goal: 5, 11/18 vs Augsburg



No. 8 Jared Bromberg Goals: 0 Assists: 0 Points: 0 Plus/Minus: 0, 11/5 @ UW-Stout PIM: 0 Shots On Goal: 0

No. 9



No. 5 Drew Aspinwall Goals: 1 (3x), most recent 12/10 vs. UW-Eau Claire Assists: 1, 1/7 vs. UW-Stout Points: 1 (3x), most recent 1/7 vs. UW-Stout Plus/Minus: +2 (2x), most recent 12/3 vs. Saint John's PIM: 0

Shots On Goal: 7, 1/7 vs. UW-Stout



Jake McCann Goals: 0 Assists: 0 Points: 0 Plus/Minus: 0 (8x), most recent 1/7 vs. UW-Stout PIM: 2 (2x), most recent 11/12 @ St. Thomas Shots On Goal: 3 (3x), most recent 11/18 vs. Augsburg

GUSTAVUS ADOLPHUS MEN'S HOCKEY - GAME NOTES



2016-17 INDIVIDUAL GAME HIGHS



No. 10 Colton Schmidt Goals: 0 Assists: 1 (2x), most recent 11/4 vs. UW-Stevens Point Points: 1 (2x), most recent 11/4 vs UW-Stevens Point Plus/Minus: +1 (2x) most recent 11/5 @ UW-Stout PIM: 2 (2x), most recent 12/1 @ Saint John's Shots On Goal: 6, 1/7 vs. UW-Stout



No. 14

Tim Donohue Goals: 1, 11/12 @ St. Thomas Assists: 1 (2x), most recent 12/10 vs. UW-Eau Claire Points: 1 (2x), most recent 12/3 vs. Saint John's Plus/Minus: +1, 10/29 vs. St. Olaf PIM: 5, 1/13 @ UW-Superior Shots On Goal: 3 (3x), most recent 11/19 vs. Augsburg



<u>No. 11</u> Jake Bushev

Goals: 1 (2x), most recent 1/14 @ UW-River Falls Assists: 2 (3x), most recent 1/13 @ UW-Superior Points: 2 (3x), most recent 1/13 @ UW-Superior Plus/Minus: +2 (2x), most recent 1/17 vs. UW-Stout PIM: 2 (3x), most recent 1/13 @ UW-Superior Shots On Goal: 4, 1/7 vs. UW-Stout




<u>No. 15</u>

Nick Greene Goals: 1, 11/12 @ St. Thomas Assists: 1, 1/13 @ UW-Superior Points: 1 (2x), most recent 1/13 @ UW-Superior Plus/Minus: 0 (7x), most recent 1/13 @ UW-Superior PIM: 2, 12/9 vs. St. Scholastica Shots On Goal: 5, 1/7 vs. UW-Stout



No. 12 Kegan Couture Goals: 0 Assists: 0 Points: 0 Plus/Minus: +1, 10/29 vs. St. Olaf PIM: 2, 10/29 vs. St. Olaf Shots On Goal: 2 (2x), most recent 10/29 vs St. Olaf



No. 17

Reid Brown Goals: 1, 1/7 vs. UW-Stout Assists: 1 (2x), most recent 11/11 vs. St. Thomas Points: 1 (3x), most recent 1/7 vs. UW-Stout Plus/Minus: +1 (2x), most recent 11/11 vs St. Thomas PIM: 4, 12/10 vs. UW-Eau Claire Shots On Goal: 4, 11/11 vs. St. Thomas



No. 13 Will Holtan Goals: 0 Assists: 0 Points: 0 Plus/Minus: +1, 11/11 vs. St. Thomas PIM: 2 (3x), most recent 12/9 vs. St. Scholastica Shots On Goal: 3, 12/10 vs. UW-Eau Claire




<u>No. 18</u>

Colin Hernon Goals: 1 (3x), most recent 1/7 vs. UW-Stout Assists: 1 (4x), most recent 1/13 @ UW-Superior Points: 2, 10/29 vs. St. Olaf Plus/Minus: +1 (6x), most recent 1/13 @ UW-Superior PIM: 2, 11/4 vs. UW-Stevens Point Shots On Goal: 7, 12/3 vs. Saint John's



2016-17 INDIVIDUAL GAME HIGHS



<u>No. 19</u> Sam Maika

No. 20

Goals: 1 (3x), most recent 1/13 @ UW-Superior Assists: 1 (2x), most recent 1/7 vs. UW-Stout Points: 1 (5x), most recent 1/13 @ UW-Superior Plus/Minus: +1 (4x), most recent 1/13 vs. UW-Superior

PIM: 2 (3x), most recent 12/3 vs. Saint John's **Shots On Goal:** 5 (3x), most recent 11/19 vs. Augsburg



No. 23 J.T. Walters Goals: 0 Assists: 0 Points: 0 Plus/Minus: 0 (2x), most recent 11/11 vs St. Thomas PIM: 2 (2x), most recent 11/11 vs. St. Thomas Shots On Goal: 1 (2x), most recent 11/11 vs. St. Thomas



Nick Sheak Goals: 0 Assists: 2, 12/3 vs. Saint John's Points: 2, 12/3 vs. Saint John's Plus/Minus: +2, 12/3 vs. Saint John's PIM: 2 (4x), most recent 1/14 @ UW-River Falls Shots On Goal: 4, 10/28 vs. Saint John's



<u>No. 24</u>

Van Sullivan Goals: 1 (2x), most recent 12/3 vs. Saint John's Assists: 1 (4x), most recent 1/13 @ UW-Superior Points: 1 (6x), most recent 1/13 @ UW-Superior Plus/Minus: +1 (6x), most recent 1/13 @ UW-Superior

PIM: 2 (2x), most recent 12/10 vs. UW-Eau Claire **Shots On Goal:** 7, 10/29 vs. St. Olaf



No. 21 Garrett Elmore Goals: 0 Assists: 1, 10/28 vs. Saint John's Points: 1, 10/28 vs. Saint John's Plus/Minus: +1, 10/28 vs Saint John's PIM: 0 Shots On Goal: 2, 10/28 vs Saint John's



<u>No. 25</u>

Russell Barone Goals: 1 (2x), most recent 12/1 vs. Saint John's Assists: 0 Points: 1 (2x), most recent 12/1 vs. Saint John's Plus/Minus: +1, 10/29 vs. St. Olaf PIM: 2, 11/5 vs. UW-Stout Shots On Goal: 3, 10/29 vs. St. Olaf



No. 22 Evan Erickson Goals: 2, 1/13 @ UW-Superior Assists: 1 (2x), most recent 11/4 vs UW-Stevens Point Points: 2 (2x), most recent 1/13 @ UW-Superior Plus/Minus: +1, 10/29 vs St. Olaf PIM: 2 (3x), most recent 1/13 @ UW-Superior Shots On Goal: 4 (5x), most recent 1/14 @ UW-River Falls



<u>No. 26</u>

Alex Koopmeiners Goals: 1, 1/7 vs. UW-Stout Assists: 1, 1/14 @ UW-River Falls Points: 1 (2x), most recent 1/14 @ UW-River Falls Plus/Minus: 0 (8x), most recent 1/14 @ UW-River Falls PIM: 2, 11/5 vs. UW-Stout Shots On Goal: 3, 11/11 vs. St. Thomas



2016-17 INDIVIDUAL GAME HIGHS




No. 27 Axel Hallin Goals: 0 Assists: 2, 10/29 vs. St. Olaf Points: 2, 10/29 vs. St. Olaf Plus/Minus: +2, 10/29 vs. St. Olaf PIM: 4, 1/13 @ UW-Superior Shots On Goal: 2, 1/14 @ UW-Superior




No. 30 Isaak Tjaden Fewest Goals: 4 Most Saves: 28 Most Minutes: 58:52 Winning-Streak: 0



No. 29 Seth Ensor Goals: 0 Assists: 1, 11/12 @ St. Thomas Points: 1, 11/12 @ St. Thomas Plus/Minus: 0, 11/12 @ St. Thomas PIM: 0 Shots On Goal: 1, 1/13 @ UW-Superior



No. 35 Erik Johnson Fewest Goals: 1, 10/29 vs. St. Olaf Most Saves: 36, 11/12 @ St. Thomas Most Minutes: 65:00, 1/7 vs. UW-Stout Winning-Streak: 0



GUSTAVUS ADOLPHUS MEN'S HOCKEY - GAME NOTES

3.06

3.07

1.76

GACM

7/403

2/220

Total

Total

-

.903

.000

.899

Opponent

6/224

0-1-0

0-0-0

1-10-4

.938 10-1-4



2016-17 COMBINED STATISTICS

The Automated ScoreBook Gustavus Adolphus Combined Team Statistics (as of Jan 19, 2017) All games

Date	Opponent		Score	Att.		cord:	Overall		Hom			Away	1	leutra	I
Oct 28	vs Saint John's Univ.	L	2-5	232	AL	L GAMES	1-10-4		0-3-	-4		0-6-0		1-1-0	
Oct 29	vs St. Olaf	W	4-1	208	CC	NFERENCE	0-5-1		0-2-1		0-3-0		0-0-		
Nov 04	#1 UW-STEVENS POINT	Tot	3-3	597	NC	NON-CONFERENCE			0-1-3				1-1-0		
Nov 05	at UW-Stout	L	1-2	289			1-5-3								
* Nov 11	ST. THOMAS	L	1-3	503	##	Player	an		•	pts	sh	sh%	pen-min	nn	ch
* Nov 12	at St. Thomas	L	2-5	192			<u>gp</u> 15		<u>a</u> 11	14	30	.100	3-6	<u>pp</u> 1	<u>sh</u> 0
* 11/18/16	at #10 Augsburg College	L	0-3	312	11	Jake Bushey									
* Nov 19	#10 AUGSBURG COLLEGE	L	1-2	512	22	Evan Erickson	15		2	8	40	.150	3-6	2	0
* Dec 01	at Saint John's Univ.	L	1-3	117	18	Colin Hernon	14		4	7	36	.083	1-2	0	0
* Dec 03	SAINT JOHN'S UNIV.	To2	2-2	322	24	Van Sullivan	15		4	6	26	.077	2-4	0	0
Dec 09	ST. SCHOLASTICA	L	1-4	247	19	Sam Majka	14	. 3	2	5	37	.081	3-6	1	0
Dec 10	#7 UW-EAU CLAIRE	Tot	2-2	321	5	Drew Aspinwall	11	3	1	4	28	.107	1-2	2	0
Jan 07	UW-STOUT	Tot	3-3 3-5	321 142	20	Nick Sheak	10	0	4	4	13	.000	4-8	0	0
Jan 13 Jan 14	at WisSuperior at UW-River Falls	L	3-5 1-4	293	17	Reid Brown	11	-	2	3	16	.062	5-10	Õ	0
Jan 14	at UW-River Fails	L	1-4	293	14	Tim Donohue	15		2	3	25	.002	4-11	1	0
TEAM STAT		GACM		OPP		Russell Barone	11		0	2	23	.222	1-2	0	
SHOT STAT		GACIN		UFF	25			_			-				0
Goals-Shot		27-432		47-467	15	Nick Greene	12		1	2	13	.077	1-2	0	0
Shot pct.	attempts	.062		.101	26	Alex Koopmeiners	13		1	2	12	.083	1-2	0	0
Goals/Gam	۵	1.8		3.1	4	Joe Lindberg	11	1	1	2	26	.038	0-0	0	0
Shots/Game		28.8		31.1	27	Axel Hallin	5	0	2	2	4	.000	2-4	0	0
POWER PLA		20.0		01.1	6	Ross Kovacs	11	0	2	2	1	.000	1-2	0	0
Goals-Powe		7-51		9-43	10	Colton Schmidt	15	0	2	2	32	.000	2-4	0	0
Conversion	Percent	.137		.209	3	Jared Docken	14	. 0	1	1	23	.000	5-10	0	0
Shot Attemp	ots	81		77	21	Garrett Elmore	1	0	1	1	2	.000	0-0	0	0
Shot Percer	nt	.086		.117	29	Seth Ensor	4	-	1	1	1	.000	0-0	0	0
GOAL BREA					8	Jared Bromberg	5		0	0	0	.000	0-0	0	0
Power Play		7		9		Ų				-	-				
Short-hande	ed	0		0	12	Kegan Couture	6		0	0	8	.000	1-2	0	0
Empty net		0		4	28	Mike Fabie	1	-	0	0	0	.000	0-0	0	0
Penalty		0		0	13	Will Holtan	13		0	0	17	.000	3-6	0	0
Unassisted		0		6	9	Jake McCann	15	0	0	0	18	.000	3-6	0	0
Overtime		0		0	23	J.T. Walters	6	0	0	0	3	.000	2-4	0	0
Shootout		0		0	7	Joncarlo Westerlund	g	0	0	0	12	.000	3-6	0	0
Delayed Pe	nalty	0		0	TM		7		Õ	0	0	.000	0-0	Õ	0
PENALTIES					1 111	Total	15		44	71	432		51-105	7	0
Number		51		61											
Minutes		105		125		Opponents	15	47	72	119	467	.101	61-125	9	0
Penalties/G		3.4		4.1											
Pen minute		7.0		8.3	##	Goalie	gp	min	ga		avg		save%	w-l-t	
SHOOTOUT	S (Made-Att)	1-3		0-3	1	Chris Amsden	7	431:21	20	2	2.78	189	.904	0-4-3	3
					35	Erik Johnson	7	420:48	20	2	2.85	203	.910	1-5-1	

ISTAVUS ADOL	DITTE MEN	CLOCKE	V CAME	IOTEC
IS LAVUS ADUL	PHUS MEN	5 HUCKE	I - CIAME I	NULES

GU

Opponents

30 Isaak Tjaden

TM EMPTY NET

Opponents

Attendance Summary

Dates/Avg Per Date

Neutral Site #/Avg

Goals by Period

Saves by Period

Gustavus Adolphus

Opponents

Gustavus Adolphus

Total

Total

1st 2nd

1st 2nd

135 144 120

58:52

8:53

919:54

919:54

3rd

3rd



2016-17 TEAM STATISTICS

The Automated ScoreBook Gustavus Adolphus Overall Team Statistics (as of Jan 19, 2017) All games

Overall: 1-10-4 Conf: 0-5-1 Home: 0-3-4 Away: 0-6-0 Neut: 1-1-0

TEAM STATISTICS	GACM	OPP
SHOT STATISTICS		
Goals-Shot attempts	27-432	47-467
Shot pct.	.062	.101
Goals/Game	1.8	3.1
Shots/Game	28.8	31.1
Assists	44	72
POWER PLAYS		
Goals-Power Plays	7-51	9-43
Conversion Percent	.137	.209
Shot Attempts	81	77
Shot Percent	.086	.117
GOAL BREAKDOWN		
Total Goals	27	47
Power Play	7	9
Short-handed	0	0
Empty net	0	4
Penalty	0	0
Unassisted	0	6
Overtime	0	0
Shootout	0	0
Delayed Penalty	0	0
PENALTIES	-	-
Number	51	61
Minutes	105	125
Penalties/Game	3.4	4.1
Pen minutes/Game	7.0	8.3
Minor	48	60
Major	1	0
10-minute Misconduct	0	0
Game Misconduct	0	1
Gross Misconduct	0	0
Match	0	0
SHOOTOUTS (Made-Att)	1-3	0-3
ATTENDANCE		
Total	2823	1345
Dates/Avg Per Date	7/403	6/224
Neutral Site #/Avg	2/220	0, 22 1
Goals by Period 1st 2nd 3rd	от Total	
Gustavus Adolphus 6 13 8	0 27	
Opponents 13 17 17	0 47	

Saves by Period	1st 2nd 3rd	от	Total
Gustavus Adolphus	138 136 134	12	420
Opponents	135 144 120	6	405



2016-17 INDIVIDUAL STATISTICS

The Automated ScoreBook Gustavus Adolphus Overall Individual Statistics (as of Jan 19, 2017) All games

Overall: 1-10-4 Conf: 0-5-1 Home: 0-3-4 Away: 0-6-0 Neut: 1-1-0

					Shots				Р	enaltie	s					G	oals				
##	Player	gp	g	а	pts	sh	sh%	+-	pen-min	min	maj	oth	рр	sh	fg	gw	gt	ot	ht	pn	ua
11	Jake Bushey	15	3	11	14	30	.100	-3	3-6	3	0	0	1	0	1	0	0	0	0	0	0
22	Evan Erickson	15	6	2	8	40	.150	-10	3-6	3	0	0	2	0	0	0	1	0	0	0	0
18	Colin Hernon	14	3	4	7	36	.083	+1	1-2	1	0	0	0	0	1	0	0	0	0	0	0
24	Van Sullivan	15	2	4	6	26	.077	-1	2-4	2	0	0	0	0	1	0	0	0	0	0	0
19	Sam Majka	14	3	2	5	37	.081	-3	3-6	3	0	0	1	0	0	0	0	0	0	0	0
5	Drew Aspinwall	11	3	1	4	28	.107	-2	1-2	1	0	0	2	0	0	0	1	0	0	0	0
20	Nick Sheak	10	0	4	4	13	.000	-1	4-8	4	0	0	0	0	0	0	0	0	0	0	0
17	Reid Brown	11	1	2	3	16	.062	-1	5-10	5	0	0	0	0	0	0	1	0	0	0	0
14	Tim Donohue	15	1	2	3	25	.040	-8	4-11	3	1	0	1	0	0	0	0	0	0	0	0
25	Russell Barone	11	2	0	2	9	.222	-2	1-2	0	0	0	0	0	1	1	0	0	0	0	0
15	Nick Greene	12	1	1	2	13	.077	-7	1-2	1	0	0	0	0	0	0	0	0	0	0	0
26	Alex Koopmeiners	13	1	1	2	12	.083	-7	1-2	0	0	0	0	0	0	0	0	0	0	0	0
4	Joe Lindberg	11	1	1	2	26	.038	-5	0-0	0	0	0	0	0	1	0	0	0	0	0	0
27	Axel Hallin	5	0	2	2	4	.000	-3	2-4	2	0	0	0	0	0	0	0	0	0	0	0
6	Ross Kovacs	11	0	2	2	1	.000	+3	1-2	1	0	0	0	0	0	0	0	0	0	0	0
10	Colton Schmidt	15	0	2	2	32	.000	-4	2-4	2	0	0	0	0	0	0	0	0	0	0	0
3	Jared Docken	14	0	1	1	23	.000	-9	5-10	5	0	0	0	0	0	0	0	0	0	0	0
21	Garrett Elmore	1	0	1	1	2	.000	+1	0-0	0	0	0	0	0	0	0	0	0	0	0	0
29	Seth Ensor	4	0	1	1	1	.000	-3	0-0	0	0	0	0	0	0	0	0	0	0	0	0
8	Jared Bromberg	5	0	0	0	0	.000	-4	0-0	0	0	0	0	0	0	0	0	0	0	0	0
12	Kegan Couture	6	0	0	0	8	.000	-1	1-2	1	0	0	0	0	0	0	0	0	0	0	0
28	Mike Fabie	1	0	0	0	0	.000	-1	0-0	0	0	0	0	0	0	0	0	0	0	0	0
13	Will Holtan	13	0	0	0	17	.000	-9	3-6	3	0	0	0	0	0	0	0	0	0	0	0
9	Jake McCann	15	0	0	0	18	.000	-6	3-6	3	0	0	0	0	0	0	0	0	0	0	0
23	J.T. Walters	6	0	0	0	3	.000	-4	2-4	2	0	0	0	0	0	0	0	0	0	0	0
7	Joncarlo Westerlund	9	0	0	0	12	.000	-5	3-6	3	0	0	0	0	0	0	0	0	0	0	0
TM	TEAM	7	0	0	0	0	.000	0	0-0	0	0	0	0	0	0	0	0	0	0	0	0
	Total	15	27	44	71	432	.062	-94	51-105	48	1	0	7	0	5	1	3	0	0	0	0
	Opponents	15	47	72	119	467	.101	-	61-125	60	0	1	9	0	10	9	1	0	0	0	6

			Goal average			Saves		Record				Goals allowed				
##	Goalie	gp-gs	minutes	ga	avg	saves	pct	w	I	t	sho	рр	sh	en	pen	sog
1	Chris Amsden	7-7	431:21	20	2.78	189	.904	0	4	3	0	7	0	0	0	0
35	Erik Johnson	7-7	420:48	20	2.85	203	.910	1	5	1	0	1	0	0	0	0
30	Isaak Tjaden	1-1	58:52	3	3.06	28	.903	0	1	0	0	1	0	0	0	0
ТМ	EMPTY NET	7-0	8:53	4	-	0	.000	0	0	0	0	0	0	4	0	0
	Total	15-0	919:54	47	3.07	420	.899	1	10	4	0	9	0	4	0	0
	Opponents	15-0	919:54	27	1.76	405	.938	10	1	4	1	7	0	0	0	0



2016-17 CATEGORY LEADERS

The Automated ScoreBook Gustavus Adolphus Category Leaders (as of Jan 19, 2017) All games

## Points	GP	G	A	Pts	Sh
11 Jake Bushey	15	3	11	14	30
22 Evan Erickson	15	6	2	8	40
18 Colin Hernon	14		4	7	36
24 Van Sullivan	15	3 2	4	6	26
19 Sam Majka	14	3	2	5	37
5 Drew Aspinwall	11	3 3	1	4	28
20 Nick Sheak	10	0	4	4	13
17 Reid Brown	11	1	2	3	16
14 Tim Donohue	15	1	2	3	25
25 Russell Barone	11	2	0	2	9
	~ ~	~			~
## Goals	GP 15	G 6	A 2	<u>Pts</u>	Sh
22 Evan Erickson	15			-	40 30
11 Jake Bushey 18 Colin Hernon	15	3	11 4	14	30
	14	3	4	7 5	
19 Sam Majka 5 Drew Aspinwall		3 3	2	5 4	37 28
5 Drew Aspinwall 24 Van Sullivan	11 15	2	4		
24 Van Sullivan 25 Russell Barone	15	2	4	6	26 9
17 Reid Brown	11	2	2	2 3	16
14 Tim Donohue	15	1	2	2	25
15 Nick Greene	12	1	2	3 2	13
15 NICK Greene	12	T	1	2	12
## Power-Play Goals	GP	P	PG		
22 Evan Erickson	15		2		
5 Drew Aspinwall	11		2		
## Short-Handed Goals	GP	SI	IG		
## Game-Winning Goals	GP	G۷			
25 Russell Barone	11		1		
## Plus/Minus	GP	+	/-		
6 Ross Kovacs	11	-	+3		
18 Colin Hernon	14	-	+1		
21 Garrett Elmore	1	-	+1		

## Assists	GP	G	Α	Pts	Sh	
11 Jake Bushey	15	3	11	14	30	
18 Colin Hernon	14	3	4	7	36	
24 Van Sullivan	15	2	4	6	26	
20 Nick Sheak	10	0	4	4	13	
22 Evan Erickson	15	6	2	8	40	
19 Sam Majka	14	3	2	5	37	
17 Reid Brown	11	1	2	3	16	
14 Tim Donohue	15	1	2	3	25	
27 Axel Hallin	5	0	2	2	4	
6 Ross Kovacs	11	0	2	2	1	
## Shots	GP	G	A	Pts	Sh	Sh%
22 Evan Erickson	15	6	2	8	40	.150
19 Sam Majka	14	3	2	5	37	.081
18 Colin Hernon	14	3	4	7	36	.083
10 Colton Schmidt	15	0	2	2	32	.000
11 Jake Bushey	15	3	11	14	30	.100
5 Drew Aspinwall	11	3	1	4	28	.107
24 Van Sullivan	15	2	4	6	26	.077
4 Joe Lindberg	11	1	1	2	26	.038
14 Tim Donohue	15	1	2	3	25	.040
3 Jared Docken	14	0	1	1	23	.000
## Shot Dat	CD	~		Dto	ch	Ch 0/-
## Shot Pct. 25 Russell Barone	GP 11	<u>G</u> 2	A 0	Pts 2	Sh 9	<u>Sh%</u> .222
22 Evan Erickson	15	6	2	8	40	.150
5 Drew Aspinwall	11	3	1	4	28	.107
11 Jake Bushey	15	3	11	14	30	.107
18 Colin Hernon	14	3	4	7	36	.083
26 Alex Koopmeiners	13	1	1	2	12	.083
19 Sam Majka	14	3	2	5	37	.005
24 Van Sullivan	15	2	4	6	26	.077
15 Nick Greene	12	1	1	2	13	.077
17 Reid Brown	11	1	2	3	16	.062
		_	_	-		
## Penalties	GP	Р	en	Min		
3 Jared Docken	14		5	10		
17 Reid Brown	11		5	10		
20 Nick Sheak	10		4	8		
14 Tim Donohue	15		4	11		
22 Evan Erickson	15		3	6		
11 Jake Bushey	15		3	6		
13 Will Holtan	13		3	6		
19 Sam Majka	14		3	6		
7 Joncarlo Westerlund	9		3 3	6		
9 Jake McCann	15		3	6		
## Popalty Minutos	GP	р	en	Min		
## Penalty Minutes 14 Tim Donohue	15	~	<u>en</u> 4	11		
17 Reid Brown	11		5	10		
3 Jared Docken	14		5	10		
20 Nick Sheak	10		4	8		
7 Joncarlo Westerlund	9			6		
9 Jake McCann	15		3 3	6		
19 Sam Majka	14		3	6		
22 Evan Erickson	15		3	6		
11 Jake Bushey	15		3	6		
13 Will Holtan	13		3 3 3 3	6		
	15		5	U		