GUSTAVUS ADOLPHUS COLLEGE 2016-17 MEN'S HOCKEY GAME NOTES 75TH SEASON






2016-17 GUSTAVUS SCHEDULE

DATE OPPONENT	TIME/RESULT
10/28 Saint John's (MIAC Showcase)	L 2-5
10/29 St. Olaf (MIAC Showcase)	W 4-1
11/4 NO. 1 UW-STEVENS POINT	T 3-3
11/5 UW-Stout	L 1-2
11/11 UNIVERSITY OF ST. THOMAS*	L 1-3
11/12 University of St. Thomas*	L 2-5
11/18 No. 10 Augsburg College*	L 0-3
11/19 NO. 10 AUGSBURG COLLEGE*	L 1-2
12/1 Saint John's University*	7 p.m.
12/3 SAINT JOHN'S UNIVERSITY*	7:05 p.m.
12/9 COLLEGE OF ST. SCHOLASTICA	7:05 p.m.
12/10 UW-EAU CLAIRE (Parents Weekend)	7:05 p.m.
1/7 UW-STOUT	7:05 p.m.
1/13 UW-Superior	7 p.m.
1/14 UW-River Falls	7 p.m.
1/20 ST. OLAF COLLEGE*	7:05 p.m.
1/21 St. Olaf College*	7:30 p.m.
1/27 Concordia College*	7 p.m.
1/28 Concordia College*	2 p.m.
2/3 SAINT MARY'S UNIVERSITY*	7 p.m.
2/4 Saint Mary's University*	7:05 p.m.
2/10 Bethel University*	7 p.m.
2/11 BETHEL UNIVERSITY*	7:05 p.m.
2/17 Hamline University*	7:05 p.m.
2/18 HAMLINE UNIVERSITY* (Senior Night)	7 p.m.

HOME GAMES in BOLD FACE CAPS; all times Central * MIAC game

GUSTAVUS QUICK FACTS

Location:	St. Peter, Minnesota
Address:	800 West College Ave.
	St. Peter, MN 56082
Founded:	1862
Enrollment:	2,400
Nickname:	Golden Gusties
School Colors:	Black and Gold
Home Arena:	Don Roberts Ice Rink
Conference:	Minnesota Intercollegiate Athletic
NCAA Affiliation:	NCAA Division III
President:	Rebecca M. Bergman
Athletic Director:	Tom Brown
Assistant Athletic Director	: Jared Phillips
Athletic Trainer:	Troy Banse
Equipment Manager:	Jed Friedrich
Sports Information Direct	or: CJ Siewert
Sports Information Gradu	ate Assistant: Trent Jackson



SETTING THE SCENE

The Gustavus Adolphus men's hockey team enters its third Minnesota Intercollegiate Athletic Conference series this week as it takes on the Saint John's Johnnies in an away-home series. The Gusties enter this weekend's series with a 1-6-1 overall record (0-4 MIAC) after facing No. 10 Augsburg last weekend. Last Friday, the Gusties fell to the Auggies 3-0 in Minneapolis, followed by a close 2-1 loss in St. Peter. The Johnnies enter with a 5-4-1 overall record (2-2 MIAC) after dropping a 5-4 decision to Marian University, followed by a 6-1 win over Lawrence University. Both games were played at the HerbBrooks National Hockey Center.



YOUTUBE

voutube.com/gustavusathletics





FLICKR flickr.com/photos/gogusties

MEN'S HOCKEY MEDIA CONTACT Sports Information Director: CJ Siewert Email: siewert@gustavus.edu • Cell: 507-779-4135 • Office: 507-933-7647

14-TIME MIAC CHAMPIONS



STATISTICAL COMPARISON

Gustavus		Saint John's
1.75 (9th)	Goals For	3.89 (1st)
2.85 (5th)	Goals Against	2.86 (6th)
4/27-14.8% (8th)	Power Play	13/37-35.1% (1st)
5/23-78.3% (9th)	Penalty Kill	9/42-78.6% (8th)
52 (9th)	Penalty Minutes	99 (6th)

- 2016-17 overall per game averages with MIAC ranks

THE SERIES

	VS. SAINT JOHN'S UNIVERSITY	
All-Time Last Meeting Current Streak		64-47-9 L 2-5 (10/28/16) L-1
Head Coach Bre Record at Gusta		213-177-46 11-22-8
Head Coach Do Record at Saint		97-97-23 7-9-5
Last 10 meeting	JS:	4-4-2
Date 10/28/16 12/5/15 12/4/15 1/31/15 1/30/15 3/1/14 2/1/14 1/31/14 3/2/13 1/12/13	Location Blaine, Minn. St. Cloud, Minn. St. Peter, Minn. St. Peter, Minn. St. Cloud, Minn. St. Cloud, Minn. St. Cloud, Minn. St. Cloud, Minn. St. Cloud, Minn. St. Peter, Minn.	Result L 2-5 W 2-1 (OT) L 0-3 L 2-3 T 1-1 (SL) W 3-2 W 4-1 W 2-1 L 2-3 T 1-1

CAREER SCORING VS. SAINT JOHN'S

<u>Player</u>	Games	Goals	Assists	Points
Drew Aspinwall	6	0	2	2
Jared Docken	6	0	1	1
Will Holtan	2	1	0	1
Alex Koopmeiners	2	1	0	1
Evan Erickson	2	0	1	1
Colin Hernon	4	0	1	1
Van Sullivan	2	0	1	1
Goaltending	Record	Min.	GA	Saves
Chris Amsden	0-1-0	60:00	3	14
Erik Johnson	1-0-0	63:20	1	30

GAME NOTES

GUSTAVUS EMBARKS ON 75TH SEASON OF MEN'S HOCKEY

One of the most storied programs in collegiate men's hockey, Gustavus Adolphus College embarked on its 75th season with an all-time record of 863-641-81 and a mark of 573-436-50 in the Minnesota Intercollegiate Athletic Conference, including 14 league championships. The Gusties have earned a place in the NCAA Division III Tournament six times, which includes a runner-up finish in 2009.

Gustavus first recognized a men's hockey team in 1937 when then Director of Physical Education George Myrum became interested in the sport and raised the funds to sponsor a team. The Gusties fell to Carleton in their first ever intercollegiate game in 1936 and it would take until 1939, the first year Gustavus played on natural ice in the on-campus fieldhouse, for Gustavus to record the first victory in the program's history.

Gustavus went without a hockey team for a few years during World War II and was unable to attract enough players in 1951 and 1963, resulting in lost seasons. But in 1964, Athletics Director Lloyd Hollingsworth asked Don Roberts to restart the program and he accepted even though he had never played or coached hockey prior to taking over the reins of the fledgling Gustavus program. In Roberts' first season at the helm of the hockey program, the Golden Gusties skated to a record of 1-14 before quickly becoming a dominant force in the Minnesota Intercollegiate Athletic Conference (MIAC), securing 12 of the next 13 league titles. Roberts' teams also had success on the national stage, where they finished in the top four at the National Association of Intercollegiate Athletics (NAIA) championships for 10 consecutive years (1968-77). Gustavus finished second at the NAIA championships three times—1972, 1975, and 1977.

After Gustavus joined the NCAA in 1980, Roberts' Gusties would go on to play in the NCAA national tournament seven times, including an appearance in the Frozen Four in 1982 (where they finished third). Roberts coached the Golden Gusties to an overall record of 532-290-25 in 33 seasons (1964-97) and his teams claimed 13 league titles. His 532 wins currently rank 20th all-time across all divisions of college hockey and sixth in Division III.

Under the tutelage of 19 head coaches, the Gusties are nearing the program's 900th win with a winning percentage of .571. Gustavus boasts 46 All-Americans in its 75-season history, including one AHCA Player of the Year in David Martinson (2010).

GUSTAVUS COACHING STAFF

Brett Petersen enters his 17th season as the head coach of the Gustavus Adolphus men's hockey team for the 2016-17 season.

In his 16-year tenure behind the Gustavus bench, Petersen has compiled a 212-171-45 overall record. His 212 wins at Gustavus rank second behind legendary coach Don Roberts. He has been named MIAC Coach of the Year twice, once in 2001-02 after helping the Gusties make the jump from ninth place the year before to a second place finish in the conference, and again in 2009-10 after leading the Gusties to their first MIAC title since 1993. While at Gustavus, Petersen has worked with 18 All-Conference players, three MIAC Player of the Year recipients, eight AHCA All-Americans and one National Player of the Year (David Martinson, 2010).

Petersen, a Roseville, Minn. native, received his Bachelor of Science degree in business administration from the University of Denver in 1992 and his Master of Science degree in athletic administration in 2000 from St. Cloud State.

Former men's hockey player Rory Dynan is in his second season as the assistant men's hockey coach at Gustavus. A 2010 graduate of Gustavus, Dynan is a former forward for the Gusties and a native of Maple Plaine, Minn. During his three seasons wearing the three-crowned sweater, Dynan played in 72 games, recording 24 goals and 23 assists for 47 points. Dynan was a member of the 2008-09 team that made it all the way to



GUSTAVUS HOCKEY FACTS

2015-16 Record:	6-14-5
2015-16 MIAC Record/Finish:	5-8-3/Eighth
All-Time Record:	863-643-81
All-Time MIAC Record:	573-438-50
MIAC Championships :	14
All-MIAC Honorees Returning/Lost:	0/0

GUSTAVUS'S 2016-17 RECORD WHEN ...

At home	0-2-1
On the road	0-3-0
Neutral Site	1-1-0
GAC scores 4 or more goals	1-0-0
GAC scores 3 goals	0-0-1
GAC scores 2 or fewer goals	0-5-0
GAC scores first	1-1-0
Opponent scores first	0-5-1
GAC leads after 1st period	0-0-0
Opponent leads after 1st period	0-3-0
Tied after 1st period	1-3-1
GAC leads after 2nd period	1-0-1
Opponent leads after 2nd period	0-4-0
Tied after 2nd period	0-2-0
Games decided by one goal	0-2-0
Games decided by two goals	0-1-0
Games decided by three goals	1-3-0
Games decided by four or more	0-0-0
GAC scores on the power play	0-2-1
GAC scoreless on the power play	1-4-0
GAC scores two or more PP goals	0-0-1
GAC outshoots opponent	1-2-0
GAC outshot by opponent	0-4-1
Shots equal	0-0-0
Friday	0-3-1
Saturday	1-3-0
Sunday	0-0-0
In October	1-1-0
In November	0-5-1
In December	0-0-0
In January	0-0-0
In February	0-0-0
Following a win	0-0-1
Following a loss	1-4-0
Following a tie	0-1-0

GAME NOTES

the NCAA Division III championship game. During that remarkable season, Dynan was third on the team with 24 points (eight goals, 16 assists).

LAST SEASON AT A GLANCE

The Gustavus men's hockey team had a down year last season as it posted a 6-14-5 overall record and 5-8-3 mark in the MIAC. The five wins in the MIAC matched the 2014-15 campaign. For the second straight season, the Gusties missed the playoffs after posting a string of 13 consecutive MIAC Playoff appearances as well as a streak of seven straight winning seasons.

Although no Gustie made the MIAC All-Conference Team, Chris Amsden (So., St. Peter, Minn.) was named to the All-Rookie Team. Amsden completed his rookie campaign wearing the three-crowned sweater with 13 games played and 12 starts. He posted a 2.62 goals against average, .911 save percentage, and a 2-8-2 overall record – both his goals against average and save percentage ranked fourth in the MIAC. The local St. Peter product allowed 35 goals and made 358 saves after logging 801:36 between the pipes.

MINNESOTA GROWN

Gustavus' 2016-17 roster includes 28 players, 20 of which hail from the State of Hockey. Seven come from out of state - Russell Barone (Fy., Mohena, III.), Reid Brown (Fy., Superior, Colo.), Garrett Elmore (Fy., Brentwood, Tenn.), Seth Ensor (Fy., Sugar Land, Texas), Ross Kovacs (Sr., Dickinson, N.D.), Van Sullivan (So., Brentwood, Tenn.), and J.T. Walters (Jr., Escondido, Calif.), while one, first-year Axel Hallin, comes from Hovas, Sweden.

PRIOR EXPERIENCE

Twenty-six of the 28 players on this season's roster previously played junior hockey before beginning their collegiate careers. Joe Lindberg (Jr. Excelsior, Minn.) and Nick Sheak (Jr., Woodbury, Minn.) are the only two Gusties to come straight out of high school with no junior hockey experience.

Junior Hockey League - number of Gusties North American Hockey League (NAHL) - 8 North American Tier III Hockey League (NA3HL) - 7 Eastern Junior Hockey League (EJHL) - 2 Western States Hockey League (WSHL) - 2 Minnesota Junior Hockey League (MNJHL) - 1 Superior International Junior Hockey League (SIJHL) - 1 British Columbia Hockey League (BCHL) - 1 Central Canada Hockey League (CCHL) - 1 American West Hockey League (AWHL) - 1 Northern Ontario Junior Hockey League (NOJHL) - 1

CAPTAIN'S LOG

The 2016-17 Gustavus men's hockey team is led by senior captains Sam Majka (Wayzata, Minn.), Drew Aspinwall (Maple Grove, Minn.) and Jared Docken (Northfield, Minn.). Majka wears the "C" on his Gustie sweater, while Aspinwall and Docken wear the "A." In the 75-year history of Gustavus men's hockey, Majka is the 89th student-athlete to earn the right of wearing a "C" on his Gustavus sweater, as he is now doing for the second straight season.

SENIOR LEADERSHIP

The Gusties have gone from just two seniors last season to eight this year. Sam Majka, Jared Docken, Joncarlo Westerlund, Alex Koopmeiners, Ross Kovacs, Drew Aspinwall, Joe Lindberg, and Erik Johnson are in their final season wearing the Black and Gold.

THE LONG AND WINDING ROAD

To go along with the team's standard 16 Minnesota Intercollegiate Athletic Conference contests, this season's long and winding schedule features non-conference games against teams belonging to the MIAC, WIAC and NCHA. In addition to non-league games against conference foes Saint John's and St. Olaf to begin the season at the MIAC Showcase, Gustavus faces UW-Stevens Point (Nov. 4), UW-Stout (Nov. 5, Jan. 7), UW-Eau



2016-17 MIAC STANDINGS

SCHOOL	POINTS	MIAC	OVERALL
Saint Mary's	8	4-0	5-2-2
St. Thomas	7	3-0-1	4-2-3
Hamline	6	3-1	6-1-2
Augsburg	4	2-0	7-0-1
Saint John's	4	2-2	5-4-1
Concordia	2	1-1	4-4
Bethel	1	0-3-1	1-8-1
Gustavus	0	0-4	1-6-1
St. Olaf	0	0-4	2-7-1

2015-16 MIAC AWARDS

Player-of-the-Year

Charlie Adams, Hamline (Sr., Forward, Mahtomedi, Minn.)

Coach-of-the-Year

Chris Brown, Augsburg (10th season)

2016-17 MIAC PRESEASON POLL

Rank	Institution	Total
1	Augsburg (5)	61
2	St. Thomas (2)	57
3	Saint John's (2)	49
4	Saint Mary's	40
5	Concordia	37
6	Gustavus	27
7	Hamline	25
8	St. Olaf	20
9	Bethel	8

USCHO.COM DIII POLL (NOV. 28)

No.	Team	Record	Points	Last Poll
1	Oswego (12)	7-0-0	286	3
2	Adrian (3)	6-1-1	264	4
3	St. Norbert (5)	8-2-0	255	1
4	Wisconsin-Stevens Point	6-2-1	234	2
5	Geneseo	6-1-1	215	7
6	Augsburg	7-0-1	211	6
7	Utica	8-2-0	144	4
8	Massachusetts-Boston	5-2-1	137	9
9	Hobart	5-2-1	135	8
10	Norwich	7-1-1	124	13
11	Wisconsin-Eau Claire	6-1-2	107	12
12	Babson	7-2-1	96	10
13	Amherst	3-0-1	63	NR
14	Plattsburgh	4-3-0	20	11
14	Salve Regina	6-1-1	20	NR

GAME NOTES

Claire (Dec. 10), UW-Superior (Jan. 13) and UW-River Falls (Jan. 14) of the WIAC, and St. Scholastica (Dec. 9) of the NCHA. The Gusties play 11 of its games at home at Don Roberts Ice Rink.

LAST TIME THEY MET - GUSTIES VS. JOHNNIES

The Gustavus Adolphus men's hockey team last faced Saint John's University in a MIAC series last December. The Gusties split the homeaway series with the Johnnies, moving the all-time series record to 64-46-9 in favor of the Gusties. Gustavus suffered a 3-0 loss to Saint John's the first game of the series and escaped with a thrilling 2-1 overtime victory in St. Cloud in the second game of the series.

The Gustavus men's hockey team was unable to take advantage of six power play opportunities in the first game of the series at Don Roberts Ice Rink, losing 3-0. Saint John's broke the ice at the 14:09 mark in the second period as a shot by Joe Chitwood was turned away by Gustie goalie Chris Amsden (St. Peter, Minn.), but Huba Sekesi tipped in the deflection for a 1-0 lead. Gustavus nearly answered moments later as Colin Hernon (Bloomington, Minn.) outskated a SJU defender for a oneon-one opportunity, but his shot was saved by Johnnie goalie Saxton Soley.

Saint John's took a two-goal advantage at the 12:07 mark as a pair of shots by Andrew Commers and Matt Colford were blocked, but Tyler Dunagan found the top-right corner of the net for the goal. After 40 minutes of play, Saint John's led 2-0. Shots were even in the second period 7-7. Gustavus started the third period on the power play and had three more man-advantages after that, but was unable to capitalize. With 5:16 remaining in the game a shot by the Johnnies from the blue line was tipped in by Commers for the third score of the game and SJU skated away with a 3-0 victory.

In the second game of the series, the Gusties skated away with an overtime victory as it defeated Saint John's 2-1. The game-winner came 3:20 into the overtime period as a close shot from the right side by Drew Aspinwall (Maple Grove, Minn.) was turned away behind the goal. Van Sullivan (Brentwood, Tenn.) then gathered the puck and found Alex Koopmeiners (St. Cloud, Minn.) in front of the crease as he took a quick slap-shot that went past the blocker side of the Johnnie goalie for the sudden death win.

SCOUTING THE JOHNNIES

Saint John's enters this series with a 5-4-1 overall record and 2-2 mark in the MIAC. The Johnnies' most recent MIAC series ended in a split against Hamline. Saint John's won the first game 4-2 on its home ice, and then dropped the road game 5-2 the following day.

After 10 games this season, Sam Valerius and Matt Colford lead the team in scoring with 12 points each (5th/MIAC). Valerius leads the team with six goals (3rd/MIAC), while Colford leads with eight assists (4th/MIAC). Huba Sekesi has proven to be a difference maker while on the ice with a teamhigh +6 in the plus-minus.

Andrew Lindgren and Tyler Nelson have split time between the pipes. Lindgren holds a 2-2-0 record with a 2.64 goals against average and .903 save percentage, while Nelson owns a 3-2-1 record with a 3.28 goals against average and .910 save percentage. Nelson's 182 saves this season ranks third in the league.

As a team, Saint John's is the league's top scoring team, averaging 3.89 goals per game. The Johnnies' power play percentage of 35.1 is also best in the MIAC.

Read more: http://www.uscho.com/rankings/d-iii-mens-poll

HEAD COACH BRETT PETERSEN

17th Season 213-177-46 at Gustavus Office: 507-933-7615 Email: bpeters4@gustavus.edu

Brett Petersen enters his 17th season as the head coach of the Gustavus Adolphus men's hockey team for the 2016-17 season.



In his 16-year tenure behind the Gustavus bench, Petersen has compiled a 212-171-45 overall record. His 212 wins at Gustavus rank second behind legendary coach Don Roberts. He has been named MIAC Coach of the Year twice, once in 2001-02 after helping the Gusties make the jump from ninth place the year before to a second place finish in the conference, and again in 2009-10 after leading the Gusties to their first MIAC title since 1993. While at Gustavus, Petersen has worked with 18 All-Conference players, three MIAC Player of the Year recipients, eight AHCA All-Americans and one National Player of the Year (David Martinson, 2010).

Petersen, a Roseville, Minnesota native, started his coaching career with the St. Paul Vulcans of the United States Hockey League (USHL) from 1992-1994. He was named assistant coach at St. Cloud State University of the Western Collegiate Hockey Association (WCHA) in the spring of 1994. During his six years at St. Cloud State, he coordinated the recruiting process for head coach Craig Dahl, while also being closely involved with practice planning, player development and bench coaching.

In the classroom, Petersen received his Bachelor of Science degree in business administration from the University of Denver in 1992 and his Master of Science degree in athletic administration in 2000 from St. Cloud State. He was a four-year letter winner in hockey while at Denver and was named to the WCHA All-Academic team for three years. Petersen served as the team's assistant captain during his junior and senior seasons.

Petersen had the opportunity to represent USA Hockey on several difference occasions during his playing career including the U.S. Olympic Festival in Oklahoma City in 1990 and the World University Games in Sapporo, Japan in 1991. He was drafted by the Calgary Flames of the National Hockey League (NHL), but did not play professional hockey.

Along with his coaching duties at Gustavus, Petersen's responsibilities include managing Lund Arena, the College's multi-purpose facility that houses the ice sheet from October through March for team practices and games. The facility is then used for physical education classes, concerts and conventions the rest of the year. Brett lives in St. Peter with his wife, Linda, and their daughters, Katherine and Natalie.

	THE PETERS	en File			
Hometown	Coaching	Year	Overall	MIAC	Finish
Roseville, Minnesota	• 1992-94 - Assistant Coach, St. Paul Vulcans	2000-01	6-16-3	3-11-2	9th
	(USHL)	2001-02	14-9-4	9-4-4	2nd
Education	• 1994-00 - Assistant Coach, St. Cloud State	2002-03	14-12-1	8-7-1	4th
	(WCHA)	2003-04	12-11-3	9-5-2	3rd
Bachelor's Degree: Business	(WCHA)	2004-05	10-14-1	7-8-1	T-5th
Administration (Denver `92)		2005-06	14-11-1	9-7-0	5th
Master's Degree: Sport Administration	Coaching Awards MIAC Coach of the Year - 2002, 2010	2006-07	11-13-2	9-6-1	5th
(St. Cloud State `00)		2007-08	13-12-1	10-6-0	4th
(·····,,,,,,,,,,	2008-09	19-11-0	10-6-0	T-2nd
Faculture .		2009-10	20-7-2	12-2-2	1st
Family	NCAA Appearances	2010-11	15-10-2	8-6-2	T-4th
• Wife, Linda; daughters Katherine and	• 2009, 2010, 2012	2011-12	17-7-5	8-5-3	2nd
Natalie.		2012-13	17-8-3	9-5-2	4th
	MIAC Titles	2013-14	16-7-4	12-3-1	2nd
		2014-15	8-9-8	5-5-6	7th
	• 2010	2015-16	6-13-4	5-7-2	8th
		<u>2016-17</u>	1-6-1	0-4-0	
		TOTALS	213-177-46	134-95-29	1 Title

GUSTAVUS ADOLPHUS MEN'S HOCKEY - GAME NOTES



GAME 2016-17 GUSTAVUS TEAM SUPERLATIVES

Largest Margin of Victory: 3, 4-1 win against St. Olaf (Oct. 29)

Largest Margin of Defeat: 3 (3x), most recently 3-0 loss against Augsburg (Nov. 18)

Most Goals, Game: 4, 4-1 win against St. Olaf (Oct. 29)

Most Goals, 1st Period: 1, 3-3 tie against UW-Stevens Point (Nov. 4)

Most Goals, 2nd Period: 3, 4-1 win against St. Olaf (Oct. 29)

Most Goals, 3rd Period: 1 (4x), most recently 2-5 loss against St. Thomas (Nov. 12)

Most Goals Allowed, 1st Period: 1 (4x), most recently 2-5 loss against St. Thomas (Nov. 12)

Most Goals Allowed, 2nd Period: 3, 2-5 loss against St. Thomas (Nov. 12)

Most Goals Allowed, 3rd Period: 3, 2-5 loss against Saint John's (Oct. 28)

Most Shots, Game: 43, 2-5 loss against Saint John's (Oct. 28)

Most Shots, 1st Period: 12, 3-0 loss against Augsburg (Nov. 18)

Most Shots, 2nd Period: 17, 3-3 tie against UW-Stevens Point (Nov. 4)

Most Shots, 3rd Period: 19, 2-5 loss against Saint John's (Oct. 28)

Most Shots, OT: 0, 3-3 tie against UW-Stevens Point (Nov. 4)

Most Shots Allowed, Game: 41, 2-5 loss against St. Thomas (Nov. 12)

Most Shots Allowed, 1st Period: 14, 1-2 loss against UW-Stout (Nov. 5)

Most Shots Allowed, 2nd Period: 17 (2x) , most recently 3-0 loss against Augsburg (Nov. 18)

Most Shots Allowed, 3rd Period: 15, 1-2 loss against UW-Stout (Nov. 5)

Most Shots Allowed, OT: 3, 3-3 tie against UW-Stevens Point (Nov. 4)

Fewest Shots, Game: 16, 5-1 loss at UW-Stevens Point (Nov. 6)

Fewest Shots, Regulation Period: 2, 1-3 loss against St. Thomas (Nov. 11)

Fewest Shots, 1st Period: 2, 1-3 loss against St. Thomas (Nov. 11)

Fewest Shots, 2nd Period: 5, 3-3 tie against UW-Stevens Point (Nov. 4)

Fewest Shots, 3rd Period: 5, 1-2 loss against UW-Stout (Nov. 5)

Fewest Shots, OT: 0, 3-3 tie against UW-Stevens Point (Nov. 4)

Fewest Shots Allowed, Game: 24, 4-1 win against St. Olaf (Oct. 29)

Fewest Shots Allowed, 1st Period: 7, 3-0 loss against Augsburg (Nov. 19)

Fewest Shots Allowed, 2nd Period: 4, 1-2 loss against UW-Stout (Nov. 5)

Fewest Shots Allowed, 3rd Period: 7, 3-0 loss against Augsburg (Nov. 18)

Fewest Shots Allowed, OT: 3, 3-3 tie against UW-Stevens Point (Nov. 4)

Most PIM, Game: 10, 2-5 loss against Saint John's (Oct. 28)

Most Opponent PIM, Game: 14, 3-3 tie against UW-Stevens Point (Nov. 4)

Most Combined PIM: 22, 3-3 tie against UW-Stevens Point (Nov. 4)

Fewest PIM, Game: 2, 4-1 win against St. Olaf (Oct. 29)

Fewest Opponent PIM, Game: 4 (3x), most recently 2-5 loss against St. Thomas (Nov. 12)

Fewest Combined PIM, Game: 6, 4-1 win against St. Olaf (Oct. 29)

Most PPG, Game: 2, 3-3 tie against UW-Stevens Point (Nov. 4)

Best PP, Game: 1-2, 2-5 loss against St. Thomas (Nov. 12)

Most PP Opportunities, Game: 7, 3-3 tie against UW-Stevens Point (Nov. 4)

Best PK: 0-5, 3-3 tie against UW-Stevens Point (Nov. 4)

Most Opponent PPG, Game: 3, 2-5 loss against Saint John's (Oct. 28)

Most Opponent PP Opportunities, Game: 4, 2-5 loss against Saint John's (Oct. 28)

Best Opponent PK: 0-3, 1-2 loss against UW-Stout (Nov. 5)



2016-17 GUSTAVUS MEN'S HOCKEY ROSTER


<u>NO.</u>	NAME	<u>YR</u>	<u>P0S</u>	<u>HGT</u>	<u>WGT</u>	<u>HOMETOWN</u>	<u>HIGH SCHOOL</u>	LAST TEAM
1	Chris Amsden	S0.	G	6-4	190	St. Peter, Minn.	St. Peter	North Iowa (NA3HL)
3	Jared Docken ^A	Sr.	D	5-10	180	Northfield, Minn.	Northfield	Brookings (NAHL)
4	Joe Lindberg	Sr.	D	6-1	190	Excelsior, Minn.	Minnetonka	Minnetonka HS
5	Drew Aspinwall ^A	JSr	D	6-1	195	Maple Grove, Minn.	Maple Grove	Fresno (NAHL)
6	Ross Kovacs	Sr.	D	6-3	215	Dickinson, N.D.	Dickinson	Hawksbury (CCHL)
7	Joncarlo Westerlund	Sr.	F	5-10	190	Baudette, Minn.	Lake of the Woods	Dallas (WSHL)
8	Jared Bromberg	Fy.	D	6-1	195	Rochester, Minn.	John Marshall	La Crosse (NA3HL)
9	Jake McCann	Jr.	F	5-9	170	Shoreview, Minn.	Roseville	Minot (NAHL)
10	Colton Schmidt	Fy.	F	5-10	185	Eden Prairie, Minn.	Eden Prairie	Brookings (NAHL)
11	Jake Bushey	Jr.	D	6-1	185	Dulut <mark>h, Min</mark> n.	Duluth Marshall	Fairbanks (NAHL)
12	Kegan Couture	Fy.	F	5-10	190	Pequ <mark>ot Lake</mark> s, Minn.	Pequot Lakes	Bozeman (NA3HL)
13	Will Holtan	S0.	D	6-3	235	Ro <mark>chester, Min</mark> n.	Rochester Mayo	Wisconsin (NA3HL)
14	Tim Donohue	S0.	F	5-11	195	B <mark>loomington, M</mark> inn.	Bloomington Jefferson	Minot (NAHL)
15	Nick Green	Fy.	F	6-1	185	Minnetonka, Minn.	Minnetonka	Yellowstone (NA3HL)
17	Reid Brown	Fy.	F	6-1	185	Superior, Colo.	Shattuck-St. Mary's	La Crosse (NA3HL)
18	Colin Hernon	Jr.	F	5-11	190	Blooming <mark>ton, Minn.</mark>	Bloomington Jefferson	MN Magicians (NAHL)
19	Sam Majka ^C	Sr.	F	6-0	185	Wayzata, M <mark>inn.</mark>	Wayzata	Coquitlam (BCHL)
20	Nick Sheak	Jr.	F	5-11	170	Woodbury, M <mark>inn.</mark>	Woodbury	Woodbury HS
21	Garrett Elmore	Fy.	F	6-5	210	Brentwood, Tenn.	Brentwood	Brookings (NAHL)
22	Evan Erickson	S0.	F	5-9	175	Woodbury, Minn.	Woodbury	MN Iron Rangers (SIJHL)
24	Van Sullivan	So.	F	6-1	<mark>19</mark> 5	Brentwood, Tenn.	<mark>Rave</mark> nwood	Valley Jr Warriors (EJHL)
25	Russell Barone	Fy.	F	5 <mark>-9</mark>	180	Mohena, III.	Lincolnway East	Wisconsin (NA3HL)
26	Alex Koopmeiners	Sr.	F	<mark>5-10</mark>	185	St. Cloud, Minn.	St. Cloud Cathedral	Concordia (MIAC)
27	Alex Hallin	Fy.	D	5-8	175	Hovas, Sweden	National Sports Academy	Vermont (EHL)
29	Seth Ensor	S0.	F	5-11	205	Sugar Land, Texas	Monarch	Finlandia (NCHA)
30	lsaak Tjaden	Jr.	G	5-9	160	Northfield, Minn.	Northfield	Billings (AWHL)
35	Erik Johnson	Sr.	G	6-0	180	Sauk Rapids, Minn.	Sauk Rapids-Rice	Rochester (MNJHL)

HEAD COACH: Brett Petersen (17th Season) **ASSISTANT COACH:** Rory Dynan **C:** Denotes Captain

A: Denotes Assistant Captain



2016-17 GUSTAVUS MEN'S HOCKEY PRONUNCIATION GUIDE



FRONT ROW (L TO R) | Erik Johnson, Colin Hernon, Alex Koopmeiners, Ross Kovacs, Jared Docken, Sam Majka, Drew Aspinwall, Joe Lindberg, Joncarlo Westerlund, Isaak Tjaden

SECOND ROW (L TO R) Head Coach Brett Petersen, Chris Amsden, Tim Donohue, J.T. Walters, Van Sullivan, Jared Bromberg, Garrett Elmore, Will Holtan, Nick Greene, Manager Carter Lindley and Assistant Coach Rory Dynan

TOP ROW (L TO R) | Evan Erickson, Axel Hallin, Colton Schmidt, Nick Sheak, Jake Bushey, Reid Brown, Seth Ensor, Kegan Couture, Russell Barone, and Jake McCann

PRONUNCIATION GUIDE

- 8 Jared Bromberg (BROHM-berg)
- 12 Kegan Couture (KO-tour)
- 14 Tim Donohue (DON-ah-hue)
- 18 Colin Hernon (HER-nun)
- 19 Sam Majka (MAY-kuh)

- 20 Nick Sheak (sheek)
- 25 Russell Barone (BA-rohn)
- 26 Alex Koopmeiners (COUP-miners)
- 27 Axel Hallin (hay-LEEN)
- 30 Isaak Tjaden (CHAY-den)



2016-17 INDIVIDUAL GAME HIGHS



No. 1 Chris Amsden Fewest Goals: 1 (10/29 @ St. Olaf) Most Saves: 36 (11/4 vs UW-Stevens Point) Most Minutes: 65:00 (11/4 vs UW-Stevens Point) Winning-Streak: 0




No. 6

Ross Kovacs Goals: 0 Assists: 1 (11/19 vs Augsburg) Points: 1 (11/19 vs Augsburg) Plus/Minus: +2 (10/28 vs Saint John's) PIM: 0 Shots On Goal: 0



No. 3 Jared Docken Goals: 0 Assists: 0 Points: 0 Plus/Minus: 0 PIM: 2 (11/18 vs Augsburg) Shots On Goal: 3 (10/28 vs Saint John's)




No. 7 Joncarlo Westerlund Goals: 0 Assists: 0 Points: 0 Plus/Minus: 0 PIM: 0 Shots On Goal: 3 (2x) (11/19 vs Augsburg)



No. 4 Joe Lindberg Goals: 1 (11/4 vs UW-Stevens Point) Assists: 0 Points: 1 (11/4 vs UW-Stevens Point) Plus/Minus: -1 (10/28 vs St. Olaf) PIM: 0 Shots On Goal: 5 (11/18 vs Augsburg)



No. 8 Jared Bromberg Goals: 0 Assists: 0 Points: 0 Plus/Minus: 0 PIM: 0 Shots On Goal: 0



No. 5 Drew Aspinwall Goals: 1 Assists: 0 Points: 1 Plus/Minus: +2 (10/29 vs St. Olaf) PIM: 0 Shots On Goal: 6 (11/19 vs Augsburg)



No. 9 Jake McCann Goals: 0 Assists: 0 Points: 0 Plus/Minus: 0 PIM: 0 Shots On Goal: 3 (3x) (11/18 vs Augsburg)




2016-17 INDIVIDUAL GAME HIGHS



No. 10 Colton Schmidt Goals: 0 Assists: 1 (2x) (11/4 vs UW-Stevens Point) Points: 1 (2x) (11/4 vs UW-Stevens Point) Plus/Minus: +1 (10/29 vs St. Olaf) PIM: 1 (11/4 vs UW-Stevens Point) Shots On Goal: 5 (11/18 vs Augsburg)



No. 14 Tim Donohue Goals: 1 (11/12 vs St. Thomas) Assists: 0 Points: 1 (11/12 vs St. Thomas) Plus/Minus: +1 (10/29 @ Blaine) PIM: 2 (11/4 vs UW-Stevens Point) Shots On Goal: 3 (3x) (11/19 vs Augsburg)




Jake Bushey Goals: 1 (11/5 vs UW-Stout) Assists: 2 (2x) (11/4 vs UW-Stevens Point) Points: 1 (3x) (11/5 vs UW-Stout) Plus/Minus: +2 (10/29 vs St. Olaf) PIM: 2 (11/18 vs Augsburg) Shots On Goal: 3 (2x), (11/18 vs Augsburg)



No. 15 Nick Greene Goals: 1 (11/12 vs St. Thomas) Assists: 0 Points: 1 (11/12 vs St. Thomas) Plus/Minus: 0 PIM: 0 Shots On Goal: 1 (3x) (11/19 vs Augsburg)



No. 12 Kegan Couture Goals: 0 Assists: 0 Points: 0 Plus/Minus: 0 PIM: +1 (10/28 vs Saint John's) Shots On Goal: 2 (10/28 vs Saint John's)



No. 17 Reid Brown Goals: 0 Assists: 1 (10/28 vs Saint John's) Points: 0 Plus/Minus: +1 (11/11 vs St. Thomas) PIM: 2 (2x) (11/19 vs Augsburg) Shots On Goal: 4 (11/11 vs St. Thomas)



No. 13 Will Holtan Goals: 0 Assists: 0 Points: 0 Plus/Minus: +1 (11/11 vs St. Thomas) PIM: 2 (2x) (11/19 vs Augsburg) Shots On Goal: 2 (2x) (11/12 vs St. Thomas)




No. 18 Colin Hernon

Goals: 1 (10/29 @ Blaine) Assists: 1 (2x) (1/5 vs UW-Stout) Points: 2 (10/29 vs St. Olaf) Plus/Minus: +1 (11/5 vs UW-Stout) PIM: 2 (11/4 vs UW-Stevens Point) Shots On Goal: 5 (11/19 vs Augsburg)



2016-17 INDIVIDUAL GAME HIGHS



<u>No. 19</u> Sam Majka Goals: 1 (2x) (11/4 vs UW-Stevens Point) Assists: 1 (11/12 vs St. Thomas) Points: 1 (2x) (11/12 vs St. Thomas) Plus/Minus: +2 (10/29 vs St. Olaf) PIM: 2 (2x) (11/19 vs Augsburg) Shots On Goal: 5 (3x) (11/19 vs Augsburg)



No. 23 J.T. Walters Goals: 0 Assists: 0 Points: 0 Plus/Minus: 0 PIM: 2 (2x) (11/11 vs St. Thomas) Shots On Goal: 1 (2x) (11/11 vs St. Thomas)



No. 20 Nick Sheak Goals: 0 Assists: 1 (11/12 vs St. Thomas) Points: 1 (11/12 vs St. Thomas) Plus/Minus: 0 PIM: 0 Shots On Goal: 4 (10/28 vs Saint John's)



No. 24 Van Sullivan Goals: 1 (10/29 @ Blaine) Assists: 1 (2x) (11/4 vs UW-Stevens Point) Points: 1 (2x) (11/4 vs UW-Stevens Point) Plus/Minus: +1 (10/29 vs St. Olaf) PIM: 0 Shots On Goal: 7 (10/29 vs St. Olaf)



No. 21 Garrett Elmore Goals: 0 Assists: 1 (10/28 vs Saint John's) Points: 0 Plus/Minus: +1 (10/28 vs Saint John's) PIM: 0 Shots On Goal: 2 (10/28 vs Saint John's)



No. 25 Russell Barone Goals: 1 (10/29 vs St. Olaf) Assists: 0 Points: 1 (10/29 vs St. Olaf) Plus/Minus: +1 (10/29 vs St. Olaf) PIM: 2 (11/5 vs UW-Stout) Shots On Goal: 3 (10/29 vs St. Olaf)



 No. 22

 Evan Erickson

 Goals: 1 (4x) (11/19 vs Augsburg)

 Assists: 1 (2x) (11/4 vs UW-Stevens Point)

 Points: 2 (2x) (11/4 vs UW-Stevens Point)

 Plus/Minus: +1 (10/29 vs St. Olaf)

 PIM: 2 (11/19 vs Augsburg)

 Shots On Goal: 4 (2x) (11/19 vs Augsburg)



No. 26 Alex Koopmeiners Goals: 0 Assists: 0 Points: 0 Plus/Minus: 0 PIM: 2 (11/5 vs UW-Stout) Shots On Goal: 3 (11/11 vs St. Thomas)



2016-17 INDIVIDUAL GAME HIGHS




No. 27 Axel Hallin Goals: 0 Assists: 0 Points: 0 Plus/Minus: 0 PIM: 0 Shots On Goal: 0



No. 30 Isaak Tjaden Fewest Goals: 0 Most Saves: 0 Most Minutes: 0 Winning-Streak: 0



No. 29 Seth Ensor Goals: 0 Assists: 1 (11/12 vs St. Thomas) Points: 1 (11/12 vs St. Thomas) Plus/Minus: 0 PIM: 0 Shots On Goal: 0



No. 35 Erik Johnson Fewest Goals: 1 (10/29 vs St. Olaf) Most Saves: 36 (11/12 vs St. Thomas) Most Minutes: 60:00 (2x) (11/12 vs St. Thomas) Winning-Streak: 0



GUSTAVUS ADOLPHUS MEN'S HOCKEY - GAME NOTES



2016-17 COMBINED STATISTICS

The Automated ScoreBook Gustavus Adolphus Combined Team Statistics (as of Dec 01, 2016) All games

Date	Opponent		Score	Att.	Re	cord:	Overall		Hom	e		Away	1	leutra	
Oct 28	vs Saint John's Univ.	L	2-5	232	AL	L GAMES	1-6-1		0-2-	1		0-3-0		1-1-0	
Oct 29	vs St. Olaf	W	4-1	208	CC	NFERENCE	0-4-0		0-2-	0		0-2-0		0-0-0	
Nov 04	#1 UW-STEVENS POINT	Tot	3-3	597		N-CONFERENCE	1-2-1		0-0-			0-1-0		1-1-0	
Nov 05	at UW-Stout	L	1-2	289	110		121		00			010			
* Nov 11	ST. THOMAS	L	1-3	503	ш	Discor					- h	- h0/			- h
* Nov 12	at St. Thomas	L	2-5	192	##	Player	gp	g	a	pts	sh		pen-min		sh
* 11/18/16	at #10 Augsburg College	L	0-3	312	11	Jake Bushey	9	1	6	7	17	.059	1-2	0	0
* Nov 19	#10 AUGSBURG COLLEGE				22	Evan Erickson	9	4	2	6	23	.174	2-4	1	0
* Nov 19	#10 AUGSBURG COLLEGE	L	1-2	512	18	Colin Hernon	9	2	2	4	20	.100	1-2	0	0
					19	Sam Majka	9	2	1	3	24	.083	2-4	1	0
TEAM STATI		GACM		OPP	24	Van Sullivan	9	1	2	3	14	.071	1-2	0	0
SHOT STATIS		44.000		04.057	17	Reid Brown	7	0	2	2	10	.000	2-4	0	0
Goals-Shot a	attempts	14-238		24-257	27	Axel Hallin	3	0 0	2	2	1	.000	0-0	Ő	Õ
Shot pct.		.059		.093	10	Colton Schmidt	9	0	2	2	11	.000	1-2	0	0
Goals/Game		1.8		3.0				-						-	-
Shots/Game		29.8		32.1	5	Drew Aspinwall	5	1	0	1	14	.071	1-2	1	0
POWER PLAY		4.07		5.00	25	Russell Barone	7	1	0	1	7	.143	1-2	0	0
Goals-Power		4-27 .148		5-22 .227	14	Tim Donohue	9	1	0	1	16	.062	2-4	1	0
Conversion F		. 140 55			15	Nick Greene	6	1	0	1	3	.333	0-0	0	0
Shot Attempt Shot Percent		55 .073		45 .111	21	Garrett Elmore	1	0	1	1	2	.000	0-0	0	0
GOAL BREAK		.075		.111	29	Seth Ensor	2	0	1	1	0	.000	0-0	0	0
Power Play	NDOWN	4		5	6	Ross Kovacs	7	Õ	1	1	Õ	.000	1-2	Õ	Õ
Short-hande	d	4		0	20	Nick Sheak	3	0	1	1	5	.000	1-2	0	0
Empty net	u	0		1			3	0	0	0	0	.000	0-0	0	0
Penalty		0		0	8	Jared Bromberg		-			-			-	-
Unassisted		0		2	12	Kegan Couture	4	0	0	0	5	.000	1-2	0	0
Overtime		0		0	3	Jared Docken	8	0	0	0	11	.000	2-4	0	0
Shootout		0		0	13	Will Holtan	9	0	0	0	8	.000	2-4	0	0
Delayed Pen	alty	0		0	26	Alex Koopmeiners	8	0	0	0	7	.000	1-2	0	0
PENALTIES	laity	0		0	4	Joe Lindberg	6	0	0	0	15	.000	0-0	0	0
Number		26		30	9	Jake McCann	9	0	0	0	13	.000	2-4	0	0
Minutes		52		60	23	J.T. Walters	4	0	Õ	Õ	2	.000	2-4	Ő	0
Penalties/Ga	ame	3.2		3.8	7	Joncarlo Westerlund	7	0	0	0	10	.000	0-0	0	0
Pen minutes		6.5		7.5		TEAM		0	0	0		.000	0-0	0	0
SHOOTOUTS		0-0		0-0	I IVI		4	-			0				
						Total	8	14	23	37	238	.059	26-52	4	0
						Opponents	8	24	40	64	257	.093	30-60	5	0
					##	Goalie	gp	min	ga	ga	aavg	saves	save%	w-l-t	
					35	Erik Johnson	4	237:05	11		2.78	116	.913	1-3-0	
					1	Chris Amsden	5	241:50	12		2.98	117	.907	0-3-1	
					тм	EMPTY NET	4	5:59	1		-	0	.000	0-0-0	
					. 101	Total	8	484:54	24	,	2.97	233	.907	1-6-1	
						Opponents	8	484:54	14		2.97 1.73	233	.907	6-1-1	
						Ohhomenits	U	404.04	14		1.75	224	.94	0-1-1	
					Att	endance Summary	GACM			C	Opponent				

Attendance Summary				GACM	Opponent
Total				1612	793
Dates/Avg Per Date				3/537	3/264
Neutral Site #/Avg				2/220	
Goals by Period	1st	2nd	3rd	Total	
Gustavus Adolphus	2	7	5	14	
Opponents	4	11	9	24	
Saves by Period	1st	2nd	3rd	Total	
Gustavus Adolphus	75	80	75	233	
Opponents	72	78	74	224	



2016-17 TEAM STATISTICS

The Automated ScoreBook Gustavus Adolphus Overall Team Statistics (as of Dec 01, 2016) All games

Overall: 1-6-1 Conf: 0-4-0 Home: 0-2-1 Away: 0-3-0 Neut: 1-1-0

TEAM STATISTICS	GACM	OPP
SHOT STATISTICS		
Goals-Shot attempts	14-238	24-257
Shot pct.	.059	.093
Goals/Game	1.8	3.0
Shots/Game	29.8	32.1
Assists	23	40
POWER PLAYS		
Goals-Power Plays	4-27	5-22
Conversion Percent	.148	.227
Shot Attempts	55	45
Shot Percent	.073	.111
GOAL BREAKDOWN		
Total Goals	14	24
Power Play	4	5
Short-handed	0	0
Empty net	0	1
Penalty	0	0
Unassisted	0	2
Overtime	0	0
Shootout	0	0
Delayed Penalty	0	0
PENALTIES		
Number	26	30
Minutes	52	60
Penalties/Game	3.2	3.8
Pen minutes/Game	6.5	7.5
Minor	24	30
Major	0	0
10-minute Misconduct	0	0
Game Misconduct	0	0
Gross Misconduct	0	0
Match	0	0
SHOOTOUTS (Made-Att) ATTENDANCE	0-0	0-0
Total	1612	793
Dates/Avg Per Date	3/537	3/264
Neutral Site #/Avg	2/220	
	<u>от Total</u>	
Gustavus Adolphus 2 7 5	0 14	
Opponents 4 11 9	0 24	

Saves by Period	1st	2nd	3rd	от	Total
Gustavus Adolphus	75	80	75	3	233
Opponents	72	78	74	0	224



2016-17 INDIVIDUAL STATISTICS

The Automated ScoreBook Gustavus Adolphus Overall Individual Statistics (as of Dec 01, 2016) All games

Overall: 1-6-1 Conf: 0-4-0 Home: 0-2-1 Away: 0-3-0 Neut: 1-1-0

				;	Shots				Р	enaltie	S		Goals								
##	Player	gp	g	а	pts	sh	sh%	+-	pen-min	min	maj	oth	рр	sh	fg	gw	gt	ot	ht	pn	ua
11	Jake Bushey	9	1	6	7	17	.059	+1	1-2	1	0	0	0	0	1	0	0	0	0	0	0
22	Evan Erickson	9	4	2	6	23	.174	-2	2-4	2	0	0	1	0	0	0	1	0	0	0	0
18	Colin Hernon	9	2	2	4	20	.100	0	1-2	1	0	0	0	0	1	0	0	0	0	0	0
19	Sam Majka	9	2	1	3	24	.083	-3	2-4	2	0	0	1	0	0	0	0	0	0	0	0
24	Van Sullivan	9	1	2	3	14	.071	-1	1-2	1	0	0	0	0	0	0	0	0	0	0	0
17	Reid Brown	7	0	2	2	10	.000	0	2-4	2	0	0	0	0	0	0	0	0	0	0	0
27	Axel Hallin	3	0	2	2	1	.000	-1	0-0	0	0	0	0	0	0	0	0	0	0	0	0
10	Colton Schmidt	9	0	2	2	11	.000	-1	1-2	1	0	0	0	0	0	0	0	0	0	0	0
5	Drew Aspinwall	5	1	0	1	14	.071	+1	1-2	1	0	0	1	0	0	0	0	0	0	0	0
25	Russell Barone	7	1	0	1	7	.143	0	1-2	0	0	0	0	0	0	1	0	0	0	0	0
14	Tim Donohue	9	1	0	1	16	.062	-5	2-4	2	0	0	1	0	0	0	0	0	0	0	0
15	Nick Greene	6	1	0	1	3	.333	0	0-0	0	0	0	0	0	0	0	0	0	0	0	0
21	Garrett Elmore	1	0	1	1	2	.000	+1	0-0	0	0	0	0	0	0	0	0	0	0	0	0
29	Seth Ensor	2	0	1	1	0	.000	-1	0-0	0	0	0	0	0	0	0	0	0	0	0	0
6	Ross Kovacs	7	0	1	1	0	.000	+2	1-2	1	0	0	0	0	0	0	0	0	0	0	0
20	Nick Sheak	3	0	1	1	5	.000	-1	1-2	1	0	0	0	0	0	0	0	0	0	0	0
8	Jared Bromberg	3	0	0	0	0	.000	-4	0-0	0	0	0	0	0	0	0	0	0	0	0	0
12	Kegan Couture	4	0	0	0	5	.000	-1	1-2	1	0	0	0	0	0	0	0	0	0	0	0
3	Jared Docken	8	0	0	0	11	.000	-5	2-4	2	0	0	0	0	0	0	0	0	0	0	0
13	Will Holtan	9	0	0	0	8	.000	-6	2-4	2	0	0	0	0	0	0	0	0	0	0	0
26	Alex Koopmeiners	8	0	0	0	7	.000	-5	1-2	0	0	0	0	0	0	0	0	0	0	0	0
4	Joe Lindberg	6	0	0	0	15	.000	-5	0-0	0	0	0	0	0	0	0	0	0	0	0	0
9	Jake McCann	9	0	0	0	13	.000	-3	2-4	2	0	0	0	0	0	0	0	0	0	0	0
23	J.T. Walters	4	0	0	0	2	.000	-2	2-4	2	0	0	0	0	0	0	0	0	0	0	0
7	Joncarlo Westerlund	7	0	0	0	10	.000	-5	0-0	0	0	0	0	0	0	0	0	0	0	0	0
ТМ	TEAM	4	0	0	0	0	.000	0	0-0	0	0	0	0	0	0	0	0	0	0	0	0
	Total	8	14	23	37	238	.059	-46	26-52	24	0	0	4	0	2	1	1	0	0	0	0
	Opponents	8	24	40	64	257	.093	-	30-60	30	0	0	5	0	6	5	0	0	0	0	2

			Goal a	verage		Save	s		Record	b		Goals allowed					
##	Goalie	gp-gs	minutes	ga	avg	saves	pct	w	I	t	sho	рр	sh	en	pen	sog	
35	Erik Johnson	4-4	237:05	11	2.78	116	.913	1	3	0	0	0	0	0	0	0	
1	Chris Amsden	5-5	241:50	12	2.98	117	.907	0	3	1	0	5	0	0	0	0	
ТМ	EMPTY NET	4-0	5:59	1	-	0	.000	0	0	0	0	0	0	1	0	0	
	Total	8-0	484:54	24	2.97	233	.907	1	6	1	0	5	0	1	0	0	
	Opponents	8-0	484:54	14	1.73	224	.941	6	1	1	1	4	0	0	0	0	



2016-17 CATEGORY LEADERS

The Automated ScoreBook Gustavus Adolphus Category Leaders (as of Dec 01, 2016) All games

## Points	GP	G	Α	Pts	Sh
11 Jake Bushey	9	1	6	7	17
22 Evan Erickson	9	4	2	6	23
18 Colin Hernon	9	2	2	4	20
19 Sam Majka	9	2	1	3	24
24 Van Sullivan	9	1	2	3	14
17 Reid Brown	7	0	2	2	10
27 Axel Hallin	3	0	2	2 2	1
10 Colton Schmidt	9	0	2		11
5 Drew Aspinwall	5	1	0	1	14
25 Russell Barone	7	1	0	1	7
## Goals	GP	G	Α	Pts	Sh
22 Evan Erickson	9	4	2	6	23
18 Colin Hernon	9	2	2	4	20
19 Sam Majka	9	2	1	3	24
11 Jake Bushey	9	1	6	7	17
24 Van Sullivan	9	1	2	3	14
5 Drew Aspinwall	5	1	0	1	14
25 Russell Barone	7	1	0	1	7
14 Tim Donohue	9	1	0	1	16
15 Nick Greene	6	1	0	1	3
## Power-Play Goals	GP	PF	PG		
5 Drew Aspinwall	5		1		
22 Evan Erickson	9		1		
14 Tim Donohue	9		1		
19 Sam Majka	9		1		
## Short-Handed Goals	GP	SH	IG		
## Game-Winning Goals	GP	GW			
25 Russell Barone	<u> </u>	GW	1		
## Dive (Minus	CP		,		
## Plus/Minus 6 Ross Kovacs	<u>GP</u> 7	-+	<u>/-</u> -2		
11 Jake Bushey	9		-2		
5 Drew Aspinwall	5		-1 -1		
21 Garrett Elmore	1		-1		
	1	1	- 1		

## Assists	GP	G	Α	Pts	Sh	
11 Jake Bushey	9	1	6	7	17	
22 Evan Erickson	9	4	2	6	23	
18 Colin Hernon	9	2	2	4	20	
24 Van Sullivan	9	1	2	3	14	
17 Reid Brown	7	0	2	2	10	
27 Axel Hallin	3	0	2	2	1	
10 Colton Schmidt	9	0	2	2	11	
19 Sam Majka	9	2	1	3	24	
21 Garrett Elmore	1	0	1	1	2	
29 Seth Ensor	2	0	1	1	0	
## Shots	GP	G	Α	Pts	Sh	Sh%
19 Sam Majka	9	2	1	3	24	.083
22 Evan Erickson	9	4	2	6	23	.174
18 Colin Hernon	9	2	2	4	20	.100
11 Jake Bushey	9	1	6	7	17	.059
14 Tim Donohue	9	1	Õ	1	16	.062
4 Joe Lindberg	6	0	Ő	Ō	15	.000
24 Van Sullivan	9	1	2	3	14	.071
5 Drew Aspinwall	5	1	0	1	14	.071
9 Jake McCann	9	Ō	0	0	13	.000
10 Colton Schmidt	9	0	2	2	11	.000
	5	Ū	-	-		1000
## Shot Pct.	GP	G	Α	Pts	Sh	Sh%
15 Nick Greene	6	1	0	1	3	.333
22 Evan Erickson	9	4	2	6	23	.174
25 Russell Barone	7	1	0	1	7	.143
18 Colin Hernon	9	2	2	4	20	.100
19 Sam Majka	9	2	1	3	24	.083
24 Van Sullivan	9	1	2	3	14	.071
5 Drew Aspinwall	5	1	0	1	14	.071
14 Tim Donohue	9	1	0	1	16	.062
11 Jake Bushey	9	1	6	7	17	.059
17 Reid Brown	7	0	2	2	10	.000
## Penalties	GP	P	en	Min		
17 Reid Brown	7		2	4		
9 Jake McCann	9		2	4		
23 J.T. Walters	4		2	4		
3 Jared Docken	8		2	4		
13 Will Holtan	9		2	4		
14 Tim Donohue	9		2	4		
22 Evan Erickson	9		2	4		
19 Sam Majka	9		2	4		
6 Ross Kovacs	7		1	2		
24 Van Sullivan	9		1	2		
	5		-	-		
## Penalty Minutes	GP	Pe	en	Min		
23 J.T. Walters	4		2 2	4		
9 Jake McCann	9		2	4		
19 Sam Majka	9		2	4		
17 Reid Brown	7		2	4		
22 Evan Erickson	9		2 2	4		
14 Tim Donohue	9		2	4		
13 Will Holtan	9		2 2	4		
3 Jared Docken	8		2	4		
10 Colton Schmidt	9		1	2 2		
18 Colin Hernon	9		1	2		

GUSTAVUS ADOLPHUS MEN'S HOCKEY - GAME NOTES





2016-17 GOALS-ASSISTS-POINTS

The Automated ScoreBook Gustavus Adolphus Game-by-Game Goals-Assists-Points (as of Dec 01, 2016) All games

				1	3	4	5	6	7	8	9	10	11	12
Opponent	Date	Score		AMSDEN,CHR	DOCKEN, JAR	LINDBERG, JO	ASPINWALL,	KOVACS,ROS	WESTERLUN	BROMBERG,J	MCCANN, JAK	SCHMIDT,CO	BUSHEY, JAK	COUTURE,KE
vs SJU	Oct 28	2-5	L	0 - 0 - 0	0 - 0 - 0	0 - 0 - 0	0 - 0 - 0	DNP	0 - 0 - 0	DNP	0 - 0 - 0	0 - 0 - 0	0 - 2 - 2	0 - 0 - 0
vs SOC	Oct 29	4-1	W	DNP	DNP	DNP	0 - 0 - 0	0 - 0 - 0	DNP	0 - 0 - 0	0 - 0 - 0	0 - 1 - 1	0 - 1 - 1	0 - 0 - 0
UWSP	Nov 04	3-3	t	0 - 0 - 0	0 - 0 - 0	DNP	1 - 0 - 1	DNP	0 - 0 - 0	DNP	0 - 0 - 0	0 - 1 - 1	0 - 2 - 2	0 - 0 - 0
at STOUT	Nov 05	1-2	L	DNP	0 - 0 - 0	0 - 0 - 0	DNP	0 - 0 - 0	0 - 0 - 0	0 - 0 - 0	0 - 0 - 0	0 - 0 - 0	1 - 0 - 1	DNP
UST-MEN	Nov 11	1-3	L	DNP	0 - 0 - 0	DNP	DNP	0 - 0 - 0	0 - 0 - 0	DNP	0 - 0 - 0	0 - 0 - 0	0 - 0 - 0	0 - 0 - 0
at UST-MEN	Nov 12	2-5	L	DNP	0 - 0 - 0	0 - 0 - 0	DNP	0 - 0 - 0	DNP	0 - 0 - 0	0 - 0 - 0	0 - 0 - 0	0 - 1 - 1	DNP
at AUG	11/18/16	0-3	L	0 - 0 - 0	0 - 0 - 0	0 - 0 - 0	DNP	0 - 0 - 0	0 - 0 - 0	DNP	0 - 0 - 0	0 - 0 - 0	0 - 0 - 0	DNP
AUG	Nov 19	1-2	L	0 - 0 - 0	0 - 0 - 0	0 - 0 - 0	0 - 0 - 0	0 - 1 - 1	0 - 0 - 0	DNP	0 - 0 - 0	0 - 0 - 0	0 - 0 - 0	DNP

			13	14	15	17	18	19	20	21	22	23	24
Opponent	Date	Score	HOLTAN,WIL	DONOHUE,TI	GREENE,NIC	BROWN, REID	HERNON,COL	MAJKA,SAM	SHEAK,NICK	ELMORE,GAR	ERICKSON,E	WALTERS, JT	SULLIVAN, VA
vs SJU	Oct 28	2-5 L	0 - 0 - 0	0 - 0 - 0	DNP	DNP	1-0-1	0 - 0 - 0	0 - 0 - 0	0 - 1 - 1	1 - 0 - 1	0 - 0 - 0	0 - 1 - 1
vs SOC	Oct 29	4-1 W	0 - 0 - 0	0 - 0 - 0	0 - 0 - 0	0 - 1 - 1	1 - 1 - 2	1 - 0 - 1	DNP	DNP	0 - 1 - 1	DNP	1 - 0 - 1
UWSP	Nov 04	3-3 t	0 - 0 - 0	0 - 0 - 0	DNP	0 - 0 - 0	0 - 0 - 0	1 - 0 - 1	0 - 0 - 0	DNP	1 - 1 - 2	0 - 0 - 0	0 - 1 - 1
at STOUT	Nov 05	1-2 L	0 - 0 - 0	0 - 0 - 0	0 - 0 - 0	DNP	0 - 1 - 1	0 - 0 - 0	DNP	DNP	0 - 0 - 0	DNP	0 - 0 - 0
UST-MEN	Nov 11	1-3 L	0 - 0 - 0	0 - 0 - 0	DNP	0 - 1 - 1	0 - 0 - 0	0 - 0 - 0	DNP	DNP	1 - 0 - 1	0 - 0 - 0	0 - 0 - 0
at UST-MEN	Nov 12	2-5 L	0 - 0 - 0	1 - 0 - 1	1 - 0 - 1	0 - 0 - 0	0 - 0 - 0	0 - 1 - 1	0 - 1 - 1	DNP	0 - 0 - 0	DNP	0 - 0 - 0
at AUG	11/18/16	0-3 L	0 - 0 - 0	0 - 0 - 0	0 - 0 - 0	0 - 0 - 0	0 - 0 - 0	0 - 0 - 0	DNP	DNP	0 - 0 - 0	0 - 0 - 0	0 - 0 - 0
AUG	Nov 19	1-2 L	0 - 0 - 0	0 - 0 - 0	0 - 0 - 0	0 - 0 - 0	0 - 0 - 0	0 - 0 - 0	DNP	DNP	1 - 0 - 1	DNP	0 - 0 - 0

				25	26	27	29	35
Opponent	Date	Score		BARONE, RUS	KOOPMEINER	HALLIN, AXEL	ENSOR,SETH	JOHNSON, ER
vs SJU	Oct 28	2-5	L	0 - 0 - 0	DNP	DNP	DNP	DNP
vs SOC	Oct 29	4-1	W	1 - 0 - 1	0 - 0 - 0	0 - 2 - 2	DNP	0 - 0 - 0
UWSP	Nov 04	3-3	t	DNP	0 - 0 - 0	0 - 0 - 0	DNP	DNP
at STOUT	Nov 05	1-2	L	0 - 0 - 0	0 - 0 - 0	DNP	0 - 0 - 0	0 - 0 - 0
UST-MEN	Nov 11	1-3	L	0 - 0 - 0	0 - 0 - 0	0 - 0 - 0	DNP	0 - 0 - 0
at UST-MEN	Nov 12	2-5	L	DNP	0 - 0 - 0	DNP	0 - 1 - 1	0 - 0 - 0
at AUG	11/18/16	0-3	L	0 - 0 - 0	0 - 0 - 0	DNP	DNP	DNP
AUG	Nov 19	1-2	L	0 - 0 - 0	0 - 0 - 0	DNP	DNP	DNP