GUSTAVUS ADOLPHUS COLLEGE 2016-17 MEN'S HOCKEY GAME NOTES 75TH SEASON





2016-17 GUSTAVUS SCHEDULE

DATE OPPONENT	TIME/RESULT
10/28 Saint John's (MIAC Showcase)	L 2-5
10/29 St.O laf (MIAC Showcase)	W 4-1
11/4 UW-STEVENS POINT	T 3-3
11/5 UW-Stout	L 1-2
11/11 UNIVERSITY OF ST. THOMAS*	L 1-3
11/12 University of St. Thomas*	L 2-5
11/18 Augsburg College*	7 p.m.
11/19 AUGSBURG COLLEGE*	5:05 p.m.
12/1 Saint John's University*	7 p.m.
12/3 SAINT JOHN'S UNIVERSITY*	7:05 p.m.
12/9 COLLEGE OF ST. SCHOLASTICA	7:05 p.m.
12/10 UW-EAU CLAIRE (Parents Weekend)	7:05 p.m.
1/7 UW-STOUT	7:05 p.m.
1/13 UW-Superior	7 p.m.
1/14 UW-River Falls	7 p.m.
1/20 ST. OLAF COLLEGE*	7:05 p.m.
1/21 St. Olaf College*	7:30 p.m.
1/27 Concordia College*	7 p.m.
1/28 Concordia College*	2 p.m.
2/3 SAINT MARY'S UNIVERSITY*	7 p.m.
2/4 Saint Mary's University*	7:05 p.m.
2/10 Bethel University*	7 p.m.
2/11 BETHEL UNIVERSITY*	7:05 p.m.
2/17 Hamline University*	7:05 p.m.
2/18 HAMLINE UNIVERSITY* (Senior Night)	7 p.m.

HOME GAMES in BOLD FACE CAPS; all times Central * MIAC game

GUSTAVUS QUICK FACTS Dotor Minnosota

LUCALIUII.	St. Peter, Phillipsold
Address:	800 West College Ave.
	St. Peter, MN 56082
Founded:	1862
Enrollment:	2,400
Nickname:	Golden Gusties
School Colors:	Black and Gold
Home Arena:	Don Roberts Ice Rink
Conference:	Minnesota Intercollegiate Athletic
NCAA Affiliation:	NCAA Division III
President:	Rebecca M. Bergman
Athletic Director:	Tom Brown
Assistant Athletic Director	: Jared Phillips
Athletic Trainer:	Troy Banse
Equipment Manager:	Jed Friedrich
Sports Information Direct	or: CJ Siewert
Sports Information Gradu	ate Assistant: Trent Jackson

COLLEGE "Golden Gusties" 1-4-1 overall, 0-2-0 MIAC	COLLEGE "Auggies" 5-0-1 overall, 0-0-0 MIAC
GAME 7	ST. PAUL, MINN.
GAME INFORMATION	KARAN LIN
DATE: Friday, November 18 TIME: 7:00 p.m. SITE: Minneapolis, Minn. ARENA: Augsburg Ice Arena LIVE STATS: https://portal.stretchint WATCH LIVE: https://portal.stretchint	
GUSTAVUS ADOLPHUS COLLEGE	

"Golden Gusties" 1-4-1 overall, 0-2-0 MIAC

GUSTAVUS ADOI PHUS

"Auggies"

AUGSBURG

5-0-1 overall, 0-0-0 MIAC

ST. PETER, MINN

GAME 8

GAME INFORMATION

DATE: Saturday, November 19 TIME: 5:05 p.m. SITE: St. Peter, Minn. **ARENA:** Don Roberts Ice Rink LIVE STATS: https://gustavus.edu/athletics/hky/LIVE/xlive.htm WATCH LIVE: https://portal.stretchinternet.com/gac/

SETTING THE SCENE

The Gustavus Adolphus men's hockey team enters its second Minnesota Intercollegiate Athletic Conference series this week as it takes on the Augsburg College Auggies in an away-home series. The Gusties enter this weekend's series with a 1-4-1 overall record after facing University of St. Thomas last weekend. Last Friday, the Gusties fell to St. Thomas 3-1. Then on Saturday, the Gusties skated to a 5-2 loss giving St. Thomas the sweep. The Auggies enter with an 5-0-1 overall record after winning both games on the road last weekend. Augsburg defeated UW-Stout 4-1 last Friday and then won 1-0 against UW-River Falls last Saturday.



YOUTUBE

voutube.com/gustavusathletics





FLICKR flickr.com/photos/gogusties

MEN'S HOCKEY MEDIA CONTACT Sports Information Director: CJ Siewert Email: siewert@gustavus.edu • Cell: 507-779-4135 • Office: 507-933-7647

14-TIME MIAC CHAMPIONS



STATISTICAL COMPARISON

Augsburg

3.67 (3rd)

1.79 (1st)

.8% (7th)

).0% (1st)

102 (3rd)

Gustavus		ŀ
2.17 (9th)	Goals For	3
3.12 (7th)	Goals Against	
4/20-20.0% (4th)	Power Play	6/32-18
4/17-76.5% (8th)	Penalty Kill	3/30-90
36 (9th)	Penalty Minutes	

- 2016-17 overall per game averages with MIAC ranks

THE SERIES

VS. AUGSBURG COLLEGE All-Time 73-48-6 Last Meeting 11-2 (11/14/15) Current Streak W-1 Head Coach Brett Petersen 213-175-46 Record at Gustavus 26-9-2 Head Coach Chris Brown 122-122-21 vs. Gustavus 5-17-1 Last 10 meetings: 8-2 Date Location 11/21/15 Minneapolis, Minn. W 4-3 (0T) W 4-3 (0T)				
Last Meeting		L 1-2 (11/14/15)		
	avus			
	burg			
Last 10 meeting	gs:	8-2		

CAREER SCORING VS. AUGSBURG

Player	Games	Goals	Assists	Points 1
Sam Majka	7	2	1	3
Colin Hernon Jake Bushey	2	5	0	5
Jake McCann	3	0	1	1
Jared Docken	ž	1	Ó	1
Goaltending	Record	Min.	GA	Saves
Chris Amsden	1-1-0	121:57	6	65
Frik Johnson	0-1-0	57:51	4	27

GAME NOTES

GUSTAVUS EMBARKS ON 75TH SEASON OF MEN'S HOCKEY

One of the most storied programs in collegiate men's hockey, Gustavus Adolphus College embarked on its 75th season with an all-time record of 863-641-81 and a mark of 573-436-50 in the Minnesota Intercollegiate Athletic Conference, including 14 league championships. The Gusties have earned a place in the NCAA Division III Tournament six times, which includes a runner-up finish in 2009.

Gustavus first recognized a men's hockey team in 1937 when then Director of Physical Education George Myrum became interested in the sport and raised the funds to sponsor a team. The Gusties fell to Carleton in their first ever intercollegiate game in 1936 and it would take until 1939, the first year Gustavus played on natural ice in the on-campus fieldhouse, for Gustavus to record the first victory in the program's history.

Gustavus went without a hockey team for a few years during World War II and was unable to attract enough players in 1951 and 1963, resulting in lost seasons. But in 1964, Athletics Director Lloyd Hollingsworth asked Don Roberts to restart the program and he accepted even though he had never played or coached hockey prior to taking over the reins of the fledgling Gustavus program. In Roberts' first season at the helm of the hockey program, the Golden Gusties skated to a record of 1-14 before quickly becoming a dominant force in the Minnesota Intercollegiate Athletic Conference (MIAC), securing 12 of the next 13 league titles. Roberts' teams also had success on the national stage, where they finished in the top four at the National Association of Intercollegiate Athletics (NAIA) championships for 10 consecutive years (1968-77). Gustavus finished second at the NAIA championships three times—1972, 1975, and 1977.

After Gustavus joined the NCAA in 1980, Roberts' Gusties would go on to play in the NCAA national tournament seven times, including an appearance in the Frozen Four in 1982 (where they finished third). Roberts coached the Golden Gusties to an overall record of 532-290-25 in 33 seasons (1964-97) and his teams claimed 13 league titles. His 532 wins currently rank 20th all-time across all divisions of college hockey and sixth in Division III.

Under the tutelage of 19 head coaches, the Gusties are nearing the program's 900th win with a winning percentage of .571. Gustavus boasts 46 All-Americans in its 75-season history, including one AHCA Player of the Year in David Martinson (2010).

GUSTAVUS COACHING STAFF

Brett Petersen enters his 17th season as the head coach of the Gustavus Adolphus men's hockey team for the 2016-17 season.

In his 16-year tenure behind the Gustavus bench, Petersen has compiled a 212-171-45 overall record. His 212 wins at Gustavus rank second behind legendary coach Don Roberts. He has been named MIAC Coach of the Year twice, once in 2001-02 after helping the Gusties make the jump from ninth place the year before to a second place finish in the conference, and again in 2009-10 after leading the Gusties to their first MIAC title since 1993. While at Gustavus, Petersen has worked with 18 All-Conference players, three MIAC Player of the Year recipients, eight AHCA All-Americans and one National Player of the Year (David Martinson, 2010).

Petersen, a Roseville, Minn. native, received his Bachelor of Science degree in business administration from the University of Denver in 1992 and his Master of Science degree in athletic administration in 2000 from St. Cloud State.

Former men's hockey player Rory Dynan is in his second season as the assistant men's hockey coach at Gustavus. A 2010 graduate of Gustavus, Dynan is a former forward for the Gusties and a native of Maple Plaine, Minn. During his three seasons wearing the three-crowned sweater, Dynan played in 72 games, recording 24 goals and 23 assists for 47 points. Dynan was a member of the 2008-09 team that made it all the way to



GUSTAVUS HOCKEY FACTS

2015-16 Record:	6-14-5
2015-16 MIAC Record/Finish:	5-8-3/Eighth
All-Time Record:	863-641-81
All-Time MIAC Record:	573-436-50
MIAC Championships :	14
All-MIAC Honorees Returning/Lost:	0/0

GUSTAVUS'S 2016-17 RECORD WHEN ...

At home	0-1-1
On the road	0-1-1
Neutral Site	1-1-0
GAC scores 4 or more goals	1-0-0
GAC scores 3 goals	0-0-1
GAC scores 2 or fewer goals	0-3-0
GAC scores first	1-1-0
Opponent scores first	0-3-1
GAC leads after 1st period	0-0-0
Opponent leads after 1st period	0-2-0
Tied after 1st period	1-2-1
GAC leads after 2nd period	1-0-1
Opponent leads after 2nd period	0-2-0
Tied after 2nd period	0-2-0
Games decided by one goal	0-1-0
Games decided by two goals	0-1-0
Games decided by three goals	1-2-0
Games decided by four or more	0-0-0
GAC scores on the power play	0-2-1
GAC scoreless on the power play	1-2-0
GAC scores two or more PP goals	0-0-1
GAC outshoots opponent	1-1-0
GAC outshot by opponent	0-3-1
Shots equal	0-0-0
Friday	0-2-1
Saturday	1-2-0
Sunday	0-0-0
In October	1-4-1
In November	0-0-0
In December	0-0-0
In January	0-0-0
In February	0-0-0
Following a win	0-0-0
Following a loss	1-1-0
Following a tie	0-1-0

GAME NOTES

the NCAA Division III championship game. During that remarkable season, Dynan was third on the team with 24 points (eight goals, 16 assists).

LAST SEASON AT A GLANCE

The Gustavus men's hockey team had a down year last season as it posted a 6-14-5 overall record and 5-8-3 mark in the MIAC. The five wins in the MIAC matched the 2014-15 campaign. For the second straight season, the Gusties missed the playoffs after posting a string of 13 consecutive MIAC Playoff appearances as well as a streak of seven straight winning seasons.

Although no Gustie made the MIAC All-Conference Team, Chris Amsden (So., St. Peter, Minn.) was named to the All-Rookie Team. Amsden completed his rookie campaign wearing the three-crowned sweater with 13 games played and 12 starts. He posted a 2.62 goals against average, .911 save percentage, and a 2-8-2 overall record – both his goals against average and save percentage ranked fourth in the MIAC. The local St. Peter product allowed 35 goals and made 358 saves after logging 801:36 between the pipes.

MINNESOTA GROWN

Gustavus' 2016-17 roster includes 28 players, 20 of which hail from the State of Hockey. Seven come from out of state - Russell Barone (Fy., Mohena, III.), Reid Brown (Fy., Superior, Colo.), Garrett Elmore (Fy., Brentwood, Tenn.), Seth Ensor (Fy., Sugar Land, Texas), Ross Kovacs (Sr., Dickinson, N.D.), Van Sullivan (So., Brentwood, Tenn.), and J.T. Walters (Jr., Escondido, Calif.), while one, first-year Axel Hallin, comes from Hovas, Sweden.

PRIOR EXPERIENCE

Twenty-six of the 28 players on this season's roster previously played junior hockey before beginning their collegiate careers. Joe Lindberg (Jr. Excelsior, Minn.) and Nick Sheak (Jr., Woodbury, Minn.) are the only two Gusties to come straight out of high school with no junior hockey experience.

Junior Hockey League - number of Gusties North American Hockey League (NAHL) - 8 North American Tier III Hockey League (NA3HL) - 7 Eastern Junior Hockey League (EJHL) - 2 Western States Hockey League (WSHL) - 2 Minnesota Junior Hockey League (MNJHL) - 1 Superior International Junior Hockey League (SIJHL) - 1 British Columbia Hockey League (BCHL) - 1 Central Canada Hockey League (CCHL) - 1 American West Hockey League (AWHL) - 1 Northern Ontario Junior Hockey League (NOJHL) - 1

CAPTAIN'S LOG

The 2016-17 Gustavus men's hockey team is led by senior captains Sam Majka (Wayzata, Minn.), Drew Aspinwall (Maple Grove, Minn.) and Jared Docken (Northfield, Minn.). Majka wears the "C" on his Gustie sweater, while Aspinwall and Docken wear the "A." In the 75-year history of Gustavus men's hockey, Majka is the 89th student-athlete to earn the right of wearing a "C" on his Gustavus sweater, as he is now doing for the second straight season.

SENIOR LEADERSHIP

The Gusties have gone from just two seniors last season to eight this year. Sam Majka, Jared Docken, Joncarlo Westerlund, Alex Koopmeiners, Ross Kovacs, Drew Aspinwall, Joe Lindberg, and Erik Johnson are in their final season wearing the Black and Gold.

THE LONG AND WINDING ROAD

To go along with the team's standard 16 Minnesota Intercollegiate Athletic Conference contests, this season's long and winding schedule features non-conference games against teams belonging to the MIAC, WIAC and NCHA. In addition to non-league games against conference foes Saint John's and St. Olaf to begin the season at the MIAC Showcase, Gustavus faces UW-Stevens Point (Nov. 4), UW-Stout (Nov. 5, Jan. 7), UW-Eau



2016-17 MIAC STANDINGS

<u>SCHOOL</u>	POINTS	MIAC	OVERALL
Hamline	6	2-0-0	4-0-2
Saint Mary's	6	2-0-0	3-1-2
St. Thomas	6	2-0-0	3-2-1
Concordia	3	1-1-0	3-3-0
Saint John's	3	1-1-0	3-2-1
Augsburg	0	0-0-0	5-0-1
Bethel	0	0-0-0	1-3-0
Gustauvs	0	0-2-0	1-4-1
St. Olaf	0	0-2-0	1-5-0

2015-16 MIAC AWARDS

Player-of-the-Year

Charlie Adams, Hamline (Sr., Forward, Mahtomedi, Minn.)

Coach-of-the-Year

Chris Brown, Augsburg (10th season)

2016-17 MIAC PRESEASON POLL

Rank	Institution	Total
1	Augsburg (5)	61
2	St. Thomas (2)	57
3	Saint John's (2)	49
4	Saint Mary's	40
5	Concordia	37
6	Gustavus	27
7	Hamline	25
8	St. Olaf	20
9	Bethel	8

USCHO.COM DIII POLL (NOV. 14)

No.	Team	Record	Points	Last Poll
1	Wisconsin-Stevens Point (19)	5-0-1	298	1
2	St. Norbert (1)	5-1-0	268	3
3	Adrian	5-1-0	232	6
4	Massachusetts-Boston	3-1-0	223	2
4	Oswego	5- 0-0	223	7
6	Hobart	4- 1-1	181	4
7	Utica	6-0-0	177	9
8	Plattsburgh	2-1-0	156	5
9	Geneseo	3-1-1	145	8
10	Augsburg	5- 0-1	125	11
11	Trinity	0-0-0	105	10
12	Norwich	4-0-1	80	14
13	Williams	0-0-0	60	12
14	Babson	3-1-1	56	15
15	Wisconsin-Eau Claire	3-1-2	50	13

GAME NOTES

Claire (Dec. 10), UW-Superior (Jan. 13) and UW-River Falls (Jan. 14) of the WIAC, and St. Scholastica (Dec. 9) of the NCHA. The Gusties play 11 of its games at home at Don Roberts Ice Rink.

LAST TIME THEY MET - GUSTIES VS. AUGGIES

The Gustavus Adolphus men's hockey team last faced Augsburg College last November. The Gusties split the home-away series with the Auggies to make their all-time series record 73-48-6. Gustavus suffered a 3-1 loss to Augsburg the first game of the series and escaped with a thrilling 4-3 overtime victory in Minneapolis in the second game of the series.

In the first game of the series, not much offense was generated in the first period from either team with a combined nine shots – seven from Augsburg and a season-low two from Gustavus. But it didn't take long for the Auggies to light the lamp in the second period as Trevor Stewart scored just 30 second in. Augsburg then took a 2-0 lead at the 9:01 mark on a short-handed goal by Lucas Hendrickson. The Auggies fired 17 shots in the second period, compared to eight by the Gusties, and skated into the second intermission with a 2-0 lead.

Midway through the third period, Augsburg increased its lead to 3-0 on a goal from Will Peterson. The Gusties would not go without a fight, though, and ended the shutout with just 36 seconds remaining in the game. Colin Hernon netted his first goal of the season. The Auggies came away with a 3-1 victory. The Black and Gold put on the pressure in the third period, outshooting the Auggies 15-6.

The second game of the series was decided in overtime resulting in a 4-3 victory for the Gusties. Gustavus got the scoring going six minutes into the game as Colin Hernon found the back of the net. It didn't take much longer for Hernon to light the lamp again as he scored his second goal of the game and third of the season at the 9:37 mark. Gusties skated into the first intermission with a 2-0 advantage.

With Augsburg on the power play eight minutes into the third period, Tim Donohue scored an unassisted short-handed goal to give the Gusties a comfortable 3-0 advantage with 11:26 to play. The Auggies took the Gusties out of that comfort zone, though, with a short-handed goal of their own at the 14:21 mark, which sparked momentum for the home squad. With just over two minutes left on the clock, Augsburg made it a one-goal game and got the adrenaline going even more. The Auggies then pulled their goalie in the final minute of regulation and it paid off as they scored the equalizer with just nine seconds remaining in the game. Augsburg put on heavy offensive pressure in the third period with 19 shots. In the overtime period, assistant captain Jared Docken netted his first career game-winner just 1:57 in.

SCOUTING THE AUGGIES

Augsburg averages 3.67 goals per game, ranking third in the MIAC, with help from the team's top scorers Trevor Stewart and Nate Flynn. In the six times out, Stewart has accumulated four goals (3rd/MIAC) and three assists for a total of seven points. Flynn is also ranked third in the MIAC with four goals followed by two assists for a total of si points. Rory Vessel has been a playmaker for Augsburg as he is ranked second in the MIAC with six assists.

Augsburg has spent 102 minutes in the box this season and has held their own with the highest penalty kill percentage in the MIAC at 90%. The Auggies have capitalized on power play opportunities scoring six goals, giving them a 18.8 power play percentage.

The net has been home to both Nick Schmit and Jordyn Kaufer as they have shared their time between the pipes this season. Schmit has logged 184:24 in goal with a 1.30 goals against average (1st/MIAC), .953 save percentage (2nd/MIAC), and a 3-0 record, which is the highest in the MIAC. Kaufer has logged 185:00 in goal with a 2.27 goals against average (5th/MIAC), .910 save percentage, and a 2-0-1 record.

Read more: http://www.uscho.com/rankings/d-iii-mens-poll

HEAD COACH BRETT PETERSEN

17th Season 213-174-45 at Gustavus Office: 507-933-7615 Email: bpeters4@gustavus.edu

Brett Petersen enters his 17th season as the head coach of the Gustavus Adolphus men's hockey team for the 2016-17 season.



In his 16-year tenure behind the Gustavus bench, Petersen has compiled a 212-171-45 overall record. His 212 wins at Gustavus rank second behind legendary coach Don Roberts. He has been named MIAC Coach of the Year twice, once in 2001-02 after helping the Gusties make the jump from ninth place the year before to a second place finish in the conference, and again in 2009-10 after leading the Gusties to their first MIAC title since 1993. While at Gustavus, Petersen has worked with 18 All-Conference players, three MIAC Player of the Year recipients, eight AHCA All-Americans and one National Player of the Year (David Martinson, 2010).

Petersen, a Roseville, Minnesota native, started his coaching career with the St. Paul Vulcans of the United States Hockey League (USHL) from 1992-1994. He was named assistant coach at St. Cloud State University of the Western Collegiate Hockey Association (WCHA) in the spring of 1994. During his six years at St. Cloud State, he coordinated the recruiting process for head coach Craig Dahl, while also being closely involved with practice planning, player development and bench coaching.

In the classroom, Petersen received his Bachelor of Science degree in business administration from the University of Denver in 1992 and his Master of Science degree in athletic administration in 2000 from St. Cloud State. He was a four-year letter winner in hockey while at Denver and was named to the WCHA All-Academic team for three years. Petersen served as the team's assistant captain during his junior and senior seasons.

Petersen had the opportunity to represent USA Hockey on several difference occasions during his playing career including the U.S. Olympic Festival in Oklahoma City in 1990 and the World University Games in Sapporo, Japan in 1991. He was drafted by the Calgary Flames of the National Hockey League (NHL), but did not play professional hockey.

Along with his coaching duties at Gustavus, Petersen's responsibilities include managing Lund Arena, the College's multi-purpose facility that houses the ice sheet from October through March for team practices and games. The facility is then used for physical education classes, concerts and conventions the rest of the year. Brett lives in St. Peter with his wife, Linda, and their daughters, Katherine and Natalie.

THE PETERSEN FILE					
Hometown	Coaching	Year	Overall	MIAC	Finish
Roseville, Minnesota	• 1992-94 - Assistant Coach, St. Paul Vulcans	2000-01	6-16-3	3-11-2	9th
	(USHL)	2001-02	14-9-4	9-4-4	2nd
Education	• 1994-00 - Assistant Coach, St. Cloud State	2002-03	14-12-1	8-7-1	4th
	(WCHA)	2003-04	12-11-3	9-5-2	3rd
Bachelor's Degree: Business	(WCNA)	2004-05	10-14-1	7-8-1	T-5th
Administration (Denver `92)		2005-06	14-11-1	9-7-0	5th
Master's Degree: Sport Administration	Coaching Awards	2006-07	11-13-2	9-6-1	5th
(St. Cloud State `00)	• MIAC Coach of the Year - 2002, 2010	2007-08	13-12-1	10-6-0	4th
	· · · · · · · · · · · · · · · · · · ·	2008-09	19-11-0	10-6-0	T-2nd
Family		2009-10	20-7-2	12-2-2	1st
Family	NCAA Appearances	2010-11	15-10-2	8-6-2	T-4th
 Wife, Linda; daughters Katherine and 	• 2009, 2010, 2012	2011-12	17-7-5	8-5-3	2nd
Natalie.		2012-13	17-8-3	9-5-2	4th
	MIAC Titles	2013-14	16-7-4	12-3-1	2nd
	• 2010	2014-15	8-9-8	5-5-6	7th
	• 2010	2015-16	6-13-4	5-7-2	8th
		<u>2016-17</u>	1-4-1	0-2-0	
		TOTALS	213-175-46	134-93-29	1 Title

GUSTAVUS ADOLPHUS MEN'S HOCKEY - GAME NOTES - NOV. 18-19



GAME 2016-17 GUSTAVUS TEAM SUPERLATIVES

Largest Margin of Victory: 3, 4-1 win against St. Olaf (Oct. 29)

Largest Margin of Defeat: 3 (2x), most recently 2-5 loss against St. Thomas (Nov. 12)

Most Goals, Game: 4, 4-1 win against St. Olaf (Oct. 29)

Most Goals, 1st Period: 1, 3-3 tie against UW-Stevens Point (Nov. 4)

Most Goals, 2nd Period: 3, 4-1 win against St. Olaf (Oct. 29)

Most Goals, 3rd Period: 1 (4x), most recently 2-5 loss against St. Thomas (Nov. 12)

Most Goals Allowed, 1st Period: 1 (4x), most recently 2-5 loss against St. Thomas (Nov. 12)

Most Goals Allowed, 2nd Period: 3, 2-5 loss against St. Thomas (Nov. 12)

Most Goals Allowed, 3rd Period: 3, 2-5 loss against Saint John's (Oct. 28)

Most Shots, Game: 43, 2-5 loss against Saint John's (Oct. 28)

Most Shots, 1st Period: 11, 2-5 loss against Saint John's (Oct. 28)

Most Shots, 2nd Period: 17, 3-3 tie against UW-Stevens Point (Nov. 4)

Most Shots, 3rd Period: 19, 2-5 loss against Saint John's (Oct. 28)

Most Shots, OT: 0, 3-3 tie against UW-Stevens Point (Nov. 4)

Most Shots Allowed, Game: 41, 2-5 loss against St. Thomas (Nov. 12)

Most Shots Allowed, 1st Period: 14, 1-2 loss against UW-Stout (Nov. 5)

Most Shots Allowed, 2nd Period: 17, most recent 3-3 tie against UW-Stevens Point (Nov. 4)

Most Shots Allowed, 3rd Period: 15, 1-2 loss against UW-Stout (Nov. 5)

Most Shots Allowed, OT: 3, 3-3 tie against UW-Stevens Point (Nov. 4)

Fewest Shots, Game: 16, 5-1 loss at UW-Stevens Point (Nov. 6)

Fewest Shots, Regulation Period: 2, 1-3 loss against St. Thomas (Nov. 11)

Fewest Shots, 1st Period: 2, 1-3 loss against St. Thomas (Nov. 11)

Fewest Shots, 2nd Period: 5, 3-3 tie against UW-Stevens Point (Nov. 4)

Fewest Shots, 3rd Period: 5, 1-2 loss against UW-Stout (Nov. 5)

Fewest Shots, OT: 0, 3-3 tie against UW-Stevens Point (Nov. 4)

Fewest Shots Allowed, Game: 24, 4-1 win against St. Olaf (Oct. 29)

Fewest Shots Allowed, 1st Period: 8, 4-1 win against St. Olaf (Oct. 29)

Fewest Shots Allowed, 2nd Period: 4, 1-2 loss against UW-Stout (Nov. 5)

Fewest Shots Allowed, 3rd Period: 9, 2-5 loss against Saint John's (Oct. 28)

Fewest Shots Allowed, OT: 3, 3-3 tie against UW-Stevens Point (Nov. 4)

Most PIM, Game: 10, 2-5 loss against Saint John's (Oct. 28)

Most Opponent PIM, Game: 14, 3-3 tie against UW-Stevens Point (Nov. 4)

Most Combined PIM: 22, 3-3 tie against UW-Stevens Point (Nov. 4)

Fewest PIM, Game: 2, 4-1 win against St. Olaf (Oct. 29)

Fewest Opponent PIM, Game: 4 (3x), most recently 2-5 loss against St. Thomas (Nov. 12)

Fewest Combined PIM, Game: 6, 4-1 win against St. Olaf (Oct. 29)

Most PPG, Game: 2, 3-3 tie against UW-Stevens Point (Nov. 4)

Best PP, Game: 1-2, 2-5 loss against St. Thomas (Nov. 12)

Most PP Opportunities, Game: 7, 3-3 tie against UW-Stevens Point (Nov. 4)

Best PK: 0-5, 3-3 tie against UW-Stevens Point (Nov. 4)

Most Opponent PPG, Game: 3, 2-5 loss against Saint John's (Oct. 28)

Most Opponent PP Opportunities, Game: 4, 2-5 loss against Saint John's (Oct. 28)

Best Opponent PK: 0-3, 1-2 loss against UW-Stout (Nov. 5)



2016-17 GUSTAVUS MEN'S HOCKEY ROSTER


<u>NO.</u>	<u>NAME</u>	<u>YR</u>	<u>P0S</u>	<u>HGT</u>	<u>WGT</u>	HOMETOWN	HIGH SCHOOL	LAST TEAM
1	Chris Amsden	So.	G	6-4	190	St. Peter, Minn.	St. Peter	North Iowa (NA3HL)
3	Jared Docken ^A	Sr.	D	5-10	180	Northfield, Minn.	Northfield	Brookings (NAHL)
4	Joe Lindberg	Sr.	D	6-1	190	Excelsior, Minn.	Minnetonka	Minnetonka HS
5	Drew Aspinwall ^A	JSr	D	6-1	195	Maple Grove, Minn.	Maple Grove	Fresno (NAHL)
6	Ross Kovacs	Sr.	D	6-3	215	Dickinson, N.D.	Dickinson	Hawksbury (CCHL)
7	Joncarlo Westerlund	Sr.	F	5-10	190	Baudette, Minn.	Lake of the Woods	Dallas (WSHL)
8	Jared Bromberg	Fy.	D	6-1	195	Rochester, Minn.	John Marshall	La Crosse (NA3HL)
9	Jake McCann	Jr.	F	5-9	170	Shoreview, Minn.	Roseville	Minot (NAHL)
10	Colton Schmidt	Fy.	F	5-10	185	Eden Prairie, Minn.	Eden Prairie	Brookings (NAHL)
11	Jake Bushey	Jr.	D	6-1	185	Dulut <mark>h, Min</mark> n.	Duluth Marshall	Fairbanks (NAHL)
12	Kegan Couture	Fy.	F	5-10	190	Peq <mark>uot Lake</mark> s, Minn.	Pequot Lakes	Bozeman (NA3HL)
13	Will Holtan	So.	D	6-3	235	Ro <mark>chester, Min</mark> n.	Rochester Mayo	Wisconsin (NA3HL)
14	Tim Donohue	So.	F	5-11	195	B <mark>loomington, M</mark> inn.	Bloomington Jefferson	Minot (NAHL)
15	Nick Green	Fy.	F	6-1	185	Minnetonka, Minn.	Minnetonka	Yellowstone (NA3HL)
17	Reid Brown	Fy.	F	6-1	185	Superior, Colo.	Shattuck-St. Mary's	La Crosse (NA3HL)
18	Colin Hernon	Jr.	F	5-11	190	Blooming <mark>ton, Minn.</mark>	Bloomington Jefferson	MN Magicians (NAHL)
19	Sam Majka ^C	Sr.	F	6-0	185	Wayzata, M <mark>inn.</mark>	Wayzata	Coquitlam (BCHL)
20	Nick Sheak	Jr.	F	5-11	170	Woodbury, M <mark>inn.</mark>	Woodbury	Woodbury HS
21	Garrett Elmore	Fy.	F	6-5	210	Brentwood, Tenn.	Brentwood	Brookings (NAHL)
22	Evan Erickson	S0.	F	5-9	175	Woodbury, Minn.	Woodbury	MN Iron Rangers (SIJHL)
24	Van Sullivan	S0.	F	6-1	<mark>19</mark> 5	Brentwood, Tenn.	Ravenwood	Valley Jr Warriors (EJHL)
25	Russell Barone	Fy.	F	5 <mark>-9</mark>	180	Mohena, III.	Lincolnway East	Wisconsin (NA3HL)
26	Alex Koopmeiners	Sr.	F	<mark>5-10</mark>	185	St. Cloud, Minn.	St. Cloud Cathedral	Concordia (MIAC)
27	Alex Hallin	Fy.	D	5-8	175	Hovas, Sweden	National Sports Academy	Vermont (EHL)
29	Seth Ensor	S0.	F	5-11	205	Sugar Land, Texas	Monarch	Finlandia (NCHA)
30	Isaak Tjaden	Jr.	G	5-9	160	Northfield, Minn.	Northfield	Billings (AWHL)
35	Erik Johnson	Sr.	G	6-0	180	Sauk Rapids, Minn.	Sauk Rapids-Rice	Rochester (MNJHL)

HEAD COACH: Brett Petersen (17th Season) ASSISTANT COACH: Rory Dynan C: Denotes Captain

A: Denotes Assistant Captain



2016-17 GUSTAVUS MEN'S HOCKEY PRONUNCIATION GUIDE



FRONT ROW (L TO R) | Erik Johnson, Colin Hernon, Alex Koopmeiners, Ross Kovacs, Jared Docken, Sam Majka, Drew Aspinwall, Joe Lindberg, Joncarlo Westerlund, Isaak Tjaden

SECOND ROW (L TO R) Head Coach Brett Petersen, Chris Amsden, Tim Donohue, J.T. Walters, Van Sullivan, Jared Bromberg, Garrett Elmore, Will Holtan, Nick Greene, Manager Carter Lindley and Assistant Coach Rory Dynan

TOP ROW (L TO R) | Evan Erickson, Axel Hallin, Colton Schmidt, Nick Sheak, Jake Bushey, Reid Brown, Seth Ensor, Kegan Couture, Russell Barone, and Jake McCann

PRONUNCIATION GUIDE

- 8 Jared Bromberg (BROHM-berg)
- 12 Kegan Couture (KO-tour)
- 14 Tim Donohue (DON-ah-hue)
- 18 Colin Hernon (HER-nun)
- 19 Sam Majka (MAY-kuh)

- 20 Nick Sheak (sheek)
- 25 Russell Barone (BA-rohn)
- 26 Alex Koopmeiners (COUP-miners)
- 27 Axel Hallin (hay-LEEN)
- 30 Isaak Tjaden (CHAY-den)



2016-17 INDIVIDUAL GAME HIGHS




No. 1 Chris Amsden Fewest Goals: 1 (10/29 @ St. Olaf) Most Saves: 33 (11/4 vs UW-Stevens Point) Most Minutes: 65:00 (11/4 vs UW-Stevens Point) Winning-Streak: 0



No. 6 Ross Kovacs Goals: 0 Assists: 0 Points: 0 Plus/Minus: +2 (10/28 vs Saint John's) PIM: 0 Shots On Goal: 0



No. 3 Jared Docken Goals: 0 Assists: 0 Points: 0 Plus/Minus: 0 PIM: 0 Shots On Goal: 3 (10/28 vs Saint John's)



No. 7 Joncarlo Westerlund Goals: 0 Assists: 0 Points: 0 Plus/Minus: 0 PIM: 0 Shots On Goal: 3 (11/4 vs UW-Stevens Point)




No. 4 Joe Lindberg Goals: 1 (11/4 vs UW-Stevens Point) Assists: 0 Points: 1 (11/4 vs UW-Stevens Point) Plus/Minus: -1 (10/28 vs St. Olaf) PIM: 0 Shots On Goal: 4 (10/28 vs Saint John's)



No. 8 Jared Bromberg Goals: 0 Assists: 0 Points: 0 Plus/Minus: 0 PIM: 0 Shots On Goal: 0

No. 9



<u>No. 5</u> Drew Aspinwall Goals: 1 Assists: 0 Points: 1 Plus/Minus: +2 (10/29 vs St. Olaf) PIM: 0 Shots On Goal: 3 (10/28 vs Saint John's)



Jake McCann Goals: 0 Assists: 0 Points: 0 Plus/Minus: 0 PIM: 0 Shots On Goal: 3 (2x) (most recently 11/12 vs St. Thomas)




2016-17 INDIVIDUAL GAME HIGHS



No. 10 Colton Schmidt Goals: 0 Assists: 1 (2x) (11/4 vs UW-Stevens Point) Points: 1 (2x) (11/4 vs UW-Stevens Point) Plus/Minus: +1 (10/29 vs St. Olaf) PIM: 1 (11/4 vs UW-Stevens Point) Shots On Goal: 2 (11/5 vs UW-Stout)



No. 14 Tim Donohue Goals: 1 (11/12 vs St. Thomas) Assists: 0 Points: 1 (11/12 vs St. Thomas) Plus/Minus: +1 (10/29 @ Blaine) PIM: 2 (11/4 vs UW-Stevens Point) Shots On Goal: 3 (2x) (11/12 vs St. Thomas)




Jake Bushey Goals: 1 (11/5 vs UW-Stout) Assists: 2 (2x) (11/4 vs UW-Stevens Point) Points: 1 (3x) (11/5 vs UW-Stout) Plus/Minus: +2 (10/29 vs St. Olaf) PIM: 0 Shots On Goal: 3 (10/28 vs Saint John's)



No. 15 Nick Greene Goals: 1 (11/12 vs St. Thomas) Assists: 0 Points: 1 (11/12 vs St. Thomas) Plus/Minus: 0 PIM: 0 Shots On Goal: 1 (2x) (11/12 vs St. Thomas)



No. 12 Kegan Couture Goals: 0 Assists: 0 Points: 0 Plus/Minus: 0 PIM: +1 (10/28 vs Saint John's) Shots On Goal: 2 (10/28 vs Saint John's)



No. 17 Reid Brown Goals: 0 Assists: 1 (10/28 vs Saint John's) Points: 0 Plus/Minus: +1 (11/11 vs St. Thomas) PIM: 0 Shots On Goal: 4 (11/11 vs St. Thomas)



No. 13 Will Holtan Goals: 0 Assists: 0 Points: 0 Plus/Minus: +1 (11/11 vs St. Thomas) PIM: 0 Shots On Goal: 2 (2x) (11/12 vs St. Thomas)




Colin Hernon Goals: 1 (10/29 @ Blaine) Assists: 1 (2x) (1/5 vs UW-Stout) Points: 2 (10/29 vs St. Olaf) Plus/Minus: +1 (11/5 vs UW-Stout) PIM: 2 (11/4 vs UW-Stevens Point) Shots On Goal: 4 (2x) (11/5 vs UW-Stout)

No. 18



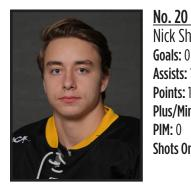
2016-17 INDIVIDUAL GAME HIGHS



No. 19 Sam Majka Goals: 1 (2x) (11/4 vs UW-Stevens Point) Assists: 1 (11/12 vs St. Thomas) Points: 1 (2x) (11/12 vs St. Thomas) Plus/Minus: +2 (10/29 vs St. Olaf) PIM: 2 (10/28 vs Saint John's) Shots On Goal: 5 (2x) (11/12 vs St. Thomas)



No. 23 J.T. Walters Goals: 0 Assists: 0 Points: 0 Plus/Minus: 0 PIM: 2 (2x) (11/11 vs St. Thomas) Shots On Goal: 1 (2x) (11/11 vs St. Thomas)



Nick Sheak Goals: 0 Assists: 1 (11/12 vs St. Thomas) Points: 1 (11/12 vs St. Thomas) Plus/Minus: 0 PIM: 0 Shots On Goal: 4 (10/28 vs Saint John's)



No. 24 Van Sullivan Goals: 1 (10/29 @ Blaine) Assists: 1 (2x) (11/4 vs UW-Stevens Point) Points: 1 (2x) (11/4 vs UW-Stevens Point) Plus/Minus: +1 (10/29 vs St. Olaf) PIM: 0 Shots On Goal: 7 (10/29 vs St. Olaf)



No. 21 Garrett Elmore Goals: 0 Assists: 1 (10/28 vs Saint John's) Points: 0 Plus/Minus: +1 (10/28 vs Saint John's) PIM: 0 Shots On Goal: 2 (10/28 vs Saint John's)



No. 25 Russell Barone Goals: 1 (10/29 vs St. Olaf) Assists: 0 Points: 1 (10/29 vs St. Olaf) Plus/Minus: +1 (10/29 vs St. Olaf) PIM: 2 (11/5 vs UW-Stout) Shots On Goal: 3 (10/29 vs St. Olaf)



No. 22 Evan Erickson Goals: 1 (3x) (11/11 vs St. Thomas) Assists: 1 (2x) (11/4 vs UW-Stevens Point) Points: 2 (2x) (11/4 vs UW-Stevens Point) Plus/Minus: +1 (10/29 vs St. Olaf) PIM: 0 Shots On Goal: 4 (10/29 vs St. Olaf)



No. 26 Alex Koopmeiners Goals: 0 Assists: 0 Points: 0 Plus/Minus: 0 PIM: 2 (11/5 vs UW-Stout) Shots On Goal: 3 (11/11 vs St. Thomas)



2016-17 INDIVIDUAL GAME HIGHS




No. 27 Axel Hallin Goals: 0 Assists: 0 Points: 0 Plus/Minus: 0 PIM: 0 Shots On Goal: 0



No. 30 Isaak Tjaden Fewest Goals: 0 Most Saves: 0 Most Minutes: 0 Winning-Streak: 0



No. 29 Seth Ensor Goals: 0 Assists: 1 (11/12 vs St. Thomas) Points: 1 (11/12 vs St. Thomas) Plus/Minus: 0 PIM: 0 Shots On Goal: 0



No. 35 Erik Johnson Fewest Goals: 1 (10/29 vs St. Olaf) Most Saves: 31 (11/12 vs St. Thomas) Most Minutes: 60:00 (2x) (11/12 vs St. Thomas) Winning-Streak: 0



GUSTAVUS ADOLPHUS MEN'S HOCKEY - GAME NOTES - NOV. 18-19



2016-17 COMBINED STATISTICS

The Automated ScoreBook Gustavus Adolphus Combined Team Statistics (as of Nov 17, 2016) All games

Date	Opponent		Score	Att.		cord:	Overa	-		Hom	-		Away	1	Veutra	
Oct 28	vs Saint John's Univ.	L	2-5	232		L GAMES	1-4-			0-1-1	-		0-2-0		1-1-0	_
Oct 29	vs St. Olaf	W	4-1	208	CC	NFERENCE	0-2-	0		0-1-0)		0-1-0		0-0-0	
Nov 04	#1 UW-STEVENS POINT	Tot	3-3	597	NC	N-CONFERENCE	1-2-	1		0-0-	1		0-1-0		1-1-0	
Nov 05	at UW-Stout	L	1-2	289												
Nov 11	ST. THOMAS	L	1-3 2-5	503 192	##	Player		gp	g	а	pts	sh	sh%	pen-min	pp	sh
Nov 12	at St. Thomas	L	2-5	192	11	Jake Bushey		6	1	6	7	14	.071	0-0	0	0
FEAM STAT		GACM		OPP	22	Evan Erickson		6	3	2	5	17	.176	1-2	1	0
SHOT STAT		0A0m		011	18	Colin Hernon		6	2	2	4	13	.154	1-2	0	C
Goals-Shot		13-173		19-193	19	Sam Majka		6	2	1	3	19	.105	1-2	1	0
Shot pct.		.075		.098		Van Sullivan		6	1				.083	1-2	0	0
Goals/Gam	e	2.2		3.2	24					2	3	12				
Shots/Game	e	28.8		32.2	17	Reid Brown		4	0	2	2	6	.000	0-0	0	0
OWER PLA	AYS				27	Axel Hallin		3	0	2	2	1	.000	0-0	0	(
Goals-Powe	er Plays	4-20		4-16	10	Colton Schmidt		6	0	2	2	4	.000	1-2	0	(
Conversion	Percent	.200		.250	5	Drew Aspinwall		3	1	0	1	8	.125	1-2	1	(
Shot Attemp	pts	42		31	25	Russell Barone		4	1	0	1	6	.167	1-2	0	(
Shot Percer		.095		.129	14	Tim Donohue		6	1	0	1	11	.091	2-4	1	(
OAL BREA					15	Nick Greene		3	1	0	1	2	.500	0-0	0	(
Power Play		4		4	21	Garrett Elmore		1	0	1	1	2	.000	0-0	Ő	(
Short-hand	ed	0		0	29	Seth Ensor		2	0	1	1	0	.000	0-0	0	(
Empty net		0		0					-							
Penalty		0		0	20	Nick Sheak		3	0	1	1	5	.000	1-2	0	(
Unassisted		0		2	8	Jared Bromberg		3	0	0	0	0	.000	0-0	0	(
Overtime		0		0	12	Kegan Couture		4	0	0	0	5	.000	1-2	0	(
Shootout		0		0	3	Jared Docken		5	0	0	0	9	.000	1-2	0	(
Delayed Pe	enalty	0		0	13	Will Holtan		6	0	0	0	7	.000	0-0	0	(
ENALTIES		10		00	26	Alex Koopmeiners		5	0	0	0	6	.000	1-2	0	(
Number		18		22 44	6	Ross Kovacs		4	0	0	0	0	.000	1-2	0	(
Minutes Penalties/G	'omo	36 3.0		3.7	4	Joe Lindberg		3	Õ	Õ	0	8	.000	0-0	Õ	(
Pen minute		5.0 6.0		7.3	9	Jake McCann		6	0	0	0	10	.000	2-4	0	(
	S (Made-Att)	0.0		0-0	-	J.T. Walters		3	0	0	-	2	.000	2-4	0	
	S (Made-All)	0-0		0-0	23				-		0					(
					7	Joncarlo Westerlund		4	0	0	0	6	.000	0-0	0	(
					IM	TEAM		2	0	0	0	0	.000	0-0	0	(
						Total		6	13	22	35	173	.075	18-36	4	(
						Opponents		6	19	31	50	193	.098	22-44	4	(
						Caslia				<i>c</i> -	_					
					##	Goalie	gp		min	ga		avg	saves	save%	w-l-t	
					35	Erik Johnson	4		37:05	11		2.78	116	.913	1-3-0	
					1	Chris Amsden	2	1	25:00	8		3.84	58	.879	0-1-1	
					TM	EMPTY NET	2		2:55	0		-	0	.000	0-0-0	
						Total	6		65:00	19		3.12	174	.902	1-4-1	-
						^ 1	0	•	05 00	40		244	400	005		

Opponents

Attendance Summary				GACM	Opponent
Total				1100	481
Dates/Avg Per Date				2/550	2/240
Neutral Site #/Avg				2/220	
Goals by Period	1st	2nd	3rd	Total	
Gustavus Adolphus	2	6	5	13	
Opponents	4	7	8	19	
Saves by Period	1st	2nd	3rd	Total	
Gustavus Adolphus	57	53	61	174	
Opponents	49	60	51	160	

6

365:00 13

2.14

160

.925 4-1-1



2016-17 TEAM STATISTICS

The Automated ScoreBook Gustavus Adolphus Overall Team Statistics (as of Nov 17, 2016) All games

Overall: 1-4-1 Conf: 0-2-0 Home: 0-1-1 Away: 0-2-0 Neut: 1-1-0

TEAM STATISTICS	GACM	OPP
SHOT STATISTICS		
Goals-Shot attempts	13-173	19-193
Shot pct.	.075	.098
Goals/Game	2.2	3.2
Shots/Game	28.8	32.2
Assists	22	31
POWER PLAYS		
Goals-Power Plays	4-20	4-16
Conversion Percent	.200	.250
Shot Attempts	42	31
Shot Percent	.095	.129
GOAL BREAKDOWN		
Total Goals	13	19
Power Play	4	4
Short-handed	0	0
Empty net	0	0
Penalty	0	0
Unassisted	0	2
Overtime	0	0
Shootout	0	0
Delayed Penalty	0	0
PENALTIES		
Number	18	22
Minutes	36	44
Penalties/Game	3.0	3.7
Pen minutes/Game	6.0	7.3
Minor	16	22
Major	0	0
10-minute Misconduct	0	0
Game Misconduct	0	0
Gross Misconduct	0	0
Match	0	0
SHOOTOUTS (Made-Att) ATTENDANCE	0-0	0-0
Total	1100	481
Dates/Avg Per Date	2/550	2/240
Neutral Site #/Avg	2/220	
Goals by Period1st2nd3rdTotalGustavus Adolphus26513		
Opponents 4 7 8 19		

Saves by Period	1st	2nd	3rd	Total
Gustavus Adolphus	57	53	61	174
Opponents	49	60	51	160



2016-17 INDIVIDUAL STATISTICS

The Automated ScoreBook Gustavus Adolphus Overall Individual Statistics (as of Nov 17, 2016) All games

Overall: 1-4-1 Conf: 0-2-0 Home: 0-1-1 Away: 0-2-0 Neut: 1-1-0

			Shots						Penalties					Goals								
##	Player	gp	g	а	pts	sh	sh%	+-	pen-min	min	maj	oth	рр	sh	fg	gw	gt	ot	ht	pn	ua	
11	Jake Bushey	6	1	6	7	14	.071	+1	0-0	0	0	0	0	0	1	0	0	0	0	0	0	
22	Evan Erickson	6	3	2	5	17	.176	-2	1-2	1	0	0	1	0	0	0	1	0	0	0	0	
18	Colin Hernon	6	2	2	4	13	.154	0	1-2	1	0	0	0	0	1	0	0	0	0	0	0	
19	Sam Majka	6	2	1	3	19	.105	0	1-2	1	0	0	1	0	0	0	0	0	0	0	0	
24	Van Sullivan	6	1	2	3	12	.083	0	1-2	1	0	0	0	0	0	0	0	0	0	0	0	
17	Reid Brown	4	0	2	2	6	.000	0	0-0	0	0	0	0	0	0	0	0	0	0	0	0	
27	Axel Hallin	3	0	2	2	1	.000	-1	0-0	0	0	0	0	0	0	0	0	0	0	0	0	
10	Colton Schmidt	6	0	2	2	4	.000	-1	1-2	1	0	0	0	0	0	0	0	0	0	0	0	
5	Drew Aspinwall	3	1	0	1	8	.125	+2	1-2	1	0	0	1	0	0	0	0	0	0	0	0	
25	Russell Barone	4	1	0	1	6	.167	0	1-2	0	0	0	0	0	0	1	0	0	0	0	0	
14	Tim Donohue	6	1	0	1	11	.091	-2	2-4	2	0	0	1	0	0	0	0	0	0	0	0	
15	Nick Greene	3	1	0	1	2	.500	0	0-0	0	0	0	0	0	0	0	0	0	0	0	0	
21	Garrett Elmore	1	0	1	1	2	.000	+1	0-0	0	0	0	0	0	0	0	0	0	0	0	0	
29	Seth Ensor	2	0	1	1	0	.000	-1	0-0	0	0	0	0	0	0	0	0	0	0	0	0	
20	Nick Sheak	3	0	1	1	5	.000	-1	1-2	1	0	0	0	0	0	0	0	0	0	0	0	
8	Jared Bromberg	3	0	0	0	0	.000	-4	0-0	0	0	0	0	0	0	0	0	0	0	0	0	
12	Kegan Couture	4	0	0	0	5	.000	-1	1-2	1	0	0	0	0	0	0	0	0	0	0	0	
3	Jared Docken	5	0	0	0	9	.000	-3	1-2	1	0	0	0	0	0	0	0	0	0	0	0	
13	Will Holtan	6	0	0	0	7	.000	-4	0-0	0	0	0	0	0	0	0	0	0	0	0	0	
26	Alex Koopmeiners	5	0	0	0	6	.000	-3	1-2	0	0	0	0	0	0	0	0	0	0	0	0	
6	Ross Kovacs	4	0	0	0	0	.000	+1	1-2	1	0	0	0	0	0	0	0	0	0	0	0	
4	Joe Lindberg	3	0	0	0	8	.000	-4	0-0	0	0	0	0	0	0	0	0	0	0	0	0	
9	Jake McCann	6	0	0	0	10	.000	-2	2-4	2	0	0	0	0	0	0	0	0	0	0	0	
23	J.T. Walters	3	0	0	0	2	.000	-1	2-4	2	0	0	0	0	0	0	0	0	0	0	0	
7	Joncarlo Westerlund	4	0	0	0	6	.000	-5	0-0	0	0	0	0	0	0	0	0	0	0	0	0	
ΤM	TEAM	2	0	0	0	0	.000	0	0-0	0	0	0	0	0	0	0	0	0	0	0	0	
	Total	6	13	22	35	173	.075	-30	18-36	16	0	0	4	0	2	1	1	0	0	0	0	
	Opponents	6	19	31	50	193	.098	-	22-44	22	0	0	4	0	4	3	0	0	0	0	2	

			Goal a	verage	Goal average			Record				Goals allowed					
##	Goalie	gp-gs	minutes	ga	avg	saves	pct	w	I	t	sho	рр	sh	en	pen	sog	
35	Erik Johnson	4-4	237:05	11	2.78	116	.913	1	3	0	0	0	0	0	0	0	
1	Chris Amsden	2-2	125:00	8	3.84	58	.879	0	1	1	0	4	0	0	0	0	
ТМ	EMPTY NET	2-0	2:55	0	-	0	.000	0	0	0	0	0	0	0	0	0	
	Total	6-0	365:00	19	3.12	174	.902	1	4	1	0	4	0	0	0	0	
	Opponents	6-0	365:00	13	2.14	160	.925	4	1	1	0	4	0	0	0	0	



2016-17 CATEGORY LEADERS

The Automated ScoreBook Gustavus Adolphus Category Leaders (as of Nov 17, 2016) All games

## Points	GP	G	Α	Pts	Sh
11 Jake Bushey	6	1	6	7	14
22 Evan Erickson	6	3	2	5	17
18 Colin Hernon	6	2 2	2	4	13
19 Sam Majka	6	2	1	3	19
24 Van Sullivan	6	1	2 2	3	12
17 Reid Brown	4	0	2	2	6
27 Axel Hallin	3	0	2	2 2	1
10 Colton Schmidt	6	0	2	2	4
5 Drew Aspinwall	3	1	0	1	8
25 Russell Barone	4	1	0	1	6
## Goals	GP	G	Α	Pts	Sh
22 Evan Erickson	6	3	2	5	17
18 Colin Hernon	6	2	2	4	13
19 Sam Majka	6	2	1	3	19
11 Jake Bushey	6	1	6	7	14
24 Van Sullivan	6	1	2	3	12
5 Drew Aspinwall	3	1	0	1	8
25 Russell Barone	4	1	Ō	1	6
14 Tim Donohue	6	1	0	1	11
15 Nick Greene	3	1	0	1	2
## Power-Play Goals	GP	PF	PG		
5 Drew Aspinwall	3		1		
22 Evan Erickson	6		1		
14 Tim Donohue	6		1		
19 Sam Majka	6		1		
## Short-Handed Goals	GP	SH	IG		
	01				
## Game-Winning Goals	GP	GW			
25 Russell Barone	4		1		
## Plus/Minus	GP	+	/-		
5 Drew Aspinwall	3	+	-2		
11 Jake Bushey	6	+	-1		
6 Ross Kovacs	4	+	-1		
21 Garrett Elmore	1	+	-1		

## Assists	GP	G	Α	Pts	Sh	
11 Jake Bushey	6	1	6	7	14	
22 Evan Erickson	6	3	2	5	17	
18 Colin Hernon	6	2	2 2	4	13	
24 Van Sullivan	6	1		3	12	
17 Reid Brown	4	0	2	2	6	
27 Axel Hallin	3	0	2	2	1	
10 Colton Schmidt	6	0	2	2	4	
19 Sam Majka	6	2	1	3	19	
21 Garrett Elmore	1	0	1	1	2	
29 Seth Ensor	2	0	1	1	0	
## Shots	GP	G	Α	Pts	Sh	Sh%
19 Sam Majka	6	2	1	3	19	.105
22 Evan Erickson	6	3	2	5 7	17	.176
11 Jake Bushey	6	1	6	7	14	.071
18 Colin Hernon	6	2	2	4	13	.154
24 Van Sullivan	6	1	2	3	12	.083
14 Tim Donohue	6	1	0	1	11	.091
9 Jake McCann	6	ō	Õ	ō	10	.000
3 Jared Docken	5	0	0	0	9	.000
5 Drew Aspinwall	3	1	Õ	1	8	.125
4 Joe Lindberg	3	Ō	Ő	Ō	8	.000
## Shot Pct.	GP	~	•	Dto	۲h	Ch 0/-
15 Nick Greene	3	<u>G</u> 1	A 0	Pts 1	<u>Sh</u> 2	<u>Sh%</u> .500
22 Evan Erickson	6	3	2	5	17	.176
25 Russell Barone	4	1	0	1	6	.167
18 Colin Hernon	6	2	2	4	13	.154
5 Drew Aspinwall	3	1	0	1	8	.125
19 Sam Majka	6	2	1	3	19	.105
14 Tim Donohue	6	1	0	1	11	.091
24 Van Sullivan	6	1	2	3	12	.091
11 Jake Bushey	6	1	6	7	14	.005
10 Colton Schmidt	6	0	2	2	4	.000
20 00101 0011114	Ū	Ū	-	_		
## Penalties	GP	P	en	Min		
9 Jake McCann	6		2	4		
23 J.T. Walters	3		2	4		
14 Tim Donohue	6		2	4		
10 Colton Schmidt	6		1	2		
26 Alex Koopmeiners	5		1	2		
20 Nick Sheak	3		1	2		
12 Kegan Couture	4		1	2 2 2		
22 Evan Erickson	6		1	2		
6 Ross Kovacs	4		1	2		
24 Van Sullivan	6		1	2		
## Popolty Minutos	GP	Б	en	Min		
## Penalty Minutes 23 J.T. Walters	<u> </u>		2	<u>4</u>		
9 Jake McCann	6		2	4		
14 Tim Donohue	6		2	4		
20 Nick Sheak	3		1	2		
12 Kegan Couture	4		1	2		
22 Evan Erickson	6		1	2		
6 Ross Kovacs	4		1	2		
24 Van Sullivan	6		1	2		
5 Drew Aspinwall	3		1	2		
			-	~		
19 Sam Majka	6		1	2 2		

GUSTAVUS ADOLPHUS MEN'S HOCKEY - GAME NOTES - NOV. 18-19





2016-17 GOALS-ASSISTS-POINTS

The Automated ScoreBook Gustavus Adolphus Game-by-Game Goals-Assists-Points (as of Nov 17, 2016) All games

			1	3	4	5	6	7	8	9	10	11	12
Opponent	Date	Score	AMSDEN,CHR	DOCKEN, JAR	LINDBERG, JO	ASPINWALL,	KOVACS,ROS	WESTERLUN	BROMBERG,J	MCCANN, JAK	SCHMIDT,CO	BUSHEY, JAK	COUTURE,KE
vs SJU	Oct 28	2-5 L	0 - 0 - 0	0 - 0 - 0	0 - 0 - 0	0 - 0 - 0	DNP	0 - 0 - 0	DNP	0 - 0 - 0	0 - 0 - 0	0 - 2 - 2	0 - 0 - 0
vs SOC	Oct 29	4-1 W	DNP	DNP	DNP	0 - 0 - 0	0 - 0 - 0	DNP	0 - 0 - 0	0 - 0 - 0	0 - 1 - 1	0 - 1 - 1	0 - 0 - 0
UWSP	Nov 04	3-3 t	0 - 0 - 0	0 - 0 - 0	DNP	1 - 0 - 1	DNP	0 - 0 - 0	DNP	0 - 0 - 0	0 - 1 - 1	0 - 2 - 2	0 - 0 - 0
at STOUT	Nov 05	1-2 L	DNP	0 - 0 - 0	0 - 0 - 0	DNP	0 - 0 - 0	0 - 0 - 0	0 - 0 - 0	0 - 0 - 0	0 - 0 - 0	1 - 0 - 1	DNP
UST-MEN	Nov 11	1-3 L	DNP	0 - 0 - 0	DNP	DNP	0 - 0 - 0	0 - 0 - 0	DNP	0 - 0 - 0	0 - 0 - 0	0 - 0 - 0	0 - 0 - 0
at UST-MEN	Nov 12	2-5 L	DNP	0 - 0 - 0	0 - 0 - 0	DNP	0 - 0 - 0	DNP	0 - 0 - 0	0 - 0 - 0	0 - 0 - 0	0 - 1 - 1	DNP

			13	14	15	17	18	19	20	21	22	23	24
Opponent	Date	Score	HOLTAN,WIL	DONOHUE,TI	GREENE,NIC	BROWN, REID	HERNON,COL	MAJKA,SAM	SHEAK,NICK	ELMORE,GAR	ERICKSON,E	WALTERS, JT	SULLIVAN,VA
vs SJU	Oct 28	2-5 L	0 - 0 - 0	0 - 0 - 0	DNP	DNP	1 - 0 - 1	0 - 0 - 0	0 - 0 - 0	0 - 1 - 1	1 - 0 - 1	0 - 0 - 0	0 - 1 - 1
vs SOC	Oct 29	4-1 W	0 - 0 - 0	0 - 0 - 0	0 - 0 - 0	0 - 1 - 1	1 - 1 - 2	1 - 0 - 1	DNP	DNP	0 - 1 - 1	DNP	1 - 0 - 1
UWSP	Nov 04	3-3 t	0 - 0 - 0	0 - 0 - 0	DNP	0 - 0 - 0	0 - 0 - 0	1 - 0 - 1	0 - 0 - 0	DNP	1 - 1 - 2	0 - 0 - 0	0 - 1 - 1
at STOUT	Nov 05	1-2 L	0 - 0 - 0	0 - 0 - 0	0 - 0 - 0	DNP	0 - 1 - 1	0 - 0 - 0	DNP	DNP	0 - 0 - 0	DNP	0 - 0 - 0
UST-MEN	Nov 11	1-3 L	0 - 0 - 0	0 - 0 - 0	DNP	0 - 1 - 1	0 - 0 - 0	0 - 0 - 0	DNP	DNP	1 - 0 - 1	0 - 0 - 0	0 - 0 - 0
at UST-MEN	Nov 12	2-5 L	0 - 0 - 0	1 - 0 - 1	1 - 0 - 1	0 - 0 - 0	0 - 0 - 0	0 - 1 - 1	0 - 1 - 1	DNP	0 - 0 - 0	DNP	0 - 0 - 0

			25	26	27	29	35
Opponent	Date	Score	BARONE, RUS	KOOPMEINER	HALLIN, AXEL	ENSOR,SETH	JOHNSON, ER
vs SJU	Oct 28	2-5 L	0 - 0 - 0	DNP	DNP	DNP	DNP
vs SOC	Oct 29	4-1 V	/ 1-0-1	0 - 0 - 0	0 - 2 - 2	DNP	0 - 0 - 0
UWSP	Nov 04	3-3 t	DNP	0 - 0 - 0	0 - 0 - 0	DNP	DNP
at STOUT	Nov 05	1-2 L	0 - 0 - 0	0 - 0 - 0	DNP	0 - 0 - 0	0 - 0 - 0
UST-MEN	Nov 11	1-3 L	0 - 0 - 0	0 - 0 - 0	0 - 0 - 0	DNP	0 - 0 - 0
at UST-MEN	Nov 12	2-5 L	DNP	0 - 0 - 0	DNP	0 - 1 - 1	0 - 0 - 0