# GUSTAVUS ADOLPHUS COLLEGE

2015-16 MEN'S HOCKEY GAME NOTES



### 2015–16 GUSTAVUS SCHEDULE

DATE	OPPONENT	TIME/RESULT
	Saint Mary's University (MIAC Showcase)	W 5-4
	Hamline University (MIAC Showcase)	T 3-3 (OT)
11/6	UW-Stevens Point	L1-5
11/7	UW-Stout	T 0-0 (0T)
11/13	University of St. Thomas*	L 2-3
11/14	UNIVERSITY OF ST. THOMAS*	L 1-2
11/20	AUGSBURG COLLEGE*	L1-3
11/21	Augsburg College*	W 4-3 (OT)
12/4	SAINT JOHN'S UNIVERSITY*	L 0-3
12/5	Saint John's University*	W 2-1 (OT)
12/11	College of St. Scholastica	L 1-4
1/8	UW-Eau Claire	L 1-9
	UW-STOUT	L3-5
	UW-SUPERIOR (Parents Weekend)	L 1-2
1/16	UW-RIVER FALLS (Parents Weekend)	L 0-3
1/22	•	T 3-3 (SL)
	ST. OLAF COLLEGE*	T 3-3 (SL)
	CONCORDIA COLLEGE*	W 6-3
	CONCORDIA COLLEGE*	L 0-3
2/5	SAINT MARY'S UNIVERSITY*	7:05 p.m.
2/6	Saint Mary's University*	7 p.m.
	BETHEL UNIVERSITY*	7:05 p.m.
2/13	·	7 p.m.
	HAMLINE UNIVERSITY* (Senior Night)	7:05 p.m.
2/20	Hamline University*	7 p.m.

HOME GAMES in BOLD FACE CAPS; all times Central

\* MIAC game

# **GUSTAVUS QUICK FACTS**

GODINITOS W		
Location:	St. Peter, Minnesota	
Address:	800 West College Ave.	
	St. Peter, MN 56082	
Founded:	1862	
Enrollment:	2,400	
Nickname:	Golden Gusties	
School Colors:	Black and Gold	
<b>Home Arena:</b> Don Roberts Ice R		
Conference:	Minnesota Intercollegiate Athletic	
NCAA Affiliation:	NCAA Division III	
<b>President:</b> Rebecca M. Berg		
Athletic Director:	Tom Brown	
Assistant Athletic Director	<b>r:</b> Jared Phillips	
Athletic Trainer:	Troy Banse	
Equipment Manager:	Jed Friedrich	
<b>Sports Information Direct</b>	cor: CJ Siewert	
<b>Sports Information Gradu</b>	nate Assistant: Nick Hoelmer	

# GUSTAVUS ADOLPHUS COLLEGE

"Golden Gusties" 4-11-4 overall, 3-5-2 MIAC

# SAINT MARY'S UNIVERSITY

"Cardinals" 8-11-2 overall, 5-6-1 MIAC

### **GAME 20**

ST. PETER, MINN

### **GAME INFORMATION**

DATE: Friday, February 5

TIME: 7:05 p.m.
SITE: St. Peter, Minn.

ARENA: Don Roberts Ice Rink

LIVE STATS: https://gustavus.edu/athletics/hky/LIVE/xlive.htm

WATCH LIVE: http://portal.stretchinternet.com/gac/

### GUSTAVUS ADOLPHUS COLLEGE

"Golden Gusties" 4-11-4 overall, 3-5-2 MIAC

# SAINT MARY'S UNIVERSITY

"Cardinals" 8-11-2 overall, 5-6-1 MIAC

### **GAME 21**

Winona, minn

### **GAME INFORMATION**

DATE: Saturday, February 6

**TIME:** 7 p.m.

SITE: Winona, Minn.

ARENA: Saint Mary's Ice Arena

**LIVE STATS:** http://portal.stretchinternet.com/smu/ **WATCH LIVE:** http://portal.stretchinternet.com/smu/

#### **SETTING THE SCENE**

The Gustavus Adolphus College men's hockey team returns to action this weekend with a home-away series against Saint Mary's University. The Gusties enter the series with a 4-11-4 overall record and 3-5-2 mark in the MIAC, while the Cardinals are 8-11-2 overall and 5-6-1 in the league. Gustavus is coming off a split against Concordia - a 6-3 win and 3-0 loss, both at Don Roberts Ice Rink - while Saint Mary's most recently got swept by Augsburg, 4-1 in Winona and 5-0 in Minneapolis.













#### **MEN'S HOCKEY MEDIA CONTACT**

**Sports Information Director:** CJ Siewert

Email: siewert@gustavus.edu • Cell: 507-779-4135 • Office: 507-933-7647



### STATISTICAL COMPARISON

Gustavus		Saint Mary's
2.06 (9th)	Goals For	3.95 (1st)
3.15 (5th)	Goals Against	3.86 (7th)
5/56-8.9% (8th)	Power Play	17/91-18.7% (6th)
15/62-75.8% (4th)	Penalty Kill	26/86-69.8% (9th)
145 (9th)	Penalty Minutes	318 (1st)

- 2015-16 overall per game averages with MIAC ranks

vs. Gustavus

### **THE SERIES**

**All-Time** 

VS.			

77-36-7

3-14-1

Last Meeting Current Streak	W 5-4 (10/30/15) W - 2
Head Coach Brett Petersen Overall Record at Gustavus	210-166-42
vs. Saint Mary's	22-7-3
Head Coach Bill Moore	
Docord at Caint Mary's	72 170 17

Last 11 Meetings 8-2-1				
<u>Date</u>	<u>Location</u>	<u>Result</u>		
Oct. 30, 2015	Blaine, Minn. (MIAC Showcase)	W 5-4		
Jan. 24, 2015	St. Peter, Minn.	W 2-1		
Jan. 23, 2015	Winona, Minn.	L 0-3		
Jan. 25, 2014	Winona, Minn.	W 5-1		
Jan. 24, 2014	St. Peter, Minn.	W 4-1		
Feb. 9, 2013	St. Peter, Minn.	W 5-2		
Feb. 8, 2013	Winona, Minn.	W 4-1		
Feb. 11, 2012	Winona, Minn.	W 4-1		
Feb. 10, 2012	St. Peter, Minn.	T 4-4		
Feb. 19, 2011	St. Peter, Minn.	W 5-4 OT		
Feb. 18, 2011	Winona, Minn.	L 3-4		

### **CAREER SCORING VS. SAINT MARY'S**

Player	Games	Goals	Assists	Points
Drew Aspinwall	5	1	3	4
Darren Lapic	7	1	2	3
Gavin Tufte	3	3	0	3
Sam Majka	5	0	3	3
Jake McCann	2	1	1	2
Joe Lindberg	1	0	2	2
Tim Donohue	3	2	0	2
Joncarlo Westerlund	3	1	0	1
Colin Hernon	3	0	1	1
Jake Bushey	3	0	1	1
Evan Erickson	1	0	1	1
Goaltending	Record	Min.	GA	Saves
Erik Johnson	2-0-1	185:00	10	94

#### **GAME NOTES**

#### **GUSTAVUS EMBARKS ON 74TH SEASON OF MEN'S HOCKEY**

The Gustavus men's hockey team is in its 74th season of existence. One of the storied programs in collegiate hockey, Gustavus has compiled an all-time record of 857-627-76 overall and 568-429-47 in the MIAC prior to the start of the 2015-16 season. The Gusties have won 14 MIAC Championships and earned a place in the NCAA Division III Tournament six times, which includes a runner-up finish in 2009.

Gustavus first recognized a men's hockey team in 1937 when then Director of Physical Education George Myrum became interested in the sport and raised the funds to sponsor a team. The Gusties fell to Carleton in their first ever intercollegiate game in 1936. It would take until 1939, the first year Gustavus played on natural ice in the on-campus fieldhouse, for Gustavus to record the first victory in the program's history.

#### **GUSTAVUS COACHING STAFF**

Head Coach Brett Petersen is in his 16th season at the helm of the Gustavus men's hockey program. Petersen has compiled a 210-166-42 overall record at Gustavus. His 210 wins at Gustavus ranks second behind legendary coach Don Roberts. He has been named MIAC Coach of the Year twice in his tenure, once in 2001-02 and again in 2009-10.

Within MIAC play, Gustavus holds a record 131-88-27 during the Petersen era. The Gusties have earned a trip to the MIAC Playoffs 13 seasons and have advanced to the MIAC Playoff Championship a total of six times under Petersen. Since the turn of the century, Gustavus has qualified for the NCAA Division III Tournament three times in 2009, 2010, and 2012. The Gusties advanced all the way to the NCAA Championship in 2009 where they fell to Neumann 4-1 at Herb Brooks Arena in Lake Placid, N.Y.

Petersen, a Roseville, Minn. native, received his Bachelor of Science degree in business administration from the University of Denver in 1992 and his Master of Science degree in athletic administration in 2000 from St. Cloud State.

Former men's hockey player Rory Dynan is in his first season as the assistant men's hockey coach at Gustavus. A 2010 graduate of Gustavus, Dynan is a former forward for the Gusties and a native of Maple Plaine, Minn. During his three seasons wearing the three-crowned sweater, Dynan played in 72 games, recording 24 goals and 23 assists for 47 points. Dynan was a member of the 2008-09 team that made it all the way to the NCAA Division III championship game. During that remarkable season, Dynan was third on the team with 24 points (eight goals, 16 assists).

#### LAST SEASON AT A GLANCE

The Gustavus men's hockey team seemed to be stuck in neutral last season as it posted an 8-9-8 overall record and 5-5-6 mark in the MIAC. The eight ties broke the single season NCAA Division III tie record of seven, held by three different schools. The five wins in the MIAC were also the fewest since Head Coach Brett Petersen's first season at the helm in 2000-01. The Gusties snapped a string of 13 consecutive MIAC Playoff appearances as well as a streak of seven straight winning seasons.

Although no Gustie made the MIAC All-Conference Team, Jake Bushey (Duluth, Minn.) and Conor Deal (Anchorage, Alaska) were named to the All-Rookie Team, and goalie John McLean (Eagan, Minn.) earned Honorable Mention honors. Deal lead the team with 20 points on 10 goals and 10 assist - all team highs. McLean posted a 5-5-3 record between to posts with a 2.02 goals against average and a .929 save percentage. Erik Johnson (Sauk Rapids, Minn.) also saw time in goal with a 3-3-4 record, 2.80 goals against average and a .900 save percentage.



### **GUSTAVUS HOCKEY FACTS**

2014-15 Record:	8-9-8
2014-15 MIAC Record/Finish:	5-5-6/Seventh
All-Time Record:	861-638-80
All-Time MIAC Record:	571-433-49
MIAC Championships :	14
Lettermen Returning/Lost:	14/13
All-MIAC Honorees Returning/Lost:	0/0

## CUCTAVUICIC 201E 1C DECODD MUIEN

GUSTAVUS'S 2015-16 RECORD	WHEN
At home	1-7-1
On the road	2-4-2
Neutral Site	1-0-1
GAC scores 4 or more goals	3-0-0
GAC scores 3 goals	0-1-3
GAC scores 2 or fewer goals	1-10-1
GAC scores first Opponent scores first	4-2-1 0-8-2
GAC leads after 1st period	3-1-0
Opponent leads after 1st period	0-4-1
Tied after 1st period	1-6-3
GAC leads after 2nd period	3-2-1
Opponent leads after 2nd period	0-8-2
Tied after 2nd period	1-1-1
Games decided by one goal	3-3
Games decided by two goals	0-2
Games decided by three goals	1-4
Games decided by four or more	0-2
GAC scores on the power play	1-1-2
GAC scoreless on the power play	3-9-1
GAC scores two or more PP goals	0-0-0
GAC outshoots opponent	1-2-2
GAC outshot by opponent	3-9-2
Shots equal	0-0-0
Friday	2-7-1
Saturday	2-4-3
Sunday	0-0-0
In October In November In December In January In February	1-0-1 1-4-1 1-2-0 1-5-2 0-0-0
Following a win	0-3-1
Following a loss	2-6-2
Following a tie	1-2-1

#### **GAME NOTES**

#### **MINNESOTA GROWN**

Gustavus' 2015-16 roster includes 26 players, 24 of which hail from the Land of 10,000 Lakes. Two come from out of state - Ross Kovacs (Jr., Dickinson, N.D.) and Van Sullivan (Fy., Brentwood, Tenn.).

#### PRIOR EXPERIENCE

Twenty-four of the 26 players on this season's roster previously played junior hockey before beginning their collegiate careers. Eight of this year's Gusties are alums of the North American Hockey League (NAHL), while four played in the Minnesota Junior Hockey League (MNJHL). The Superior International Junior Hockey League (SIJHL), Eastern Junior Hockey League (EJHL), North American Tier III Hockey League (NA3HL), and Western States Hockey League (WSHL) are each represented by two players. The British Columbia Hockey League (BCHL), Central Canada Hockey League (CCHL), and American West Hockey League (AWHL) were all home to one future Gustie. Two Gusties this season are transfers from other collegiate institutions.

#### **CAPTAIN'S LOG: 2015-16**

The 2015-16 Gustavus men's hockey team is led by junior captains Sam Majka (Wayzata, Minn.), Drew Aspinwall (Maple Grove, Minn.) and Jared Docken (Northfield, Minn.). Majka wears the "C" on his Gustie sweater, while Aspinwall and Docken wear the "A." In the 74year history of Gustavus men's hockey, Majka is the 89th studentathlete to earn the right of wearing a "C" on his Gustavus sweater.

#### **SENIOR LEADERSHIP**

The Gusties have gone from eight seniors last season to just two this year. Darren Lapic (New Praugue, Minn.) and Gavin Tufte (Blaine, Minn.) enter their final season wearing the Black and Gold. Last season, Lapic played in 23 games with four goals and three assists, while Tufte played in 16 games with four goals and three assists as well.

#### **LETTERWINNERS AND FRESH FACES**

Brett Petersen returns 14 letterwinners from last year's team that went 8-9-8 overall and 5-5-6 in the MIAC. To go along with his 14 returning letterwinners, coach Petersen also welcomes 13 new players to the program. Seven of the fresh faces are freshman, five have come up from the junior varsity roster and one is a transfer from within the MIAC. This year's freshman class includes Chris Amsden (St. Peter, Minn.), Justin DeWitz (Oronoco, Minn.), Will Holtan (Rochester, Minn.), Evan Erickson (Woodbury, Minn.), Van Sullivan (Brentwood, Tenn.) and Austin Anderson (Rosemount, Minn.). Alex Koopmeiners (St. Cloud, Minn.) is a transfer from Concordia College.

#### THE LONG AND WINDING ROAD

To go along with the team's standard 16 Minnesota Intercollegiate Athletic Conference contests, this season's long and winding schedule featured non-conference games against teams belonging to the MIAC, WIAC and NCHA. In addition to non-league games against conference foes Saint Mary's and Hamline to begin the season at the MIAC Showcase, Gustavus faced UW-Stevens Point (Nov. 6), UW-Stout (Nov. 7, Jan. 9), UW-Eau Claire (Jan. 8), UW-Superior (Jan. 15) and UW-River Falls (Jan. 16) of the WIAC, and St. Scholastica (Dec. 11) of the NCHA. The Gusties play 12 of its games at home at Don Roberts Ice Rink.

#### **PUSHING IT TO OVERTIME**

The Gusties are no strangers to playing the overtime period as they have gone into the extra period six times out of 19 games this season. Last season the Gusties played in 10 overtimes. This season Gustavus is unbeaten in overtime games with a record of 2-0-4. Most recently, Gutavus tied St. Olaf 3-3 in both games of the series on Jan. 22 and 23.



## **2015-16 MIAC STANDINGS**

SCH00L	POINTS	MIAC	OVERALL
Augsburg	25	8-1-1	12-6-1
Saint John's	21	6-4-2	8-9-4
St. Thomas	21	6-2-2	9-6-4
Concordia	20	6-3-1	8-9-2
Saint Mary's	16	5-6-1	8-11-2
Hamline	15	5-6-1	8-9-4
Gustavus	11	3-5-2	4-11-4
St. Olaf	9	1-5-4	3-11-5
Bethel	3	1-9	2-15-2

### **2014-15 MIAC AWARDS**

#### Player-of-the-Year

Drew Fielding, St. Thomas (Sr., Goalie, Burlington, Ont./Nelson)

#### Coach-of-the-Year

Bill Moore, Saint Mary's (Eighth season)

### 2015-16 MIAC PRESEASON POLL

Rank	Institution	Total
1	St. Thomas (8)	64
2	Saint Mary's (1)	51
3	Hamline	48
4	Saint John's	41
T5	Augsburg	33
T5	Concordia	33
7	Gustavus	30
8	St. Olaf	16
9	Bethel	8

# **USCHO.COM DIII POLL (FEB. 1)**

No.	Team	Record	Points	Last Poll
1	Adrian (14)	17-2-1	294	1
2	St. Norbert (6)	16-2-1	286	1
3	Plattsburgh	16-3-1	252	3
4	Hobart	16-2-2	238	4
5	Wisconsin-Stevens Point	15-4-1	216	5
6	Babson	15-4-2	182	6
7	Trinity	14-3-1	176	7
8	Massachusetts-Boston	16-3-2	165	8
9	Williams	13-4-1	124	10
9	Wisconsin-Eau Claire	13-5-3	124	9
11	Geneseo	13-3-4	107	11
12	Wisconsin-River Falls	13-5-3	90	12
13	St. Scholastica	13-4-2	48	15
14	Marian	13-5-3	42	NR
15	Hamilton	12-4-2	21	NR

Read more: http://www.uscho.com/rankings/d-iii-mens-poll/

#### **GAME NOTES**

#### **GET TO THREE GOALS**

Goal scoring is always the main focus when trying to win games, but making it to three goals seems to be the mark for the Gusties as 10 of their 11 losses have come when scoring two or fewer goals.

#### **SCOUTING THE CARDINALS**

Saint Mary's enters the weekend with an 8-11-2 overall record and 5-6-1 mark in the MIAC, which is good for fifth in the league standings. After starting the season 6-2-2, the Cardinals have since gone on a skid, losing nine of its last 11 games. The Cardinals are most recently coming off a series loss to Augsburg last weekend, 4-1 in Winona on Friday and 5-0 in Minneapolis on Saturday. Saint Mary's is led offensively by Martin Gruse with 28 points on 13 goals and 15 assists. Jay Heinle leads the team with 14 goals and Bob Kinne is the team leader in assists with 16. Phil Heinle has been a regular between the pipes with a 5-4-2 record, 3.16 goals against average and a .892 save percentage.

#### **LAST TIME THEY MET - GUSTIES VS. CARDINALS**

The Gustavus men's hockey team started the 2015-16 season on the right foot with a thrilling 5-4 win over Saint Mary's on Oct. 30 at the MIAC Showcase. With the game tied 4-4 late in the third period, Tim Donohue (So., Bloomington, Minn.) scored the game winning goal with just 25 seconds remaining in the game for the victory.

After a scoreless first period, Drew Aspinwall (Jr., Maple Grove, Minn.) scored the first goal of the game on a power play at the 8:57 mark in the second, assisted by Darren Lapic (Sr., New Prague, Minn.) and Jake McCann (So., Shoreview, Minn.). Thirty-eight seconds later, Gustavus took a 2-0 advantage on a goal by Gavin Tufte (Sr., Blaine, Minn.) with Colin Hernon (So., Bloomington, Minn.) and Joe Lindberg (Jr., Excelsior, Minn.) on the assist. Not to be outdone by the quick flurry of goals, Saint Mary's netted its first score within 32 seconds to make the score 2-1 at the 10:07 mark. The Gusties then extended their lead by two goals once again at the 16:12 mark on a goal by McCann, assisted by Evan Erickson (Fy., Woodbury, Minn.) and Jake Bushey (So., Duluth, Minn.). After two periods of play, the Gusties led 3-1.

SMU made it a one-goal game 17 seconds into the third period on a power play goal, but not even a minute later the Gusties regained a two-goal advantage on a score from Donohue, assisted by Sam Majka (Jr., Wayzata, Minn.) and Aspinwall. Midway through the final period, the Cardinals scored a pair of power play goals within 30 seconds of each other to tie the game 4-4 at the 9:20 mark. The score would remain tied until Donohue scored his second goal of the game with 25 seconds remaining on the clock for the win. Majka and Lindberg were credited with the assist.

Erik Johnson (Jr., Sauk Rapids, Minn.) got the start in goal for the Gusties as he recorded 38 saves, including 18 in the third period. The Gustie offense registered 27 shots compared to 42 by the Cardinals. SMU also won the faceoff battle 38-23. Gustavus was on the power play for 46 seconds and tallied one goal, while Saint Mary's had five power play opportunities, including three in the third period, and took five shots with three goals.

#### PLAYOFF PICTURE

Saint Mary's currently sits in the fifth and final MIAC playoff spot with 16 points. Gustavus is on the outside looking in with 11 points, which makes this series extremely important if the Gusties want to hold on to their playoff hopes. A series sweep would move the Gusties one point ahead of the Cardinals, and at the very least, into sixth place. By adding an Augsburg sweep over Hamline (15 points), Gustavus would then move into fifth place.



#### **HEAD COACH BRETT PETERSEN**

16th Season 210-168-44 at Gustavus Office: 507-933-7615

Email: bpeters4@gustavus.edu

Brett Petersen is in his 16th season as the head coach of the Gustavus Adolphus men's hockey team in 2015.

In his 15-plus-year tenure behind the Gustavus bench, Petersen has compiled a 210-168-44 overall record. His 210 wins at Gustavus ranks second behind legendary coach Don Roberts. He has been named MIAC Coach of the Year twice, once in 2001-02 after helping the Gusties make the jump from ninth place the year before to a second place finish in the conference, and again in 2009-10 after leading the Gusties to their first MIAC Title since 1993. While at Gustavus, Petersen has worked with 18 All-Conference players, three MIAC Player of the Year recipients, eight AHCA All-Americans and one National Player of the Year (David Martinson, 2010).



The Gustavus men's hockey team seemed to be stuck in neutral last season as it posted an 8-9-8 overall record and 5-5-6 mark in the MIAC. The eight ties broke the single season NCAA Division III tie record of seven, held by three different schools. The five wins in the MIAC were also the fewest since Petersen's first season at the helm in 2000-01. The Gusties snapped a string of 13 consecutive MIAC Playoff appearances as well as a streak of seven straight winning seasons.

Although no Gustie made the MIAC All-Conference Team for the 2014-15 season, Jake Bushey (Duluth, Minn.) and Conor Deal (Anchorage, Alaska) were named to the All-Rookie Team, and goalie John McLean (Eagan, Minn.) earned Honorable Mention honors. Deal lead the team with 20 points on 10 goals and 10 assist - all team highs. McLean posted a 5-5-3 record between to posts with a 2.02 goals against average and a .929 save percentage. Erik Johnson (Sauk Rapids, Minn.) also saw time in goal with a 3-3-4 record, 2.80 goals against average and a .900 save percentage.

Petersen, a Roseville, Minnesota native, started his coaching career with the St. Paul Vulcans of the United States Hockey League (USHL) from 1992-1994. He was named assistant coach at St. Cloud State University of the Western Collegiate Hockey Association (WCHA) in the spring of 1994. During his six years at St. Cloud State, he coordinated the recruiting process for head coach Craig Dahl, while also being closely involved with practice planning, player development and bench coaching.

In the classroom, Petersen received his Bachelor of Science degree in business administration from the University of Denver in 1992 and his Master of Science degree in athletic administration in 2000 from St. Cloud State. He was a four-year letter winner in hockey while at Denver and was named to the WCHA All-Academic team for three years. Petersen served as the team's assistant captain during his junior and senior seasons.

Petersen had the opportunity to represent USA Hockey on several difference occasions during his playing career including the U.S. Olympic Festival in Oklahoma City in 1990 and the World University Games in Sapporo, Japan in 1991. He was drafted by the Calgary Flames of the National Hockey League (NHL), but did not play professional hockey.

Along with this coaching duties at Gustavus, Petersen's responsibilities include managing Lund Arena, the College's multi-purpose facility that houses the ice sheet from October through March for team practices and games. The facility is then used for physical education classes, concerts and conventions the rest of the year.

Brett lives in St. Peter with his wife, Linda, and their daughters, Katherine and Natalie.

THE PETERSEN FILE											
Hometown	Coaching	<u>Year</u>	Overall	MIAC	Finish						
Roseville, Minnesota	• 1992-94 - Assistant Coach, St. Paul Vulcans	2000-01	6-16-3	3-11-2	9th						
	(USHL)	2001-02	14-9-4	9-4-4	2nd						
Education	• 1994-00 - Assistant Coach, St. Cloud State	2002-03	14-12-1	8-7-1	4th						
Bachelor's Degree: Business	(WCHA)	2003-04	12-11-3	9-5-2	3rd						
	(Helli)	2004-05	10-14-1	7-8-1	T-5th						
Administration (Denver `92)	Conching Asserte	2005-06	14-11-1	9-7-0	5th						
Master's Degree: Sport Administration	Coaching Awards	2006-07	11-13-2	9-6-1	5th						
(St. Cloud State `00)	• MIAC Coach of the Year - 2002, 2010	2007-08	13-12-1	10-6-0	4th						
		2008-09	19-11-0	10-6-0	T-2nd						
Family	NCAA Appearances	2009-10	20-7-2	12-2-2	1st						
Wife, Linda; daughters Katherine and	• 2009, 2010, 2012	2010-11	15-10-2	8-6-2	T-4th						
Natalie.		2011-12	17-7-5	8-5-3	2nd						
nature.	MIAC Titles	2012-13	17-8-3	9-5-2	4th						
		2013-14	16-7-4	12-3-1	2nd						
	• 2010	2014-15	8-9-8	5-5-6	7th						
		2015-16	4-11-4	3-5-2							
		TOTALS	210-168-44	132-89-29	1 Title						



#### **GAME 2015-16 GUSTAVUS TEAM SUPERLATIVES**

**Largest Margin of Victory:** 3 (3x), 6-3 against Concordia (Jan. 30)

**Largest Margin of Defeat:** 8, 9-1 loss at UW-Eau Claire (Jan. 8)

**Most Goals, Game:** 6, 6-3 win against Concordia (Jan. 30)

**Most Goals, 1st Period:** 2 (2x), most recent 4-3 win at Augsburg (Nov. 21)

**Most Goals, 2nd Period:** 3, 6-3 win against Concordia (Jan. 30)

**Most Goals, 3rd Period:** 3, 5-4 win against Saint Mary's (Oct. 30)

**Most Goals Allowed, 1st Period:** 3, 3-0 loss vs. UW-River Falls (Jan. 16)

**Most Goals Allowed, 2nd Period:** 3, 6-3 win against Concordia (Jan. 30)

**Most Goals Allowed, 3rd Period:** 5, most recent 9-1 loss at UW-Eau Claire (Jan. 8)

**Most Shots, Game:** 44, 3-3 tie vs. St. Olaf (Jan. 23)

**Most Shots, 1st Period:** 14, 6-3 win against Concordia (Jan. 30)

Most Shots, 2nd Period: 17, 3-3 tie at St. Olaf (Jan. 22)

**Most Shots, 3rd Period:** 11, 6-3 win against Concordia (Jan. 30)

**Most Shots, OT:** 7, 0-0 tie at UW-Stout (Nov. 7)

**Most Shots Allowed, Game:** 44, 9-1 loss at UW-Eau Claire (Jan. 8)

Most Shots Allowed, 1st Period: 16, 0-0 tie at UW-Stout (Nov. 7)

**Most Shots Allowed, 2nd Period:** 21, 9-1 loss at UW-Eau Claire (Jan. 8)

**Most Shots Allowed, 3rd Period:** 21, 5-4 win against Saint Mary's (Oct. 30)

**Most Shots Allowed, OT:** 3, 3-3 tie vs. St. Olaf (Jan. 23).

**Fewest Shots, Game:** 16, 5-1 loss at UW-Stevens Point (Nov. 6)

**Fewest Shots, Regulation Period:** 3 (2x), most recent third period, 3-0 loss vs. UW-River Falls (Jan. 16)

**Fewest Shots, 1st Period:** 5, 5-4 win against Saint Mary's (Oct. 30)

Fewest Shots, 2nd Period: 3, 3-0 loss vs. UW-River Falls (Jan. 16)

**Fewest Shots, 3rd Period:** 3, 3-0 loss vs. UW-River Falls (Jan. 16)

Fewest Shots, OT: 0, 4-3 win at Augsburg (Nov. 21)

Fewest Shots Allowed, Game: 17, 3-0 loss vs. Saint John's (Dec. 4)

**Fewest Shots Allowed, 1st Period:** 4 (2x), most recent 2-1 overtime win at Saint John's (Dec. 5)

**Fewest Shots Allowed, 2nd Period:** 7 (2x), most recent 3-0 loss vs. Saint John's (Dec. 4)

**Fewest Shots Allowed, 3rd Period:** 4, 6-3 win against Concordia (Jan. 30)

**Fewest Shots Allowed, OT:** 0, 2-1 win at Saint John's (Dec. 5)

**Most PIM, Game:** 16, 9-1 loss at UW-Eau Claire (Jan. 8)

**Most Opponent PIM, Game:** 14 (2x), most recent 9-1 loss at UW-Eau Claire (Jan. 8)

**Most Combined PIM:** 30, 9-1 loss at UW-Eau Claire (Jan. 8)

**Fewest PIM, Game**: 4 (4x), most recent 6-3 win against Concordia (Jan. 30)

**Fewest Opponent PIM, Game:** 0, 6-3 win against Concordia (Jan. 30)

**Fewest Combined PIM, Game:** 4, 6-3 win against Concordia (Jan. 30)

**Most PPG, Game:** 1 (3x) most recent 3-3 tie vs. St. Olaf (Jan. 23)

**Best PP, Game:** 1-1, 5-4 win against Saint Mary's (Oct. 30)

**Most PP Opportunities, Game:** 6, (2x) most recent 3-0 loss vs. Saint John's (Dec. 4)

**Best PK:** 0-6, 5-1 loss at UW-Stevens Point (Nov. 6)

**Most Opponent PPG, Game:** 4, 9-1 loss at UW-Eau Claire (Jan. 8)

**Most Opponent PP Opportunities, Game:** 7, 9-1 loss at UW-Eau Claire (Jan. 8)

**Best Opponent PK:** 0-6, 3-0 loss vs. Saint John's (Dec. 4)



### 2015-16 GUSTAVUS MEN'S HOCKEY ROSTER

<u>NO.</u>	<u>NAME</u>	<u>YR</u>	<u>POS</u>	<u>HGT</u>	<u>WGT</u>	<u>HOMETOWN</u>	HIGH SCHOOL	LAST TEAM
1	Chris Amsden	Fy.	G	6-4	190	St. Peter, Minn.	St. Peter	North Iowa (NA3HL)
2	Tyller Robert	So.	D	6-1	205	Maplewood, Minn.	Cretin-Derham Hall	Northern Lights (MNJHL)
3	Jared Docken <sup>A</sup>	Jr.	D	5-10	180	Northfield, Minn.	Northfield	Brookings (NAHL)
4	Joe Lindberg	Jr.	D	6-1	190	Excelsior, Minn.	Minnetonka	Minnetonka HS
5	Drew Aspinwall <sup>A</sup>	Jr.	D	6-1	195	Maple Grove, Minn.	Maple Grove	Fresno (NAHL)
6	Ross Kovacs	Jr.	D	6-3	215	Dickinson, N.D.	Dickinson	Hawksbury (CCHL)
7	Justin DeWitz	Fy.	D	5-10	185	Oronoco, Minn.	Rochester Lourdes	Valley Jr Warriors (EJHL)
8	Mike Fabie	So.	F/	6-2	195	St. Paul, Minn.	Minnehaha Academy	Fresno (NAHL)
9	Jake McCann	So.	F	5-9	175	Shoreview, Minn.	Roseville	Minot (NAHL)
10	Gavin Tufte	Sr.	F	6-1	215	Blain <mark>e, Min</mark> n.	Blaine	UW-Stout (WIAC)
11	Jake Bushey	So.	D	6-1	180	Dul <mark>uth, Minn</mark> .	Duluth Marshall	Fairbanks (NAHL)
13	Will Holtan	Fy.	D	6-3	225	Ro <mark>chester, Min</mark> n.	Rochester Mayo	Wisconsin (NA3HL)
14	Tim Donohue	So.	F	5-11	195	B <mark>loomington, M</mark> inn.	Bloomington Jefferson	Minot (NAHL)
16	Darren Lapic	Sr.	F	6-3	210	New Prague, Minn.	New Prague	Odessa (NAHL)
17	Evan Erickson	Fy.	F	5-9	170	Woodbu <mark>ry, Minn.</mark>	Woodbury	Iron Rangers (SIJHL)
18	Colin Hernon	So.	F	5-11	185	Bloomington, Minn.	Bloomington Jefferson	MN Magicians (NAHL)
19	Sam Majka <sup>C</sup>	Jr.	F\	6-0	195	Wayzata, M <mark>inn.</mark>	Wayzata	Coquitlam (BCHL)
20	Nick Sheak	So.	F	5-11	160	Woodbury, Minn.	Woodbury	Woodbury HS
21	Cam Jackson	Jr.	D	6-1	195	Lakeville, Minn.	Lakeville South	Fort Frances (SIJHL)
22	JJ Cruikshank	So.	F	6-2	180	Crystal, Minn.	Robbinsdale Cooper	Waywayseecappo (MJHL)
24	Van Sullivan	Fy.	F	6-1	200	Brentwood, Tenn.	Ravenwood	Valley Jr Warriors (EJHL)
25	Mason Wyman	Jr.	F	6-3	215	Burnsville, Minn.	Burnsville	Minnesota Aces (NA3HL)
26	Alex Koopmeiners	Jr.	F	5-10	185	St. Cloud, Minn.	St. Cloud Cathedral	Concordia (MIAC)
27	Joncarlo Westerlund	Jr.	F	5-11	190	Baudette, Minn.	Lake of the Woods	Dallas Ice Jets (WSHL)
28	Austin Anderson	Fy.	F	6-3	195	Rosemount, Minn.	Rosemount	Rochester (MNJHL)
30	Isaak Tjaden	So.	G	5-9	155	Northfield, Minn.	Northfield	Billings (AWHL)
35	Erik Johnson	Jr.	G	6-1	190	Sauk Rapids, Minn.	Sauk Rapids-Rice	Rochester (MNJHL)

**HEAD COACH:** Brett Petersen (16th Season)

**ASSISTANT COACH:** Rory Dynan

**C:** Denotes Captain

A: Denotes Assistant Captain



20

Nick Sheak (sheek)

## 2015-16 GUSTAVUS ADOLPHUS MEN'S HOCKEY GAME NOTES

### 2015-16 GUSTAVUS MEN'S HOCKEY PRONUNCIATION GUIDE



**FRONT ROW (L TO R)** | Isaak Tjaden, Alex Koopmeiners, Joncarlo Westerlund, Darren Lapic, Jared Docken, Sam Majka, Drew Aspinwall, Gavin Tufte, Ross Kovacs, Cam Jackson and Erik Johnson

**SECOND ROW (L TO R)** | Head Coach Brett Petersen, Chris Amsden, Tyller Robert, Van Sullivan, JJ Cruikshank, Will Holtan, Austin Anderson, Mike Fabie, Jake Bushey, Manager Carter Lindley and Assistant Coach Rory Dynan


**TOP ROW (L TO R)** | Evan Erickson, Justin DeWitz, Nick Sheak, Joe Lindberg, Tim Donohue, Colin Hernon, Edvin Johansson and Jake McCann

### **PRONUNCIATION GUIDE**

8	Mike Fabie (FAY-bee)	22	JJ Cruikshank (KRUHK-shank)
10	Gavin Tufte (TUFF-tee)	30	Isaak Tjaden (CHAY-den)
14	Tim Donohue (DON-ah-hue)		
16	Darren Lapic (LAH-pic)		
18	Colin Hernon (her-nun)		
19	Sam Majka (MAY-kuh)		



### 2015-16 INDIVIDUAL GAME HIGHS



No. 1 Chris Amsden

**Fewest Goals:** 0 (11/7 at UW-Stout) **Most Saves:** 38 (11/21 at Augsburg) **Most Minutes:** 80:00 (11/7 at UW-Stout)

Winning-Streak: 1



<u>No. 5</u>

Drew Aspinwall

**Goals:** 1 (10/30 vs. Saint Mary's)

**Assists:** 2 (2x, mot recent 1/23 vs. St. Olaf) **Points:** 2 (2x, most recent 10/31 vs Hamline) **Plus/Minus:** +3 (2x, most recent 1/29 vs.

Concordia)

**PIM:** 2 (4x, most recent 1/30 vs. Concordia) **Shots On Goal:** 5 (1/9 vs. UW-Stout)




No. 2
Tyller Robert

Goals: 0
Assists: 0
Points: 0

Plus/Minus: +1 (1/15 vs. UW-Superior)

**PIM:** 4 (11/21 at Augsburg)

**Shots On Goal:** 4 (1/29 vs. Concordia)




<u>No. 6</u>

Ross Kovacs

Goals: 0
Assists: 0
Points: 0

**Plus/Minus:** 0

PIM: 2 (3x, most recent 1/29 vs. Concordia) Shots On Goal: 2 (11/7 @ UW-Stout)



No. 3

Jared Docken

Goals: 1 (11/21 at Augsburg)
Assists: 1 (1/15 vs. UW-Superior)
Points: 1 (2v. most recent 1/15 vs.


**Points:** 1 (2x, most recent 1/15 vs. UW-

Superior)

**Plus/Minus:** +3 (11/21 at Augsburg) **PIM:** 4 (12/11 at St. Scholastica)

**Shots On Goal:** 3 (2x, most recent 1/22 at St.

Olaf)



No. 7

Justin DeWitz

Goals: 0
Assists: 0
Points: 0

**Plus/Minus:** +1 (11/14 vs. St. Thomas)

**PIM:** 0

Shots On Goal: 0



No. 4

Joe Lindberg

Goals: 0

**Assists:** 2 (10/30 vs. Saint Mary's) **Points:** 2 (10/30 vs. Saint Mary's) **Plus/Minus:** +2 (10/30 vs. Saint Mary's)

**PIM:** 0

**Shots On Goal:** 2 (11/21 at Augsburg)



No. 8

Mike Fabie

**Goals:** 1 (11/6 @ UW-Stevens Point)

Assists: 0

**Points:** 1 (11/6 @ UW-Stevens Point)

Plus/Minus: +1 (2x, most recent 12/5 at Saint

John's)

**PIM:** 2 (2x, most recent 1/15 vs. UW-Superior) **Shots On Goal:** 3 (3x, most recent 1/29 vs.

Concordia)



### 2015-16 INDIVIDUAL GAME HIGHS



No. 9 Jake McCann

**Goals:** 1 (10/30 vs. Saint Mary's)

**Assists:** 1 (2x, most recent 1/29 vs. Concordia)

**Points:** 2 (10/30 vs. Saint Mary's)

Plus/Minus: +1 (2x, most recent 11/13 @ St.

Thomas)

**PIM:** 2 (2x, most recent 1/16 vs. UW-River Falls) **Shots On Goal:** 2 (6x, most recent 1/30 vs.

Concordia)



<u>No. 14</u>

Tim Donohue

**Goals:** 2 (2x, most recent 1/29 vs. Concordia) **Assists:** 1 (2x, most recent 11/21 at Augsburg) **Points:** 2 (3x, most recent 1/29 vs. Concordia) **Plus/Minus:** +1 (4x, most recent 1/29 vs.

Concordia)

**PIM:** 2 (5x, most recent 1/15 vs. UW-Superior) **Shots On Goal:** 4 (4x, most recent 1/29 vs.

Concordia)



<u>No. 10</u>

Gavin Tufte

**Goals:** 1 (10/30 vs. Saint Mary's) **Assists:** 1 (1/23 vs. St. Olaf) **Points:** 1 (10/30 vs. Saint Mary's)

Plus/Minus: +1 (3x, most recent 1/29 vs.

Concordia) **PIM:** 0

**Shots On Goal:** 3 (3x, most recent 1/29 vs.

Concordia)



No. 16

Darren Lapic

**Goals:** 1 (2x, most recent 1/29 vs. Concordia)

**Assists:** 1 (10/30 vs. Saint Mary's)

**Points:** 1 (2x, most recent 1/29 vs. Concordia) **Plus/Minus:** +1 (2x, most recent 11/13 @

St. Thomas)

**PIM:** 6 (10/31 vs. Hamline)

**Shots On Goal:** 7 (1/23 vs. St. Olaf)



No. 11

Jake Bushey

**Goals:** 1 (10/31 vs. Hamline)

**Assists:** 1 (3x, most recent 1/8 at UW-Eau

Claire)

**Points:** 1 (4x, most recent 1/8 at UW-Eau Claire)

Plus/Minus: +2 (10/31 vs. Hamline)
PlM: 2 (3x, most recent 1/23 vs. St. Olaf)
Shots On Goal: 5 (2x most recent 1/22 at St.

Olaf)



No. 17

**Evan Erickson** 

**Goals:** 2 (4x most recent 1/22 at St. Olaf) **Assists:** 1 (4x, most recent 1/29 vs. Concordia) **Points:** 1 (8x, most recent 1/29 vs. Concordia) **Plus/Minus:** +1 (4x, most recent 1/22 at St.

Olaf)

PIM: 2 (3x, most recent 1/23 vs. St. Olaf Shots On Goal: 8 (10/31 vs. Hamline)



No. 13

Will Holtan

**Goals:** 1 (12/5 at Saint John's) **Assists:** 1 (11/13 @ St. Thomas)

**Points:** 1 (2x, most recent 12/5 at Saint John's)

Plus/Minus: +3 (1/29 vs. Concordia)
PIM: 4 (1/8 at UW-Eau Claire)
Shots On Goal: 3 (11/7 @ UW-Stout)



No. 18

Colin Hernon

**Goals:** 2 (11/21 at Augsburg)

**Assists:** 1 (5x, most recent 1/29 vs. Concordia) **Points:** 2 (2x, most recent 1/19 vs. Concordia)

**Plus/Minus:** +3 (1/29 vs. Concordia) **PIM:** 2 (12/5 at Saint John's)

**Shots On Goal:** 5 (11/21 at Augsburg)



#### 2015-16 INDIVIDUAL GAME HIGHS



No. 19 Sam Maika

Goals: 2 (1/29 vs. Concordia)

Assists: 2 (2x, most recent 1/9/16 vs. UW-

Stout)

**Points:** 2 (2x, most recent 1/9 vs. UW-Stout)

**Plus/Minus:** +3 (1/29 vs. Concordia) **PIM:** 4 (11/6 at UW-Stevens Point) **Shots On Goal:** 7 (1/23 vs. St. Olaf)



No. 24

Van Sullivan

**Goals:** 1 (3x, most recent 1/15 vs. UW-Superior)

**Assists:** 3 (1/29 vs. Concordia) **Points:** 2 (11/21 at Augsburg) **Plus/Minus:** +3 (1/29 vs. Concordia)

**PIM:** 2 (11/21 at Augsburg)

**Shots On Goal:** 4 (1/16 vs. UW-River Falls)



No. 20

Nick Sheak

**Goals:** 0

**Assists:** 1 (2x, most recent 11/14 vs. St. Thomas)

Points: 1 (11/6 at UW-Stevens Point)
Plus/Minus: +1 (12/11 at St. Scholastica)
PIM: 2 (11/7 at UW-Stevens Point)
Shots On Goal: 3 (1/8 at UW-Eau Claire)



No. 25

Mason Wyman

**Goals:** 1 (1/23 vs. St. Olaf) **Assists:** 0

Points: 0

**Plus/Minus:** +1 (1/23 vs. St. Olaf) **PIM:** 2 (1/30 vs. Concordia)

**Shots On Goal:** 3 (1/29 vs. Concordia)



<u>No. 21</u>

Cam Jackson

Goals: 0

Assists: 1 (11/21 at Augsburg)
Points: 1 (11/21 at Augsburg)
Plus/Minus: +2 (11/21 at Augsburg)
PIM: 2 (3x, most recent 1/30 vs. Concordia)
Shots On Goal: 2 (11/13 at St. Thomas)



No. 26

Alex Koopmeiners

**Goals:** 1 (3x, most recent 1/8 at UW-Eau Claire)

**Assists:** 2 (10/31 vs. Hamline) **Points:** 2 (10/31 vs. Hamline)

**Plus/Minus:** +1 (3x, most recent 12/5 at Saint

John's)

PIM: 2 (5x, most recent 1/23 vs. St. Olaf) Shots On Goal: 3 (3x, most recent 1/30 vs.

Concordia)



No. 22

JJ Cruikshank

Goals: 0 Assists: 0 Points: 0 Plus/Minus: 0 PIM: 0

**Shots On Goal:** 2 (2x, most recent 1/16 vs.

**UW-River Falls**)



No. 27

Joncarlo Westerlund

**Goals:** 0 **Assists:** 0 **Points:** 0

Plus/Minus: +1 (12/5 at Saint John's)

**PIM:** 2 (11/7 at UW-Stout)

**Shots On Goal:** 2 (2x, most recent 1/30 vs.

Concordia)



### 2015-16 INDIVIDUAL GAME HIGHS



No. 28 Austin Anderson

Goals: 0 Assists: 0 Points: 0

Plus/Minus: 0 (10/30 vs. Saint Mary's)

**PIM:** 0

**Shots On Goal:** 2 (10/30 vs. Saint Mary's)



No. 35

Erik Johnson

**Fewest Goals:** 1 (12/5 at Saint John's) **Most Saves:** 38 (2x, most recent 11/13 at

St. Thomas)

**Most Minutes:** 63:20 (12/5 at Saint John's)

Winning-Streak: 1



No. 30 Isaak Tjaden

Fewest Goals: 4 (12/11 at St. Scholastica)
Most Saves: 27 (12/11 at St. Scholastica)
Most Minutes: 60:00 (12/11 at St. Scholastica)

Winning-Streak: NA





### 2015-16 COMBINED STATISTICS

# The Automated ScoreBook Gustavus Adolphus Combined Team Statistics (as of Feb 04, 2016) All games

Date	Opponent		Score	Att.
Oct 30	vs Saint Mary's	W	5-4	212
Oct 31	vs Hamline	Tot	3-3	335
Nov 06	at #2 UW-Stevens Point	L	1-5	1180
Nov 07	at UW-Stout	Tot	0-0	608
1107 13	at St. Thomas	L	2-3	387
1107 14	ST. THOMAS	L	1-2	328
* Nov 20 * 11/21/1	AUGSBURG	L	1-3 4-3	598
* 11/21/1 * Dec 04	5 at Augsburg SAINT JOHN'S	Wot	4-3 0-3	370 269
* Dec 04	at Saint John's	L Wot	0-3 2-1	209
12/11/2		L	1-4	147
Jan 8	at #10 UW-Eau Claire	L	1-9	674
Jan 09	UW-STOUT	L	3-5	487
Jan 15	UW-SUPERIOR	Ĺ	1-2	451
Jan 16	UW-RIVER FALLS	Ĺ	0-3	451
* Jan 22	at St. Olaf	Tot	3-3	296
* Jan 23	ST. OLAF	To2	3-3	345
* Jan 29	CONCORDIA COLLEGE	W	6-3	203
* Jan 30	CONCORDIA COLLEGE	L	0-3	97
TEAM ST		GACM		OPP
SHOT STA				
	ot attempts	37-509		62-585
Shot pct.		.073		.106
Goals/Ga		1.9		3.3
Shots/Ga		26.8		30.8
POWER F		F F0		40.05
	ower Plays on Percent	5-58 .086		16-65 .246
		.000		.246
Shot Atte		.062		.186
	EAKDOWN	.002		.100
Power Pl		5		16
Short-hai		2		3
Empty ne		0		1
Penalty		Ö		0
Unassiste	ed	5		2
Overtime		2		0
Shootout		0		0
Delayed	Penalty	0		0
PENALTIE	S			
Number		75		73
Minutes		153		149
Penalties		3.9		3.8
	ites/Game	8.1		7.8
SHOOTO	JTS (Made-Att)	1-7		4-8

I/C	cord:	Over	all		Hon	ne		Away	1	Veutra	ı	
	GAMES	4-11	-4		1-7-	1		2-4-2		1-0-1		
CO	NFERENCE	3-5-	2		1-4-	1		2-1-1	0-0-0			
NO	N-CONFERENCE	1-6-			0-3-	0		0-3-1		1-0-1		
##	Player		gp	g	а	pts	sh	sh%	pen-min	рр	sh	
19	Sam Majka		16	4	9	13	49	.082	7-14	0	0	
18	Colin Hernon		18	6	5	11	32	.188	1-2	0	1	
24	Van Sullivan		17	3	8	11	29	.103	2-4	1	0	
17	Evan Erickson		19	4	4	8	50	.080	3-6	1	0	
14	Tim Donohue		19	5	2	7	32	.156	6-12	0	1	
5	Drew Aspinwall		19	2	5	7	46	.043	4-8	1	0	
26	Alex Koopmeiners		19	3	3	6	24	.125	5-10	0	0	
9	Jake McCann		19	2	4	6	18	.111	3-6	0	0	
11	Jake Bushey		19	1	3	4	37	.027	3-6	1	0	
10	Gavin Tufte		13	1	3	4	21	.048	0-0	0	0	
16	Darren Lapic		19	2	1	3	44	.045	9-18	1	0	
3	Jared Docken		18	1	1	2	20	.050	6-12	0	0	
13	Will Holtan		14	1	1	2	13	.077	6-12	0	0	
15	Edvin Johansson		9	0	2	2	13	.000	3-9	0	0	
4	Joe Lindberg		5	0	2	2	3	.000	0-0	0	0	
20	Nick Sheak		14	0	2	2	7	.000	2-4	0	0	
8	Mike Fabie		15	1	0	1	19	.053	2-4	0	0	
25	Mason Wyman		7	1	0	1	9	.111	1-2	0	0	
21	Cam Jackson		13	0	1	1	6	.000	3-6	0	0	
23	23		1	0	0	0	0	.000	0-0	0	0	
28	Austin Anderson		5	0	0	0	4	.000	0-0	0	0	
22	JJ Cruikshank		9	0	0	0	7	.000	0-0	0	0	
7	Justin DeWitz		6	0	0	0	0	.000	0-0	0	0	
6	Ross Kovacs		13	0	0	0	4	.000	3-6	0	0	
2	Tyller Robert		8	0	0	0	12	.000	2-4	0	0	
27	Joncarlo Westerlund		10	0	0	0	9	.000	1-2	0	0	
TM	TEAM		4	0	0	0	1	.000	3-6	0	0	
	Total		19	37	56	93	509	.073	75-153	5	2	
	Opponents		19	62	96	158	585	.106	73-149	16	3	
##	Goalie	gp		min	ga		aavg	saves	save%	w-l-t		
1	Chris Amsden	10		27:05	26		2.49	262	.910	1-6-2	_	
35	Erik Johnson	8	4	187:34	30		3.69	233	.886	3-4-0		
30	Isaak Tjaden	2		63:18	5		4.74	28	.848	0-1-0		
TM	EMPTY NET	4		2:20	1		-	0	.000	0-0-0		
	Total	19		80:17	62		3.15	523	.894	4-11-		
	Opponents	19	11	80:17	37		1.88	472	.927	11-4-	2	

GACM							
		Opponent					
3229		3868					
9/359		8/484					
2/274							
н от	Total						
2	37						
7 0	62						
н ОТ	Total						
3 7	523						
5 19	472						
	3229 9/359 2/274 d OT 1 2 7 0	3229 9/359 2/274  d					



### **2015-16 TEAM STATISTICS**

# The Automated ScoreBook Gustavus Adolphus Overall Team Statistics (as of Feb 04, 2016) All games

Overall: 4-11-4 Conf: 3-5-2 Home: 1-7-1 Away: 2-4-2 Neut: 1-0-1

TEAM STATISTICS	GACM	OPP
SHOT STATISTICS		
Goals-Shot attempts	37-509	62-585
Shot pct.	.073	.106
Goals/Game	1.9	3.3
Shots/Game	26.8	30.8
Assists	56	96
POWER PLAYS		
Goals-Power Plays	5-58	16-65
Conversion Percent	.086	.246
Shot Attempts	81	86
Shot Percent	.062	.186
GOAL BREAKDOWN		
Total Goals	37	62
Power Play	5	16
Short-handed	2	3
Empty net	0	1
Penalty	0	0
Unassisted	5	2
Overtime	2	0
Shootout	0	0
Delayed Penalty	0	0
PENALTIES		
Number	75	73
Minutes	153	149
Penalties/Game	3.9	3.8
Pen minutes/Game	8.1	7.8
Minor	72	71
Major	1	1
10-minute Misconduct	0	0
Game Misconduct	0	0
Gross Misconduct	0	0
Match	0	0
SHOOTOUTS (Made-Att)	1-7	4-8
ATTENDANCE		
Total	3229	3868
Dates/Avg Per Date	9/359	8/484
Neutral Site #/Avg	2/274	

Goals by Period	1st	2nd	3rd	ОТ	Total
Gustavus Adolphus	13	11	11	2	37
Opponents	14	21	27	0	62

Saves by Period	1st 2nd	3rd	ОТ	Total
Gustavus Adolphus	154 199	163	7	523
Opponents	145 172	136	19	472

### 2015-16 INDIVIDUAL STATISTICS

# The Automated ScoreBook Gustavus Adolphus Overall Individual Statistics (as of Feb 04, 2016) All games

Overall: 4-11-4 Conf: 3-5-2 Home: 1-7-1 Away: 2-4-2 Neut: 1-0-1

					Shots		ĺ		Р	enaltie	s					G	oals				
##	Player	gp	g	а	pts	sh	sh%	+-	pen-min	min	maj	oth	рр	sh	fg	gw	gt	ot	ht	pn	ua
19	Sam Majka	16	4	9	13	49	.082	+2	7-14	6	0	0	0	0	1	1	0	0	0	0	1
18	Colin Hernon	18	6	5	11	32	.188	+3	1-2	1	0	0	0	1	2	0	0	0	0	0	0
24	Van Sullivan	17	3	8	11	29	.103	+2	2-4	2	0	0	1	0	2	0	0	0	0	0	0
17	Evan Erickson	19	4	4	8	50	.080	-3	3-6	3	0	0	1	0	0	0	0	0	0	0	1
14	Tim Donohue	19	5	2	7	32	.156	-8	6-12	6	0	0	0	1	0	1	0	0	0	0	2
5	Drew Aspinwall	19	2	5	7	46	.043	-2	4-8	4	0	0	1	0	1	0	0	0	0	0	0
26	Alex Koopmeiners	19	3	3	6	24	.125	-4	5-10	4	0	0	0	0	0	1	0	1	0	0	1
9	Jake McCann	19	2	4	6	18	.111	-8	3-6	3	0	0	0	0	0	0	0	0	0	0	0
11	Jake Bushey	19	1	3	4	37	.027	-9	3-6	3	0	0	1	0	0	0	1	0	0	0	0
10	Gavin Tufte	13	1	3	4	21	.048	0	0-0	0	0	0	0	0	0	0	0	0	0	0	0
16	Darren Lapic	19	2	1	3	44	.045	-11	9-18	9	0	0	1	0	0	0	0	0	0	0	0
3	Jared Docken	18	1	1	2	20	.050	-3	6-12	6	0	0	0	0	0	1	0	1	0	0	0
13	Will Holtan	14	1	1	2	13	.077	-3	6-12	6	0	0	0	0	1	0	0	0	0	0	0
15	Edvin Johansson	9	0	2	2	13	.000	-1	3-9	2	1	0	0	0	0	0	0	0	0	0	0
4	Joe Lindberg	5	0	2	2	3	.000	+3	0-0	0	0	0	0	0	0	0	0	0	0	0	0
20	Nick Sheak	14	0	2	2	7	.000	-1	2-4	2	0	0	0	0	0	0	0	0	0	0	0
8	Mike Fabie	15	1	0	1	19	.053	0	2-4	2	0	0	0	0	0	0	0	0	0	0	0
25	Mason Wyman	7	1	0	1	9	.111	0	1-2	1	0	0	0	0	0	0	0	0	0	0	0
21	Cam Jackson	13	0	1	1	6	.000	-3	3-6	3	0	0	0	0	0	0	0	0	0	0	0
23	23	1	0	0	0	0	.000	0	0-0	0	0	0	0	0	0	0	0	0	0	0	0
28	Austin Anderson	5	0	0	0	4	.000	-2	0-0	0	0	0	0	0	0	0	0	0	0	0	0
22	JJ Cruikshank	9	0	0	0	7	.000	-4	0-0	0	0	0	0	0	0	0	0	0	0	0	0
7	Justin DeWitz	6	0	0	0	0	.000	-5	0-0	0	0	0	0	0	0	0	0	0	0	0	0
6	Ross Kovacs	13	0	0	0	4	.000	-6	3-6	3	0	0	0	0	0	0	0	0	0	0	0
2	Tyller Robert	8	0	0	0	12	.000	0	2-4	2	0	0	0	0	0	0	0	0	0	0	0
27	Joncarlo Westerlund	10	0	0	0	9	.000	-4	1-2	1	0	0	0	0	0	0	0	0	0	0	0
TM	TEAM	4	0	0	0	1	.000	0	3-6	3	0	0	0	0	0	0	0	0	0	0	0
	Total	19	37	56	93	509	.073	-67	75-153	72	1	0	5	2	7	4	1	2	0	0	5
	Opponents	19	62	96	158	585	.106	-	73-149	71	1	0	16	3	11	11	2	0	1	0	2

			Goal average			Save	s	Record				Goals allowed					
##	Goalie	gp-gs	minutes	ga	avg	saves	pct	w	I	t	sho	рр	sh	en	pen	sog	
1	Chris Amsden	10-9	627:05	26	2.49	262	.910	1	6	2	1	5	2	0	0	0	
35	Erik Johnson	8-6	487:34	30	3.69	233	.886	3	4	0	0	10	0	0	0	0	
30	Isaak Tjaden	2-1	63:18	5	4.74	28	.848	0	1	0	0	1	1	0	0	0	
TM	EMPTY NET	4-0	2:20	1	-	0	.000	0	0	0	0	0	0	1	0	0	
	Total	19-0	1180:17	62	3.15	523	.894	4	11	2	1	16	3	1	0	0	
	Opponents	19-0	1180:17	37	1.88	472	.927	11	4	2	4	5	2	0	0	0	



### **2015-16 CATEGORY LEADERS**

#### The Automated ScoreBook Gustavus Adolphus Category Leaders (as of Feb 04, 2016) All games

## Points	GP	G	Α	Pts	Sh	## Assists
19 Sam Majka	16	4	9	13	49	19 Sam Majka
18 Colin Hernon	18	6	5	11	32	24 Van Sullivar
24 Van Sullivan	17	3	8	11	29	18 Colin Herno
17 Evan Erickson	19	4	4	8	50	5 Drew Aspin
14 Tim Donohue	19	5	2	7	32	17 Evan Ericks
5 Drew Aspinwall	19	2	5	7	46	9 Jake McCan
26 Alex Koopmeiners	19	3	3	6	24	26 Alex Koopm
9 Jake McCann	19	2	4	6	18	11 Jake Bushey
11 Jake Bushey	19	1	3	4	37	10 Gavin Tufte
10 Gavin Tufte	13	1	3	4	21	14 Tim Donohu
## Goals	GP	G	Α	Pts	Sh	## Shots
18 Colin Hernon	18	6	5	11	32	17 Evan Ericks
14 Tim Donohue	19	5	2	7	32	19 Sam Majka
19 Sam Majka	16	4	9	13	49	5 Drew Aspin
17 Evan Erickson	19	4	4	8	50	16 Darren Lapi
24 Van Sullivan	17	3	8	11	29	11 Jake Bushey
26 Alex Koopmeiners	19	3	3	6	24	18 Colin Herno
5 Drew Aspinwall	19	2	5	7	46	14 Tim Donohu
9 Jake McCann	19	2	4	6	18	24 Van Sullivar
16 Darren Lapic	19	2	1	3	44	26 Alex Koopm
11 Jake Bushey	19	1	3	4	37	10 Gavin Tufte
,						
## Power-Play Goals	GP	PF				## Shot Pct.
11 Jake Bushey	19		1			18 Colin Herno
16 Darren Lapic	19		1			14 Tim Donohu
24 Van Sullivan	17		1			26 Alex Koopm
5 Drew Aspinwall	19		1			25 Mason Wym
17 Evan Erickson	19		1			9 Jake McCan
						24 Van Sullivar
## Short-Handed Goals	GP	SH	<u>IG</u>			19 Sam Majka
18 Colin Hernon	18		1			17 Evan Ericks
14 Tim Donohue	19		1			13 Will Holtan
						8 Mike Fabie
## Game-Winning Goals	GP 10	GW				"" <b>"</b> " " " " " " " " " " " " " " " " "
26 Alex Koopmeiners	19		1			## Penalties
3 Jared Docken	18		1			16 Darren Lapi
14 Tim Donohue	19		1			19 Sam Majka
19 Sam Majka	16		1			13 Will Holtan
						14 Tim Donohu
## Plus/Minus	GP		<u>/-</u>			3 Jared Docke
18 Colin Hernon	18		-3			26 Alex Koopm
4 Joe Lindberg	5		-3			5 Drew Aspin
19 Sam Majka	16		-2			17 Evan Ericks
24 Van Sullivan	17	+	-2			15 Edvin Johan
						9 Jake McCan
						<i>ии</i> в 1
						## Penalty Min

## Assists GP G A Pts Sh  19 Sam Majka 16 4 9 13 49  24 Van Sullivan 17 3 8 11 29  18 Colin Hernon 18 6 5 11 32  5 Drew Aspinwall 19 2 5 7 46  17 Evan Erickson 19 4 4 8 50  9 Jake McCann 19 2 4 6 18  26 Alex Koopmeiners 19 3 3 6 24  11 Jake Bushey 19 1 3 4 37  10 Gavin Tufte 13 1 3 4 21  14 Tim Donohue 19 5 2 7 32  ## Shots GP G A Pts Sh Sh%  17 Evan Erickson 19 4 4 8 50 .080  19 Sam Majka 16 4 9 13 49 .082  5 Drew Aspinwall 19 2 5 7 46 .043
24 Van Sullivan     17     3     8     11     29       18 Colin Hernon     18     6     5     11     32       5 Drew Aspinwall     19     2     5     7     46       17 Evan Erickson     19     4     4     8     50       9 Jake McCann     19     2     4     6     18       26 Alex Koopmeiners     19     3     3     6     24       11 Jake Bushey     19     1     3     4     37       10 Gavin Tufte     13     1     3     4     21       14 Tim Donohue     19     5     2     7     32       ## Shots     GP     G     A Pts     Sh     Sh%       17 Evan Erickson     19     4     4     8     50     .080       19 Sam Majka     16     4     9     13     49     .082
18 Colin Hernon     18     6     5     11     32       5 Drew Aspinwall     19     2     5     7     46       17 Evan Erickson     19     4     4     8     50       9 Jake McCann     19     2     4     6     18       26 Alex Koopmeiners     19     3     3     6     24       11 Jake Bushey     19     1     3     4     37       10 Gavin Tufte     13     1     3     4     21       14 Tim Donohue     19     5     2     7     32       ## Shots     GP     G     A Pts     Sh     Sh%       17 Evan Erickson     19     4     4     8     50     .080       19 Sam Majka     16     4     9     13     49     .082
5     Drew Aspinwall     19     2     5     7     46       17     Evan Erickson     19     4     4     8     50       9     Jake McCann     19     2     4     6     18       26     Alex Koopmeiners     19     3     3     6     24       11     Jake Bushey     19     1     3     4     37       10     Gavin Tufte     13     1     3     4     21       14     Tim Donohue     19     5     2     7     32       ## Shots     GP     G     A Pts     Sh     Sh%       17     Evan Erickson     19     4     4     8     50     .080       19     Sam Majka     16     4     9     13     49     .082
17 Evan Erickson     19     4     4     8     50       9 Jake McCann     19     2     4     6     18       26 Alex Koopmeiners     19     3     3     6     24       11 Jake Bushey     19     1     3     4     37       10 Gavin Tufte     13     1     3     4     21       14 Tim Donohue     19     5     2     7     32       ## Shots     GP     G     A Pts     Sh     Sh%       17 Evan Erickson     19     4     4     8     50     .080       19 Sam Majka     16     4     9     13     49     .082
26 Alex Koopmeiners       19       3       3       6       24         11 Jake Bushey       19       1       3       4       37         10 Gavin Tufte       13       1       3       4       21         14 Tim Donohue       19       5       2       7       32         ## Shots       GP       G       A Pts       Sh       Sh%         17 Evan Erickson       19       4       4       8       50       .080         19 Sam Majka       16       4       9       13       49       .082
11 Jake Bushey       19       1       3       4       37         10 Gavin Tufte       13       1       3       4       21         14 Tim Donohue       19       5       2       7       32         ## Shots       GP       G       A Pts       Sh       Sh%         17 Evan Erickson       19       4       4       8       50       .080         19 Sam Majka       16       4       9       13       49       .082
10 Gavin Tufte       13       1       3       4       21         14 Tim Donohue       19       5       2       7       32         ## Shots       GP       G       A Pts       Sh       Sh%         17 Evan Erickson       19       4       4       8       50       .080         19 Sam Majka       16       4       9       13       49       .082
## Shots       GP       G       A       Pts       Sh       Sh%         17 Evan Erickson       19       4       4       8       50       .080         19 Sam Majka       16       4       9       13       49       .082
## Shots         GP         G         A         Pts         Sh         Sh%           17 Evan Erickson         19         4         4         8         50         .080           19 Sam Majka         16         4         9         13         49         .082
17 Evan Erickson 19 4 4 8 50 .080 19 Sam Majka 16 4 9 13 49 .082
17 Evan Erickson 19 4 4 8 50 .080 19 Sam Majka 16 4 9 13 49 .082
19 Sam Majka 16 4 9 13 49 .082
16 Darren Lapic 19 2 1 3 44 .045
11 Jake Bushey 19 1 3 4 37 .027
18 Colin Hernon 18 6 5 11 32 .188
14 Tim Donohue 19 5 2 7 32 .156
24 Van Sullivan 17 3 8 11 29 .103
26 Alex Koopmeiners 19 3 3 6 24 .125
10 Gavin Tufte 13 1 3 4 21 .048
10 GdVIII Tulte
## Shot Pct. GP G A Pts Sh Sh%
18 Colin Hernon 18 6 5 11 32 .188
14 Tim Donohue 19 5 2 7 32 .156
26 Alex Koopmeiners 19 3 3 6 24 .125
25 Mason Wyman 7 1 0 1 9 .111
9 Jake McCann 19 2 4 6 18 .111
24 Van Sullivan 17 3 8 11 29 .103
19 Sam Majka 16 4 9 13 49 .082
17 Evan Erickson 19 4 4 8 50 .080
13 Will Holtan 14 1 1 2 13 .077
8 Mike Fabie 15 1 0 1 19 .053
## Penalties GP Pen Min
16 Darren Lapic 19 9 18
19 Sam Majka 16 7 14
13 Will Holtan 14 6 12
14 Tim Donohue 19 6 12
3 Jared Docken 18 6 12
26 Alex Koopmeiners 19 5 10
5 Drew Aspinwall 19 4 8
J DICW ASPINIWAN IJ 4 O
17 Evan Erickson 19 3 6
17 Evan Erickson 19 3 6
17 Evan Erickson       19       3       6         15 Edvin Johansson       9       3       9         9 Jake McCann       19       3       6
17 Evan Erickson       19       3       6         15 Edvin Johansson       9       3       9         9 Jake McCann       19       3       6         ## Penalty Minutes       GP       Pen       Min
17 Evan Erickson       19       3       6         15 Edvin Johansson       9       3       9         9 Jake McCann       19       3       6



### 2015-16 GOALS-ASSISTS-POINTS

#### The Automated ScoreBook Gustavus Adolphus Game-by-Game Goals-Assists-Points (as of Feb 04, 2016) All games

					•	•		_	•	_	•		40	44
Opponent	Date	Score		1 AMSDEN,CHR	2 ROBERT,TYL	3 DOCKEN,JAR	4 Lindberg,jo	5 ASPINWALL,	6 KOVACS,ROS	7 DEWITZ,JUST	8 FABIE,MIKE	9 MCCANN,JAK	10 TUFTE,GAVIN	11 Bushey,jak
vs SMU	Oct 30	5-4	W	DNP	DNP	0 - 0 - 0	0 - 2 - 2	1 - 1 - 2	0 - 0 - 0	DNP	DNP	1 - 1 - 2	1 - 0 - 1	0 - 1 - 1
vs HUM	Oct 31		t	0 - 0 - 0	0 - 0 - 0	0 - 0 - 0	DNP	0 - 2 - 2	DNP	0 - 0 - 0	0 - 0 - 0	0 - 0 - 0	0 - 0 - 0	1 - 0 - 1
at UWSP	Nov 06	1-5		DNP	DNP	0 - 0 - 0	DNP	0 - 0 - 0	0 - 0 - 0	0 - 0 - 0	1 - 0 - 1	0 - 0 - 0	0 - 0 - 0	0 - 0 - 0
at STOUT	Nov 07		t	0 - 0 - 0	DNP	0 - 0 - 0	DNP	0 - 0 - 0	0 - 0 - 0	DNP	0-0-0	0-0-0	0 - 0 - 0	0 - 0 - 0
at UST-MEN	Nov 13		L	DNP	DNP	0 - 0 - 0	DNP	0 - 0 - 0	0 - 0 - 0	DNP	0 - 0 - 0	1-0-1	0-0-0	0 - 0 - 0
UST-MEN	Nov 14	1-2		0-0-0	DNP DNP	0-0-0	DNP	0-0-0	0-0-0	0-0-0	0 - 0 - 0	0 - 0 - 0 0 - 1 - 1	DNP	0 - 0 - 0 0 - 1 - 1
AUG at AUG	Nov 20 11/21/15	1-3 4-3	L W	0 - 0 - 0 0 - 0 - 0	0-0-0	0 - 0 - 0 1 - 0 - 1	DNP 0 - 0 - 0	0 - 0 - 0 0 - 0 - 0	0 - 0 - 0 DNP	0 - 0 - 0 DNP	DNP 0 - 0 - 0	0-1-1	DNP DNP	0-1-1
SJU	Dec 04	0-3	L	0-0-0	DNP	0-0-0	DNP	0-0-0	0-0-0	DNP	0-0-0	0-0-0	DNP	0-0-0
at SJU	Dec 05	2-1		DNP	DNP	DNP	0 - 0 - 0	0 - 0 - 0	DNP	DNP	0-0-0	0-0-0	DNP	0 - 0 - 0
at CSS	12/11/20	1-4		DNP	DNP	0 - 0 - 0	DNP	0 - 0 - 0	0 - 0 - 0	DNP	0 - 0 - 0	0 - 0 - 0	DNP	0 - 0 - 0
at UWECM	Jan 8		L	DNP	DNP	0 - 0 - 0	0 - 0 - 0	0 - 0 - 0	0 - 0 - 0	DNP	DNP	0 - 0 - 0	0 - 0 - 0	0 - 1 - 1
STOUT	Jan 09	3-5	L	0 - 0 - 0	0 - 0 - 0	0 - 0 - 0	DNP	1 - 0 - 1	0 - 0 - 0	0 - 0 - 0	0 - 0 - 0	0 - 1 - 1	0 - 2 - 2	0 - 0 - 0
UWS_M71	Jan 15	1-2	L	DNP	0 - 0 - 0	0 - 1 - 1	DNP	0 - 0 - 0	0 - 0 - 0	DNP	0 - 0 - 0	0 - 0 - 0	0 - 0 - 0	0 - 0 - 0
MRF	Jan 16	0-3	L	0 - 0 - 0	DNP	0 - 0 - 0	0 - 0 - 0	0 - 0 - 0	DNP	0 - 0 - 0	0 - 0 - 0	0 - 0 - 0	0 - 0 - 0	0 - 0 - 0
at STO	Jan 22		t	DNP	0 - 0 - 0	0 - 0 - 0	DNP	0 - 0 - 0	0 - 0 - 0	DNP	0 - 0 - 0	0 - 0 - 0	0 - 0 - 0	0 - 0 - 0
STO	Jan 23	3-3		0 - 0 - 0	0 - 0 - 0	0 - 0 - 0	DNP	0 - 2 - 2	DNP	DNP	0 - 0 - 0	0 - 0 - 0	0 - 1 - 1	0 - 0 - 0
CC	Jan 29		W	DNP	0 - 0 - 0	0 - 0 - 0	DNP	0 - 0 - 0	0 - 0 - 0	DNP	0-0-0	0 - 1 - 1	0 - 0 - 0	0 - 0 - 0
CC	Jan 30	0-3	L	0 - 0 - 0	0 - 0 - 0	0 - 0 - 0	DNP	0 - 0 - 0	DNP	DNP	DNP	0 - 0 - 0	0 - 0 - 0	0 - 0 - 0
				13	14	15	16	17	18	19	20	21	22	24
Opponent	Date	Score		HOLTAN,WIL	DONOHUE,TI	JOHANSSON,	LAPIC,DARRE	ERICKSON,E	HERNON,COL	MAJKA,SAM	SHEAK,NICK			SULLIVAN,VA
vs SMU	Oct 30	5-4	W	DNP	2 - 0 - 2	0 - 0 - 0	0 - 1 - 1	0 - 1 - 1	0 - 1 - 1	0 - 2 - 2	0 - 0 - 0	0 - 0 - 0	DNP	DNP
vs HUM	Oct 31	3-3	t	0 - 0 - 0	0 - 1 - 1	0 - 0 - 0	0 - 0 - 0	1 - 0 - 1	0 - 0 - 0	1 - 0 - 1	DNP	DNP	0 - 0 - 0	0 - 0 - 0
at UWSP	Nov 06	1-5	L	0 - 0 - 0	0 - 0 - 0	0 - 0 - 0	0 - 0 - 0	0 - 0 - 0	0 - 0 - 0	0 - 0 - 0	0 - 1 - 1	DNP	DNP	DNP
at STOUT	Nov 07		t	0 - 0 - 0	0 - 0 - 0	DNP	0 - 0 - 0	0 - 0 - 0	DNP	0-0-0	0-0-0	0 - 0 - 0	0 - 0 - 0	0 - 0 - 0
at UST-MEN	Nov 13		L	0 - 1 - 1	0 - 0 - 0	0 - 1 - 1	0 - 0 - 0	0-0-0	0 - 0 - 0	0 - 1 - 1	DNP	0 - 0 - 0	DNP	1-0-1
UST-MEN	Nov 14	1-2		0-0-0	0-0-0	0-0-0	0 - 0 - 0	1-0-1	0 - 1 - 1	DNP	0-1-1	0-0-0	0-0-0	0-0-0
AUG at AUG	Nov 20 11/21/15	1-3 4-3	L	DNP DNP	0 - 0 - 0 1 - 1 - 2	0 - 0 - 0 0 - 1 - 1	0 - 0 - 0 0 - 0 - 0	0 - 0 - 0 0 - 0 - 0	1 - 0 - 1 2 - 0 - 2	DNP DNP	0 - 0 - 0 DNP	0 - 0 - 0 0 - 1 - 1	0 - 0 - 0 0 - 0 - 0	0 - 0 - 0 0 - 2 - 2
SJU	Dec 04		L	0-0-0	0-0-0	0-1-1	0-0-0	0-0-0	0-0-0	0-0-0	DNP	0-1-1	0-0-0	0-2-2
at SJU	Dec 04	2-1		1-0-1	0-0-0	DNP	0 - 0 - 0	0-0-0	0 - 1 - 1	0-0-0	0-0-0	0-0-0	DNP	0 - 1 - 1
at CSS	12/11/20	1-4	L	0 - 0 - 0	0 - 0 - 0	0 - 0 - 0	0 - 0 - 0	0 - 0 - 0	0 - 0 - 0	0 - 0 - 0	0 - 0 - 0	0 - 0 - 0	0-0-0	0 - 0 - 0
at UWECM	Jan 8		L	0 - 0 - 0	0-0-0	DNP	0 - 0 - 0	0-0-0	0 - 0 - 0	0 - 1 - 1	0 - 0 - 0	0-0-0	0 - 0 - 0	0 - 0 - 0
STOUT	Jan 09		L	DNP	0 - 0 - 0	DNP	0 - 0 - 0	1 - 0 - 1	0 - 1 - 1	0 - 2 - 2	0 - 0 - 0	DNP	DNP	1 - 0 - 1
UWS_M71	Jan 15	1-2	L	0 - 0 - 0	0 - 0 - 0	DNP	0 - 0 - 0	0 - 0 - 0	0 - 0 - 0	0 - 1 - 1	0 - 0 - 0	DNP	DNP	1 - 0 - 1
MRF	Jan 16	0-3	L	DNP	0 - 0 - 0	DNP	0 - 0 - 0	0 - 0 - 0	0 - 0 - 0	0 - 0 - 0	DNP	0 - 0 - 0	0 - 0 - 0	0 - 0 - 0
at STO	Jan 22		t	0 - 0 - 0	0 - 0 - 0	DNP	0 - 0 - 0	1 - 0 - 1	1 - 0 - 1	1 - 0 - 1	0 - 0 - 0	DNP	DNP	0 - 1 - 1
STO	Jan 23	3-3	t	0 - 0 - 0	0 - 0 - 0	DNP	1 - 0 - 1	0 - 1 - 1	1 - 0 - 1	0 - 1 - 1	0 - 0 - 0	0 - 0 - 0	DNP	0 - 1 - 1
CC	Jan 29		W	0 - 0 - 0	2 - 0 - 2	DNP	1 - 0 - 1	0 - 1 - 1	1 - 1 - 2	2 - 1 - 3	0 - 0 - 0	DNP	DNP	0 - 3 - 3
CC	Jan 30	0-3	L	0 - 0 - 0	0 - 0 - 0	DNP	0 - 0 - 0	0 - 0 - 0	0 - 0 - 0	0 - 0 - 0	0 - 0 - 0	0 - 0 - 0	DNP	0 - 0 - 0
				25	26	27	28	30	35					
Opponent	Date	Score		WYMAN,MAS	KOOPMEINER	WESTERLUN	ANDERSON,A			_				
vs SMU	Oct 30	5-4	W	DNP	0 - 0 - 0	0 - 0 - 0	0 - 0 - 0	DNP	0 - 0 - 0					
vs HUM	Oct 31		t	DNP	0-2-2	DNP	DNP	DNP	DNP					
at UWSP	Nov 06		L	DNP	0-0-0	0-0-0	DNP	DNP	0-0-0					
at STOUT	Nov 07		t	DNP	0-0-0	0 - 0 - 0	DNP	DNP	DNP					
at UST-MEN	Nov 13		L	DNP	0-0-0	0-0-0	DNP	DNP	0-0-0					
UST-MEN	Nov 14		Ļ	DNP	0-0-0	0-0-0	0-0-0	DNP	DNP					
AUG	Nov 20		L	DNP	0-0-0	0-0-0	0-0-0	DNP	DNP					
at AUG	11/21/15	4-3	W	0-0-0	0-0-0	0-0-0	DNP	DNP	DNP					
SJU	Dec 04		L	DNP	0-0-0	0-0-0	DNP	DNP	DNP					
at SJU	Dec 05	2-1		DNP	1-0-1	0-0-0	DNP	DNP	0-0-0 DND					
at CSS at UWECM	12/11/20 Jan 8	1-4		DNP DNP	1 - 0 - 1 1 - 0 - 1	DNP DNP	DNP 0 - 0 - 0	0 - 0 - 0 DNP	DNP 0 - 0 - 0					
STOUT	Jan 8 Jan 09		L	0-0-0	0-0-0	DNP	DNP	0 - 0 - 0	DNP					
UWS M71	Jan 15	3-5 1-2	L	0-0-0	0-0-0	DNP	DNP	DNP	0-0-0					
MRF	Jan 16		L	DNP	0-0-0	DNP	0-0-0	DNP	DNP					
at STO	Jan 22		t	0-0-0	0-0-0	DNP	DNP	DNP	0-0-0					
STO	Jan 23	3-3		1-0-1	0-0-0	DNP	DNP	DNP	DNP					
CC	Jan 29	6-3		0-0-0	0-1-1	DNP	DNP	DNP	0-0-0					
CC	Jan 30	0-3		0-0-0	0-0-0	0-0-0	DNP	DNP	DNP					
			-		- 1									