

GUSTAVUS ADOLPHIUS COLLEGE

2014-15 MEN'S HOCKEY GAME NOTES

2014-15 GUSTAVUS SCHEDULE

DATE OPPONENT	TIME/RESULT
10/31 Bethel University#	L 2-4
11/2 St. Olaf College#	W 6-3
11/7 UW-STEVENS POINT	L1-4
11/8 UW-STOUT	W 4-3
11/14 Concordia College*	W 2-1
11/15 Concordia College*	T 3-3 (SL)
11/21 Hamline University*	T 3-3 (SW)
11/22 HAMLINE UNIVERSITY*	T 2-2 (SW)
11/29 LAWRENCE UNIVERSITY	T 3-3
11/30 MARIAN UNIVERSITY	L1-2
12/5 ST. OLAF COLLEGE*	T 3-3 (SL)
12/6 St. Olaf College*	L 2-4
1/2 WILLIAMS COLLEGE	L 2-3
1/9 FINLANDIA UNIVERSITY	W 4-2
1/10 COLLEGE OF ST. SCHOLASTICA	T 0-0
1/16 Augsburg College*	L3-5
1/17 AUGSBURG COLLEGE*	W 3-0
1/23 Saint Mary's University*	L 0-3
1/24 SAINT MARY'S UNIVERSITY*	W 2-1 (OT)
1/30 Saint John's University*	T 1-1 (SL)
2/31 SAINT JOHN'S UNIVERSITY*	L 2-3
2/13 UNIVERSITY OF ST. THOMAS*	T 1-1 (SW)
2/14 University of St. Thomas*	W 3-1
2/20 Bethel University*	7:00 p.m.
2/21 BETHEL UNIVERSITY*	7:05 p.m.

HOME GAMES in BOLD FACE CAPS; all times Central

* MIAC game

MIAC Showcase (Blaine, Minn.)

GUSTAVUS QUICK FACTS

Address:	800 West College Ave.
	St. Peter, MN 56082
Founded:	1862
Enrollment:	2,500
Nickname:	Golden Gusties
School Colors:	Black and Gold
Home Arena:	Don Roberts Ice Rink
Conference:	Minnesota Intercollegiate Athletic
NCAA Affiliation:	NCAA Division III
President:	Rebecca M. Bergman
Athletic Director:	Tom Prown

St. Peter. Minnesota

Nick Hoelmer

President:Rebecca M. BergmanAthletic Director:Tom BrownAssistant Athletic Director:Jared PhillipsAthletic Trainer:Troy BanseEquipment Manager:Wayne NormanSports Information Director:Ethan Armstrong

Sports Information Graduate Assistant:

GUSTAVUS ADOLPHUS COLLEGE

"Golden Gusties" 7-8-8 Overall, 4-4-6 MIAC

BETHEL

"R<mark>oy</mark>als" 3-18-2 Overall, 1-12-1 MIAC

GAME 24

BLAINE, MINN.

GAME INFORMATION

DATE: Friday, February 20

TIME: 7:00 p.m.

SITE: Blaine, Minnesota

ARENA: Bethel Ice Arena - Schwan Super Rink

WEB VIDEO: http://portal.stretchinternet.com/bethel/ LIVE STATS: http://portal.stretchinternet.com/bethel/

GAME 25

ST. PETER, MINN.

GAME INFORMATION

DATE: Saturday, February 21

TIME: 7:05 p.m.

SITE: St. Peter, Minnesota

ARENA: Don Roberts Ice Rink

WEB VIDEO: http://portal.stretchinternet.com/gac

LIVE STATS: https://gustavus.edu/athletics/hky/LIVE/xlive.htm

SETTING THE SCENE

The Gustavus Adolphus men's hockey team will cap the regular season with a home-and-home Minnesota Intercollegiate Athletic Conference series against the Royals of Bethel University this weekend.

The weekend will begin with a 7:00 p.m. game at the Bethel Ice Arena in Blaine on Friday, Feb. 20. The series and regular season will come to an end at Don Roberts Ice Rink on Saturday, Feb. 21 at 7:05 p.m.

Just like last weekend, the Gustavus men's hockey team enters the weekend with a do-or-die mentality as it pushes for a spot in the 2015 MIAC Playoffs. At 7-8-8 overall and 4-4-6 in the MIAC, the Gusties sit seventh in the conference standings with 21 points alongside Augsburg. Saint John's currently holds the fifth and final playoff spot with 24 points. A loss or a tie would like be the end of Gustavus's season. At 3-18-2 overall and 1-12-1 in the MIAC, Bethel looks to play spoiler and gash the Gusties' playoff push this weekend.

TICKET INFORMATION

Tickets for Gustavus athletic events are available for purchase prior to each home event one hour prior to the scheduled game time. Men's hockey general admission tickets are \$5 for adults, \$4 for visiting college students with ID, \$2 for ages 12-18, and free for ages 12 and under 62 and over.













MEN'S HOCKEY MEDIA CONTACT

Sports Information Director: Ethan Armstrong

Email: earmstr2@gac.edu • Cell: 320-815-2351 • Office: 507-933-7647



STATISTICAL COMPARISON

Gustavus		Bethel
2.30 (7th)	Goals For	2.30 (7th)
2.39 (3rd)	Goals Against	4.39 (9th)
13/70-18.6% (4th)	Power Play	15/99-15.2% (7th)
62/68-91.2% (1st)	Penalty Kill	73/93-78.5% (8th)
+3 (4th)	Special Teams Net	-9 (9th)
9.0 (9th)	Penalty Minutes	12.3 (2nd)

- 2014-15 overall per game averages with MIAC rank

THE SERIES

VS. BETHEL

All-Time	55-23-1
Last Meeting	L 4-2 (10-31-14)
Current Streak	L-1

Head Coach Brett Petersen

Record at Gustavus	205-156-40
vs. Bethel	9-18-9

Head Coach Charlie Burggraf

Record at Bethel	62-139-19
vs. Gustavus	5-5-0

Last Ten		5-5-0
<u>Date</u>	<u>Location</u>	<u>Result</u>
10/31/14	Blaine Minn.	L 2-4
2/22/14	Blaine, Minn.	W 1-0
2/21/14	St. Peter, Minn.	W 4-1
11/1/13	Blaine, Minn.	W 2-1
11/10/12	St. Peter, Minn.	L 0-2
11/9/12	Blaine, Minn.	L 2-3
11/12/11	Blaine, Minn.	L 2-3
11/11/11	St. Peter, Minn.	W 4-1
11/20/10	St. Peter, Minn.	W 5-4
11/19/10	Blaine, Minn.	L1-4

CAREER SCORING VS. BETHEL

Player	Games	Goals	Assists	Points
Jack Walsh	8	2	3	5
Andy Pearson	7]	4	5
Darren Lapic	7]	2	3
Sam Smith	6]	1	2
Schyler Adams	3	1	0]
Drew Aspinwall	4	0	1	1
Blake Schammel	8	2	0	2
Cory Ellis	4	1	0	1
Jared Docken	4	0	0	0
Gavin Tufte	3	0	0	0
Sam Majka	3	0	1	1
Ross Kovacs	2	0	0	0
Nate Paulsen	3	0	0	0
Tyler Lapic	4	1	0	1
Joncarlo Westerlund	ļ	Ü	0	0
Jake Bushey	ļ	0	0	0
Conor Deal]	1	0]
Tim Donohue	ļ	Ü	0	0
Sam Akins]	0	0	0
Mason Wyman	l 1	Ü	0	Ũ
Blake Barnes	I	0	0	0
Goaltending	Record	Min.	GA	Saves
John McLean	3-1-0	239:46	5	88
Erik Johnson	0-1-0	57:51	4	27

GAME NOTES

LIVE COVERAGE

Live video and live stats for Friday and Saturday night's games will be provided through

The Bethel Sports Information Department will produce the live coverage for Friday night's game at the Bethel Ice Arena.

Live Video/Stats

http://portal.stretchinternet.com/bethel/

Ethan Armstrong will be in Don Roberts Ice Rink for the live call of Friday night's game. New this season, Gustavus will provide a high definition video stream of all home games for viewing on your computer, tablet, or smart phone through GameCentral by Stretch Internet.

Live Video

http://portal.stretchinternet.com/gac/

Live Stats

https://gustavus.edu/athletics/hky/LIVE/xlive.htm

GUSTAVUS EMBARKS ON 73RD SEASON OF MEN'S HOCKEY

The Gustavus men's hockey team is in its 73rd season of existence. One of the storied programs in collegiate hockey, Gustavus has compiled an all-time record of 856-626-76 overall and 567-429-48 in the MIAC. The Gusties have won 14 MIAC Championships and earned a place in the NCAA Division III Tournament six times, which includes a runner-up finish in 2009

Gustavus first recognized a men's hockey team in 1937 when then Director of Physical Education George Myrum became interested in the sport and raised the funds to sponsor a team. The Gusties fell to Carleton in their first ever intercollegiate game in 1936. It would take until 1939, the first year Gustavus played on natural ice in the on-campus fieldhouse, for Gustavus to record the first victory in the program's history.

GUSTAVUS COACHING STAFF

Head Coach Brett Petersen is in his 15th season at the helm of the Gustavus men's hockey program. Petersen has compiled a 205-156-40 overall record in his 14-plus seasons at Gustavus. His win total at Gustavus ranks second behind legendary coach Don Roberts. He has been named MIAC Coach of the Year twice in his tenure, once in 2001-02 and again in 2009-10.

Within MIAC play, Gustavus holds a record 128-83-27 during the Petersen era. The Gusties have earned a trip to the MIAC Playoffs 13 straight seasons and have advanced to the MIAC Playoff Championship a total of six times under Petersen. Since the turn of the century, Gustavus has qualified for the NCAA Division III Tournament three times in 2009, 2010, and 2012. The Gusties advanced all the way to the NCAA Championship in 2009 where they fell to Neumann 4-1 at Herb Brooks Arena in Lake Placid, N.Y.

Petersen, a Roseville, Minn. native, received his Bachelor of Science degree in business administration from the University of Denver in 1992 and his Master of Science degree in athletic administration in 2000 from St. Cloud State.

Former men's hockey standout David Martinson is in his third season as the assistant men's hockey coach at Gustavus. A 2010 graduate and one of the most decorated hockey players to don a three crowned sweater, Martinson is a native of St. Louis Park, Minn. After being named the MIAC Player of the Year and earning All-America honors twice during his playing career, Martinson continued his education at the Bowling Green State University where he served as a graduate assistant for the men's hockey team. In the fall of 2012, David received his masters of education in sport administration.

BETHEL COACHING STAFF

Charlie Burggraf has been the head coach of the Bethel men's hockey team since 2010. Prior to taking the men's job, Burggraf served as the head coach of the Bethel women's hockey team for four years from 2006-to-2010. A native of Roseau, Minn., Burggraf played collegiate hockey at the University of North Dakota where he earned a degree in business administration/marketing in 1979.

Coach Burggraf is assisted by Tim Fisher (St. Thomas '01), Tom Stumpf, and Dan Bjornlie (Wisconsin '00).

AROUND THE GLOBE

Gustavus's 2014-15 roster features 28 players from six different states and one player from Canada. Within the United States, Minnesota (22), Alaska (1), California (1), North Dakota (1), Oklahoma (1), and Vermont (1) are represented by 27 players. Outside the U.S., the Canadian province of British Columbia is home to Sam Smith.

PRIOR EXPERIENCE

All 28 players on Gustavus's roster previously played junior hockey before beginning their collegiate careers. Thirteen of this year's Gusties are alums of the North American Hockey League (NAHL), while four played in the Superior International Junior Hockey League (SIJHL). The Eastern Junior Hockey League (EJHL), North American Tier III Hockey League (NA3HL), and Western States Hockey League (WSHL) are each represented by two players. The United States Hockey League (USHL), British Columbia Hockey League (BCHL), Central Canada Hockey League (CCHL), American West Hockey League (AWH L), and Minnesota Junior Hockey League (MNJHL) were all home to one future Gustie.



GUSTAVUS HOCKEY FACTS

GUSTAVUS HOCKEY FACTS	5
2013-14 Record: 2013-14 MIAC Record/Finish: All-Time Record: All-Time MIAC Record: MIAC Championships: Lettermen Returning/Lost: All-MIAC Honorees Returning/Lost:	16-7-4 12-3-1/Second 856-626-76 567-429-48 14 19/8 3/1
GUSTAVUS' RECORD WHEN.	
At home	4-4-5
On the road	2-3-3
Neutral Site	1-1-0
GAC scores 4 or more goals	3-0-0
GAC scores 3 goals	3-1-4
GAC scores 2 or fewer goals	2-7-4
GAC scores first Opponent scores first	5-1-3 3-7-3
GAC leads after 1st period Opponent leads after 1st period Tied after 1st period GAC leads after 2nd period Opponent leads after 2nd period Tied after 2nd period	2-2-1 2-4-2 3-2-5 5-1-1 0-5-2 2-2-5
Games decided by one goal	3-3
Games decided by two goals	2-3
Games decided by three goals	2-2
Games decided by four or more	0-0
GAC scores on the power play	2-3-3
GAC scoreless on the power play	3-5-3
GAC scores two or more PP goals	0-1-0
GAC outshoots opponent	4-6-4
GAC outshot by opponent	3-2-4
Shots equal	0-0-0
Friday	2-5-4
Saturday	4-2-4
Sunday	1-1-0
In October In November In December In January In February	0-1-0 3-2-3 0-1-1 3-4-2 1-0-1
Following a win	1-2-3
Following a loss	4-2-2
Following a tie	1-4-3

GAME NOTES

CAPTAIN'S LOG: 2014-15

The 2014-15 Gustavus men's hockey team is led by senior captains Jack Walsh (Mahtomedi, Minn.) and Tyler Lapic (New Prague, Minn.). In the 72-year history of Gustavus men's hockey, Walsh and Lapic are the 87th and 88th student-athletes to earn the right of wearing a "C" on their Gustavus sweater. Jack Walsh is the program's first two-time captain since Ross Ring-Jarvi '12 served during the 2010-11 and 2011-12 seasons.

SENIOR LEADERSHIP

Eight student-athletes are in their fourth and final season on the Gustavus men's hockey team. Sam Smith (Vancouver, B.C.), Jack Walsh, Tyler Lapic, Schyler Adams (New Prague, Minn.), Nate Paulsen (La Habra, Calif.), Andy Pearson (Burnsville, Minn.), Cory Ellis (St. Paul, Minn.), and Blake Schammel (Red Wing, Minn.) make up this year's Golden Gustie seniors. All eight have been significant contributors to the program since coming to campus in the fall of 2011.

LETTERWINNERS AND FRESH FACES

Brett Petersen returned 20 letterwinners from a 2013-14 squad that went 16-7-4 overall (12-3-1 MIAC) and advanced to the MIAC Playoff Championship for the third consecutive season. To go along with his 20 returners, coach Petersen welcomes eight new players to the team. Five of the eight fresh faces are frosh while the other three spent last season on Gustavus's junior varsity team. This season's rookies include Jake McCann (Shoreview, Minn.), Jake Bushey (Duluth, Minn.), Conor Deal (Anchorage, Alaska), Tim Donohue (Bloomington, Minn.), and Isaak Tjaden (Eagan, Minn.). Sophomores Cameron Jackson (Lakeville, Minn.), Matt Petersen (Center City, Minn.), and Mason Wyman (Burnsville, Minn.) moved up to varsity after a season on JV. McCann, Deal, Donohue, and Wyman are forwards, Bushey, Jackson, and Petersen are defenseman, and Tjaden is a goaltender.

THE LONG AND WINDING ROAD

To go along with the team's standard 16 Minnesota Intercollegiate Athletic Conference contests, this season's long and winding schedule features non-conference games against teams belonging to the MIAC, WIAC, NCHA, and NESCAC. In addition to non-league games against conference foes Bethel and St. Olaf this weekend at the MIAC Showcase, Gustavus will face UW-Stevens Point (Nov. 7) and UW-Stout (Nov. 8) of the WIAC, Lawrence (Nov. 29), Marian (Nov. 30), Finlandia (Jan. 9), and St. Scholastica (Jan. 10) of the NCHA, and Williams (Jan. 2) of the NESCAC. The Gusties will play 13 of its games at home at Don Roberts Ice Rink including non-conference bouts against Lawrence and Marian in the MIAC/NCHA Thanksgiving Showdown Nov. 29 and Nov. 30.

THE SERIES

This weekend's games will be the 80th and 81st meetings between Gustavus and Bethel in men's hockey. The Gusties hold the advantage in the all-time series with a record of 55-23-1. The two squads met in the 2014-15 season-opener at the MIAC Showcase on Oct. 31 in Blaine. The Royals came away with a 4-2 victory thanks to three unanswered goals scored within the opening 15 minutes of the game. Although Gustavus battled back to cut the lead to one down 3-2 in the third period, Bethel put to rest any comeback hopes with a late goal by Brock Raffaele at the 15:04 mark. Erik Johnson suffered the loss after allowing four goals and making 27 saves. Matt Rowe picked up the season-opening win in a 32-save effort.

ABOUT LAST WEEKEND

When last weekend began, the Gustavus men's hockey team sat in a tie for seventh place in the conference standings alongside St. Olaf with 16 points. The Gusties needed points and a loss would more than likely knock them out of playoff contention. The Tommies began the weekend ranked 15th in the country, alone atop the conference standings with 27 points, and with only one blemish on their record since the holiday break.

In Friday night's series-opener at Don Robert Ice Rink, 60 minutes of regulation and five minutes of overtime couldn't produce a winner and a shootout was needed to determine the extra point. Sam Majka provided the Gusties the shootout win after a 1-1 tie, and John McLean stopped 30-of-31 shots.

In Saturday night's series-finale at the St. Thomas Ice Arena where the Tommies boasted a record of 10-0-2 heading in weekend, the Gusties capitalized on the power play and got another standout effort by its goaltender in a 3-1 victory. Gustavus went 3-for-4 on the power play with two goals by Majka and another by Jared Docken. The Gusties scored two unanswered goals to go up 3-1 in the second and shut the Tommies down for the remainder. John McLean capped the weekend by turning away 36-of-37 shots.

SCOUTING THE ROYALS

The Bethel men's hockey team is coming off a split against Saint John's University last weekend. After beginning the year with two wins at the MIAC Showcase, the Royals didn't return to the win collum until last Friday's 2-0 victory over Saint John's in Blaine. The Johnnies bounced back and salvaged a split with a 6-3 win on Saturday night in St. Cloud.

The Royals head into the weekend with the seventh ranked offense (2.3 gpg) and the ninth ranked defense (4.39 gpg). Bethel holds a 15.2 power play percentage (7th/MIAC) and a 78.5 penalty kill percentage (8th/MIAC).

Leading the Bethel offensive is junior forward Mitch Hughes who has nine goals and 11 assists for 20 points. Junior center Brock Raffaele has 16 points on five goals and 11 assists, while freshman forward Jackson Purvis (7G, 6A) and junior forward Travis Payne (5G, 8A) each have 13 points.

Junior Matt Rowe has seen the majority of time in goal at 2-10-1 in 782:03 minutes. It was Rowe who got the win against Saint John's last weekend in a 31-save outing. He holds a goals against average of 4.14 and a save percentage of .883.



2014-15 MIAC STANDINGS

SCH00L	POINTS	MIAC	OVERALL
Concordia ^	28	8-5-3	13-8-4
St. Thomas ^	28	8-3-3	14-5-4
Hamline	25	7-4-3	11-8-4
Saint Mary's	25	7-5-2	12-9-2
Saint John's	24	7-5-2	11-7-5
Augsburg	21	7-7	10-13
Gustavus	21	4-4-6	7-8-8
St. Olaf	16	4-8-2	6-14-3
Bethel	4	1-12-1	3-18-2

AROUND THE MIAC

Friday, Feb. 20

Gustavus at Bethel | 7:00 p.m. Saint John's at St. Thomas | 7:00 p.m. Bethel at Gustavus | 7:05 p.m. Hamline at St. Thomas | 7:00 p.m. Augsburg at St. Olaf | 7:30 p.m.

Saturday, Feb. 21

Saint Mary's at Hamline | 7:00 p.m. St. Olaf at Augsburg | 7:05 p.m.

USCHO.COM DIII MEN'S POLL

No.	Team	Record	Points	Last Poll
1	Oswego (9)	17-2-3	281	2
2	Norwich (7)	21-3-1	274	1
3	Trinity (2)	19-2-1	248	4
4	Adrian (2)	19-3-3	228	5
5	Wisconsin-Stevens Point	18-5-0	221	3
6	Massachusetts-Boston	21-3-1	201	7
7	Wisconsin-River Falls	18-4-1	191	6
8	St. Norbert	17-5-2	157	8
9	Plattsburgh	17-5-1	144	9
10	Amherst	16-4-2	107	11
11	Babson	17-5-3	99	10
12	Wisconsin-Eau Claire	15-6-2	92	12
13	Hobart	18-6-0	47	NR
14	Williams	14-6-2	37	14
15	Lake Forest	14-6-5	28	13

D3HOCKEY.COM DIII TOP 15 POLL

No.	Team	Record	Points	Last Poll
1	Oswego State (13)	17-2-3	291	2
2	Adrian (3)	19-3-3	268	4
3	Norwich (3)	21-3-1	259	1
4	Trinity (Conn.) (1)	19-2-1	243	5
4 5	UW-Stevens Point	18-5-0	225	5 3
6	Mass-Boston	21-3-1	200	6
6 7 8	St. Norbert	17-5-2	162	6 8 9
8	UW-Eau Claire	15-6-2	153	
9	UW-River Falls	18-4-1	146	7
10	Plattsburgh State	17-5-1	126	10
11	Amherst	16-4-2	105	12
12	Hobart	18-6-0	75	15
13	Babson	17-5-3	63	11
14	St. Thomas	14-5-4	30	13
15	Lake Forest	14-6-5	15	14

GAME NOTES

UNREATEN IN OT

Gustavus's win over Saint Mary's on Jan. 24 was the team's first overtime victory since Nov. 8, 2014 when the Gusties came away with a 4-3 win over UW-Stout. Gustavus is now 2-0-7 in overtime games following its 1-1 draw against St. Thomas last Friday. Gustavus's last overtime loss came against the Tommies in a 4-3 defeat on Nov. 18, 2011 in Mendota Heights. Since that loss, Gustavus has compiled a record of 4-0-18 in overtime games.

In those four overtime wins, three of the team's game-winning goals have been scored in the final minute of the overtime session. Jack Walsh scored at the 4:31 mark to propel Gustavus to a 3-2 win over Augsburg on Dec. 1, 2012, Gavin Tufte scored at 4:25 in the 4-3 win over UW-Stout earlier this season, and Conor Deal provided the game-winner at 4:51 on Saturday against Saint Mary's.

With a 0-0 tie against St. Scholastica on Jan. 10, the Gustavus men's hockey team broke the program record for ties in a single season. The previous record of five draws was held by the 2011-12 team that went 17-7-5 and the 1989-90 team that went 20-6-5.

On Friday, Feb. 13, Gustavus skated to a 1-1 stalemate against St. Thomas for the team's eighth tie of the season. With eight on the year, the Gusties have broke the single season NCAA Division III tie record of seven held by UMass Dartmouth (12-8-7) in 2013, UW-Superior (19-3-7) in 2005, and UW- Stevens Point (13-13-7) in 1995. It is the most recorded ties by an MIAC team since St. Olaf went 13-9-6 during the 2011-12 campaign.

A pair of Gustavus seniors reached a significant milestone in their collegiate careers at the end of January, By skating in the team's series against Saint John's, Jack Walsh and Andy Pearson both reached the 100 career games played mark. Heading into this weekend, Walsh has skated in 103 games, while Pearson has suited up in 102. They are the first Gusties to reach 100 since Adam Smyth '14 and Zach May '14 did so last season. Dating back to the seniors on the 2009-10 team, 11 Gusties have skated in 100 or more games.

To date, Walsh and Pearson, along with Alex Altenbernd and Jeremy Hepler of St. Thomas, and John Haeg of Saint John's are the only five current players in the MIAC who belong to the century club. Walsh and Altenernd are the two most veteran players in the league with 103 games under their belts.

MCLEAN EARNS MIAC WEEKLY HONOR

John McLean was recognized as the MIAC Athlete-of-the-Week for his performance in defending the Gustie net against St. Thomas last weekend. Thanks in large part to McLean's play, the Gusties kept their playoff hopes alive with a 1-1 tie (shootout win) and 3-1 victory against the MIAC-leading Tommies. McLean allowed just two goals all weekend, finishing with 30 saves in the series-opener and 36 saves top cap the weekend on the road Saturday night. It was the third and fourth times this season that McLean has made 30 or more saves. The junior is now 4-4-3 on the year and ranks third in NCAA Division III in save percentage at .941 and seventh in goals against average at 1.68.

It's a note that has been tracked for four years but one that has never been publicly broadcast. It's a stat that you don't want to jinx and one that oftentimes generates unwarranted criticism of the individual's style of play. As this weekend's series is potentially the last in this senior's career, it is only fitting that credit is given where credit is due - despite the potential risk of a jinx. For four seasons beginning in 2011, the "penalty/minutes" category in 102 box scores has been blank next to No. 22 Andy Pearson. In the 102 games Pearson has skated in while donning a three-crowned sweater, not once has the forward been sent to the penalty box. Although his 5-10, 180-pound frame would suggest otherwise, Pearson is a grinder who is constantly on the boards, in the mix of puck battles, and causing havoc with his forecheck. Despite that physicality, he has never been charged with a penalty. Not once. A questionable trip, slight hold, or high stick have ever been called on the Bursnville product. There are no NCAA Division III records that track the fewest amount of penalties in a career, so we are left to speculate. No current player in the MIAC can boast such a claim, and within Gustavus men's hockey history, John Gambucci (1979-80) is the only skater to even justify a mention. Gambucci, however, played in 46 career games, 56 less than Pearson.

KILLED OR BE KILLED

After giving up power play goals in back-to-back weekends against Saint Mary's and Saint John's, Gustavus has negated eight straight penalties over the past three games. The Gusties have led the MIAC on the penalty kill all season and now enter the final weekend of the regular season ranked second in the country 91.2-percent (62-68). It is Gustavus's best kill-rate since the turn of the century.

SENIOR SEND OFF

As is tradition on the hill, the final home game of the regular season is designated as Senior Night and a special tribute is made to the individuals who have dedicated themselves to Gustavus hockey the past four years. This year, the athletics department, head coach Brett Petersen, parents, and fans salute the eight student-athletes who have represented the men's hockey program with pride and class throughout their collegiate careers. Student-athletes honored tonight for their years of commitment include Sam Smith (Vancouver, B.C.), Jack Walsh (Mahtomedi, Minn.), Tyler Lapic (New Prague, Minn.) Schyler Adams (New Prague, Minn.), Nate Paulsen (La Habra, Calif.), Andy Pearson (Burnsville, Minn.), Cory Ellis (St. Paul, Minn.) and Blake Schammel (Red Wing, Minn.) Entering the weekend, this group of Gustavus seniors has compiled a record of 57-30-20 overall and 33-17-12 in the MIAC. It has appeared in the MIAC Playoff Championship the past three seasons with a title coming in 2012 and a subsequent trip to the NCAA Tournament the same year.



HEAD COACH BRETT PETERSEN

15th Season 205-156-40 at Gustavus Office: 507-933-7615

Email: bpeters4@gustavus.edu

Brett Petersen is in his 15th season as the head coach of the Gustavus Adolphus men's hockey team.

The 2013-14 Gustavus men's hockey team posted its best finish in the conference standings since the 2009-10 season and made it back to the MIAC Playoff Championship for the third straight year after what was the team's seventh consecutive winning season. Gustavus finished second in the MIAC with 38 points after going 12-3-1 within conference play. After defeating Saint John's 3-2 in the MIAC Playoff Semifinals at Don Roberts Ice Rink, the Gusties saw their season end with a 2-1 loss to St. Thomas in front of a capacity crowd at the St. Thomas Ice Arena in the MIAC Playoff Championship. Head Coach Brett Petersen's club finished the year 16-7-4 overall, reaching the 15-win mark for the sixth straight season.

Gustavus had a strong showing in the MIAC's postseason awards last season with three players taking home all-conference honors. Gusties featured on the 20-player All-Conference Team included senior forward Corey Leivermann (North Mankato, Minn.), sophomore goaltender John McLean (Eagan, Minn.), and senior forward Adam Smyth (Burnsville, Minn.). Smyth earned all-conference marks for the second straight year, while Leivermann and McLean were both first time recipients. Corey Leivermann shared the MIAC scoring title after scoring 19 points off a league-leading 12 goals and seven assists inside conference play.

In his 15-plus seasons behind the Gustavus bench, Petersen has compiled a 205-156-40 overall record. His win total at Gustavus ranks second behind legendary coach Don Roberts. He has been named MIAC Coach of the Year twice, once in 2001-02 after helping the Gusties make the jump from ninth place the year before to a second place finish in the conference, and again in 2009-10 after leading the Gusties to their first MIAC Title since 1993. While at Gustavus, Petersen has worked with 18 All-Conference players, three MIAC Player of the Year recipients, eight AHCA All-Americans and one National Player of the Year (David Martinson, 2010).

Within MIAC play, Gustavus holds a record 128-83-27 during the Petersen era. The Gusties have earned a trip to the MIAC Playoffs 13 straight seasons and have advanced to the MIAC Playoff Championship a total of six times under Petersen. Since the turn of the century, Gustavus has qualified for the NCAA Division III Tournament three times in 2009, 2010, and 2012. The Gusties advanced all the way to the NCAA Championship in 2009 where they fell to Neumann 4-1 at Herb Brooks Arena in Lake Placid, N.Y.

Petersen, a Roseville, Minnesota native, started his coaching career with the St. Paul Vulcans of the United States Hockey League (USHL) from 1992-1994. He was named assistant coach at St. Cloud State University of the Western Collegiate Hockey Association (WCHA) in the spring of 1994. During his six years at St. Cloud State, he coordinated the recruiting process for head coach Craig Dahl, while also being closely involved with practice planning, player development and bench coaching.

In the classroom, Petersen received his Bachelor of Science degree in business administration from the University of Denver in 1992 and his Master of Science degree in athletic administration in 2000 from St. Cloud State. He was a four-year letter winner in hockey while at Denver and was named to the WCHA All-Academic team for three years. Petersen served as the team's assistant captain during his junior and senior seasons.

Petersen had the opportunity to represent USA Hockey on several difference occasions during his playing career including the U.S. Olympic Festival in Oklahoma City in 1990 and the World University Games in Sapporo, Japan in 1991. He was drafted by the Calgary Flames of the National Hockey League (NHL), but did not play professional hockey.

Along with this coaching duties at Gustavus, Petersen's responsibilities include managing Lund Arena, the College's multi-purpose facility that houses the ice sheet from October through March for team practices and games. The facility is then used for physical education classes, concerts and conventions the rest of the year.

Brett lives in St. Peter with his wife, Linda, and their daughters, Katherine and Natalie.

	THE PETERS	EN FILE			
Hometown	Coaching	Year	Overall	MIAC	Finish
• Roseville, Minnesota	• 1992-94 - Assistant Coach, St. Paul Vulcans (USHL)	2000-01 2001-02 2002-03	6-16-3 14-9-4 14-12-1	3-11-2 9-4-4 8-7-1	9th 2nd 4th
Education • Bachelor's Degree: Business	• 1994-00 - Assistant Coach, St. Cloud State (WCHA)	2003-04 2004-05	12-11-3 10-14-1	9-5-2 7-8-1	3rd T-5th
Administration (Denver '92) • Master's Degree: Sport Administration (St. Cloud State '00)	Coaching Awards • MIAC Coach of the Year - 2002, 2010	2005-06 2006-07 2007-08 2008-09	14-11-1 11-13-2 13-12-1 19-11-0	9-7-0 9-6-1 10-6-0 10-6-0	5th 5th 4th T-2nd
Family • Wife, Linda; daughters Katherine and	NCAA Appearances • 2009, 2010, 2012	2009-10 2010-11 2011-12 2012-13	20-7-2 15-10-2 17-7-5 17-8-3	12-2-2 8-6-2 8-5-3 9-5-2	1st T-4th 2nd 4th
Natalie.	MIAC Titles • 2010	2013-14 2014-15 TOTALS	16-7-4 7-8-8 205-156-40	12-3-1 4-4-6 128-83-27	2nd



GAME 2014-15 GUSTAVUS TEAM SUPERLATIVES

Largest Margin of Victory: 3 (2x), most recent 3-0 win vs. Augsburg (Jan. 17)

Largest Margin of Defeat: 3 (2x), most recent 3-0 vs. Saint Mary's (Jan. 23)

Most Goals, Game: 6, 6-3 win vs. St. Olaf (Nov. 2)

Most Goals, 1st Period: 2 (2x), most recent 3-2 loss vs. Williams (Jan. 2)

Most Goals, 2nd Period: 3, 6-3 win vs. St. Olaf (Nov. 2)

Most Goals, 3rd Period: 3, 6-3 win vs. St. Olaf (Nov. 2)

Most Goals Allowed, 1st Period: 3, 4-2 loss vs. Bethel (Oct. 31)

Most Goals Allowed, 2nd Period: 2 (4x), most recent 4-2 loss vs. St. Olaf (Dec. 6)

Most Goals Allowed, 3rd Period: 3, 3-3 tie vs. Concordia (Nov. 15)

Most Shots, Game: 45 (3x), most recent 2-1 win vs. Saint Mary's (Jan. 24)

Most Shots, 1st Period: 17, 2-1 loss vs. Marian (Nov. 30)

Most Shots, 2nd Period: 19, 2-1 win vs. Saint Mary's (Jan. 24)

Most Shots, 3rd Period: 16, 4-2 loss vs. St. Olaf (Dec. 6)

Most Shots, OT: 7, 4-3 win vs. UW-Stout (Nov. 8)

Most Shots Allowed, Game: 39, 0-0 tie vs. St. Scholastica (Jan. 10)

Most Shots Allowed, 1st Period: 15, 3-2 loss vs. Williams (Jan. 2)

Most Shots Allowed, 2nd Period: 18, 2-1 win vs. Concordia (Nov. 14)

Most Shots Allowed, 3rd Period: 16, 0-0 tie vs. St. Scholastica (Jan. 10)

Most Shots Allowed, OT: 4, 3-3 tie vs. St. Olaf (Dec. 5)

Fewest Shots, Game: 15, 2-1 win vs. Concordia (Nov. 14)

Fewest Shots, Regulation Period: 3 (2x), second period of 2-1 win vs. Concordia (Nov. 14)

Fewest Shots, 1st Period: 4 (2x), most recent 3-3 tie vs. Concordia (Nov. 15)

Fewest Shots, 2nd Period: 3, 2-1 win vs. Concordia (Nov. 14)

Fewest Shots, 3rd Period: 4, 2-1 loss vs. Marina (Nov. 30)

Fewest Shots, OT: 0, 3-3 tie vs. Concordia (Nov. 15)

Fewest Shots Allowed, Game: 14, 4-2 win vs. Finlandia (Jan. 9)

Fewest Shots Allowed, Regulation Period: 2, first period of 2-1 win vs. Concordia (Nov. 14)

Fewest Shots Allowed, 1st Period: 2, 2-1 win vs. Concordia (Nov. 14)

Fewest Shots Allowed, 2nd Period: 6 (2x), 3-0 win vs. Augsburg (Jan. 17)

Fewest Shots Allowed, 3rd Period: 3, 3-3 tie vs. Lawrence (Nov. 29)

Fewest Shots Allowed, OT: 0 (2x), most recent 2-2 tie vs. Hamline (Nov. 22)

Most PIM, Game: 42, 4-3 win vs. UW-Stout (Nov. 8)

Most Opponent PIM, Game: 55, 4-3 win vs. UW-Stout (Nov. 8)

Most Combined PIM: 76, 4-3 win vs. UW-Stout (Nov. 8)

Fewest PIM, Game: 4 (3x), most recent 3-0 loss vs. Saint Mary's (Jan. 23)

Fewest Opponent PIM, Game: 2, 2-1 win vs. Concordia (Nov. 14)

Fewest Combined PIM, Game: 6, 2-1 win vs. Concordia (Nov. 14)

Most PPG, Game: 2, 5-3 loss vs. Augsburg (Jan.

Best PP, Game: 3-4, 3-1 win vs. St. Thomas (Feb. 14)

Most PP Opportunities, Game: 5 (2x), most recent 4-2 loss vs. St. Olaf (Dec. 6)

Best PK: 5-5 (2x), most recent 0-0 tie vs. St. Scholastica (Jan. 10)

Most Opponent PPG, Game: 1 (6x), most recent 1-1 tie vs. Saint John's (Jan. 30)

Most Opponent PP Opportunities, Game: 5 (2x), most recent 0-0 tie vs. St. Scholastica (Jan. 10)

Best Opponent PK: 5-5 (2x), most recent 4-2 loss vs. St. Olaf (Dec. 6)



2014-15 GUSTAVUS MEN'S HOCKEY ROSTER

<u>NO.</u>	<u>NAME</u>	<u>YR</u>	<u>POS</u>	<u>HGT</u>	<u>WGT</u>	HOMETOWN	HIGH SCHOOL	LAST TEAM
1	John McLean	Jr.	G	6-8	220	Eagan, Minn.	Minehaha Academy	Wisconsin Wilderness (SIJHL)
2	Sam Smith	Sr.	D	5-11	205	Vancouver, B.C.	Flower Mound	Valley Jr. Warriors (EHL)
3	Jared Docken	So.	D	5-10	175	Northfield, Minn.	Northfield	Brookings Blizzard (NAHL)
4	Jack Walsh ^C	Sr.	F	6-3	200	Mahtomedi, Minn.	Mill-Murray	Austin Bruins (NAHL)
5	Drew Aspinwall	So.	D	6-1	195	Maple Grove, Minn.	Maple Grove	Fresno Monsters (NAHL)
6	Tyler Lapic ^C	Sr.	F	6-2	200	New Prague, Minn.	New Prague	Wisconsin (WCHA)
7	Schyler Adams	Sr.	F	5-9	185	New Prague, Minn.	New Prague	Owatonna Express (NAHL)
9	Jake McCann	Fr.	F	5-9	165	Shoreview, Minn.	Roseville	Minot Minotauros (NAHL)
10	Gavin Tufte	Jr.	F	6-0	220	Blaine, Minn.	Blaine	UW-Stout (WIAC)
11	Jake Bushey	Fr.	D	6-0	180	Duluth, Minn.	Duluth Marshall	Fairbanks Ice Dogs (NAHL)
12	Conor Deal	Fr.	F	5-11	185	Anchorage, Alaska	Polaris K-12 School	Kenai River Brown Bears (NAHL)
13	Cameron Jackson	So.	D	6-1	190	Lakeville, Minn.	Lakeville South	Fort Frances Lakers (SIJHL)
14	Tim Donohue	Fr.	F	5-11	195	Bloomington, Minn.	Jefferson	Minot Minotauros (NAHL)
15	Matt Petersen	So.	D	5-11	180	Center City, Minn.	Chisago Lakes	Granite City Lumberjacks (NA3HL)
16	Darren Lapic	Jr.	F	6-2	210	New Prague, Minn.	New Prague	Odessa Jackalopes (NAHL)
17	Sam Akins	So.	F	6-2	205	Stowe, Vt	Northwood	Dallas Ice Jets (WSHL)
18	Colin Hernon	Fr.	F	5-11	180	Bloomington, Minn.	Jefferson	Minnesota Magicians (NAHL)
19	Sam Majka	So.	F	6-0	190	Wayz <mark>ata, Minn.</mark>	Wayzata	Coquitlam Express (BCHL)
20	Nate Paulsen	Sr.	D	6-2	195	La Habr <mark>a, Calif.</mark>	La Habra	Wisconsin Wilderness (SIJHL)
21	Mason Wyman	So.	F	6-3	210	Burnsville, Minn.	Burnsville	Minnesota Flying Aces (NA3HL)
22	Andy Pearson	Sr.	F	5-10	180	Burnsville, Minn.	Burnsville	Alaska Avalanche (NAHL)
23	Blake Barnes	So.	D	5-11	175	Broken Arrow, <mark>Okla.</mark>	Shattuck-St. Mary's	Valley Jr. Warriors (EHL)
24	Cory Ellis	Sr.	F	6-2	215	St. Paul, Minn.	St. Paul Johnson	Austin Bruins (NAHL)
25	Ross Kovacs	So.	D	6-3	215	Dickinson, N.D.	Dickinson	Hawkesbury Hawks (CCHL)
26	Blake Schammel	Sr.	F	5-10	190	Red Wing, Minn.	Red Wing	Bismarck Bobcats (NAHL)
27	Joncarlo Westerlund	So.	F	5-11	185	Baudette, Minn.	Lake of the Woods	Dallas Ice Jets (WSHL)
30	Isaak Tjaden	Fr.	G	5-9	155	Eagan, Minn.	Northfield	Billings Bulls (AWHL)
35	Erik Johnson	So.	G	6-1	180	Rice, Minn.	Sauk Rapids-Rice	Rochester Ice Hawks (MNJHL)

HEAD COACH: Brett Petersen (15th Season)

ASSISTANT COACH: David Martinson

C: Denotes Captain



2014-15 GUSTAVUS MEN'S HOCKEY PRONUNCIATION GUIDE



FRONT ROW (L TO R) | Erik Johnson, Andy Pearson, Sam Smith, Nate Paulsen, Tyler Lapic, Jack Walsh, Cory Ellis, Blake Schammel, Schyler Adams, John McLean

SECOND ROW (L TO R) | Head Coach Brett Petersen, Cameron Jackson, Darren Lapic, Ross Kovacs, Mason Wyman, Sam Akins, Gavin Tufte, Drew Aspinwall, Sam Majka, Isaak Tjaden, Assistant Coach David Martinson

TOP ROW (L TO R) | Student Manager Andy Regner, Jake McCann, Joncarlo Westerlund, Coin Hernon, Blake Barnes, Jake Bushey, Tim Donohue, Matt Petersen, Conor Deal, Jared Docken

PRONUNCIATION GUIDE

7	Schyler Adams (SKY-ler)	19	Sam Majka (MAY-kuh)
10	Gavin Tufter (TUFF-tee)	21	Mason Wyman (WHY-man)
11	Jake Bushey (BUSH-ie)	25	Ross Kovacs (COE-vacks)
14	Tim Donohue (DONNA-hue)	26	Blake Schammel (SHAM-el)
17	Sam Akins (A (as in acorn)-kins)	30	Isaak Tjaden (CHAY-den)
25	Ross Kovacs (COE-vacks)		(CH as in church)



2014-15 INDIVIDUAL GAME HIGHS



No. 1 John McLean


Fewest Goals: 0 (2x), last Jan. 17 vs.

Augsburg

Most Saves: 39, Jan. 10 vs. St. Scholastica **Most Minutes:** 65 (3x), last Feb. 13 vs. St.

Thomas

Winning-Streak: 1



No. 5

Drew Aspinwall

Goals: 1 (2x), last Dec. 5 vs. St. Olaf **Assists:** 2, Nov. 2 vs. St. Olaf

Points: 2, Nov. 2 vs. St. Olaf

Plus/Minus: +2, Jan. 17 vs. Augsburg PlM: 2 (3x), last Feb. 13 vs. St. Thomas Shots On Goal: 7. Jan. 31 vs. Saint John's



No. 2 Sam Smith Goals: N/A

Assists: 1 (3x), last Jan. 13 vs. St. Thomas **Points:** 1 (3x), last Jan. 13 vs. St. Thomas **Plus/Minus:** +2, Nov. 8 vs. UW-Stout **PIM:** 2 (7x), last Jan. 24 vs. Saint Mary's **Shots On Goal:** 4. Nov. 29 vs. Lawrence



<u>No. 6</u>

Tyler Lapic

Goals: 2, Nov. 22 vs. Hamline

Assists: 1 (5x), last Feb. 14 vs. St. Thomas

Points: 2, Nov. 22 vs. Hamline

Plus/Minus: +1 (5x), last Jan. 24 vs. Saint

Mary's

PIM: 4 (2x), last Jan. 2 vs. Williams **Shots On Goal:** 6 (2x), Nov. 22 vs. Hamline

last Jan. 24 vs. Saint Mary's



No. 3 Jared Docken

Goals: 1, Feb. 14 vs. St. Thomas

Assists: 1 (4x), last Jan. 31 vs. Saint John's **Points:** 1 (5x), last Feb. 14 vs. St. Thomas **Plus/Minus:** +1 (5x), last Jan. 17 vs. Augsburg

PIM: 2, Nov. 7 vs. UW-Stevens Point **Shots On Goal:** 4, Nov. 8 vs. UW-Stout



No. 7

Schyler Adams


Goals: 1 (2x), last Jan. 31 vs. Saint John's **Assists:** 1 (4x), last Jan. 31 vs. Saint John's

Points: 2, Jan. 31 vs. Saint John's

Plus/Minus: +2 (2x), last Jan. 31 vs. Saint John's

PIM: 2, Jan. 30 vs. Saint John's **Shots On Goal:** 4 (4x), last Jan. 17 vs.

Augsburg



No. 4 Jack Walsh

Goals: 1 (3x), last Jan. 30 vs. Saint John's

Assists: 3, Dec. 5 vs. St. Olaf **Points:** 3, Dec. 5 vs. St. Olaf

Plus/Minus: +1 (5x), Jan. 30 vs. Saint John's **PIM:** 2 (8x), last Jan. 24 vs. Saint Mary's **Shots On Goal:** 4 (4x), last Feb. 14 vs. St.

Thomas



No. 9

Jake McCann

Goals: 1. Nov. 29 vs. Lawrence

Assists: 1 (3x), last Jan. 17 vs. Augsburg

Points: 2, Nov. 29 vs. Lawrence Plus/Minus: +2, Nov. 29 vs. Lawrence PIM: 2 (2x), last Nov. 14 vs. Concordia Shots On Goal: 3, Nov. 29 vs. Lawrence



2014-15 INDIVIDUAL GAME HIGHS



No. 10 Gavin Tufte

Goals: 1 (4x), last Jan. 9 vs. Finlandia Assists: 1 (3x), last Dec. 6 vs. St. Olaf Points: 2, Nov. 2 vs. St. Olaf

Plus/Minus: +2 (2x), last Jan. 9 vs. Finlandia

PIM: 2 (2x), last Dec. 6 vs. St. Olaf

Shots On Goal: 4 (2x), Nov. 8 vs. UW-Stout



No. 14 Tim Donohue Goals: N/A

Assists: 2, Nov. 15 vs. Concordia Points: 2. Nov. 15 vs. Concordia

Plus/Minus: +2 (3x), last Jan. 9 vs. Finlandia PIM: 4 (2x), last Feb. 14 vs. St. Thomas **Shots On Goal:** 4 (3x), last Dec. 5 vs. St. Olaf



No. 11 Jake Bushey


Goals: 2, Nov. 2 vs. St. Olaf

Assists: 2 (2x), last Feb. 14 vs. St. Thomas **Points:** 3 (2x), last Jan. 16 vs. Augsburg Plus/Minus: +2, Jan. 17 vs. Augsburg

PIM: 15, Nov. 8 vs. UW-Stout

Shots On Goal: 5 (3x), last Jan. 31 vs. Saint

John's



No. 15

Matt Petersen Goals: N/A Assists: N/A Points: N/A Plus/Minus: N/A PIM: N/A



No. 12

Conor Deal

Goals: 2, Jan. 9 vs. Finlandia

Assists: 2 (3x), last Feb. 14 vs. St. Thomas **Points:** 3 (2x), last Jan. 16 vs. Augsburg Plus/Minus: +3, Jan. 9 vs. Finlandia PIM: 2 (4x), last Jan. 24 vs. Saint Mary's **Shots On Goal:** 6, Jan. 17 vs. Augsburg



No. 16

Darren Lapic

Goals: 1 (4x), last Feb. 13 vs. St. Thomas **Assists:** 1 (3x), last Jan. 30 vs. Saint John's **Points:** 1 (7x), last Feb. 13 vs. St. Thomas Plus/Minus: +2, Jan. 31 vs. Saint John's

PIM: 15. Nov. 8 vs. UW-Stout

Shots On Goal: 8. Jan. 10 vs. St. Scholastica



No. 13

Cameron Jackson Goals: 1, Nov. 2 vs. St. Olaf **Assists:** 1, Nov. 14 vs. Concordia **Points:** 1 (2x), last Nov. 14 vs. Concordia Plus/Minus: +3, Nov. 2 vs. St. Olaf

PIM: 2. Dec. 6 vs. St. Olaf

Shots On Goal: 2 (4x), last Nov. 29 vs.

Lawrence



No. 17

Sam Akins Goals: N/A Assists: N/A Points: N/A

Plus/Minus: +1, Nov. 2 vs. St. Olaf

PIM: N/A

Shots On Goal: 2, Nov. 2 vs. St. Olaf



2014-15 INDIVIDUAL GAME HIGHS



No. 18 Colin Hernon Goals: 1, Nov. 2 vs. St. Olaf

Assists: N/A

Points: 1, Nov. 2 vs. St. Olaf

Plus/Minus: +2, Jan. 9 vs. Finlandia

PIM: 2, Nov. 21 vs. Hamline

Shots On Goal: 5 (2x), last Jan. 23 vs. Saint

Mary's



No. 22
Andy Pearson
Goals: 1 (3x), last Dec. 6 vs. St. Olaf
Assists: 1 (5x), last Nov. 29 vs. Lawrence
Points: 2, Nov. 29 vs. Lawrence
Plus/Minus: +3, Nov. 2 vs. St. Olaf

PIM: N/A

Shots On Goal: 6, Nov. 29 vs. Lawrence



No. 19 Sam Majka

Goals: 2, Feb. 14 vs. St. Thomas **Assists:** 1 (2x), Jan. 17 vs. Augsburg **Points:** 2, Feb. 14 vs. St. Thomas

Plus/Minus: +1 (3x), last Jan. 17 vs. Augsburg **PIM:** 2 (4x), last Jan. 31 vs. Saint John's **Shots On Goal:** 5, Jan. 24 vs. Saint Mary's



No. 23 Blake Barnes Goals: N/A

Assists: 1, Jan. 9 vs. Finlandia **Points:** 1, Jan. 9 vs. Finlandia **Plus/Minus:** +2, Jan. 9 vs. Finlandia **PIM:** 2 (2x), last Jan. 9 vs. Finlandia

Shots On Goal: 1 (3x), last Nov. 30 vs. Marian



Nate Paulsen

Goals: 1, Jan. 9 vs. Finlandia
Assists: 1, Jan. 9 vs. Finlandia
Points: 2, Jan. 9 vs. Finlandia
Plus/Minus: +2, Jan. 9 vs. Finlandia
PIM: 2 (2x), last Jan. 31 vs. Saint John's

Shots On Goal: 6, Feb. 14 vs. St. Thomas

ucx (:/

No. 24 Corv Ellis

Goals: 1, Dec. 5 vs. St. Olaf

Assists: 1 (7x), last Jan. 31 vs. Saint John's

Points: 2, Dec. 5 vs. St. Olaf

Plus/Minus: +2 (2x), last Jan. 31 vs. Saint

John's

PIM: 2. Dec. 6 vs. St. Olaf

Shots On Goal: 4, Dec. 5 vs. St. Olaf




No. 21

Mason Wyman Goals: N/A Assists: N/A Points: N/A

Plus/Minus: 0 (3x), last Jan. 31 vs. Saint John's

PIM: 2, Nov. 15 vs. Concordia **Shots On Goal:** 2, Oct. 31 vs. Bethel



No. 25

Ross Kovacs Goals: N/A Assists: N/A Points: N/A

Plus/Minus: +1 (3x), last Nov. 21 vs. Hamline

PIM: 4, Dec. 6 vs. St. Olaf

Shots On Goal: 2 (3x), last Nov. 21 vs.

Hamline



2014-15 INDIVIDUAL GAME HIGHS



No. 26 Blake Schammel

Goals: 2, Nov. 15 vs. Concordia

Assists: 1 (4x), last Feb. 14 vs. St. Thomas

Points: 3, Nov. 15 vs. Concordia

Plus/Minus: +2 (2x), last Jan. 2 vs. Williams PIM: 2 (3x), last Nov. 30 vs. Marian **Shots On Goal:** 6 (2x), Nov. 21 vs. Hamline



No. 30 Isaak Tjaden

Fewest Goals: 2, Nov. 30 vs. Marian Most Saves: 21, Nov. 30 vs. Marian **Most Minutes:** 58:58, Nov. 30 vs. Marian

Winning-Streak: N/A



No. 27 Joncarlo Westerlund Goals: 1, Nov. 21 vs Hamline Assists: 1, Nov. 22 vs Hamline **Points:** 1 (2x), last Nov. 22 vs Hamline Plus/Minus: +1 (2x), last Nov. 22 vs. Hamline

PIM: N/A

Shots On Goal: 3 (2x), last Dec. 6 vs. St. Olaf



No. 35 Erik Johnson

Fewest Goals: 1, Nov. 14 vs. Concordia Most Saves: 32. Nov. 8 vs. UW-Stout **Most Minutes:** 65:00 (5x), last Dec. 5 vs.

St. Olaf

Winning-Streak: 1





2014-15 COMBINED STATISTICS

Gustavus Adolphus Hockey Gustavus Adolphus Combined Team Statistics (as of Feb 19, 2015) All games

	Date	Opponent		Score	Att.
	Oct 31	vs Bethel University	L	2-4	300
	Nov 02	vs St. Olaf College	W	6-3	100
	Nov 07	#2 UW-STEVENS POINT	L	1-4	515
	Nov 08	UW-STOUT	Wot	4-3	535
*	Nov 14	at Concordia-M'head	W	2-1	317
*	Nov 15	at Concordia-M'head	To2	3-3	253
*	Nov 21	at Hamline	Tot	3-3	475
*	Nov 22	HAMLINE	To2	2-2	541
	Nov 29	LAWRENCE	Tot	3-3	234
	Nov 30	MARIAN	L	1-2	186
*	Dec 05	ST. OLAF COLLEGE	Tot	3-3	502
*	Dec 06	at St. Olaf College	L	2-4	492
	Jan 02	#14 WILLIAMS COLLEGE	L	2-3	197
	Jan 09	FINLANDIA UNIVERSITY	W	4-2	357
	Jan 10	ST. SCHOLASTICA	Tot	0-0	359
*	01/16/15	at Augsburg College	L	3-5	417
*	Jan 17	AUGSBURG COLLEGE	W	3-0	407
*	Jan 23	at Saint Mary's	L	0-3	317
*	Jan 24	SAINT MARY'S	Wot	2-1	403
*	Jan 30	at Saint John's Univ.	Tot	1-1	773
*	Jan 31	SAINT JOHN'S UNIV.	L	2-3	241
*	Feb 13	ST. THOMAS	To2	1-1	561
*	Feb 14	at UST-MEN	W	3-1	275
	EAM STATIS		GAC		OPP
	HOT STATIS		50.750		FF 007
	Goals-Shot a	ttempts	53-758		55-667
	Shot pct.		.070		.082
	Goals/Game		2.3		2.4
	Shots/Game OWER PLAY	/C	33.0		29.0
			13-65		5-64
	Goals-Power		.200		.078
	Conversion F Shot Attempt		.200		93
	Shot Percent		.137		.054
	HORT-HAND		.137		.034
	Goals-Shot a		2-14		6-23
	Shot Percent		.143		.261
	OAL BREAK		. 143		.201
	Power Play	DOWN	13		5
	Short-handed	1	2		6
	Empty net	•	2		2
	Penalty		0		0
	Jnassisted		2		5
	Overtime		2		0
	Shootout		0		0
	Delayed Pena	altv	0		0
	ENALTIES	uny	Ū		J
	Number		92		94
	Vinutes		206		251
	Penalties/Ga	me	4.0		4.1
-	Pen minutes/		9.0		10.9
	ACEOFFS (V		805-748		748-805
	aceoff W-L		.518		.482
	HOOTOUTS		6-20		7-20
0		(0 20		, 20

Red	cord:	Over	all		Hon	1е		Away	- 1	Neutra	ı
ALL	GAMES	7-8-	8		4-4-	.5		2-3-3		1-1-0	
CO	NFERENCE	4-4-	6		2-1-	.3		2-3-3		0-0-0	
NO	N-CONFERENCE	3-4-	2		2-3-	-2		0-0-0		1-1-0	
##	Player		gp	~	а	pts	sh	ch%	pen-min	рр	sh
12	Conor Deal		<u>яр</u> 23	g 9	9	18	65	.138	4-8	1	0
11	Jake Bushey		22	5	9	14	43	.116	6-23	3	0
26	Blake Schammel		22	6	4	10	50	.120	3-6	3	0
			21	4	5	9	60	.067	11-22	1	1
6 22	Tyler Lapic Andy Pearson		23	3	5	8	52	.058	0-0	0	0
24	Cory Ellis		22	1	7	8	27	.037	1-2	0	0
	,				3					1	0
16	Darren Lapic		21	4		7	60	.067	12-35		
10	Gavin Tufte		16	4	3	7	31	.129	2-4	0	0
4	Jack Walsh		23	3	4	7	41	.073	9-18	0	0
7	Schyler Adams		16	2	5	7	25	.080	1-2	0	0
5	Drew Aspinwall		23	2	5	7	46	.043	3-6	1	1
14	Tim Donohue		23	0	7	7	38	.000	14-28	0	0
19	Sam Majka		20	3	2	5	53	.057	4-8	2	0
3	Jared Docken		23	1	4	5	23	.043	2-4	1	0
9	Jake McCann		14	1	3	4	11	.091	2-4	0	0
2	Sam Smith		23	0	3	3	27	.000	7-14	0	0
13	Cameron Jackson		13	2	0	2	12	.167	1-2	0	0
20	Nate Paulsen		11	1	1	2	33	.030	2-4	0	0
27	Joncarlo Westerlund		10	1	1	2	12	.083	0-0	0	0
18	Colin Hernon		15	1	0	1	30	.033	1-2	0	0
23	Blake Barnes		7	0	1	1	3	.000	2-4	0	0
17	Sam Akins		3	0	0	0	3	.000	0-0	0	0
25	Ross Kovacs		17	0	0	0	11	.000	4-8	0	0
21	Mason Wyman		5	0	0	0	2	.000	1-2	0	0
	Total	-	23	53	81	134	758	.070	92-206	13	_ 2
	Opponents		23	55	80	135	667	.082	94-251	5	6
	Орропопо		20	00	00	100	001	.002	0+ Z01	Ū	U
##_	Goalie	gp		min	ga		aavg	saves	save%	w-l-t	
1	John McLean	11	(581:40	19		1.67	304	.941	4-4-3	
30	Isaak Tjaden	1		58:58	2		2.04	21	.913	0-1-0	
35	Erik Johnson	12	(584:41	32		2.80	287	.900	3-3-4	
TM	EMPTY NET	7		8:57	2		-	0	.000	0-0-0	
	Total	23		434:16	55		2.30	612	.918	7-8-7	7
	Opponents	23	14	434:16	53		2.22	705	.930	8-7-7	7
Att	endance Summary					GA	С	(Opponent		
Tot						503			3319		
	es/Avg Per Date					13/38			8/415		
	utral Site #/Avg					2/20			0,		
Cc	ala bu Dariad			01	01		т.	ntol .			
	als by Period		st 5	2nd 19	3rd	<u>от</u> 2		otal 52			
	stavus Adolphus				17			53			
Οp	ponents	2	21	14	20	0		55			
	ots by Period		st	2nd	3rd	ОТ		otal			
	stavus Adolphus	23		264	232	30		758			
Op	ponents	21	15	240	195	17	(667			

Total

612

705

17

Saves by Period

Gustavus Adolphus

Opponents

1st

194 226 175

217 245 215 28



2014-15 TEAM STATISTICS

Gustavus Adolphus Hockey Gustavus Adolphus Overall Team Statistics (as of Feb 19, 2015) All games

Overall: 7-8-8 Conf: 4-4-6 Home: 4-4-5 Away: 2-3-3 Neut: 1-1-0

TEAM STATISTICS	GAC	OPP
SHOT STATISTICS		
Goals-Shot attempts	53-758	55-667
Shot pct.	.070	.082
Goals/Game	2.3	2.4
Shots/Game	33.0	29.0
Assists	81	80
POWER PLAYS		
Goals-Power Plays	13-65	5-64
Conversion Percent	.200	.078
Shot Attempts	95	93
Shot Percent	.137	.054
SHORT-HANDED		
Goals-Shot attempts	2-14	6-23
Shot Percent	.143	.261
GOAL BREAKDOWN		
Total Goals	53	55
Power Play	13	5
Short-handed	2	6
Empty net	2	2
Penalty	0	0
Unassisted	2	5
Overtime	2	0
Shootout	0	0
Delayed Penalty	0	0
PENALTIES	•	
Number	92	94
Minutes	206	251
Penalties/Game	4.0	4.1
Pen minutes/Game	9.0	10.9
Minor	88	83
Major	2	5
10-minute Misconduct	0	1
Game Misconduct	0	2
Gross Misconduct	0	0
Match	2	3
FACEOFFS (W-L)	805-748	748-805
Faceoff W-L Pct.	.518	.482
SHOOTOUTS (Made-Att)	6-20	7-20
ATTENDANCE	0-20	7-20
Total	5038	3319
Dates/Avg Per Date	13/388	8/415
Neutral Site #/Avg	2/200	0/413
Neutral Site #/Avy	2/200	

Goals by Period	1st	2nd	3rd	ОТ	Total
Gustavus Adolphus	15	19	17	2	53
Opponents	21	14	20	0	55

Shots by Period	1st 2nd 3rd	ОТ	Total
Gustavus Adolphus	232 264 232	30	758
Opponents	215 240 195	17	667

Saves by Period	1st 2nd 3rd	ОТ	Total
Gustavus Adolphus	194 226 175	17	612
Opponents	217 245 215	28	705

2014-15 INDIVIDUAL STATISTICS

Gustavus Adolphus Hockey Gustavus Adolphus Overall Individual Statistics (as of Feb 19, 2015) All games

Overall: 7-8-8 Conf: 4-4-6 Home: 4-4-5 Away: 2-3-3 Neut: 1-1-0

					Shots				Penalties			Goals									
##	Player	gp	g	а	pts	sh	sh%	+-	pen-min	min	maj	oth	рр	sh	fg	gw	gt	ot	ht	pn	ua
12	Conor Deal	23	9	9	18	65	.138	0	4-8	4	0	0	1	0	2	3	0	1	0	0	1
11	Jake Bushey	22	5	9	14	43	.116	-6	6-23	4	1	1	3	0	0	0	0	0	0	0	0
26	Blake Schammel	22	6	4	10	50	.120	-4	3-6	3	0	0	3	0	0	0	0	0	0	0	0
6	Tyler Lapic	21	4	5	9	60	.067	-8	11-22	11	0	0	1	1	1	0	0	0	0	0	0
22	Andy Pearson	23	3	5	8	52	.058	-5	0-0	0	0	0	0	0	0	0	1	0	0	0	0
24	Cory Ellis	22	1	7	8	27	.037	+2	1-2	1	0	0	0	0	0	0	0	0	0	0	0
16	Darren Lapic	21	4	3	7	60	.067	-3	12-35	10	1	1	1	0	1	1	1	0	0	0	0
10	Gavin Tufte	16	4	3	7	31	.129	-1	2-4	2	0	0	0	0	0	1	0	1	0	0	0
4	Jack Walsh	23	3	4	7	41	.073	-4	9-18	9	0	0	0	0	1	0	0	0	0	0	0
7	Schyler Adams	16	2	5	7	25	.080	+3	1-2	1	0	0	0	0	0	0	0	0	0	0	0
5	Drew Aspinwall	23	2	5	7	46	.043	-3	3-6	3	0	0	1	1	0	0	0	0	0	0	1
14	Tim Donohue	23	0	7	7	38	.000	+2	14-28	14	0	0	0	0	0	0	0	0	0	0	0
19	Sam Majka	20	3	2	5	53	.057	-4	4-8	4	0	0	2	0	2	1	0	0	0	0	0
3	Jared Docken	23	1	4	5	23	.043	-5	2-4	2	0	0	1	0	0	0	0	0	0	0	0
9	Jake McCann	14	1	3	4	11	.091	0	2-4	2	0	0	0	0	1	0	0	0	0	0	0
2	Sam Smith	23	0	3	3	27	.000	-3	7-14	7	0	0	0	0	0	0	0	0	0	0	0
13	Cameron Jackson	13	2	0	2	12	.167	+4	1-2	1	0	0	0	0	1	1	0	0	0	0	0
20	Nate Paulsen	11	1	1	2	33	.030	0	2-4	2	0	0	0	0	0	0	0	0	0	0	0
27	Joncarlo Westerlund	10	1	1	2	12	.083	+1	0-0	0	0	0	0	0	0	0	1	0	0	0	0
18	Colin Hernon	15	1	0	1	30	.033	0	1-2	1	0	0	0	0	0	0	0	0	0	0	0
23	Blake Barnes	7	0	1	1	3	.000	-4	2-4	2	0	0	0	0	0	0	0	0	0	0	0
17	Sam Akins	3	0	0	0	3	.000	-1	0-0	0	0	0	0	0	0	0	0	0	0	0	0
25	Ross Kovacs	17	0	0	0	11	.000	-2	4-8	4	0	0	0	0	0	0	0	0	0	0	0
21	Mason Wyman	5	0	0	0	2	.000	-3	1-2	1	0	0	0	0	0	0	0	0	0	0	0
	Total	23	53	81	134	758	.070	-44	92-206	88	2	2	13	2	9	7	3	2	0	0	2
	Opponents	23	55	80	135	667	.082	-	94-251	83	5	6	5	6	13	8	4	0	0	0	5

			Goal a	Goal average			Saves			Record				Goals allowed					
##	Goalie	gp-gs	minutes	ga	avg	saves	pct	w	ı	t	sho	рр	sh	en	pen	sog			
1	John McLean	11-11	681:40	19	1.67	304	.941	4	4	3	2	3	1	0	0	0			
30	Isaak Tjaden	1-1	58:58	2	2.04	21	.913	0	1	0	0	0	0	0	0	0			
35	Erik Johnson	12-11	684:41	32	2.80	287	.900	3	3	4	0	2	5	0	0	0			
TM	EMPTY NET	7-0	8:57	2	-	0	.000	0	0	0	0	0	0	2	0	0			
	Total	23-0	1434:16	55	2.30	612	.918	7	8	7	2	5	6	2	0	0			
	Opponents	23-0	1434:16	53	2.22	705	.930	8	7	7	2	13	2	2	0	0			



2014-15 CATEGORY LEADERS

Gustavus Adolphus Hockey Gustavus Adolphus Category Leaders (as of Feb 19, 2015) All games

## Points	GP	G	Α	Pts	Sh
12 Conor Deal	23	9	9	18	65
11 Jake Bushey	22	5	9	14	43
26 Blake Schammel	22	6	4		50
6 Tyler Lapic	21	4	5	9	60
22 Andy Pearson	23	3	5		52
24 Cory Ellis	22	1	7	8	27
16 Darren Lapic	21	4	3	7	60
10 Gavin Tufte	16			7	31
4 Jack Walsh	23	3			41
7 Schyler Adams	16	2	5	7	25
## Goals	GP	G	Α	Pts	Sh
12 Conor Deal	23	9	9	18	65
26 Blake Schammel	22	6	4	10	50
11 Jake Bushey	22	5	9	14	43
6 Tyler Lapic	21	4	5	9	60
16 Darren Lapic	21	4	3	7	60
10 Gavin Tufte	16	4	3	7	31
22 Andy Pearson	23	3	5		52
4 Jack Walsh	23	3	4		41
19 Sam Majka	20	3	2 5	5 7	53
7 Schyler Adams	16	2	5	7	25
## Power-Play Goals	GP	PF	<u>'G</u>		
26 Blake Schammel	22		3		
11 Jake Bushey	22		3		
19 Sam Majka	20		2		
## Short-Handed Goals	GP	SH			
5 Drew Aspinwall	23		1		
6 Tyler Lapic	21		1		
## Game-Winning Goals	GP	GW	<u>'G</u>		
12 Conor Deal	23		3		
## Plus/Minus	GP	+	/-		
13 Cameron Jackson	13	+	-4		
7 Schyler Adams	16	+	-3		
14 Tim Donohue	23	+	-2		
24 Cory Ellis	22		-2		
27 Joncarlo Westerlund	10	+	-1		

-						
## Assists	GP	G	<u>A</u>	Pts	Sh	
12 Conor Deal	23	9	9	18	65	
11 Jake Bushey	22	5	9	14	43	
24 Cory Ellis	22	1	7	8	27	
14 Tim Donohue	23	0	7	7	38	
6 Tyler Lapic	21	4	5	9	60	
22 Andy Pearson	23	3	5	8	52	
7 Schyler Adams	16	2	5	7	25	
5 Drew Aspinwall	23	2	5	7	46	
26 Blake Schammel	22	6	4	10	50	
4 Jack Walsh	23	3	4	7	41	
## Shots	GP	G	Α	Pts	Sh	Sh%
12 Conor Deal	23	9	9	18	65	.138
6 Tyler Lapic	21	4	5	9	60	.067
16 Darren Lapic	21	4	3	7	60	.067
19 Sam Majka	20	3	2	5	53	.057
22 Andy Pearson	23	3	5	8	52	.058
26 Blake Schammel	22	6	4	10	50	.120
5 Drew Aspinwall	23	2	5	7	46	.043
11 Jake Bushey	22	5	9	14	43	.116
4 Jack Walsh	23	3	4	7	41	.073
14 Tim Donohue	23	0	7	7	38	.000
## Shot Pct.	GP	G	Α	Pts	Sh	Sh%
13 Cameron Jackson	13	2	0	2	12	.167
12 Conor Deal	23	9	9	18	65	.138
10 Gavin Tufte	16	4	3	7	31	.129
10 Gavin Tufte 26 Blake Schammel	16 22	4 6	3 4	7 10	31 50	.129 .120
10 Gavin Tufte 26 Blake Schammel 11 Jake Bushey	16 22 22	4 6 5	3 4 9	7 10 14	31 50 43	.129 .120 .116
10 Gavin Tufte 26 Blake Schammel 11 Jake Bushey 9 Jake McCann	16 22 22 14	4 6 5 1	3 4 9 3	7 10 14 4	31 50 43 11	.129 .120 .116 .091
10 Gavin Tufte 26 Blake Schammel 11 Jake Bushey 9 Jake McCann 27 Joncarlo Westerlund	16 22 22 14 10	4 6 5 1	3 4 9 3 1	7 10 14 4 2	31 50 43 11 12	.129 .120 .116 .091 .083
 10 Gavin Tufte 26 Blake Schammel 11 Jake Bushey 9 Jake McCann 27 Joncarlo Westerlund 7 Schyler Adams 	16 22 22 14 10 16	4 6 5 1 1 2	3 4 9 3 1 5	7 10 14 4 2 7	31 50 43 11 12 25	.129 .120 .116 .091 .083
10 Gavin Tufte 26 Blake Schammel 11 Jake Bushey 9 Jake McCann 27 Joncarlo Westerlund 7 Schyler Adams 4 Jack Walsh	16 22 22 14 10	4 6 5 1	3 4 9 3 1	7 10 14 4 2	31 50 43 11 12	.129 .120 .116 .091 .083
10 Gavin Tufte 26 Blake Schammel 11 Jake Bushey 9 Jake McCann 27 Joncarlo Westerlund 7 Schyler Adams 4 Jack Walsh 6 Tyler Lapic	16 22 22 14 10 16 23 21	4 6 5 1 1 2 3 4	3 4 9 3 1 5 4 5	7 10 14 4 2 7 7 9	31 50 43 11 12 25 41	.129 .120 .116 .091 .083 .080
10 Gavin Tufte 26 Blake Schammel 11 Jake Bushey 9 Jake McCann 27 Joncarlo Westerlund 7 Schyler Adams 4 Jack Walsh 6 Tyler Lapic ## Penalties	16 22 22 14 10 16 23 21	4 6 5 1 1 2 3 4	3 4 9 3 1 5 4 5	7 10 14 4 2 7 7 9	31 50 43 11 12 25 41	.129 .120 .116 .091 .083 .080
10 Gavin Tufte 26 Blake Schammel 11 Jake Bushey 9 Jake McCann 27 Joncarlo Westerlund 7 Schyler Adams 4 Jack Walsh 6 Tyler Lapic ## Penalties 14 Tim Donohue	16 22 22 14 10 16 23 21 GP	4 6 5 1 1 2 3 4	3 4 9 3 1 5 4 5	7 10 14 4 2 7 7 9 Min 28	31 50 43 11 12 25 41	.129 .120 .116 .091 .083 .080
10 Gavin Tufte 26 Blake Schammel 11 Jake Bushey 9 Jake McCann 27 Joncarlo Westerlund 7 Schyler Adams 4 Jack Walsh 6 Tyler Lapic ## Penalties 14 Tim Donohue 16 Darren Lapic	16 22 22 14 10 16 23 21 GP	4 6 5 1 1 2 3 4	3 4 9 3 1 5 4 5	7 10 14 4 2 7 7 9 Min 28 35	31 50 43 11 12 25 41	.129 .120 .116 .091 .083 .080
10 Gavin Tufte 26 Blake Schammel 11 Jake Bushey 9 Jake McCann 27 Joncarlo Westerlund 7 Schyler Adams 4 Jack Walsh 6 Tyler Lapic ## Penalties 14 Tim Donohue 16 Darren Lapic 6 Tyler Lapic	16 22 22 14 10 16 23 21 GP 23 21 21	4 6 5 1 1 2 3 4	3 4 9 3 1 5 4 5	7 10 14 4 2 7 7 9 Min 28 35 22	31 50 43 11 12 25 41	.129 .120 .116 .091 .083 .080
10 Gavin Tufte 26 Blake Schammel 11 Jake Bushey 9 Jake McCann 27 Joncarlo Westerlund 7 Schyler Adams 4 Jack Walsh 6 Tyler Lapic ## Penalties 14 Tim Donohue 16 Darren Lapic 6 Tyler Lapic 4 Jack Walsh	16 22 22 14 10 16 23 21 GP 23 21 21 23	4 6 5 1 1 2 3 4	3 4 9 3 1 5 4 5 4 5	7 10 14 4 2 7 7 9 Min 28 35 22 18	31 50 43 11 12 25 41	.129 .120 .116 .091 .083 .080
10 Gavin Tufte 26 Blake Schammel 11 Jake Bushey 9 Jake McCann 27 Joncarlo Westerlund 7 Schyler Adams 4 Jack Walsh 6 Tyler Lapic ## Penalties 14 Tim Donohue 16 Darren Lapic 6 Tyler Lapic 4 Jack Walsh 2 Sam Smith	16 22 22 14 10 16 23 21 GP 23 21 21 23 23	4 6 5 1 1 2 3 4	3 4 9 3 1 5 4 5 4 5 4 1 2 1 1 9 7	7 10 14 4 2 7 7 9 Min 28 35 22 18 14	31 50 43 11 12 25 41	.129 .120 .116 .091 .083 .080
10 Gavin Tufte 26 Blake Schammel 11 Jake Bushey 9 Jake McCann 27 Joncarlo Westerlund 7 Schyler Adams 4 Jack Walsh 6 Tyler Lapic ##Penalties 14 Tim Donohue 16 Darren Lapic 6 Tyler Lapic 4 Jack Walsh 2 Sam Smith 11 Jake Bushey	16 22 22 14 10 16 23 21 GP 23 21 21 23 23 23	4 6 5 1 1 2 3 4	3 4 9 3 1 5 4 5 5 4 1 2 1 1 9 7 6	7 10 14 4 2 7 7 9 Min 28 35 22 18 14 23	31 50 43 11 12 25 41	.129 .120 .116 .091 .083 .080
10 Gavin Tufte 26 Blake Schammel 11 Jake Bushey 9 Jake McCann 27 Joncarlo Westerlund 7 Schyler Adams 4 Jack Walsh 6 Tyler Lapic ## Penalties 14 Tim Donohue 16 Darren Lapic 6 Tyler Lapic 4 Jack Walsh 2 Sam Smith	16 22 22 14 10 16 23 21 GP 23 21 21 23 23	4 6 5 1 1 2 3 4	3 4 9 3 1 5 4 5 4 5 4 1 2 1 1 9 7	7 10 14 4 2 7 7 9 Min 28 35 22 18 14	31 50 43 11 12 25 41	.129 .120 .116 .091 .083 .080
10 Gavin Tufte 26 Blake Schammel 11 Jake Bushey 9 Jake McCann 27 Joncarlo Westerlund 7 Schyler Adams 4 Jack Walsh 6 Tyler Lapic ##Penalties 14 Tim Donohue 16 Darren Lapic 6 Tyler Lapic 4 Jack Walsh 2 Sam Smith 11 Jake Bushey	16 22 22 14 10 16 23 21 23 21 21 23 23 22 20 17	4 6 5 1 1 2 3 4	3 4 9 3 1 5 4 5 5 4 1 2 1 1 9 7 6	7 10 14 4 2 7 7 9 Min 28 35 22 18 14 23 8	31 50 43 11 12 25 41	.129 .120 .116 .091 .083 .080
10 Gavin Tufte 26 Blake Schammel 11 Jake Bushey 9 Jake McCann 27 Joncarlo Westerlund 7 Schyler Adams 4 Jack Walsh 6 Tyler Lapic ## Penalties 14 Tim Donohue 16 Darren Lapic 6 Tyler Lapic 4 Jack Walsh 2 Sam Smith 11 Jake Bushey 19 Sam Majka 25 Ross Kovacs 12 Conor Deal	16 22 22 14 10 16 23 21 21 23 21 21 23 23 22 20 17 23	4 6 5 1 1 2 3 4	3 4 9 3 1 5 4 5 5 4 12 11 9 7 6 4 4 4 4	7 10 14 4 2 7 7 9 Min 28 35 22 18 14 23 8	31 50 43 11 12 25 41	.129 .120 .116 .091 .083 .080
10 Gavin Tufte 26 Blake Schammel 11 Jake Bushey 9 Jake McCann 27 Joncarlo Westerlund 7 Schyler Adams 4 Jack Walsh 6 Tyler Lapic ## Penalties 14 Tim Donohue 16 Darren Lapic 6 Tyler Lapic 4 Jack Walsh 2 Sam Smith 11 Jake Bushey 19 Sam Majka 25 Ross Kovacs	16 22 22 14 10 16 23 21 23 21 21 23 23 22 20 17	4 6 5 1 1 2 3 4	3 4 9 3 1 5 4 5 4 5 1 2 1 9 7 6 4 4	7 10 14 4 2 7 7 9 Min 28 35 22 18 14 23 8	31 50 43 11 12 25 41	.129 .120 .116 .091 .083 .080
10 Gavin Tufte 26 Blake Schammel 11 Jake Bushey 9 Jake McCann 27 Joncarlo Westerlund 7 Schyler Adams 4 Jack Walsh 6 Tyler Lapic ## Penalties 14 Tim Donohue 16 Darren Lapic 6 Tyler Lapic 4 Jack Walsh 2 Sam Smith 11 Jake Bushey 19 Sam Majka 25 Ross Kovacs 12 Conor Deal	16 22 22 14 10 16 23 21 21 23 21 21 23 23 22 20 17 23	4 6 5 1 1 2 3 4	3 4 9 3 1 5 4 5 5 4 1 2 1 1 9 7 6 4 4 4 4 3	7 10 14 4 2 7 7 7 9 Min 28 35 22 18 14 23 8 8 8	31 50 43 11 12 25 41	.129 .120 .116 .091 .083 .080

22

16 Darren Lapic

14 Tim Donohue

11 Jake Bushey

6 Tyler Lapic

4 Jack Walsh

2 Sam Smith

19 Sam Majka

25 Ross Kovacs

26 Blake Schammel

12 Conor Deal



2014-15 GOALS-ASSISTS-POINTS

Gustavus Adolphus Hockey Gustavus Adolphus Game-by-Game Goals-Assists-Points (as of Feb 19, 2015) All games

Opponent	Date	Score		1 MCLEAN,JOH	2 SMITH,SAM	3 DOCKEN,JAR		5 ASPINWALL,				10 Tufte,gavin		12 DEAL,CONOR
vs BU	Oct 31	2-4	L	DNP	0-0-0	0-0-0	0-0-0	0-0-0	0-0-0	DNP	DNP	0-0-0	0-0-0	1-0-1
vs STO	Nov 02		W	DNP	0 - 0 - 0	0-0-0	0-0-0	0-2-2	0 - 1 - 1	DNP	0-1-1	1-1-2	2-1-3	0-1-1
UWSP	Nov 07		L	DNP	0-0-0	0-0-0	0 - 1 - 1	0-0-0	0-0-0	DNP	0-0-0	0-0-0	1-0-1	0-0-0
STOUT at CC	Nov 08	4-3 2-1	W	DNP DNP	0 - 0 - 0 0 - 0 - 0	0 - 1 - 1 0 - 0 - 0	0 - 0 - 0 0 - 0 - 0	1 - 0 - 1 0 - 0 - 0	1 - 1 - 2 0 - 0 - 0	DNP DNP	0 - 0 - 0 0 - 0 - 0	1 - 0 - 1 0 - 0 - 0	1 - 0 - 1 DNP	0 - 0 - 0 1 - 0 - 1
at CC	Nov 14 Nov 15		t	DNP	0-0-0	0-0-0	0-0-0	0-0-0	0-0-0	DNP	0-0-0	0-0-0	0-0-0	1-0-1
at HUM	Nov 21		t	DNP	0-0-0	0-0-0	0-0-0	0-0-0	0-0-0	0 - 0 - 0	DNP	0-0-0	0-0-0	0-1-1
HUM	Nov 22		t	DNP	0-0-0	0 - 1 - 1	0-0-0	0-0-0	2-0-2	DNP	DNP	0-0-0	0-0-0	0-0-0
LU	Nov 29	3-3		DNP	0 - 0 - 0	0-0-0	0-0-0	0 - 0 - 0	0 - 0 - 0	0 - 1 - 1	1-1-2	1 - 0 - 1	0 - 1 - 1	0 - 0 - 0
MU	Nov 30	1-2		DNP	0 - 0 - 0	0 - 0 - 0	1 - 0 - 1	0-0-0	0 - 0 - 0	0 - 1 - 1	0-0-0	0 - 0 - 0	0 - 0 - 0	0 - 0 - 0
STO	Dec 05		t	DNP	0 - 0 - 0	0 - 0 - 0	0 - 3 - 3	1 - 0 - 1	0 - 0 - 0	1 - 0 - 1	DNP	DNP	0 - 1 - 1	0 - 0 - 0
at STO	Dec 06	2-4	L	DNP	0 - 1 - 1	0 - 0 - 0	0 - 0 - 0	0 - 0 - 0	0 - 1 - 1	0 - 0 - 0	0 - 0 - 0	0 - 1 - 1	0 - 0 - 0	0 - 0 - 0
WILM	Jan 02	2-3	L	0 - 0 - 0	0 - 0 - 0	0 - 0 - 0	0 - 0 - 0	0 - 1 - 1	0 - 0 - 0	0 - 0 - 0	DNP	0 - 0 - 0	0 - 1 - 1	1 - 1 - 2
FINNU-M	Jan 09		W	0 - 0 - 0	0 - 1 - 1	0 - 1 - 1	0 - 0 - 0	0 - 1 - 1	DNP	0 - 0 - 0	0 - 0 - 0	1 - 0 - 1	0 - 1 - 1	2 - 0 - 2
CSS	Jan 10	0-0	t	0-0-0	0 - 0 - 0	0-0-0	0 - 0 - 0	0 - 0 - 0	DNP	0 - 0 - 0	0 - 0 - 0	0 - 0 - 0	0 - 0 - 0	0 - 0 - 0
at AUG	01/16/15		L	0 - 0 - 0	0 - 0 - 0	0-0-0	0 - 0 - 0	0 - 0 - 0	0 - 0 - 0	0 - 0 - 0	DNP	0 - 0 - 0	1-2-3	1 - 2 - 3
AUG	Jan 17	3-0	W	0 - 0 - 0	0 - 0 - 0	0-0-0	0-0-0	0 - 0 - 0	1-0-1	0 - 1 - 1	0-1-1	DNP	0 - 0 - 0	1-0-1
at SMU	Jan 23		L	0 - 0 - 0	0-0-0	0-0-0	0-0-0	0-0-0	0-0-0	0-0-0	0-0-0	DNP	0 - 0 - 0	0-0-0
SMU	Jan 24	2-1	W	0-0-0	0-0-0	0-0-0	1-0-1	0-0-0	0-1-1	0-0-0	DNP	DNP	0-0-0	1-0-1
at SJU	Jan 30	1-1		0-0-0	0-0-0	0-0-0	1-0-1	0-0-0	0-0-0	0-0-0	0 - 0 - 0	DNP	0-0-0	0-0-0
SJU UST	Jan 31 Feb 13		L t	0 - 0 - 0 0 - 0 - 0	0 - 0 - 0 0 - 1 - 1	0 - 1 - 1 0 - 0 - 0	0 - 0 - 0 0 - 0 - 0	0 - 1 - 1 0 - 0 - 0	0 - 0 - 0 0 - 0 - 0	1 - 1 - 2 0 - 1 - 1	DNP 0 - 0 - 0	DNP DNP	0 - 0 - 0 0 - 0 - 0	0 - 0 - 0 0 - 0 - 0
at UST-MEN	Feb 13	3-1		0-0-0	0-1-1	1-0-1	0-0-0	0-0-0	0 - 0 - 0	0-1-1	DNP	0-0-0	0-0-0	0-0-0
at OST-WILIN	1 60 14	3-1	vv											
Opponent	Date	Score		13 JACKSON,CA	14 DONOHUE.TI	16 LAPIC,DARRE	17 AKINS,SAM	18 HERNON,COL	19 Majka,sam	20 PAULSEN,NA	21 WYMAN,MAS	22 PEARSON.AN	23 BARNES,BLA	24 ELLIS,CORY
vs BU	Oct 31	2-4	L	DNP	0 - 0 - 0	0 - 1 - 1	0 - 0 - 0	DNP	0 - 0 - 0	DNP	0 - 0 - 0	0 - 1 - 1	0 - 0 - 0	0 - 0 - 0
vs STO	Nov 02	6-3	W	1 - 0 - 1	0 - 1 - 1	0 - 0 - 0	0 - 0 - 0	1 - 0 - 1	DNP	DNP	DNP	1 - 0 - 1	DNP	0 - 0 - 0
UWSP	Nov 07	1-4	L	0 - 0 - 0	0 - 0 - 0	0 - 1 - 1	0 - 0 - 0	0 - 0 - 0	DNP	DNP	DNP	0 - 0 - 0	DNP	0 - 0 - 0
STOUT	Nov 08		W	DNP	0 - 0 - 0	0 - 0 - 0	DNP	0 - 0 - 0	DNP	DNP	0 - 0 - 0	0 - 1 - 1	0 - 0 - 0	0 - 0 - 0
at CC	Nov 14	2-1	W	1 - 0 - 1	0 - 1 - 1	DNP	DNP	0 - 0 - 0	0 - 1 - 1	DNP	0 - 0 - 0	0 - 1 - 1	0 - 0 - 0	0 - 0 - 0
at CC	Nov 15	3-3	t	0 - 0 - 0	0 - 2 - 2	0-0-0	DNP	DNP	0 - 0 - 0	DNP	0 - 0 - 0	0-0-0	DNP	0 - 0 - 0
at HUM	Nov 21	3-3	t	0 - 0 - 0	0 - 0 - 0	1-0-1	DNP	0 - 0 - 0	0 - 0 - 0	DNP	DNP	0 - 1 - 1	DNP	0 - 1 - 1
HUM	Nov 22		t	0 - 0 - 0	0-0-0	0-0-0	DNP	0 - 0 - 0	0 - 0 - 0	DNP	DNP	0-0-0	DNP	0 - 0 - 0
LU	Nov 29	3-3	t	0-0-0	0 - 1 - 1	0-0-0	DNP	0 - 0 - 0	0 - 0 - 0	DNP	DNP DNP	1-1-2	0 - 0 - 0 0 - 0 - 0	DNP
MU STO	Nov 30 Dec 05	1-2 3-3	L t	DNP 0 - 0 - 0	0 - 0 - 0 0 - 0 - 0	0 - 0 - 0 0 - 0 - 0	DNP DNP	DNP 0 - 0 - 0	0 - 0 - 0 0 - 0 - 0	DNP DNP	DNP	0 - 0 - 0 0 - 0 - 0	DNP	0 - 1 - 1 1 - 1 - 2
at STO	Dec 05	2-4		0-0-0	0-0-0	DNP	DNP	DNP	1-0-1	DNP	DNP	1-0-1	DNP	0-0-0
WILM	Jan 02		L	0-0-0	0-0-0	0-0-0	DNP	DNP	0-0-0	0 - 0 - 0	DNP	0-0-0	DNP	0-0-0
FINNU-M	Jan 09	4-2		DNP	0-1-1	0-0-0	DNP	0-0-0	0-0-0	1-1-2	DNP	0-0-0	0 - 1 - 1	0-0-0
CSS	Jan 10		t	DNP	0 - 0 - 0	0 - 0 - 0	DNP	0 - 0 - 0	0 - 0 - 0	0-0-0	DNP	0 - 0 - 0	DNP	0 - 0 - 0
at AUG	01/16/15		Ĺ	DNP	0-0-0	0-0-0	DNP	DNP	0-0-0	0-0-0	DNP	0 - 0 - 0	DNP	0 - 0 - 0
AUG	Jan 17	3-0	W	0 - 0 - 0	0 - 0 - 0	1 - 0 - 1	DNP	0 - 0 - 0	0 - 1 - 1	0 - 0 - 0	DNP	0 - 0 - 0	DNP	0 - 1 - 1
at SMU	Jan 23		L	DNP	0 - 0 - 0	0 - 0 - 0	DNP	0 - 0 - 0	0 - 0 - 0	0 - 0 - 0	DNP	0 - 0 - 0	0 - 0 - 0	0 - 0 - 0
SMU	Jan 24	2-1	W	DNP	0 - 0 - 0	0 - 0 - 0	DNP	0 - 0 - 0	0 - 0 - 0	0 - 0 - 0	DNP	0 - 0 - 0	DNP	0 - 1 - 1
at SJU	Jan 30		t	0 - 0 - 0	0 - 0 - 0	0 - 1 - 1	DNP	DNP	0 - 0 - 0	0 - 0 - 0	DNP	0 - 0 - 0	DNP	0 - 1 - 1
SJU	Jan 31	2-3	L	0 - 0 - 0	0 - 0 - 0	1 - 0 - 1	DNP	0 - 0 - 0	0 - 0 - 0	0 - 0 - 0	0 - 0 - 0	0 - 0 - 0	DNP	0 - 1 - 1
UST	Feb 13		t	DNP	0 - 0 - 0	1 - 0 - 1	DNP	0 - 0 - 0	0 - 0 - 0	0 - 0 - 0	DNP	0 - 0 - 0	DNP	0 - 0 - 0
at UST-MEN	Feb 14	3-1	W	DNP	0 - 0 - 0	0 - 0 - 0	DNP	DNP	2 - 0 - 2	0 - 0 - 0	DNP	0 - 0 - 0	DNP	0 - 0 - 0
	- .	_		25	26	27	30	35						
Vs BU	Oct 31	Score 2-4	L	0 - 0 - 0	1 - 0 - 1	WESTERLUN DNP	TJADEN,ISAA DNP	0 - 0 - 0	-					
vs STO	Nov 02		W	0-0-0	0 - 1 - 1	DNP	DNP	0 - 0 - 0						
UWSP	Nov 07	1-4	L	0 - 0 - 0	0 - 0 - 0	DNP	DNP	0 - 0 - 0						
STOUT	Nov 08		W	0 - 0 - 0	0 - 0 - 0	DNP	DNP	0 - 0 - 0						
at CC	Nov 14	2-1	W	0 - 0 - 0	0 - 0 - 0	DNP	DNP	0 - 0 - 0						
at CC	Nov 15	3-3	t	0 - 0 - 0	2 - 1 - 3	DNP	DNP	0 - 0 - 0						
at HUM	Nov 21	3-3	t	0 - 0 - 0	1 - 0 - 1	1 - 0 - 1	DNP	0 - 0 - 0						
HUM	Nov 22		t	0 - 0 - 0	0 - 0 - 0	0 - 1 - 1	DNP	0 - 0 - 0						
LU	Nov 29	3-3		DNP	0 - 0 - 0	DNP	DNP	0 - 0 - 0						
MU	Nov 30	1-2		0 - 0 - 0	0 - 0 - 0	DNP	0 - 0 - 0	DNP						
STO	Dec 05		t	0 - 0 - 0	0 - 0 - 0	0 - 0 - 0	DNP	0 - 0 - 0						
at STO	Dec 06		L	0 - 0 - 0	0-0-0	0 - 0 - 0	DNP	0-0-0						
WILM	Jan 02		L	DNP	1-0-1	0 - 0 - 0	DNP	DNP						
FINNU-M	Jan 09	4-2		DNP	0-0-0	DNP	DNP	DNP						
CSS	Jan 10	0-0	t	0-0-0	0-0-0	DNP	DNP	DNP						
at AUG	01/16/15		L	0-0-0	1-1-2	0-0-0	DNP	DNP						
AUG at SMIII	Jan 17		W	DNP	0-0-0	DNP	DNP	DNP						
at SMU	Jan 23		L	0-0-0	0-0-0	DNP	DNP	DNP						
SMU at SJU	Jan 24 Jan 30	2-1 1-1	W	0 - 0 - 0 DNP	0 - 0 - 0 0 - 0 - 0	0 - 0 - 0 0 - 0 - 0	DNP DNP	DNP DNP						
SJU	Jan 31	2-3	L	DNP	DNP	0-0-0	DNP	DNP						
UST	Feb 13		t	0-0-0	0-0-0	DNP	DNP	DNP						
at UST-MEN	Feb 14	3-1		0-0-0	0-0-0	0-0-0	DNP	0 - 0 - 0						
		٠.		- 0 0										