

# GUSTAVUS ADOLPHUS COLLEGE

2014-15 MEN'S HOCKEY GAME NOTES

## **2014-15 GUSTAVUS SCHEDULE**

DATE OPPONENT	TIME/RESULT
10/31 Bethel University#	L 2-4
11/2 St. Olaf College#	W 6-3
11/7 UW-STEVENS POINT	L1-4
11/8 UW-STOUT	W 4-3
11/14 Concordia College*	W 2-1
11/15 Concordia College*	T 3-3 (SL)
11/21 Hamline University*	7:30 p.m.
11/22 HAMLINE UNIVERSITY*	7:05 p.m.
11/29 LAWRENCE UNIVERSITY	7:05 p.m.
11/30 MARIAN UNIVERSITY	7:05 p.m.
12/5 ST. OLAF COLLEGE*	7:05 p.m.
12/6 St. Olaf College*	7:30 p.m.
1/2 WILLIAMS COLLEGE	5:05 p.m.
1/9 FINLANDIA UNIVERSITY	8:05 p.m.
1/10 COLLEGE OF ST. SCHOLASTICA	7:05 p.m.
1/16 Augsburg College*	7:05 p.m.
1/17 AUGSBURG COLLEGE*	7:05 p.m.
1/23 Saint Mary's University*	7:00 p.m.
1/24 SAINT MARY'S UNIVERSITY*	7:05 p.m.
1/30 Saint John's University*	7:00 p.m.
2/31 SAINT JOHN'S UNIVERSITY*	7:05 p.m.
2/13 UNIVERSITY OF ST. THOMAS*	7:05 p.m.
2/14 University of St. Thomas*	7:00 p.m.
2/20 Bethel University*	7:00 p.m.
2/21 BETHEL UNIVERSITY*	7:05 p.m.

#### HOME GAMES in BOLD FACE CAPS; all times Central

\* MIAC game

**Athletic Trainer:** 

**Equipment Manager:** 

Sports Information Director:

**Sports Information Graduate Assistant:** 

# MIAC Showcase (Blaine, Minn.)

## **GUSTAVUS QUICK FACTS**

Location:	St. Peter, Minnesota
Address:	800 West College Ave.
	St. Peter, MN 56082
Founded:	1862
Enrollment:	2,500
Nickname:	Golden Gusties
School Colors:	Black and Gold
Home Arena:	Don Roberts Ice Rink
Conference:	Minnesota Intercollegiate Athletic
NCAA Affiliation:	NCAA Division III
President:	Rebecca M. Bergman
Athletic Director:	Tom Brown
Assistant Athletic Directo	r: Jared Phillips

### GUSTAVUS ADOLPHUS COLLEGE

"Golden Gusties" 3-2-1 Overall, 1-0-1 MIAC

## HAMLINE UNIVERSITY

"Pipers"
3-3-0 Overall, 0-0-0 MIAC

### GAME 7

### **GAME INFORMATION**

DATE: Friday, November 21

TIME: 7:30 p.m.

SITE: St. Paul, Minnesota ARENA: Drake Ice Arena WEB VIDEO: None

LIVE STATS: http://www.sidearmstats.com/hamline/mhockey

#### GAME 8

### **GAME INFORMATION**

DATE: Saturday, November 22

TIME: 7:05 p.m.

**SITE:** St. Peter, Minnesota **ARENA:** Don Roberts Ice Rink

WEB VIDEO: http://portal.stretchinternet.com/gac

LIVE STATS: https://gustavus.edu/athletics/hky/LIVE/xlive.htm

#### **SETTING THE SCENE**

The Gustavus Adolphus men's hockey team will take on the Pipers of Hamline University in a home-home series this weekend.

The Gusties will begin the weekend with a trip to the Drake Ice Arena in St. Paul for a 7:30 p.m. game on Friday, Nov. 21. The series will conclude at Don Roberts Ice Rink on Saturday, Nov. 22 with a 7:05 p.m. game.

Following the opening weekend of conference play, Gustavus sits tied for third in the MIAC standings with four points at 3-2-1 overall and 1-0-1 in the MIAC. Hamline begins its MIAC schedule with an overall record of 3-3-0.

#### **TICKET INFORMATION**

Tickets for Gustavus athletic events are available for purchase prior to each home event one hour prior to the scheduled game time. Men's hockey general admission tickets are \$5 for adults, \$4 for visiting college students with ID, \$2 for ages 12-18, and free for ages 12 and under 62 and over.



Troy Banse

Wayne Norman

Ethan Armstrong

Nick Hoelmer











#### **MEN'S HOCKEY MEDIA CONTACT**

Sports Information Director: Ethan Armstrong

Email: earmstr2@gac.edu • Cell: 320-815-2351 • Office: 507-933-7647



### STATISTICAL COMPARISON

Gustavus		Hamline
3.00 (3rd)	Goals For	2.33 (T-6th)
3.00 (6th)	Goals Against	3.17 (7th)
26.3%-5/19 (1st)	Power Play	13.8%-4/29 (5th)
94.4%-17/18 (1st)	Penalty Kill	74.1%-20/27 (8th)
+2 (2nd)	Special Teams Net	-4 (9th)
13.7 (2nd)	Penalty Minutes	17.2 (1st)

- Overall per game averages with MIAC rank

### THE SERIES

### **VS. HAMLINE**

All-Time	97-19-1
Last Meeting	W 5-1 (11/23/13)
Current Streak	W - 6

### Head Coach Brett Petersen

Record at Gustavus	201-150-33
vs. Hamline	22-9-0
Head Coach Cory Laylin	
Record at Hamline	3-3-0
vs. Gustavus	0-0-0

Last Ten <u>Date</u>	<u>Location</u>	7-3-0 <u>Result</u>
11/23/13	Oscar Johnson Arena	W 5-1
11/22/13	Don Roberts Ice Rink	W 5-2
2/2/13	Don Roberts Ice Rink	W 4-2
2/1/13	Rosemount Community Center	W 7-4
10/26/12	Fogerty Ice Arena	W 2-0
2/3/12	Don Roberts Ice Rink	W 4-3
2/2/12	Drake Ice Arena	L 0-4
2/26/11	Warner Coliseum (MIAC Semifinals)	L 0-3
2/12/11	Don Roberts Ice Rink	L 2-3
2/11/11	Warner Coliseum	W 3-1

### **CAREER SCORING VS. HAMLINE**

Player	Games	Goals	Assists	Points
Andy Pearson	7	2	4	6
Tyler Lapic	4	1	3	4
Jack Walsh	7	1	3	4
Nate Paulsen	6	0	2	2
Darren Lapic	4	2	0	2
Sam Majka	2	0	2	2
Cory Ellis	2	1	1	2
Blake Schammel	5	0	1	1
Drew Aspinwall	2	0	1	1
Sam Smith	4	0	0	0
Schyler Adams	3	0	0	0
Jared Docken	2	0	0	0
Joncarlo Westerlund	2	0	0	0
Ross Kovacs	1	0	0	0
Gavin Tufte	1	0	0	0
Sam Akins	1	0	0	0
Blake Barnes	1	0	0	0
Goaltending	Record	Min.	GA	Saves
John McLean	4-0-0	240:00	5	79

#### **GAME NOTES**

#### LIVE COVERAGE

Live stats for Friday night's game will be produced by Hamline and is available via the link

#### Live Stats

http://www.sidearmstats.com/hamline/mhockey

Live video and live stats for Saturday night's games will be provided through the links below. New this season, Gustavus will provide a high definition video stream of all home games for viewing on your computer, tablet, or smart phone through GameCentral by Stretch Internet. Gustavus sports information director Ethan Armstrong will be in Don Roberts Ice rink for the live call of this weekend's games.

#### Live Video

http://portal.stretchinternet.com/gac/

#### Live Stats

https://gustavus.edu/athletics/hky/LIVE/xlive.htm

#### **GUSTAVUS EMBARKS ON 73RD SEASON OF MEN'S HOCKEY**

The Gustavus men's hockey team is in its 73rd season of existence. One of the storied programs in collegiate hockey, Gustavus has compiled an all-time record of 852-620-69 overall and 564-424-43 in the MIAC. The Gusties have won 14 MIAC Championships and earned a place in the NCAA Division III Tournament six times, which includes a runner-up finish in 2009.

Gustavus first recognized a men's hockey team in 1937 when then Director of Physical Education George Myrum became interested in the sport and raised the funds to sponsor a team. The Gusties fell to Carleton in their first ever intercollegiate game in 1936. It would take until 1939, the first year Gustavus played on natural ice in the on-campus fieldhouse, for Gustavus to record the first victory in the program's history.

#### **GUSTAVUS COACHING STAFF**

Head Coach Brett Petersen is in his 15th season at the helm of the Gustavus men's hockey program. Petersen has compiled a 201-150-33 overall record in his 14-plus seasons at Gustavus. His win total at Gustavus ranks second behind legendary coach Don Roberts. He has been named MIAC Coach of the Year twice in his tenure, once in 2001-02 and again in 2009-10.

Within MIAC play, Gustavus holds a record 125-79-22 during the Petersen era. The Gusties have earned a trip to the MIAC Playoffs 13 straight seasons and have advanced to the MIAC Playoff Championship a total of six times under Petersen. Since the turn of the century, Gustavus has qualified for the NCAA Division III Tournament three times in 2009, 2010, and 2012. The Gusties advanced all the way to the NCAA Championship in 2009 where they fell to Neumann 4-1 at Herb Brooks Arena in Lake Placid, N.Y.

Petersen, a Roseville, Minn. native, received his Bachelor of Science degree in business administration from the University of Denver in 1992 and his Master of Science degree in athletic administration in 2000 from St. Cloud State.

Former men's hockey standout David Martinson is in his third season as the assistant men's hockey coach at Gustavus. A 2010 graduate and one of the most decorated hockey players to don a three crowned sweater, Martinson is a native of St. Louis Park, Minn. After being named the MIAC Player of the Year and earning All-America honors twice during his playing career, Martinson continued his education at the Bowling Green State University where he served as a graduate assistant for the men's hockey team. In the fall of 2012, David received his masters of education in sport administration.

#### HAMLINE COACHING STAFF

Hamline head coach Cory Laylin is in his first season at the head of the Piper men's hockey program. Laylin returns to the school where he first earned coach experience as an assistant during the 2008-09 and 2009-10 seasons. For the past two seasons, Laylin has been the general manager and head coach of the Brookings Blizzard in the North American Hockey League. He also spent one season as the co-head coach at Buffalo High School and coached a pro team in Carldaro in the Italian professional league. Laylin graduated from the University of Minnesota in 1992 after player for the Gophers all four years of collegiate career.

Cory Laylin is assisted by Joe Long (Hamline University '08) and Mike MacMillan (Wisconsin-Stout '84).

#### AROUND THE GLOBE

Gustavus's 2014-15 roster features 28 players from six different states and one player from Canada. Within the United States, Minnesota (22), Alaska (1), California (1), North Dakota



### **GUSTAVUS HOCKEY FACTS**

GUSTAVUS HUCKEY FACTS	
2013-14 Record: 2013-14 MIAC Record/Finish: All-Time Record: All-Time MIAC Record: MIAC Championships: Lettermen Returning/Lost: All-MIAC Honorees Returning/Lost:	16-7-4 12-3-1/Second 852-620-69 564-424-43 14 19/8 3/1
<b>GUSTAVUS' RECORD WHEN.</b>	
At home	1-1-0
On the road	2-1-1
Neutral Site	1-1-0
GAC scores 4 or more goals	2-0-0
GAC scores 3 goals	0-0-1
GAC scores 2 or fewer goals	1-2-0
GAC scores first Opponent scores first	2-0-1 1-2-0
GAC leads after 1st period Opponent leads after 1st period Tied after 1st period GAC leads after 2nd period Opponent leads after 2nd period Tied after 2nd period	1-0-1 1-2-0 1-0-0 2-0-1 0-2-0 1-0-0
Games decided by one goal	2-0
Games decided by two goals	0-1
Games decided by three goals	1-1
Games decided by four or more	0-0
GAC scores on the power play	2-2-1
GAC scoreless on the power play	1-0-0
GAC scores two or more PP goals	0-0-0
GAC outshoots opponent	1-2-0
GAC outshot by opponent	2-0-1
Shots equal	0-0-0
Friday	2-1-0
Saturday	0-1-1
Sunday	1-0-0
In October In November In December In January In February In March	0-1-0 3-1-1 0-0-0 0-0-0 0-0-0 0-0-0
Following a win	1-1-1
Following a loss	2-0-0
Following a tie	0-0-0

### **GAME NOTES**

(1), Oklahoma (1), and Vermont (1) are represented by 27 players. Outside the U.S., the Canadian province of British Columbia is home to Sam Smith.

#### PRIOR EXPERIENCE

All 28 players on Gustavus's roster previously played junior hockey before beginning their collegiate careers. Thirteen of this year's Gusties are alums of the North American Hockey League (NAHL), while four played in the Superior International Junior Hockey League (SIJHL). The Eastern Junior Hockey League (EJHL), North American Tier III Hockey League (NA3HL), and Western States Hockey League (WSHL) are each represented by two players. The United States Hockey League (USHL), British Columbia Hockey League (BCHL), Central Canada Hockey League (CCHL), American West Hockey League (AWH L), and Minnesota Junior Hockey League (MNJHL) were all home to one future Gustie.

#### CAPTAIN'S LOG: 2014-15

The 2014-15 Gustavus men's hockey team is led by senior captains Jack Walsh (Mahtomedi, Minn.) and Tyler Lapic (New Prague, Minn.). In the 72-year history of Gustavus men's hockey, Walsh and Lapic are the 87th and 88th student-athletes to earn the right of wearing a "C" on their Gustavus sweater. Jack Walsh is the program's first two-time captain since Ross Ring-Jarvi '12 served during the 2010-11 and 2011-12 seasons.

#### SENIOR LEADERSHIP

Eight student-athletes are in their fourth and final season on the Gustavus men's hockey team. Sam Smith (Vancouver, B.C), Jack Walsh, Tyler Lapic, Schyler Adams (New Prague, Minn.), Nate Paulsen (La Habra, Calif.), Andy Pearson (Burnsville, Minn.), Cory Ellis (St. Paul, Minn.), and Blake Schammel (Red Wing, Minn.) make up this year's Golden Gustie seniors. All eight have been significant contributors to the program since coming to campus in the fall of 2011.

#### LETTERWINNERS AND FRESH FACES

Brett Petersen returned 20 letterwinners from a 2013-14 squad that went 16-7-4 overall (12-3-1 MIAC) and advanced to the MIAC Playoff Championship for the third consecutive season. To go along with his 20 returners, coach Petersen welcomes eight new players to the team. Five of the eight fresh faces are frosh while the other three spent last season on Gustavus's junior varsity team. This season's rookies include Jake McCann (Shoreview, Minn.), Jake Bushey (Duluth, Minn.), Conor Deal (Anchorage, Alaska), Tim Donohue (Bloomington, Minn.), and Isaak Tjaden (Eagan, Minn.). Sophomores Cameron Jackson (Lakeville, Minn.), Matt Petersen (Center City, Minn.), and Mason Wyman (Burnsville, Minn.) moved up to varsity after a season on JV. McCann, Deal, Donohue, and Wyman are forwards, Bushey, Jackson, and Petersen are defenseman, and Tjaden is a goaltender.

#### THE LONG AND WINDING ROAD

To go along with the team's standard 16 Minnesota Intercollegiate Athletic Conference contests, this season's long and winding schedule features non-conference games against teams belonging to the MIAC, WIAC, NCHA, and NESCAC. In addition to non-league games against conference foes Bethel and St. Olaf this weekend at the MIAC Showcase, Gustavus will face UW-Stevens Point (Nov. 7) and UW-Stout (Nov. 8) of the WIAC, Lawrence (Nov. 29), Marian (Nov. 30), Finlandia (Jan. 9), and St. Scholastica (Jan. 10) of the NCHA, and Williams (Jan. 2) of the NESCAC. The Gusties will play 13 of its games at home at Don Roberts Ice Rink including non-conference bouts against Lawrence and Marian in the MIAC/NCHA Thanksgiving Showdown Nov. 29 and Nov. 30.

#### THE SERIES

This weekend's games will be the 118th and 119th meetings between Gustavus and Hamline in men's hockey. The Gusties have come out victorious over the Pipers in the last six meetings and hold the advantage in the all-time series with a record of 97-19-1.

Gustavus earned its first MIAC sweep of the season last year with victories over the Pipers in late-November. The Gusties won 5-2 on Friday, Nov. 22 in St. Peter and then completed the six-point sweep with a 5-1 victory on Saturday, Nov. 23 in St. Paul.

#### ABOUT LAST WEEKEND

The Gustavus men's hockey team nearly earned its first series sweep of the season last weekend in Moorhead against the Cobbers of Concordia. Following a 2-1 victory over Concordia on Friday night, Gustavus jumped out to 3-0 lead through 41 minutes on Saturday. Despite the Gusties having a three-goal advantage early in the third period, Concordia refused to go quietly in its first MIAC series on home ice. The Cobbers scored three unanswered goals over the remaining minutes of regulation to send the game to overtime tied 3-3. After neither team could find the game-winner in overtime, the contest went into a shootout – the first of the season for both squads. After Gustavus missed on its opening shootout attempt, Concordia's Jordie Bancroft beat Erik Johnson to go up 1-0. Bancroft's goal turned out to the winner as Gustavus could not convert on its next two attempts.

Cameron Jackson and Conor Deal were the goal-scorers in Friday night's win, as Erik



### 2014-15 MIAC STANDINGS

SCHOOL	POINTS	MIAC	OVERALL
Saint John's	6	2-0-0	4-0-2
Augsburg	6	2-0-0	4-2-0
Gustavus	4	1-0-1	3-2-1
St. Thomas	4	1-0-1	2-2-2
Concordia	2	0-1-1	2-3-1
Saint Mary's	2	0-1-1	2-3-1
Hamline	0	0-0-0	3-3-0
Bethel	0	0-2-0	2-4-0
St. Olaf	0	0-2-0	1-5-0

### AROUND THE MIAC

#### Friday, Nov. 21

Saint Mary's at Saint John's | 7:00 p.m. Concordia at Bethel | 2:00 p.m. Concordia at Bethel | 7:00 p.m. Augsburg at Concordia (Wis.) | 7:00 p.m. Hamline at Gustavus | 7:005 p.m. Gustavus at Hamline | 7:30 p.m.

St. Olaf at St. Thomas | 7:30 p.m.

#### Saturday, Nov. 22

Saint Mary's at Saint John's | 4:00 p.m. St. Thomas at St. Olaf | 7:30 p.m.

### **USCHO.COM DIII MEN'S POLL**

No.	Team	Record	Points	Last Poll
1	St. Norbert (13)	5-0-1	291	1
2	Oswego (6)	5-0-0	286	2
3	Norwich	4-0-0	251	3
4	Plattsburgh	5-0-0	227	5
5	Adrian (1)	6-0-0	226	4
6	Wisconsin-Stevens Point	4-1-0	186	6
7	Babson	3-0-0	163	7
8	Trinity	2-0-0	147	10
9	Wisconsin-Eau Claire	3-0-1	140	9
10	Wisconsin-River Falls	4-0-0	88	14
11	Massachusetts-Boston	4-0-0	81	12
12	St. Scholastica	5-1-0	77	8
13	Geneseo	4-2-0	66	11
14	Bowdoin	1-0-1	64	13
15	St John's	4-0-2	49	15

### D3HOCKEY.COM DIII TOP 15 POLL

No.	Team	Recod	Points	Last Poll
1	St. Norbert (17)	5-0-1	297	1
2	Oswego State (3)	5-0-0	283	3
3	Plattsburgh State	5-0-0	236	9
4	Adrian	6-0-0	219	6
	UW-Stevens Point	4-1-0	211	2
6 7 8	Norwich	4-0-0	199	8 7
7	Trinity (Conn.)	2-0-0	183	7
8	UW-Eau Claire	3-0-1	166	10
9	Babson	3-0-0	152	11
10	Bowdoin	1-0-1	86	12
11	UW-River Falls	4-0-0	77	NR
12	Geneseo State	4-2-0	76	4
13	St. John's	4-0-2	62	NR
14	Mass-Boston	4-0-0	39	NR
15	Elmira	1-1-1-0	33	13

#### **GAME NOTES**

Johnson stopped 30-of-31 shots - 30 of which came in the final two periods - en route to his first career conference win.

Deal put Gustavus on the scoreboard first followed by a pair of Blake Schammel goals in Saturday afternoon's draw. Johnson made 28 sayes through regulation before stopping

#### ABOUT THE PIPERS

Following a disastrous 2013-14 season that saw the Hamline men's hockey team go 2-22-1 overall and 1-15-0 in MIAC play, Head Coach Cory Laylin looks to turn the program around in his first head coaching assignment at the collegiate ranks.

The Pipers have come out with a win and a loss in each of the first three weekends of the 2014-15 season, which includes a split most recently against WIAC opponents last weekend. Hamline suffered a 5-2 loss to UW-Eau Claire on Friday night in Eau Claire and then capped the weekend with a 2-0 victory over UW-Superior on Saturday night in

The Pipers rank sixth in the MIAC in scoring with a 2.33 goals per game average. Defensively, the Pipers rank seventh allowing an average of 3.17 goals. The Pipers are converting at 13.8-percent (5th/MIAC) on the power play and are killing 74.1 percent (8th/ MIAC) of penalties.

Through six games, freshman forward Brandon Reinholz and junior defenseman Jonny Gehrt lead the Pipers in scoring with five points each. Reinholz has three goals and two assists, while Gehrt has two goals and three assists. Junior forward Kevin Novakovich shares the team-lead in goals with three.

Sophomore goaltender John Sellie-Hanson enters the weekend as Hamline's No. 1 at 3-2-0 with 331:06 minutes under his belt. Sellie-Hanson shut out UW-Superior in a 34-save effort in his last start and will enter the team's first MIAC series with a .926 save percentage and a 2.54 goals against average.

#### SCHAMMEL LINE BREAKS OUT

All of Gustavus's eight points in last Saturday's 3-3 tie against Concordia were registered by the Schammel line of Blake Schammel, Conor Deal, and Tim Donohue. Schammel scored two goals and added an assists. Deal scored a goal and provided two assists, and Donohue recorded two assists. It was the best single-game performance by a Gustavus

Conor Deal and Tim Donohue also hit the scoresheet in Friday's win over the Cobbers with Deal scoring the game-winning goal on the power play in the first period and Donohue providing the assist on Cameron Jackson's opening goal.

Because of the MIAC's scoring system, which was adopted last season, Concordia earned two points in the conference standings compared to Gustavus's one after winning Saturday's shootout. Jack Walsh, Drew Aspinwall, and Blake Schammel were unable to convert on their shootout attempts. Concordia's Andrew Deters followed Walsh's miss with the only goal the Cobbers needed to earn the extra point.

Saturday's shootout was Gustavus's first of the season and second in the shootout era. The Gusties last went into a shootout after skating to a 2-2 tie against St. Olaf last season on Dec. 7, 2013 in St. Peter. In that game, Gustav Bengtson '14 converted on the Black and Gold's opening attempt, and goaltender John McLean turned away all three of St. Olaf's

#### SPECIAL TEAMS OFF TO FAST START

Gustavus's special teams are off to a fast start and are currently ranked second in the MIAC in special teams net at +2. The Gusties lead the league on the power play at 26.3-percent (5-19) and penalty kill at 94.4-percent (17-18).

Gustavus has scored a power play goal in its last four games, which includes a 2-for-5 showing against Concordia last weekend. Gustavus has also killed 11 consecutive penalties over the span of four games.

#### MOVEMBER MOVEMENT IN FULL SWING

The Gustavus hockey team is currently in the midst of Movember, a global event that helps raise vital awareness and funds for men's health issues, specifically prostate and testicular cancer initiatives. Movember is the global men's health charity encouraging men to grow and women to support the Mo (moustache) for the 30 days of November. Through the power of the moustache, awareness and funds are raised for men's health to combat prostate and testicular cancer.



#### **HEAD COACH BRETT PETERSEN**

15th Season 201-150-33 at Gustavus Office: 507-933-7615

Email: bpeters4@gustavus.edu

Brett Petersen is in his 15th season as the head coach of the Gustavus Adolphus men's hockey team.

The 2013-14 Gustavus men's hockey team posted its best finish in the conference standings since the 2009-10 season and made it back to the MIAC Playoff Championship for the third straight year after what was the team's seventh consecutive winning season. Gustavus finished second in the MIAC with 38 points after going 12-3-1 within conference play. After defeating Saint John's 3-2 in the MIAC Playoff Semifinals at Don Roberts Ice Rink, the Gusties saw their season end with a 2-1 loss to St. Thomas in front of a capacity crowd at the St. Thomas Ice Arena in the MIAC Playoff Championship. Head Coach Brett Petersen's club finished the year 16-7-4 overall, reaching the 15-win mark for the sixth straight season.



Gustavus had a strong showing in the MIAC's postseason awards last season with three players taking home all-conference honors. Gusties featured on the 20-player All-Conference Team included senior forward Corey Leivermann (North Mankato, Minn.), sophomore goaltender John McLean (Eagan, Minn.), and senior forward Adam Smyth (Burnsville, Minn.). Smyth earned all-conference marks for the second straight year, while Leivermann and McLean were both first time recipients. Corey Leivermann shared the MIAC scoring title after scoring 19 points off a league-leading 12 goals and seven assists inside conference play.

In his 15-plus seasons behind the Gustavus bench, Petersen has compiled a 201-150-33 overall record. His 201 wins at Gustavus ranks second behind legendary coach Don Roberts. He has been named MIAC Coach of the Year twice, once in 2001-02 after helping the Gusties make the jump from ninth place the year before to a second place finish in the conference, and again in 2009-10 after leading the Gusties to their first MIAC Title since 1993. While at Gustavus, Petersen has worked with 18 All-Conference players, three MIAC Player of the Year recipients, eight AHCA All-Americans and one National Player of the Year (David Martinson, 2010).

Within MIAC play, Gustavus holds a record 125-79-22 during the Petersen era. The Gusties have earned a trip to the MIAC Playoffs 13 straight seasons and have advanced to the MIAC Playoff Championship a total of six times under Petersen. Since the turn of the century, Gustavus has qualified for the NCAA Division III Tournament three times in 2009, 2010, and 2012. The Gusties advanced all the way to the NCAA Championship in 2009 where they fell to Neumann 4-1 at Herb Brooks Arena in Lake Placid, N.Y.

Petersen, a Roseville, Minnesota native, started his coaching career with the St. Paul Vulcans of the United States Hockey League (USHL) from 1992-1994. He was named assistant coach at St. Cloud State University of the Western Collegiate Hockey Association (WCHA) in the spring of 1994. During his six years at St. Cloud State, he coordinated the recruiting process for head coach Craig Dahl, while also being closely involved with practice planning, player development and bench coaching.

In the classroom, Petersen received his Bachelor of Science degree in business administration from the University of Denver in 1992 and his Master of Science degree in athletic administration in 2000 from St. Cloud State. He was a four-year letter winner in hockey while at Denver and was named to the WCHA All-Academic team for three years. Petersen served as the team's assistant captain during his junior and senior seasons.

Petersen had the opportunity to represent USA Hockey on several difference occasions during his playing career including the U.S. Olympic Festival in Oklahoma City in 1990 and the World University Games in Sapporo, Japan in 1991. He was drafted by the Calgary Flames of the National Hockey League (NHL), but did not play professional hockey.

Along with this coaching duties at Gustavus, Petersen's responsibilities include managing Lund Arena, the College's multi-purpose facility that houses the ice sheet from October through March for team practices and games. The facility is then used for physical education classes, concerts and conventions the rest of the year.

Brett lives in St. Peter with his wife, Linda, and their daughters, Katherine and Natalie.

THE PETERSEN FILE					
Hometown	Coaching	Year	Overall	MIAC	Finish
Roseville, Minnesota	• 1992-94 - Assistant Coach, St. Paul Vulcans (USHL)	2000-01 2001-02	6-16-3 14-9-4	3-11-2 9-4-4	9th 2nd
Education	• 1994-00 - Assistant Coach, St. Cloud State	2002-03 2003-04	14-12-1 12-11-3	8-7-1 9-5-2	4th 3rd
Bachelor's Degree: Business     Administration (Denver `92)	(WCHA)	2004-05 2005-06	10-14-1 14-11-1	7-8-1 9-7-0	T-5th 5th
• Master's Degree: Sport Administration (St. Cloud State `00)	Coaching Awards  • MIAC Coach of the Year - 2002, 2010	2006-07 2007-08	11-13-2 13-12-1	9-6-1 10-6-0	5th 4th
		2008-09 2009-10	19-11-0 20-7-2	10-6-0 12-2-2	T-2nd 1st
• Wife, Linda; daughters Katherine and	NCAA Appearances • 2009, 2010, 2012	2010-11 2011-12	15-10-2 17-7-5	8-6-2 8-5-3	T-4th 2nd
Natalie.	MIAC TIME	2012-13 2013-14	17-8-3 16-7-4	9-5-2 12-3-1	4th 2nd
	MIAC Titles • 2010	<u>2014-15</u> <b>TOTALS</b>	3-2-1 <b>201-150-33</b>	1-0-1 <b>124-79-21</b>	



### **GAME 2014-15 GUSTAVUS TEAM SUPERLATIVES**

**Largest Margin of Victory:** 3, 6-3 win vs. St. Olaf (Nov. 2)

**Largest Margin of Defeat:** 3, 4-1 loss to UW-Stevens Poin (Nov. 7)

**Most Goals, Game:** 6, 6-3 win vs. St. Olaf (Nov. 2)

**Most Goals, 1st Period:** 2, 2-1 win vs. Concordia (Nov. 14)

Most Goals, 2nd Period: 3, 6-3 win vs. St. Olaf (Nov. 2)

**Most Goals, 3rd Period:** 3, 6-3 win vs. St. Olaf (Nov. 2)

**Most Goals Allowed, 1st Period:** 3, 4-2 loss vs. Bethel (Oct. 31)

**Most Goals Allowed, 2nd Period:** 2 (2x), 4-1 loss vs. UW-Stevens Point (Nov. 7)

**Most Goals Allowed, 3rd Period:** 3, 3-3 tie vs. Concordia (Nov. 15)

**Most Shots, Game:** 41, 4-3 win vs. UW-Stout (Nov. 8)

**Most Shots, 1st Period:** 15, 4-2 loss vs. Bethel (Oct. 31)

Most Shots, 2nd Period: 13, 6-3 win vs. St. Olaf (Nov. 2)

**Most Shots, 3rd Period:** 11 (3x), most recent 4-3 win vs. UW-Stout (Nov. 8)

Most Shots, OT: 7, 4-3 win vs. UW-Stout (Nov. 8)

Most Shots Allowed, Game: 35, 4-3 win vs. UW-Stout (Nov. 8)

**Most Shots Allowed, 1st Period:** 13, 4-3 win vs. UW-Stout (Nov. 8)

**Most Shots Allowed, 2nd Period:** 18, 2-1 win vs. Concordia (Nov. 14)

**Most Shots Allowed, 3rd Period:** 12 (2x), most recent 2-1 win vs. Concordia (Nov. 14)

**Most Shots Allowed, OT:** 2, 3-3 tie vs. Concordia (Nov. 15)

**Fewest Shots, Game:** 15, 2-1 win vs. Concordia (Nov. 14)

**Fewest Shots, Regulation Period:** 3, second period of 2-1 win vs. Concordia (Nov. 14)

**Fewest Shots, 1st Period:** 4 (2x), most recent 3-3 tie vs. Concordia (Nov. 15)

Fewest Shots, 2nd Period: 3, 2-1 win vs. Concordia (Nov. 14)

Fewest Shots, 3rd Period: 5, 2-1 win vs. Concordia (Nov. 14)

**Fewest Shots, OT:** 0, 3-3 tie vs. Concordia (Nov. 15)

Fewest Shots Allowed, Game: 28 (2x), 3-3 tie vs. Concordia (Nov. 15)

Fewest Shots Allowed, Regulation Period: 2, first period of 2-1 win vs. Concordia (Nov. 14)

**Fewest Shots Allowed, 1st Period:** 2, 2-1 win vs. Concordia (Nov. 14)

**Fewest Shots Allowed, 2nd Period:** 7 (2x), 4-1 loss vs. UW-Stevens Point

**Fewest Shots Allowed, 3rd Period:** 7, 4-2 loss vs. Bethel (Oct. 31)

**Fewest Shots Allowed, OT:** 0, 4-3 win vs. UW-Stout (Nov. 8)

**Most PIM, Game:** 42, 4-3 win vs. UW-Stout (Nov. 8)

Most Opponent PIM, Game: 55, 4-3 win vs. UW-Stout (Nov. 8)

**Most Combined PIM:** 76, 4-3 win vs. UW-Stout (Nov. 8)

**Fewest PIM, Game**: 4 (2x), most recent 2-1 win vs. Concordia (Nov. 14)

**Fewest Opponent PIM, Game:** 2, 2-1 win vs. Concordia (Nov. 14)

**Fewest Combined PIM, Game:** 6, 2-1 win vs. Concordia (Nov. 14)

**Most PPG, Game:** 1 (5x), most recent 3-3 tie vs. Concordia (Nov. 15)

**Best PP, Game:** 1-1, 2-1 win vs. Concordia (Nov. 14)

**Most PP Opportunities, Game:** 4 (2x), most recent 3-3 tie vs. Concorida (Nov. 15)

**Best PK:** 5-5, 4-2 loss vs. Bethel (0ct. 31)

**Most Opponent PPG, Game:** 1, 6-3 win vs. St. Olaf (Nov. 2)

**Most Opponent PP Opportunities, Game:** 5, 4-2 loss vs. Bethel (Oct. 31)

**Best Opponent PK:** 3-3, 4-1 loss vs. UW-Stevens Point (Nov. 7)



### 2014-15 GUSTAVUS MEN'S HOCKEY ROSTER

<u>NO.</u>	<u>NAME</u>	<u>YR</u>	<u>POS</u>	<u>HGT</u>	<u>WGT</u>	<u>HOMETOWN</u>	HIGH SCHOOL	LAST TEAM
1	John McLean	Jr.	G	6-8	220	Eagan, Minn.	Minehaha Academy	Wisconsin Wilderness (SIJHL)
2	Sam Smith	Sr.	D	5-11	205	Vancouver, B.C.	Flower Mound	Texas Valley Sr. Warriors (EJHL)
3	Jared Docken	So.	D	5-10	175	Northfield, Minn.	Northfield	Brookings Blizzard (NAHL)
4	Jack Walsh <sup>C</sup>	Sr.	F	6-3	200	Mahtomedi, Minn.	Mill-Murray	Austin Bruins (NAHL)
5	Drew Aspinwall	So.	D	6-1	195	Maple Grove, Minn.	Maple Grove	Fresno Monsters (NAHL)
6	Tyler Lapic <sup>C</sup>	Sr.	F	6-2	200	New Prague, Minn.	New Prague	Wisconsin (WCHA)
7	Schyler Adams	Sr.	F	5-9	185	New Prague, Minn.	New Prague	Owatonna Express (NAHL)
9	Jake McCann	Fr.	F	5-9	165	Shoreview, Minn.	Roseville	Minot Minotauros (NAHL)
10	Gavin Tufte	Jr.	F	6-0	220	Blaine, Minn.	Blaine	UW-Stout (WIAC)
11	Jake Bushey	Fr.	D	6-0	180	Duluth, Minn.	Duluth Marshall	Fairbanks Ice Dogs (NAHL)
12	Conor Deal	Fr.	F	5-11	185	Anchorage, Alaska	Polaris K-12 School	Kenai River Brown Bears (NAHL)
13	Cameron Jackson	So.	D	6-1	190	Lakevi <mark>ll</mark> e, Minn.	Lakeville South	Fort Frances Lakers (SIJHL)
14	Tim Donohue	Fr.	F	5-11	195	Bloomington, Minn.	Jefferson	Minot Minotauros (NAHL)
15	Matt Petersen	So.	D	5-11	180	Center City, Minn.	Chisago Lakes	Granite City Lumberjacks (NA3HL)
16	Darren Lapic	Jr.	F	6-2	210	New Prague, Minn.	New Prague	Odessa Jackalopes (NAHL)
17	Sam Akins	So.	F	6-2	205	Stowe, Vt	Northwood	Dallas Ice Jets (WSHL)
18	Colin Hernon	Fr.	F	5-11	<mark>18</mark> 0	Bloo <mark>mington, Min</mark> n.	Jefferson	Minnesota Magicians (NAHL)
19	Sam Majka	So.	F	6-0	190	Wayz <mark>ata, Minn.</mark>	Wayzata	Coquitlam Express (BCHL)
20	Nate Paulsen	Sr.	D	6-2	195	La Habr <mark>a, Calif.</mark>	La Habra	Wisconsin Wilderness (SIJHL)
21	Mason Wyman	So.	F	6-3	210	Burnsville, Minn.	Burnsville	Minnesota Flying Aces (NA3HL)
22	Andy Pearson	Sr.	F	5-10	180	Burnsville, M <mark>inn.</mark>	Burnsville	Alaska Avalanche (NAHL)
23	Blake Barnes	So.	D	5-11	175	Broken Arrow <mark>, Okla.</mark>	Shattuck-St. Mary's	Texas Valley Sr. Warriors (EJHL)
24	Cory Ellis	Sr.	F	<mark>6-</mark> 2	215	St. Paul, Minn.	St. Paul Johnson	Austin Bruins (NAHL)
25	Ross Kovacs	So.	D	6-3	215	Dickinson, N.D.	Dickinson	Hawkesbury Hawks (CCHL)
26	Blake Schammel	Sr.	F	5-10	190	Red Wing, Minn.	Red Wing	Bismarck Bobcats (NAHL)
27	Joncarlo Westerlund	So.	F	5-11	185	Baudette, Minn.	Lake of the Woods	Dallas Ice Jets (WSHL)
30	Isaak Tjaden	Fr.	G	5-9	155	Eagan, Minn.	Northfield	Billings Bulls (AWHL)
35	Erik Johnson	So.	G	6-1	180	Rice, Minn.	Sauk Rapids-Rice	Rochester Ice Hawks (MNJHL)


**HEAD COACH:** Brett Petersen (15th Season)

**ASSISTANT COACH:** David Martinson

C: Denotes Captain



#### 2014-15 GUSTAVUS MEN'S HOCKEY PRONUNCIATION GUIDE



**FRONT ROW (L TO R)** | Erik Johnson, Andy Pearson, Sam Smith, Nate Paulsen, Tyler Lapic, Jack Walsh, Cory Ellis, Blake Schammel, Schyler Adams, John McLean

**SECOND ROW (L TO R)** | Head Coach Brett Petersen, Cameron Jackson, Darren Lapic, Ross Kovacs, Mason Wyman, Sam Akins, Gavin Tufte, Drew Aspinwall, Sam Majka, Isaak Tjaden, Assistant Coach David Martinson

**TOP ROW (L TO R)** | Student Manager Andy Regner, Jake McCann, Joncarlo Westerlund, Coin Hernon, Blake Barnes, Jake Bushey, Tim Donohue, Matt Petersen, Conor Deal, Jared Docken

### **PRONUNCIATION GUIDE**


7	Schyler Adams (SKY-ler)	19	Sam Majka (MAY-kuh)
10	Gavin Tufter (TUFF-tee)	21	Mason Wyman (WHY-man)
11	Jake Bushey (BUSH-ie)	25	Ross Kovacs (COE-vacks)
14	Tim Donohue (DONNA-hue)	26	Blake Schammel (SHAM-el)
17	Sam Akins (A (as in acorn)-kins)	30	Isaak Tjaden (CHAY-den)
25	Ross Kovacs (COE-vacks)		(CH as in church)
25	ROSS KOVACS (COE-VACKS)		(CH as in church)



### 2014-15 INDIVIDUAL GAME HIGHS



No. 1 John McLean Fewest Goals: N/A Most Saves: N/A **Most Minutes:** N/A Winning-Streak: N/A



No. 5 Drew Aspinwall Goals: 1. Nov. 8 vs. UW-Stout Assists: 2, Nov. 2 vs. St. Olaf Points: 2, Nov. 2 vs. St. Olaf

Plus/Minus: +1 (2x), last Nov. 14 vs. Concordia

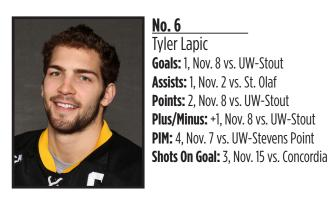
PIM: 2, Oct. 31 vs. Bethel

Shots On Goal: 4, Oct. 31 vs. Bethel



No. 2 Sam Smith Goals: N/A Assists: N/A Points: N/A

Plus/Minus: +2, Nov. 8 vs. UW-Stout **PIM:** 2 (3x), Nov. 8 vs. UW-Stout Shots On Goal: 3, Nov. 8 vs. UW-Stout



No. 6 Tyler Lapic Goals: 1, Nov. 8 vs. UW-Stout Assists: 1, Nov. 2 vs. St. Olaf Points: 2, Nov. 8 vs. UW-Stout Plus/Minus: +1, Nov. 8 vs. UW-Stout PIM: 4, Nov. 7 vs. UW-Stevens Point



No. 3 Jared Docken Goals: N/A

Assists: 1, Nov. 8 vs. UW-Stout Points: 1. Nov. 8 vs. UW-Stout

Plus/Minus: +1 (3x), last Nov. 8 vs. UW-Stout PIM: 2. Nov. 7 vs. UW-Stevens Point **Shots On Goal:** 4, Nov. 8 vs. UW-Stout



No. 7 Schyler Adams Goals: N/A Assists: N/A Points: N/A Plus/Minus: N/A PIM: N/A Shots On Goal: N/A



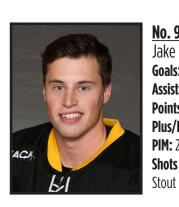
No. 4 Jack Walsh Goals: N/A

Assists: 1, Nov. 8 vs. UW-Stout Points: 1, Nov. 8 vs. UW-Stout Plus/Minus: +1, Nov. 2 vs. St. Olaf

PIM: N/A

**Shots On Goal:** 2 (2x), last Nov. 14 vs.

Concordia



No. 9 Jake McCann Goals: N/A Assists: 1, Nov. 2 vs. St. Olaf Points: 1, Nov. 2 vs. St. Olaf Plus/Minus: +1, Nov. 2 vs. St. Olaf PIM: 2 (2x), last Nov. 14 vs. Concordia **Shots On Goal:** 1 (2x), last Nov. 8 vs. UW-



### 2014-15 INDIVIDUAL GAME HIGHS



No. 10 Gavin Tufte Goals: 1 (2x), Nov. 8 vs. UW-Stout Assists: 1. Nov. 2 vs. St. Olaf

Points: 2, Nov. 2 vs. St. Olaf Plus/Minus: +2, Nov. 2 vs. St. Olaf PIM: 2, Nov. 8 vs. UW-Stout

Shots On Goal: 4 (2x), Nov. 8 vs. UW-Stout



No. 14 Tim Donohue Goals: N/A

Assists: 2, Nov. 15 vs. Concordia Points: 2. Nov. 15 vs. Concordia Plus/Minus: +2, 2, Nov. 15 vs. Concordia PIM: 2 (3x), last Nov. 8 vs. UW-Stout **Shots On Goal:** 3, Oct. 31 vs. Bethel



No. 11 **Jake Bushey** 

Goals: 2, Nov. 2 vs. St. Olaf Assists: 1. Nov. 2 vs. St. Olaf Points: 3. Nov. 2 vs. St. Olaf

**Plus/Minus:** 0 (2x), last Nov. 15 vs. Concordia

PIM: 15, Nov. 8 vs. UW-Stout

**Shots On Goal:** 5. Nov. 8 vs. UW-Stout



No. 15

Matt Petersen Goals: N/A Assists: N/A Points: N/A Plus/Minus: N/A PIM: N/A

Shots On Goal: N/A



No. 12 Conor Deal

Goals: 1 (3x), last Nov. 15 vs. Concordia

**Assists:** 2. Nov. 15 vs. Concordia Points: 3, Nov. 15 vs. Concordia

**Plus/Minus:** +2 (2x), last Nov. 15 vs. Concordia PIM: 2 (2x). Nov. 7 vs. UW-Stevens Point

Shots On Goal: 4, Oct. 31 vs. Bethel



No. 16

Darren Lapic Goals: N/A

**Assists:** 1 (2x), last Nov. 7 vs. UW-Stevens Point **Points:** 1 (2x), last Nov. 7 vs. UW-Stevens **Plus/Minus:** 0 (2x), last Nov. 8 vs. UW-Stout

PIM: 15. Nov. 8 vs. UW-Stout

**Shots On Goal:** 3 (2x), last Nov. 7 vs. UW-

Stevens Point



No. 13

Cameron Jackson Goals: 1, Nov. 2 vs. St. Olaf **Assists:** 1, Nov. 14 vs. Concordia **Points:** 1 (2x), last Nov. 14 vs. Concordia Plus/Minus: +3, Nov. 2 vs. St. Olaf

PIM: N/A

**Shots On Goal:** 2 (2x), last Nov. 14 vs.

Concordia



No. 17

Sam Akins Goals: N/A Assists: N/A Points: N/A

Plus/Minus: +1, Nov. 2 vs. St. Olaf

PIM: N/A

Shots On Goal: 2, Nov. 2 vs. St. Olaf



### 2014-15 INDIVIDUAL GAME HIGHS



No. 18 Colin Hernon Goals: 1, Nov. 2 vs. St. Olaf

Assists: N/A

**Points:** 1, Nov. 2 vs. St. Olaf **Plus/Minus:** +1, Nov. 2 vs. St. Olaf

PIM: N/A

Shots On Goal: 5, Nov. 2 vs. St. Olaf



No. 22 Andy Pearson Goals: 1, Nov. 2 vs. St. Olaf

**Assists:** 1 (3x), last Nov. 14 vs. Concordia **Points:** 1 (4x), last Nov. 14 vs. Concordia **Plus/Minus:** +3, Nov. 2 vs. St. Olaf

PIM: N/A

**Shots On Goal:** 5, Nov. 7 vs. UW-Stevens

Point



No. 19 Sam Majka Goals: N/A

Assists: 1, Nov. 14 vs. Concordia
Points: 1, Nov. 14 vs. Concordia
Plus/Minus: +1, Oct. 31 vs. Bethel
PIM: 2, Nov. 15 vs. Concordia

Shots On Goal: 2, Nov. 15 vs. Concordia



No. 23
Blake Barnes
Goals: N/A

Assists: N/A
Points: N/A

**Plus/Minus:** 0, Nov. 14 vs. Concordia **PIM:** 2, Nov. 8 vs. UW-Stout **Shots On Goal:** 1, Oct. 31 vs. Bethel



No. 20 Nate Paulsen Goals: N/A Assists: N/A Points: N/A Plus/Minus: N/A PIM: N/A

Shots On Goal: N/A



No. 24 Cory Ellis Goals: N/A Assists: N/A Points: N/A

**Plus/Minus:** 0 (3x), last Nov. 15 vs. Concordia

PIM: N/A


Shots On Goal: 2, Nov. 8 vs. UW-Stout



No. 21 Mason Wyman Goals: N/A Assists: N/A Points: N/A

Plus/Minus: 0 (2x), last Nov. 15 vs. Concordia

**PIM:** 2, Nov. 15 vs. Concordia **Shots On Goal:** 2, Oct. 31 vs. Bethel



No. 25 Ross Kovacs Goals: N/A Assists: N/A Points: N/A

Plus/Minus: +1 (2x), last Nov. 15 vs. Concordia

PIM: 2, Nov. 2 vs. St. Olaf

Shots On Goal: 2 (2x), last Nov. 8 vs. UW-

Stout



### 2014-15 INDIVIDUAL GAME HIGHS



No. 26
Blake Schammel
Goals: 2, Nov. 15 vs. Concordia
Assists: 1 (2x), last Nov. 15 vs. Concordia
Points: 3, Nov. 15 vs. Concordia

Points: 3, Nov. 15 vs. Concordia
Plus/Minus: +2, Nov. 15 vs. Concordia
PIM: 2, Nov. 15 vs. Concordia

**Shots On Goal:** 6, Nov. 15 vs. Concordia



No. 30 Isaak Tjaden Fewest Goals: N/A Most Saves: N/A Most Minutes: N/A Winning-Streak: N/A



No. 27
Joncarlo Westerlund
Goals: N/A
Assists: N/A
Points: N/A
Plus/Minus: N/A
PIM: N/A
Shots On Goal: N/A



Erik Johnson Fewest Goals: 1, Nov. 14 vs. Concordia Most Saves: 32, Nov. 8 vs. UW-Stout Most Minutes: 65:00, Nov. 15 vs. Concordia

Winning-Streak: 1

No. 35





### 2014-15 COMBINED STATISTICS

# Gustavus Adolphus Hockey Gustavus Adolphus Combined Team Statistics (as of Nov 18, 2014) All games

	Date	Opponent		Score	Att.
	Oct 31	vs Bethel University	L	2-4	300
	Nov 02	vs St. Olaf College	W	6-3	100
	Nov 07	#2 UW-STEVENS POINT	L	1-4	515
	Nov 08	UW-STOUT	Wot	4-3	535
*	Nov 14	at Concordia-M'head	W	2-1	317
*	Nov 15	at Concordia-M'head	To2	3-3	253
Т	EAM STATI	STICS	GAC		OPP
S	HOT STATIS	STICS			
	Goals-Shot a	attempts	18-166		18-181
	Shot pct.		.108		.099
	Goals/Game		3.0		3.0
	Shots/Game		27.7		30.2
P	OWER PLAY	YS			
	Goals-Power		5-17		0-17
	Conversion F	Percent	.294		.000
	Shot Attempt	ts	35		28
	Shot Percent		.143		.000
(	SOAL BREAK	(DOWN			
	Power Play		5		0
	Short-hande	d	2		4
	Empty net		1		1
	Penalty		0		0
	Unassisted		1		3
	Overtime		1		0
	Shootout		0		0
	Delayed Pen	alty	0		0
	ENALTIES				
	Number		30		31
	Minutes		82		106
	Penalties/Ga		5.0		5.2
	Pen minutes	/Game	13.7		17.7
S	HOOTOUTS	(Made-Att)	0-3		1-2

	ord:	Over	****		Hom			Away	N	leutra	L
	GAMES	3-2-			1-1-(	-		1-0-1		1-1-0	
	NFERENCE	1-0-			0-0-0			1-0-1		0-0-0	
NON	N-CONFERENCE	2-2-	0		1-1-(	0		0-0-0		1-1-0	
	Player		gp	<b>g</b> 3	а	pts	sh		pen-min	рр	sł
	Conor Deal		6		3	6	14	.214	2-4	1	(
	Jake Bushey		5	4	1	5	12	.333	2-15	2	(
26	Blake Schammel		6	3	2	5	15	.200	1-2	2	(
	Andy Pearson		6	1	3	4	17	.059	0-0	0	(
14	Tim Donohue		6	0	4	4	7	.000	3-6	0	(
10	Gavin Tufte		6	2	1	3	13	.154	1-2	0	(
5	Drew Aspinwall		6	1	2	3	10	.100	1-2	0	1
6	Tyler Lapic		6	1	2	3	9	.111	5-10	0	•
13	Cameron Jackson		4	2	0	2	5	.400	0-0	0	(
16	Darren Lapic		5	0	2	2	8	.000	5-21	0	(
18	Colin Hernon		4	1	0	1	14	.071	0-0	0	(
3	Jared Docken		6	0	1	1	9	.000	1-2	0	(
19	Sam Majka		3	0	1	1	2	.000	1-2	0	(
9	Jake McCann		5	0	1	1	2	.000	2-4	0	(
4	Jack Walsh		6	0	1	1	7	.000	0-0	0	(
17	Sam Akins		3	0	0	0	3	.000	0-0	0	-
23	Blake Barnes		3	0	0	0	1	.000	1-2	0	(
24	Cory Ellis		6	0	0	0	4	.000	0-0	0	- (
25	Ross Kovacs		6	0	0	0	6	.000	1-2	0	(
2	Sam Smith		6	0	0	0	6	.000	3-6	0	-
21	Mason Wyman		4	0	0	0	2	.000	1-2	0	(
	Total		6	18	24	42	166	.108	30-82	5	
	Opponents		6	18	21	39	181	.099	31-106	0	4
##	Goalie	gp		min	ga		avg	saves	save%	w-l-t	
	Erik Johnson	6	;	366:09	17	2	2.79	163	.906	3-2-1	
	EMPTY NET	2		3:16	1		-	0	.000	0-0-0	
	Total	6		369:25	18		2.92	163	.901	3-2-1	
	Opponents	6	(	369:25	18	2	2.92	148	.892	2-3-1	

Attendance Summary				GAC		Opponent
Total				1050		570
Dates/Avg Per Date				2/525		2/285
Neutral Site #/Avg				2/200		
Goals by Period	1st	2nd	3rd	ОТ	Total	
Gustavus Adolphus	5	6	6	1	18	
Opponents	7	5	6	0	18	
Saves by Period	1st	2nd	3rd	ОТ	Total	
Gustavus Adolphus	47	62	52	2	163	
Opponents	49	47	46	6	148	



### **2014-15 TEAM STATISTICS**

#### Gustavus Adolphus Hockey Gustavus Adolphus Overall Team Statistics (as of Nov 18, 2014) All games

Overall: 3-2-1 Conf: 1-0-1 Home: 1-1-0 Away: 1-0-1 Neut: 1-1-0

TEAM STATISTICS	GAC	OPP
SHOT STATISTICS		
Goals-Shot attempts	18-166	18-181
Shot pct.	.108	.099
Goals/Game	3.0	3.0
Shots/Game	27.7	30.2
Assists	24	21
POWER PLAYS		
Goals-Power Plays	5-17	0-17
Conversion Percent	.294	.000
Shot Attempts	35	28
Shot Percent	.143	.000
GOAL BREAKDOWN		
Total Goals	18	18
Power Play	5	0
Short-handed	2	4
Empty net	1	1
Penalty	0	0
Unassisted	1	3
Overtime	1	0
Shootout	0	0
Delayed Penalty	0	0
PENALTIES		
Number	30	31
Minutes	82	106
Penalties/Game	5.0	5.2
Pen minutes/Game	13.7	17.7
Minor	26	23
Major	2	4
10-minute Misconduct	0	0
Game Misconduct	0	1
Gross Misconduct	0	0
Match	2	3
SHOOTOUTS (Made-Att)	0-3	1-2
ATTENDANCE		
Total	1050	570
Dates/Avg Per Date	2/525	2/285
Neutral Site #/Avg	2/200	,
	-,	

Goals by Period	1st	2nd	3rd	ОТ	Total
Gustavus Adolphus	5	6	6	1	18
Opponents	7	5	6	0	18

Saves by Period	1st	2nd	3rd	ОТ	Total
Gustavus Adolphus	47	62	52	2	163
Opponents	49	47	46	6	148

### 2014-15 INDIVIDUAL STATISTICS

# Gustavus Adolphus Hockey Gustavus Adolphus Overall Individual Statistics (as of Nov 18, 2014) All games

Overall: 3-2-1 Conf: 1-0-1 Home: 1-1-0 Away: 1-0-1 Neut: 1-1-0

					Shots				Р	enaltie	s					G	oals						
##	Player	gp	g	а	pts	sh	sh%	+-	pen-min	min	maj	oth	pp	sh	fg	gw	gt	ot	ht	pn	ua		
12	Conor Deal	6	3	3	6	14	.214	+3	2-4	2	0	0	1	0	1	1	0	0	0	0	0		
11	Jake Bushey	5	4	1	5	12	.333	-3	2-15	0	1	1	2	0	0	0	0	0	0	0	0		
26	Blake Schammel	6	3	2	5	15	.200	+2	1-2	1	0	0	2	0	0	0	0	0	0	0	0		
22	Andy Pearson	6	1	3	4	17	.059	-1	0-0	0	0	0	0	0	0	0	0	0	0	0	0		
14	Tim Donohue	6	0	4	4	7	.000	+2	3-6	3	0	0	0	0	0	0	0	0	0	0	0		
10	Gavin Tufte	6	2	1	3	13	.154	-1	1-2	1	0	0	0	0	0	1	0	1	0	0	0		
5	Drew Aspinwall	6	1	2	3	10	.100	-4	1-2	1	0	0	0	1	0	0	0	0	0	0	1		
6	Tyler Lapic	6	1	2	3	9	.111	-3	5-10	5	0	0	0	1	1	0	0	0	0	0	0		
13	Cameron Jackson	4	2	0	2	5	.400	+2	0-0	0	0	0	0	0	1	1	0	0	0	0	0		
16	Darren Lapic	5	0	2	2	8	.000	-3	5-21	3	1	1	0	0	0	0	0	0	0	0	0		
18	Colin Hernon	4	1	0	1	14	.071	0	0-0	0	0	0	0	0	0	0	0	0	0	0	0		
3	Jared Docken	6	0	1	1	9	.000	0	1-2	1	0	0	0	0	0	0	0	0	0	0	0		
19	Sam Majka	3	0	1	1	2	.000	-2	1-2	1	0	0	0	0	0	0	0	0	0	0	0		
9	Jake McCann	5	0	1	1	2	.000	-3	2-4	2	0	0	0	0	0	0	0	0	0	0	0		
4	Jack Walsh	6	0	1	1	7	.000	-2	0-0	0	0	0	0	0	0	0	0	0	0	0	0		
17	Sam Akins	3	0	0	0	3	.000	-1	0-0	0	0	0	0	0	0	0	0	0	0	0	0		
23	Blake Barnes	3	0	0	0	1	.000	-5	1-2	1	0	0	0	0	0	0	0	0	0	0	0		
24	Cory Ellis	6	0	0	0	4	.000	-4	0-0	0	0	0	0	0	0	0	0	0	0	0	0		
25	Ross Kovacs	6	0	0	0	6	.000	0	1-2	1	0	0	0	0	0	0	0	0	0	0	0		
2	Sam Smith	6	0	0	0	6	.000	-1	3-6	3	0	0	0	0	0	0	0	0	0	0	0		
21	Mason Wyman	4	0	0	0	2	.000	-3	1-2	1	0	0	0	0	0	0	0	0	0	0	0		
	Total	6	18	24	42	166	.108	-27	30-82	26	2	2	5	2	3	3	0	1	0	0	1		
	Opponents	6	18	21	39	181	.099	-	31-106	23	4	4	0	4	3	2	1	0	0	0	3		

			Goal a	verage		Save	s		Record	ł			Goals	allow	ed	
##	Goalie	gp-gs	minutes	ga	avg	saves	pct	w	I	t	sho	pp	sh	en	pen	sog
35	Erik Johnson	6-6	366:09	17	2.79	163	.906	3	2	1	0	0	4	0	0	0
TM	EMPTY NET	2-0	3:16	1	-	0	.000	0	0	0	0	0	0	1	0	0
	Total	6-0	369:25	18	2.92	163	.901	3	2	1	0	0	4	1	0	0
	Opponents	6-0	369:25	18	2.92	148	892	2	3	1	0	5	2	1	0	0



### **2014-15 CATEGORY LEADERS**

#### **Gustavus Adolphus Hockey** Gustavus Adolphus Category Leaders (as of Nov 18, 2014) All games

Sh 

Sh

## Points	GP	G	Α	Pts
12 Conor Deal	6	3	3	6
11 Jake Bushey	5	4	1	5
26 Blake Schammel	6	3	2	5 4 4 3 3 2 2
22 Andy Pearson	6	1	3	4
14 Tim Donohue	6	0	4	4
10 Gavin Tufte	6	2	1	3
5 Drew Aspinwall	6	1	2	3
6 Tyler Lapic	6	1	2	3
13 Cameron Jackson	4	2	0	2
16 Darren Lapic	5	0	2	2
## Goals	GP	G	Α	Pts
11 Jake Bushey	5	4	1	
12 Conor Deal	6	3	3	5 6 5 3 2 4 3
26 Blake Schammel	6	3	2	5
10 Gavin Tufte	6		1	3
13 Cameron Jackson	4	2	0	2
22 Andy Pearson	6	1	3 2 2	4
5 Drew Aspinwall	6	1	2	3
6 Tyler Lapic	6	1	2	3
18 Colin Hernon	4	1	0	1
## Power-Play Goals	GP	PP	G	
11 Jake Bushey	5		2	
26 Blake Schammel	6		2	
## Short-Handed Goals	GP	SH	ıc	
5 Drew Aspinwall	6	31	1	
6 Tyler Lapic	6		1	
## Game-Winning Goals	GP	GW	_	
13 Cameron Jackson	4		1	
10 Gavin Tufte	6		1	
12 Conor Deal	6		1	
## Plus/Minus	GP	+,	/-	
12 Conor Deal	6	+	-3	
26 Blake Schammel	6		-2	
13 Cameron Jackson	4		-2	
14 Tim Donohue	6	+	-2	

## Assists	GP	G	Α	Pts	Sh	
14 Tim Donohue	6	0	4	4	7	
12 Conor Deal	6	3	3	6	14	
22 Andy Pearson	6	1	3	4	17	
26 Blake Schammel	6	3	2	5	15	
5 Drew Aspinwall	6	1	2	3	10	
6 Tyler Lapic	6	1	2	3	9	
16 Darren Lapic	5	0	2	2	8	
11 Jake Bushey	5	4	1	5	12	
10 Gavin Tufte	6	2	1	3	13	
3 Jared Docken	6	0	1	1	9	
## Shots	GP	G	Α	Pts	Sh	Sh%
22 Andy Pearson	6	1	3	4	17	.059
26 Blake Schammel	6	3	2	5	15	.200
12 Conor Deal	6	3	3	6	14	.214
18 Colin Hernon	4	1	0	1	14	.071
10 Gavin Tufte	6	2	1	3	13	.154
11 Jake Bushey	5	4	1	5	12	.333
5 Drew Aspinwall	6	1	2	3	10	.100
6 Tyler Lapic	6	1	2	3	9	.111
3 Jared Docken	6	0	1	1	9	.000
16 Darren Lapic	5	0	2	2	8	.000
##Chat Dat	CD	_		Dto	Sh	Sh%
## Shot Pct. 13 Cameron Jackson	<u>GP</u> 4	<b>G</b> 2	_ <u>A</u>	Pts	<u>511</u>	.400
13 Callieloli Jacksoli			U	_		. + 0 0
11 Take Bushey		4		5		333
11 Jake Bushey	5	4	1	2 5 6	12	.333
12 Conor Deal	5 6	4	1	6	12 14	.214
12 Conor Deal 26 Blake Schammel	5 6 6	4 3 3	1 3 2	6 5	12 14 15	.214
12 Conor Deal 26 Blake Schammel 10 Gavin Tufte	5 6 6	4 3 3 2	1 3 2 1	6 5 3	12 14 15 13	.214 .200 .154
12 Conor Deal 26 Blake Schammel 10 Gavin Tufte 5 Tyler Lapic	5 6 6 6	4 3 3 2 1	1 3 2 1 2	6 5 3	12 14 15 13 9	.214 .200 .154 .111
12 Conor Deal 26 Blake Schammel 10 Gavin Tufte 5 Tyler Lapic 5 Drew Aspinwall	5 6 6	4 3 2 1 1	1 3 2 1 2 2	6 5 3 3	12 14 15 13 9 10	.214 .200 .154 .111 .100
12 Conor Deal 26 Blake Schammel 10 Gavin Tufte 6 Tyler Lapic 5 Drew Aspinwall 18 Colin Hernon	5 6 6 6 6	4 3 3 2 1	1 3 2 1 2 2 0	6 5 3	12 14 15 13 9 10	.214 .200 .154 .111 .100
12 Conor Deal 26 Blake Schammel 10 Gavin Tufte 5 Tyler Lapic 5 Drew Aspinwall	5 6 6 6 6 4	4 3 2 1 1	1 3 2 1 2 2	6 5 3 3 1	12 14 15 13 9 10	.214 .200 .154 .111 .100
12 Conor Deal 26 Blake Schammel 10 Gavin Tufte 6 Tyler Lapic 5 Drew Aspinwall 18 Colin Hernon 22 Andy Pearson 9 Jake McCann	5 6 6 6 6 4 6 5	4 3 2 1 1 1 0	1 3 2 1 2 2 0 3 1	6 5 3 3 1 4 1	12 14 15 13 9 10 14 17	.214 .200 .154 .111 .100 .071
12 Conor Deal 26 Blake Schammel 10 Gavin Tufte 6 Tyler Lapic 5 Drew Aspinwall 18 Colin Hernon 22 Andy Pearson 9 Jake McCann ## Penalties	5 6 6 6 6 4 6 5	4 3 2 1 1 1	1 3 2 1 2 2 0 3 1	6 5 3 3 1 4 1	12 14 15 13 9 10 14 17	.214 .200 .154 .111 .100 .071
12 Conor Deal 26 Blake Schammel 10 Gavin Tufte 6 Tyler Lapic 5 Drew Aspinwall 18 Colin Hernon 22 Andy Pearson 9 Jake McCann  ##Penalties 6 Tyler Lapic	5 6 6 6 6 4 6 5	4 3 2 1 1 1 0	1 3 2 1 2 2 0 3 1	6 5 3 3 1 4 1 <b>Min</b>	12 14 15 13 9 10 14 17	.214 .200 .154 .111 .100 .071
12 Conor Deal 26 Blake Schammel 10 Gavin Tufte 6 Tyler Lapic 5 Drew Aspinwall 18 Colin Hernon 22 Andy Pearson 9 Jake McCann  ##Penalties 6 Tyler Lapic 16 Darren Lapic	5 6 6 6 4 6 5 <b>GP</b>	4 3 2 1 1 1 0	1 3 2 1 2 2 0 3 1	6 5 3 3 1 4 1 <b>Min</b> 10 21	12 14 15 13 9 10 14 17	.214 .200 .154 .111 .100 .071
12 Conor Deal 26 Blake Schammel 10 Gavin Tufte 6 Tyler Lapic 5 Drew Aspinwall 18 Colin Hernon 22 Andy Pearson 9 Jake McCann  ##Penalties 6 Tyler Lapic 16 Darren Lapic 2 Sam Smith	5 6 6 6 6 6 4 6 5 <b>GP</b>	4 3 2 1 1 1 0	1 3 2 1 2 2 0 3 1 5 5	6 5 3 3 1 4 1 <b>Min</b> 10 21 6	12 14 15 13 9 10 14 17	.214 .200 .154 .111 .100 .071
12 Conor Deal 26 Blake Schammel 10 Gavin Tufte 6 Tyler Lapic 5 Drew Aspinwall 18 Colin Hernon 22 Andy Pearson 9 Jake McCann  ##Penalties 6 Tyler Lapic 16 Darren Lapic 2 Sam Smith 14 Tim Donohue	5 6 6 6 6 4 6 5 <b>GP</b> 6 6	4 3 2 1 1 1 0	1 3 2 1 2 2 0 3 1 5 5 3 3	6 5 3 3 1 4 1 <b>Min</b> 10 21 6	12 14 15 13 9 10 14 17	.214 .200 .154 .111 .100 .071
12 Conor Deal 26 Blake Schammel 10 Gavin Tufte 6 Tyler Lapic 5 Drew Aspinwall 18 Colin Hernon 22 Andy Pearson 9 Jake McCann  ##Penalties 6 Tyler Lapic 16 Darren Lapic 2 Sam Smith 14 Tim Donohue 12 Conor Deal	5 6 6 6 6 6 4 6 5 <b>GP</b> 6 6 6 6 6 6	4 3 2 1 1 1 0	1 3 2 1 2 2 0 3 1 5 5 3 3 2	6 5 3 3 1 4 1 <b>Min</b> 10 21 6 4	12 14 15 13 9 10 14 17	.214 .200 .154 .111 .100 .071
12 Conor Deal 26 Blake Schammel 10 Gavin Tufte 6 Tyler Lapic 5 Drew Aspinwall 18 Colin Hernon 22 Andy Pearson 9 Jake McCann  ## Penalties 6 Tyler Lapic 16 Darren Lapic 2 Sam Smith 14 Tim Donohue 12 Conor Deal 9 Jake McCann	5 6 6 6 6 4 6 5 <b>GP</b> 6 6 6 6 6 6 6 6 6 6 6 6 6 6 6 6 6 6 6	4 3 2 1 1 1 0	1 3 2 1 2 2 0 3 1 5 5 3 3 2 2 2	6 5 3 3 1 4 1 <b>Min</b> 10 21 6 6 4 4	12 14 15 13 9 10 14 17	.214 .200 .154 .111 .100 .071
12 Conor Deal 26 Blake Schammel 10 Gavin Tufte 6 Tyler Lapic 5 Drew Aspinwall 18 Colin Hernon 22 Andy Pearson 9 Jake McCann  ## Penalties 6 Tyler Lapic 16 Darren Lapic 2 Sam Smith 14 Tim Donohue 12 Conor Deal 9 Jake McCann 11 Jake Bushey	5 6 6 6 6 6 4 6 5 <b>GP</b> 6 6 6 6 6 5 5 6 6 6 6 6 6 5 5 6 6 6 6	4 3 2 1 1 1 0	1 3 2 1 2 2 0 3 1 5 5 3 3 2 2 2 2	6 5 3 3 1 4 1 <b>Min</b> 10 21 6 4 4 4 15	12 14 15 13 9 10 14 17	.214 .200 .154 .111 .100 .071
12 Conor Deal 26 Blake Schammel 10 Gavin Tufte 6 Tyler Lapic 5 Drew Aspinwall 18 Colin Hernon 22 Andy Pearson 9 Jake McCann  ## Penalties 6 Tyler Lapic 16 Darren Lapic 2 Sam Smith 14 Tim Donohue 12 Conor Deal 9 Jake McCann 11 Jake Bushey 5 Drew Aspinwall	5 6 6 6 6 4 6 5 <b>GP</b> 6 6 6 6 6 6 6 6 6 6 6 6 6 6 6 6 6 6 6	4 3 2 1 1 1 0	1 3 2 1 2 2 0 3 1 5 5 3 3 2 2 2 2 1 2 2 1 2 1 2 1 2 1 2 1 2 1	6 5 3 3 1 4 1 10 21 6 6 4 4 15 2	12 14 15 13 9 10 14 17	.214 .200 .154 .111 .100 .071
12 Conor Deal 26 Blake Schammel 10 Gavin Tufte 6 Tyler Lapic 5 Drew Aspinwall 18 Colin Hernon 22 Andy Pearson 9 Jake McCann  ##Penalties 6 Tyler Lapic 16 Darren Lapic 2 Sam Smith 14 Tim Donohue 12 Conor Deal 9 Jake McCann 11 Jake Bushey 5 Drew Aspinwall 25 Ross Kovacs	5 6 6 6 6 6 6 6 6 6 6 6 6 6 6 6 6 6 6 6	4 3 2 1 1 1 0	1 3 2 1 2 2 0 3 1 5 5 3 3 2 2 2 2 1 1 1 1 1 1 1 1 1 1 1 1 1 1	6 5 3 3 1 4 1 10 21 6 6 4 4 15 2	12 14 15 13 9 10 14 17	.214 .200 .154 .111 .100 .071
12 Conor Deal 26 Blake Schammel 10 Gavin Tufte 6 Tyler Lapic 5 Drew Aspinwall 18 Colin Hernon 22 Andy Pearson 9 Jake McCann  ## Penalties 6 Tyler Lapic 16 Darren Lapic 2 Sam Smith 14 Tim Donohue 12 Conor Deal 9 Jake McCann 11 Jake Bushey 5 Drew Aspinwall	5 6 6 6 6 4 6 5 <b>GP</b> 6 6 6 6 6 6 6 6 6 6 6 6 6 6 6 6 6 6 6	4 3 2 1 1 1 0	1 3 2 1 2 2 0 3 1 5 5 3 3 2 2 2 2 1 2 2 1 2 1 2 1 2 1 2 1 2 1	6 5 3 3 1 4 1 10 21 6 6 4 4 15 2	12 14 15 13 9 10 14 17	.214 .200 .154 .111 .100 .071
12 Conor Deal 26 Blake Schammel 10 Gavin Tufte 6 Tyler Lapic 5 Drew Aspinwall 18 Colin Hernon 22 Andy Pearson 9 Jake McCann  ##Penalties 6 Tyler Lapic 16 Darren Lapic 2 Sam Smith 14 Tim Donohue 12 Conor Deal 9 Jake McCann 11 Jake Bushey 5 Drew Aspinwall 25 Ross Kovacs	5 6 6 6 6 6 6 5 5 6 6 6 6 6 <b>GP</b>	4 3 2 1 1 1 0	1 3 2 1 2 2 0 3 1 5 5 3 3 2 2 2 1 1 1 1	6 5 3 3 1 4 1 10 21 6 6 4 4 15 2	12 14 15 13 9 10 14 17	.214 .200 .154 .111 .100 .071
12 Conor Deal 26 Blake Schammel 10 Gavin Tufte 6 Tyler Lapic 5 Drew Aspinwall 18 Colin Hernon 22 Andy Pearson 9 Jake McCann  ##Penalties 6 Tyler Lapic 16 Darren Lapic 2 Sam Smith 14 Tim Donohue 12 Conor Deal 9 Jake McCann 11 Jake Bushey 5 Drew Aspinwall 25 Ross Kovacs 3 Jared Docken	5 6 6 6 6 6 6 5 5 6 6 6 6 <b>GP</b> 5	4 3 3 2 1 1 1 1 0	1 3 2 1 2 2 0 3 1 5 5 3 3 2 2 2 1 1 1 1 5 5	6 5 3 3 1 4 1 10 21 6 4 4 15 2 2 2 2	12 14 15 13 9 10 14 17	.214 .200 .154 .111 .100 .071
12 Conor Deal 26 Blake Schammel 10 Gavin Tufte 6 Tyler Lapic 5 Drew Aspinwall 18 Colin Hernon 22 Andy Pearson 9 Jake McCann  ##Penalties 6 Tyler Lapic 16 Darren Lapic 2 Sam Smith 14 Tim Donohue 12 Conor Deal 9 Jake McCann 11 Jake Bushey 5 Drew Aspinwall 25 Ross Kovacs 3 Jared Docken	5 6 6 6 6 6 6 5 5 6 6 6 6 <b>GP</b> 5 5	4 3 3 2 1 1 1 1 0	1 3 2 1 2 2 0 3 1 5 5 3 3 2 2 2 1 1 1 1 <b>en</b> 5 2	6 5 3 3 1 4 1 10 21 6 6 4 4 15 2 2 2 2 2 <b>Min</b> 21	12 14 15 13 9 10 14 17	.214 .200 .154 .111 .100 .071
12 Conor Deal 26 Blake Schammel 10 Gavin Tufte 6 Tyler Lapic 5 Drew Aspinwall 18 Colin Hernon 22 Andy Pearson 9 Jake McCann  ##Penalties 6 Tyler Lapic 16 Darren Lapic 2 Sam Smith 14 Tim Donohue 12 Conor Deal 9 Jake McCann 11 Jake Bushey 5 Drew Aspinwall 25 Ross Kovacs 3 Jared Docken  ##Penalty Minutes 16 Darren Lapic	5 6 6 6 6 6 6 5 5 6 6 6 6 <b>GP</b> 5	4 3 3 2 1 1 1 1 0	1 3 2 1 2 2 0 3 1 5 5 3 3 2 2 2 1 1 1 1 5 5	6 5 3 3 1 4 1 10 21 6 4 4 15 2 2 2 2	12 14 15 13 9 10 14 17	.214 .200 .154 .111 .100 .071

2 Sam Smith

12 Conor Deal

19 Sam Majka

10 Gavin Tufte

26 Blake Schammel

14 Tim Donohue

9 Jake McCann



### 2014-15 GOALS-ASSISTS-POINTS

#### Gustavus Adolphus Hockey Gustavus Adolphus Game-by-Game Goals-Assists-Points (as of Nov 18, 2014) All games

			2	3	4	5	6	9	10	11	12	13	14
Opponent	Date	Score	SMITH,SAM	DOCKEN, JAR	WALSH, JACK	ASPINWALL,	LAPIC,TYLER	MCCANN,JAK	TUFTE, GAVIN	BUSHEY, JAK	DEAL,CONOR	JACKSON,CA	DONOHUE,TI
vs BU	Oct 31	2-4 L	0 - 0 - 0	0 - 0 - 0	0 - 0 - 0	0 - 0 - 0	0 - 0 - 0	DNP	0 - 0 - 0	0 - 0 - 0	1 - 0 - 1	DNP	0 - 0 - 0
vs STO	Nov 02	6-3 W	0 - 0 - 0	0 - 0 - 0	0 - 0 - 0	0 - 2 - 2	0 - 1 - 1	0 - 1 - 1	1 - 1 - 2	2 - 1 - 3	0 - 1 - 1	1 - 0 - 1	0 - 1 - 1
UWSP	Nov 07	1-4 L	0 - 0 - 0	0 - 0 - 0	0 - 1 - 1	0 - 0 - 0	0 - 0 - 0	0 - 0 - 0	0 - 0 - 0	1 - 0 - 1	0 - 0 - 0	0 - 0 - 0	0 - 0 - 0
STOUT	Nov 08	4-3 W	0 - 0 - 0	0 - 1 - 1	0 - 0 - 0	1 - 0 - 1	1 - 1 - 2	0 - 0 - 0	1 - 0 - 1	1 - 0 - 1	0 - 0 - 0	DNP	0 - 0 - 0
at CC	Nov 14	2-1 W	0 - 0 - 0	0 - 0 - 0	0 - 0 - 0	0 - 0 - 0	0 - 0 - 0	0 - 0 - 0	0 - 0 - 0	DNP	1 - 0 - 1	1 - 0 - 1	0 - 1 - 1
at CC	Nov 15	3-3 t	0 - 0 - 0	0 - 0 - 0	0 - 0 - 0	0 - 0 - 0	0 - 0 - 0	0 - 0 - 0	0 - 0 - 0	0 - 0 - 0	1 - 2 - 3	0 - 0 - 0	0 - 2 - 2

			16	17	18	19	21	22	23	24	25	26	35
Opponent	Date	Score	LAPIC,DARRE	AKINS,SAM	HERNON,COL	MAJKA,SAM	WYMAN,MAS	PEARSON,AN	BARNES,BLA	ELLIS,CORY	KOVACS,ROS	SCHAMMEL,B	JOHNSON,ER
vs BU	Oct 31	2-4 L	0 - 1 - 1	0 - 0 - 0	DNP	0 - 0 - 0	0 - 0 - 0	0 - 1 - 1	0 - 0 - 0	0 - 0 - 0	0 - 0 - 0	1 - 0 - 1	0 - 0 - 0
vs STO	Nov 02	6-3 W	0 - 0 - 0	0 - 0 - 0	1 - 0 - 1	DNP	DNP	1 - 0 - 1	DNP	0 - 0 - 0	0 - 0 - 0	0 - 1 - 1	0 - 0 - 0
UWSP	Nov 07	1-4 L	0 - 1 - 1	0 - 0 - 0	0 - 0 - 0	DNP	DNP	0 - 0 - 0	DNP	0 - 0 - 0	0 - 0 - 0	0 - 0 - 0	0 - 0 - 0
STOUT	Nov 08	4-3 W	0 - 0 - 0	DNP	0 - 0 - 0	DNP	0 - 0 - 0	0 - 1 - 1	0 - 0 - 0	0 - 0 - 0	0 - 0 - 0	0 - 0 - 0	0 - 0 - 0
at CC	Nov 14	2-1 W	DNP	DNP	0 - 0 - 0	0 - 1 - 1	0 - 0 - 0	0 - 1 - 1	0 - 0 - 0	0 - 0 - 0	0 - 0 - 0	0 - 0 - 0	0 - 0 - 0
at CC	Nov 15	3-3 t	0 - 0 - 0	DNP	DNP	0 - 0 - 0	0 - 0 - 0	0 - 0 - 0	DNP	0 - 0 - 0	0 - 0 - 0	2 - 1 - 3	0 - 0 - 0