

2014 GUSTAVUS SCHEDULE

DATE	OPPONENT	TIME/RESULT						
SEPTI	SEPTEMBER							
6	CROWN COLLEGE	W 44-7						
13	Lake Forest College	W 42-9						
20	HAMLINE UNIVERSITY	W 48-19						
27	Augsburg College	W 55-31						
OCTO	BER							
4	CARLETON COLLEGE#	W 50-0						
11	St. Olaf College	W 37-29						
18	SAINT JOHN'S UNIVERSITY%	L 19-29						
NOVE	NOVEMBER							
1	BETHEL UNIVERSITY*	L 23-30						
8	Concordia College	1:00 p.m.						
15	University of St. Thomas	1:10 p.m.						

HOME GAMES in BOLD FACE CAPS

Homecoming % Senior Day * Hall of Fame Day

Equipment Manager:

GUSTAVUS FOOTBALL FACTS

2013 Record:	6-4
2013 MIAC Record/Finish:	4-4/Fifth
All-Time Record:	479-341-21
All-Time MIAC Record:	378-246-13
MIAC Championships :	22
Lettermen Returning/Lost:	28/23
Starters Returning/Lost:	11/11
All-MIAC Honorees Returning/Lost:	1/5

GUSTAVUS QUICK FACTS

Location: St. Peter, Minnesota Address: 800 West College Ave. St. Peter. MN 56082 Founded: 1862 **Enrollment**: 2,572 Nickname: **Golden Gusties** Black and Gold **School Colors: Home Field:** Hollingsworth Field **Conference:** Minnesota Intercollegiate Athletic **NCAA Affiliation:** NCAA Division III President: Rebecca M. Bergman Athletic Director: Tom Brown **Assistant Athletic Director:** Jared Phillips Athletic Trainer: Troy Banse

GAME 9



Concordia Cobbers

7-2 Overall (5-2 MIAC)

Gustavus Adolphus Golden Gusties

6-2 Overall (4-2 MIAC)

GAME DAY INFORMATION

DATE: Saturday, Nov. 8

TIME: 1:00 p.m.

SITE: Moorhead, Minnesota

STADIUM: Jake Christensen Stadium

PLAYING SURFACE: Field Turf

RADIO: KNUJ AM 860 - New Ulm, Minnesota WEB AUDIO: http://portal.stretchinternet.com/gac

WEB VIDEO: http://www.ustream.tv/channel/concordia-college

LIVE STATS: https://concordiamn.prestosports.com/sports/fball/2014-15/box-

scores/20141108_8ur9.xml

OPENING KICK

At 6-2 overall and 4-2 in the MIAC, the Gustavus Adolphus football team will travel to Moorhead, Minnesota to face Concordia College on Saturday, Nov. 8. After suffering their second straight loss to Bethel last weekend by the score of 30-23, the Gusties are looking to get back on track in the Red River Valley this weekend. At 7-2 overall and 5-2 in the MIAC, Concordia heads into its regular season finale looking to rebound from a heartbreaking 25-32 loss to St. Thomas last weekend in St. Paul. The high-flying Gusties and ground-and-pound Cobbers will square off at 1:00 p.m. at Jake Christensen Stadium where Concordia is a perfect 4-0 this season.

GUSTAVUS ATHLETICS ONLINE







YOUTUBE
youtube.com/gustavusathletics



Jed Friedrich

FACEBOOK facebook.com/GustieAthletics



FLICKR flickr.com/photos/gogusties



For up-to-date information on all Gustavus athletic teams, visit our website:

https://gustavus.edu/athletics

Football Media Contact

Sports Information Director: Ethan Armstrong

Email: earmstr2@gustavus.edu
Cell: 320-815-2351 Office: 507-933-7647



STATISTICAL COMPARISON

Team Statistics

GAC Offense		CC Offense
39.8	Scoring Average	34.6
3928	Total Yardage	4133
1058	Rushing Yardage	2240
2870	Passing Yardage	1893
595	Total Plays	639
266	Rushing Plays	408
329	Passing Plays	231
6.6	Average Per Play	6.5
4.0	Average Per Rush	5.5
8.7	Average Per Pass	8.2
12.3	Average Per Catch	13.1

GAC Defense		CC Defense
20.5	Scoring Average	16.3
2587	Total Yardage	2849
1260	Rushing Yardage	969
1327	Passing Yardage	1880
554	Total Plays	501
345	Rushing Plays	234
209	Passing Plays	267
4.7	Average Per Play	5.7
3.7	Average Per Rush	4.1
6.3	Average Per Pass	7.0
12.3	Average Per Catch	12.4

THE SERIES

Gustavus vs. Concordia

All-Time Record Last Meeting Current Streak	44-36-2 L 31-38 L - 3
Head Coach Peter Haugen Overall Record at Gustavus vs. Concordia	25-33 2-3
Head Coach Terry Horan Overall Record at Concordia vs. Gustavus	96-47 9-4

Last 10 Meetings:


<u>Date</u>	<u>Location</u>	Result
Nov. 16, 2013	Moorhead, Minn.	L 31-38
Nov. 10, 2012	St. Peter, Minn.	L 10-29
Oct. 1, 2011	St. Peter, Minn.	L 20-37
Oct. 2, 2010	Moorhead, Minn.	W 34-18
Nov. 14, 2009	Moorhead, Minn.	W 20-19
Nov. 15, 2008	St. Peter, Minn.	L 21-27
Nov. 3, 2007	St. Peter, Minn.	L 24-34
Nov. 4, 2006	Concordia, Minn.	W 7-0
Oct. 1, 2005	Concordia, Minn.	L 0-30
Oct. 2, 2004	St. Peter, Minn.	L 27-42

GAME NOTES

GUSTIES TAKE TO GRIDIRON FOR 98TH SEASON...The Gustavus football team began its 98th season at Lloyd Hollingsworth Field on Saturday, Sept. 6. Over the previous 97 years, the Gusties have compiled a record of 479-341-21, including a record of 222-125-8 in St. Peter. With 22 Minnesota Intercollegiate Athletic Conference (MIAC) championships, Gustavus has claimed the second-most league titles in the 94-year history of the conference. Only Saint John's (31) has claimed more MIAC championships.

FOLLOW THE GUSTIES ON KNUJ...KNUJ AM 860 out of New Ulm, Minnesota, will once again broadcast all ten Gustavus regular season football games. The voice of the Golden Gusties Tom Wheeler will handle the play-by-play duties for the ninth consecutive season. Wheeler will once again be joined by 1984 Gustavus graduate and former Gustie football player Ken Ericson on the live call of this year's games. Fans can listen to the KNUJ broadcasts on the Internet through the Gustavus Athletics website. New this season, Gustavus will provide a high definition video stream of all home games for viewing on your computer, tablet, or smart phone through GameCentral by Stretch Internet. GameCentral is available at: http://portal. stretchinternet.com/gac.

Calling All Captains... Of over 5,000 student-athletes who have played football for Gustavus in the 98-year history of the program, only 191 have earned the privilege to serve as team captain. Peter Haugen's captains this season include seniors Jake Forcier, Michael Hintze, and Zach Vine.



Head Coach Peter Haugen shown with this season's three captains.

SENIOR LEADERSHIP... In what has become a trend of Head Coach Peter Haugen's tenure, the 2014 Gustavus football roster once again features a great deal of senior leadership. With 21 seniors on this year's squad, the Gustavus roster features the fifth-most seniors on any Gustie football team since the turn of the century. The 2003 (28), 2002 (26), 2011 (23), and 2013 (22) teams are the only four

squads during that span to have more or as many seniors wearing Black and Gold. This year's senior class features five defensive backs, six defensive lineman, three kickers, two wide receivers, two linebackers, one offensive lineman, and one tight end.

GUSTIE FOOTBALL AROUND THE

GLOBE... The 2014 Gustavus football team features a total of 111 players from ten different states and, for the third straight year, a second country outside the United States. Of those 111 players, 91 claim Minnesota as their native state. Four players call Illinois home, three hail from Kansas, and one player each from California, Colorado, Florida, Hawaii, Iowa, South Dakota, Wisconsin, and Texas represents the Stars and Stripes. Mexico once again makes its presence felt on this year's roster as it is the homeland of five Gusties, all of whom hail from Cancun.

FROM LAST WEEK...



TEAM OFFENSIVE Player of the Week #6 Luke MartinezJr., Lenexa, Kansas
Running Back



TEAM DEFENSIVE Co-Player of the Week #5 Michael Hintze Sr., Brooklyn Park, Minnesota Cornerback



TEAM DEFENSIVE Co-Player of the Week #25 Anthony Boyce Sr., Excelsior, Minnesota Linebacker



TEAM SPECIAL TEAMS
Player of the Week
#2 George Buchner
So., Excelsior, Minnesota
Wide Receiver

For more information about last week's game, please see the full recap and statistics on page 26.



MEET THE HEAD COACHES... Gustavus Head Coach Peter Haugen is in his sixth season at the helm of the Gustavus football program. Haugen has a combined record of 25–32 during his tenure at the College. A graduate of Bethel University, Haugen was the head coach at Washburn High School in Minneapolis prior to coming to Gustavus.

Head coach Terry Horan is in his 14th season at the helm of the Cobbers. In his first 13 seasons Horan has amassed 96 wins as he stands on the precipice of becoming only the third coach in program history to win 100 games. A 1989 graduate of Concordia, Horan began his coaching career in 1991 as an assistant coach at Breckenridge High School.

THE SERIES... Saturday's game will be the 83rd meeting between Gustavus and Concordia on the gridiron. Although the Gusties hold the advantage in the all-time series with a record of 44-36-2, the Cobbers have claimed victory the last three games of the series.

In last season's matchup in the seasonfinale on Nov. 16 in Moorhead, Concordia came away with an exciting 38-31 victory. In what was a shootout from the start, the two teams went back-and forth for much of the afternoon. With the score tied at 31-31 halfway through the fourth quarter, Cobber quarterback Griffin Neal connected with Jon Baune from 36 yards out on what turned out to be the gamewinning touchdown. Gustavus running back Jeffrey Dubose '14 scored three rushing touchdowns and ran for 198 yards, while Mitch Hendricks went 19-for-30 for 258 yards with one touchdown through the air. Cobber QB Griffin Neal stole the show with two rushing touchdowns and one passing. Through the air, Neal was 13-for-19 for 305 yards with three passes over 50 yards.

MATT BOYCE RACES INTO RECORD

BOOKS... Junior wide receiver Matt Boyce propelled himself into the Gustavus record books thanks to his performance last Saturday against Bethel. With 11 catches for 93 yards to go along with two touchdown grabs, Boyce broke the school record for touchdown receptions in a season. Now with 15 on the year, Matt surpasses Ryan Hoag's '03 previous record of 14 set during the 2001 season.

Matt Boyce enters the weekend ranked amongst the top players in the country in every receiving category. He leads NCAA Division III in touchdown receptions (15), ranks seventh in receiving yards (988), eighth in receptions per game (8.4), and 10th in receiving yards per game (123.5).

The junior has recorded six multiple-touchdown games and has gone over 100 yards receiving five times. With 988 yards, which ranks second all-time, Boyce is poised to become just the second receiver in the history of the program to reach the 1000-yard receiving plateau in a season. Chad Arlt '09 was the first and only receiver to accomplish such a feat when he totaled 1,294 yards in 2007.

MITCH HENDRICKS BREAKS, CLOSES IN ON SINGLE SEASON MARKS... With 25 completions and two touchdown passes against the Royals, quarterback Mitch Hendricks broke the single-season record for completions and has tied the single-season mark for touchdown passes. With 225 completions on the year, Hendricks topped Jordan Stolp's '08 record of 220 set in 2007. Hendricks currently has 31 touchdown passes, which matches the school-record held by both Bob Southworth in 1998 and Joe Thorvig in 2001.

Mitch Hendricks now ranks second in the nation in passing touchdowns (31), third in passing yards (2,809) and passing yards per game (351.1), fourth in completions per game (28.1), and 14th in passing efficiency (173.4). He is responsible for 198 of the team's points (3rd/NCAA) for an average of 24.8 points per game (2nd/NCAA).

The Bemidji product needs just seven yards to break Jordan Stolp's record for passing yards in a season (2,815 in 2007) and is on pace to be the first Gustavus quarterback to pass for 200 or more yards in all 10 games of the regular season. His current completion percentage of 70.8, which ranks third in the country, is already Gustavus's best mark - besting Sean Smith's 66.5-percent clip in 2002.

TEAM PASSING RECORDS SET TO FALL...

Thanks to the prowess of its passing attack this season, Gustavus is on the verge of breaking the program's single-season record for passing yards. With a total of 2,870 yards, the Gusties need to pass for just 31 yards on Saturday to break the 2009 team's current record of 2,900 yards. The Gusties need three more passing touchdowns to break the 2001 team's all-time mark of 33.

Thanks in large part to offense's proficiencies through the air, Gustavus is also knocking on the door of breaking the

GUSTAVUS RECORD WHEN...

At home	3-2
On the road	3-0
On grass	1-0
On field turf	5-2
Start with the ball	3-2
Start on defense	3-0
Leading after 1st quarter	4-1
Trailing after 1st quarter	1-1
Tied after 1st quarter	1-0
Leading at Halftime	6-2
Trailing at halftime	0-0
Tied at halftime	0-0
Leading after 3rd quarter	6-1
Trailing after 3rd quarter	0-1
Tied after 3rd quarter	0-0
GAC scores first	4-1
Opponent scores first	2-1
Largest halftime lead	35
Largest halftime deficit	N/A
GAC scores 20 or more points	6-1
Opponent held to 20 points or under	4-0
Games decided by 1-3 points	0-0
Games decided by 4-10 points	0-2
Games decided by 11-20 points	1-0
Games decided by 21 or more points	5-0
GAC passes for 200 yards or less	0-0
GAC passes for 201–300 yards	2-1
GAC passes for 301–400 yards	2-1
GAC passes for 400 or more yards	2-0
Opponent passes for 200 yards or less	3-2
Opponent passes for 201-300 yards	2-0
Opponent passes for 301 yards or more	1-0
GAC runs for 100 yards or less	1-0
GAC runs for 101-150 yards	2-2
GAC runs for 151-200 yards	2-0
GAC runs for 201 yards or more	1-0
Opponent runs for 100 yards or less	2-0
Opponent runs for 101-150 yards	2-0
Opponent runs for 151-200 yards	1-0
Opponent runs for 201 yards or more	1-2
GAC totals 400 yards or less	1-1
GAC totals 401 yards or more	5-1
GAC commits more turnovers	2-1
Opponent commits more turnovers	4-1
Turnovers equal	0-0
GAC has more penalties	4-0
Opponent has more penalties	1-2
Penalties equal	1-0
GAC leads in time of possession	2-0
Opponent leads in time of possession	4-2
GAC has more first downs	5-2
Opponent has more first downs	1-0



2014 MIAC STANDINGS

SCHOOL	MIAC	OVERALL
Bethel	6-0	7-1
Saint John's	5-1	7-1
Concordia	5-2	7-2
Gustavus	4-2	6-2
St. Thomas	4-2	6-2
Augsburg	2-4	3-5
Hamline	1-5	3-5
St. Olaf	1-6	1-8
Carleton	0-6	1-7

AROUND THE LEAGUE (games for 11/8)

Bethel at Saint John's	1:00 p.m.
Hamline at Augsburg	1:00 p.m.
Gustavus at Concordia	1:00 p.m.
St. Thomas at Carleton	1:10 p.m.

MIAC WEEKLY AWARD WINNERS

MIAC Offensive Player-of-the-Week

John Gould, St. Thomas

Mendota Heights, Minn. / St. Thomas Academy

St. Thomas quarterback John Gould (Mendota Heights, Minn./St. Thomas Academy) certainly made the most of his first start of the 2014 season. The Tommie iunior contributed five total touchdowns - including the game-winner late in the fourth quarter - while leading St. Thomas to 509 yards of total offense in Saturday's thrilling 35-32 upset of then-No. 18-ranked Concordia.

MIAC Defensive Player-of-the-Week

Jonny Nguyen, Hamline

Mounds View, Minn. / Irondale The Hamline football team reached its highest win

total in five years Saturday thanks to a last-second,

23-17 victory over St. Olaf. The Piper defense

turned in a strong performance, led by sophomore Johnny Nguyen (Mounds View, Minn./Irondale). The linebacker set a new career best in tackles and routinely made plays behind the line of scrimmage to help Hamline get the win.

MIAC Special Teams Player-of-the-Week Philip Peterson, Bethel

Richfield, Minn. / Richfield

The Bethel football team survived a tough test Saturday, coming from behind in the second half to beat Gustavus 30-23. Junior Philip Peterson

(Richfield, Minn.) played a huge role in the win, as the Royals' punter kept tilting the field position against the explosive Gustie offense.

school-record for total yards in a season. The current Gusties have totaled 3,928 yards of offense, needing 486 yards over the last two games of the regular season to break the all-time record of 4,413 yards set in 1979. Only six teams in Gustavus football history have ever totaled more that 4,000 yards in a season. The last to do so was the 2001 squad when it amassed 4,174 yards.

PICK MAN... With a pair of interceptions last weekend against Bethel, senior cornerback Michael Hintze now leads the MIAC in picks with four. Hintze picked off quarterback Erik Peterson early in the second quarter and then again early in the fourth quarter.

He is the second Gustavus defensive back this season to intercept two passes in a game. Free safety Jake Forcier was the first to do so against Augsburg on Sept. 27.

Gustavus currently ranks second in the conference in interceptions with 11. Saint John's leads the way with 12.

MORE THAN HALFWAY HOME... Oct. 4's win over Carleton marked the halfway point of Gustavus's 2014 campaign. Although the Gusties have struggled after the halfway point of the season during Peter Haguen's tenure, they put together a strong finish at 3-2 in 2013. In 1998, the program's last 5-0 start, Gustavus went 3-2 over the backstretch to place second in the league standings at 8-2 overall and 7-2 in the MIAC.

Year	Before	After
2009	2-3 (.400)	2-3 (.400)
2010	3-2 (.600)	1-4 (.200)
2011	1-4 (.200)	1-4 (.200)
2012	2-3 (.400)	1-4 (.200)
2013	3-2 (.600)	3-2 (.600)
2014	5-0 (1.000)	1-2 (.333)
Total	16-14 (.533)	9-19 (.321)

STOP THE RUN... Although Gustavus ranks first in the MIAC against the pass - allowing an average of 165.9 yards per game and eight touchdowns - it is against the run that has Gustavus has had the most trouble as of late. After allowing seven rushing touchdowns and an average of 118.8 yards per game on the ground through their first six games, the Gusties have allowed a combined six rushing touchdowns and an average of 273.5 yards on the ground over their last two outings against Saint John's and Bethel.

A turnaround in its ground defense will be needed more than ever on Saturday as the Gusties travel to the home site of the league's top rushing team in Concordia.

The Cobbers head into Saturday ranked first in the MIAC and 19th in the nation in rushing offense, averaging 248.9 yards per game. Fullback Alex McLean and quarterback Griffin Neal rank third in the MIAC in rushing touchdowns with eight. McLean is the team's leading rusher with 533 yards (8th/MIAC) for an average 59.2 yards per game (10th/MIAC) and 6.5 yards per carry (2nd/MIAC). Amongst backs with 80 or more carries, McLean is one of just two who has not turned over a fumble. Overall, Gustavus ranks fifth in the MIAC in rushing defense, allowing 157.5 yards per game.

ON THE ROAD WE GO... With its 2014 home schedule now in the rear-view mirror, Gustavus hits the road for its final two games of the 2014 regular season. In their three previous games away from St. Peter, Gustavus went 3-0 and scored an average of 44.7 points per game. The Gusties are averaging 124 yards rushing and 390.3 yards passing for an average of 514.3 yards per game. Defensively, the Gusties are allowing 23 points per game and giving up an average of 399.7 total yards (273.3 pass, 126 rush) on the road.

BY THE NUMBERS

- 3 Where outside linebacker Zack Martinez's 65 total tackles rank in the MIAC Martinez turned in a career-high 12 tackles including eight solo against Bethel last weekend. The junior also ranks fourth in the MIAC in tackles for loss with 7.5.
- 49.5 Gustavus's third down conversion percentage, which ranks second in the MIAC and 20th in the nation. The Cobbers rank third in the league and 20th in the country with a 48.6-percent conversion rate on third down.
- **36.1 -** Gustavus's net average per punt his season. The Gusties rank 10th in country in net punting and are ranked 13th in punt return defense, allowing an average of 2.63 yards per return. Thomas Schleusener has punted 24 times for a total of 951 yards. He is averaging 39.6 yards per punt, which ranks first in the MIAC. Last week against Bethel, he boomed a season-best 53-yard punt and downed two inside the 20-yardline.



OFFENSE

Left Tackle	67	Scott Newby	Jr.	6-2	260	Lakeville, Minn./Lakeville South
	74	Zach LaFavor	Fr.	6-1	295	Le Center, Minn./New Prague
Left Guard	66	Zach Vine	Sr.	5-11	255	Lino Lakes, Minn./Centennial
	74	Zach LaFavor	Fr.	6-1	295	Le Center, Minn./New Prague
Center	62	Marcus Kelly	Jr.	6-1	260	Woodbury, Minn./East Ridge
	72	Patrick Rosvold	Jr.	5-10	240	Inver Grove Heights, Minn./South St. Pau
Right Guard	59	Joe Theiler	So.	6-0	245	Maple Grove, Minn./Totino-Grace
	72	Patrick Rosvold	Jr.	5-10	240	Inver Grove Heights, Minn./South St. Pau
Right Tackle	60	Jake Schmitz	So.	6-4	245	North Branch, Minn./North Branch
	55	Collin Munoz	Jr.	6-0	250	Jackson, Minn./Jackson County Central
Quarterback	3	Mitch Hendricks	Jr.	5-11	160	Laporte, Minn./Bemidji
-	10	Sam Lundberg	Jr.	5-10	195	Ellendale, Minn./NRHEG
Running Back	6	Luke Martinez	Jr.	6-1	210	Lenexa,Kan./Saint Thomas Aquinas
	29	Leeland Lauti	Fr.	5-8	190	Ewa Beach, Hawaii/Damien Memorial
Tight End	1	Harrison Feldkamp	Jr.	6-4	240	Sibley, Iowa/Sibley-Ocheyedan
	45	Jake Douglas	Jr.	6-3	220	Montevideo, Minn./Montevideo
Wide Receiver	81	Matt Boyce	Jr.	6-2	175	Excelsior, Minn./Minnetonka
-	14	Drew Fredericksen	Fr.	6-1	170	Forsyth, III./Maroa-Forsyth
Wide Receiver	2	George Buchner	So.	6-0	195	Excelsior, Minn./Minnetonka
	84	Hunter Johnson	Fr.	5-7	165	Cannon Falls, Minn./Cannon Falls
Wide Receiver	4	Gabriel Boyce	Jr.	5-10	175	Excelsior, Minn./Minnetonka
	14	Drew Fredericksen	Fr.	6-1	170	Forsyth, III./Maroa-Forsyth

DEFENSE

Defensive End	21	Andrew Lonneman	Sr.	6-3	230	Adrian, Minn./Adrian
	26	Cameron Cropsey	Sr.	6-2	225	Eagan, Minn./Eastview
Defensive Tackle	69	Travis Pepper	Sr.	6-2	295	Overland Park, Kan./Blue Valley West
	93	Mitch Snare	Sr.	6-0	280	Rosemount, Minn./Rosemount
Defensive Tackle	71	Zach Severson	Sr.	6-0	265	Savage, Minn./Burnsville
	40	Zach Tvedten	Sr.	5-10	215	Elmore, Minn./Blue Earth Area
Defensive End	95	Adam Neubarth	Jr.	6-3	240	Cologne, Minn./Central
	90	Iker Oritz Hidalgo	So.	6-2	205	Cancun, Mexico
Outside Linebacker	11	Zack Martinez	Jr.	6-1	220	Lenexa, Kan./Saint Thomas Aquinas
	7	Kyle Krzmarzick	Jr.	5-10	210	Sleepy Eye, Minn./Sleepy Eye St. Mary's
Middle Linebacker	56	Tyler Jakes	So.	5-11	210	North Mankato, Minn./West
	15	Anders Raarup	Fr.	6-2	215	Eagan, Minn./St. Thomas Academy
Outside Linebacker	25	Anthony Boyce	Sr.	6-1	215	Excelsior, Minn./Minnetonka
	41	Andrew Allen	So.	6-0	200	Richfield, Minn./Richfield
Cornerback	12	Nick Frandsen	Sr.	6-1	185	North Oaks, Minn./Totino-Grace
	31	Jacob Gonzalez	Fr.	5-11	175	Woodbury, Minn./Hill-Murray
Strong Safety	27	Xavier Fust	Sr.	5-10	205	Columbia Heights, Minn./Totino-Grace
	46	Levi Gibbs	Jr.	6-1	190	LaPorte, Colo./Poudre
Free Safety	38	Zach Burrington	Sr.	6-1	195	Plymouth, Minn./Maple Grove
	23	Philip Sun	Jr.	5-10	200	Doral, Fla./International American School
Cornerback	5	Michael Hintze	Sr.	5-10	190	Brooklyn Park, Minn./Park Center
	20	Tanner Jensen	So.	6-1	160	Lewiston, Minn./Lewiston-Altura

SPECIALISTS

Kicker	94	Thomas Schleusener	Sr.	6-4	200	Rapid City, S.D./Stevens
Punter	94	Thomas Schleusener	Sr.	6-4	200	Rapid City, S.D./Stevenss
Long Snapper	10	Sam Lundberg	Jr.	5-10	195	Ellendale, Minn./NRHEG
Short Snapper	18	Schuyler Thompson	Fr.	6-4	180	Millville, Minn./Plainview-Elgin-Millville
Holder	80	Jordan Sorensen	So.	5-6	145	St. Peter, Minn./St. Peter
Kick Returner	4	Gabriel Boyce	Jr.	5-10	175	Excelsior, Minn./Minnetonka
Kick Returner	81	Matt Boyce	Jr.	6-2	175	Excelsior, Minn./Minnetonka
Punt Returner	4	Gabriel Boyce	Jr.	5-10	175	Excelsior, Minn./Minnetonka

GUSTAVUS QUICK FACTS

School: Gustavus Adolphus College Location: St. Peter, Minnesota Address: 800 West College Ave. St. Peter. MN 56082

Founded: 1886 Enrollment: 2,500 Nickname: Golden Gusties Colors: Black and Gold Stadium: Hollingsworth Field

Surface: Field Turf

Conference: Minnesota Intercollegiate Athletic

Conference (MIAC)

President: Rebecca M. Bergman Athletics Director: Tom Brown AD Office Phone: 507-933-7005 AD Email: brownie@gustavus.edu Head Trainer: Troy Banse

Compliance Coordinator: Jared Phillips Assistant Athletic Director: Jared Phillips Senior Women's Administrator: Kari Eckheart

Equipment Manager: Jed Friedrich National Affiliation: NCAA Division III Athletics Phone: 507-933 7617 Website: www.gustavus.edu/athletics

Sports Information Director: Ethan Armstrong

SID Cell Phone: 320-815-2351 SID Email: earmstr2@gustavus.edu Head Coach: Peter Haugen Phone: 507-933-7600

Email: phaugen2@gustavus.edu Alma Mater/Year: Bethel, 1991

Record/current school: 25-33 (Sixth season)

MIAC Record: 18-28 Assistant Coaches:

Corey Shea, Defensive Coordinator Charlie Cosgrove, Co-Offensive Coordinator Carlin Shoemaker, Co-Offensive Coordinator

Nate Johnson, Defensive Backs Eli Shoemaker, Wide Receivers Marc Bachman, Defensive Line Dennis Baldus, Defensive Line Christian White, Kickers 2013 Overall Record: 6-4

2013 MIAC Record/Place: 4-4 (Fifth) Starters Returning/Lost: 10/12 Offensive Formation: Spread

Base Defensive Formation: 4-3 Captains: Michael Hintze, Jake Forcier,

Zach Vine

First Year of Football: 1902

All-Time NCAA Tournament Record: 0-1 Last Postseason Appearance: 1987 All-Time Football Record: 479-341-21

MIAC Championships: 22

1926, 1927, 1933, 1935, 1936, 1937, 1940, 1945, 1946, 1950, 1951, 1952, 1953, 1954, 1955, 1958, 1959,

1967,1968, 1971, 1972, 1987







2014 Concordia Football Two-Deep (vs. GUSTAVUS - November 8, 2014)



Offe							
Pos		Name		Ht_	Wt	<u>Hometown</u>	Compandia Oviale Faata
LT		JOSH BERG		6-2		Moorhead, Minn.	Concordia Quick Facts
LG		Andy McDonnell JON ASPREY		6-7 6-3	255 240	Spicer, Minn. Brainerd, Minn.	School: Concordia College
LG		Michael Backer		6-2	260	Graceville, Minn.	Location: Moorhead, Minn. 56562
С		DAVE BROWN		6-1		Litchfield, Minn.	Founded: 1891 Enrollment: 2.826
•		Alex Piepkorn		6-4	270	Fargo, N.D.	Nickname: Cobbers
		Tyler Ringdahl		6-1	245	Wahpeton, N.D.	Colors: Maroon and Gold
RG	68	CODY PETERSON	Sr	6-3	285	Buffalo, Minn.	Facility/Surface: Jake Christiansen Complex/FieldTurf
	65	Tyler Gebhart	So	6-4	230	Detroit Lakes, Minn.	Conference: Minnesota Intercollegiate
		Andy Seaberg	Jr	6-2	205	Bloomington, Minn.	Athletic Conference (MIAC)
RT		CLAY BACHMEIER		6-5		Fargo, N.D.	President: Dr. William Craft
OB		Charlie Taffe		6-3	250	Ortonville, Minn.	Athletics Director: Rich Glas
QВ		GRIFFIN NEAL Alex Grove		6-4 6-1	220 200	Fargo, N.D. Willmar, Minn.	Head Trainer: Don Bruenjes
FB		DOMENIC FRABONI		6-2		Princeton, Minn.	Compliance Coordinator: Rachel Bergeson
		ALEX MCLEAN		5-10		Hillsboro, N.D.	National Affiliation: NCAA III Athletics Phone: 218-299-4434
		Ben Schact	Jr	5-10		Monticello, Minn.	Website: www.gocobbers.com
RB	02	ZACH SOUTHWICK	Sr	5-11	185	Byron, Minn.	Sports Information Director: Jim Cella
	32	Jason Montonye	Fr	6-0	180	Graceville, Minn.	Cell Phone : 701-371-6359
		Chad Johnson	Fr	6-1	195	Glyndon, Minn.	E-Mail: cella@cord.edu
RB		RICK HUTCHINSON	Jr	6-0		Detroit Lakes, Minn.	Head Coach: Terry Horan
WD		Cooper Gauldin JON BAUNE	Jr Jr	5-8 6-2	165	Annandale, Minn.	Phone: 218-299-3499
VV IX		Tanner Tobkin	Jr		195	Fargo, N.D. Willmar, Minn.	Alma Mater/Year: Concordia, 1989
WR		BRANDON ZYLSTRA	Jr			Spicer, Minn.	Record/current school: 89-45 (14th Season)
		Bruce Shields	Sr	5-9	175	Seattle, Wash.	All-Time Record/Yrs: 89-45 MIAC Record: 68-37
	84	Dylan Hoerchler	So	6-0	170	Atwater, Minn.	Assistant Coaches:
<u>Defe</u>	nse					· ·	Dan Kostich (Running Coordinator/Offensive Line)
Pos	#_	<u>Name</u>		<u>Ht</u>	<u>Wt</u>	Hometown	Dale Hertel (Co-Offensive Coordinator/Offensive Backs)
DE		NATE ADAMS	Sr		255	Litchfield, Minn.	Kyle Bakken (Defensive Coordinator/ Linebackers)
NG		Kirby Siewert CARL NELSON	Fr	6-4 6-0	240 270	Detroit Lakes, Minn. Rolla, N.D.	Tony Reno (Defensive Line/Co-Special Teams Coordntr)
NG		Connor Froehlich	Jr	5-11		Annandale, Minn.	John Marsh (Receivers)
DE		NICK LEEN			250	Sauk Centre, Minn.	Dave Klug (Outside Linebackers)
		Ryan Paulson	Sr	6-3	260	Gully, Minn.	Aaron Willits (Co-Offensive Coordinator /Fullbacks/C0-Recruiting Coordinator)
	90	Hayden Karr	Fr	6-4	230	Peoria, Ariz.	Terry Luschen (Slot backs/Technical Coordinator)
OLB		AUSTYN RAFTEVOLD		6-1		Fargo, N.D.	Brian Mistro (Co-Special Teams Coordinator/Defensive
		Dejan Basara	Jr	6-0	215	Elk Grove Village, Ill.	Backs/Co-Recruiting Coordinator)
MID		Casey Ward ERIK BYE	So Jr	5-11 6-1		Fergus Falls, Minn.	Luke Peterson (Safeties)
MLD		Collin Denny		6-0	220	Moorhead, Minn. Sauk Centre, Minn.	2013 Overall Record: 8-2
		Alex Austad		6-1	200	Cold Spring, Minn.	2013 MIAC Conference Record/Place: 6-2/T2nd Place
MLB		LEVI HINTERMEISTER				Garfield, Minn.	Starters Returning/Lost: 14/14 Offensive Formation: Double Slot
	57	Hank Van Liew	So	5-11	205	Snoqualmie, Wash.	Base Defensive Formation: 3-4
	33	Tony Olson		5-11		St. Paul, Minn.	Captains: Dan Berdan, Domenic Fraboni, Griffin Neal,
OLB		DANNY PIKE		6-1		Park Rapids, Minn.	Nick Leen
CD		Derek Rachel	Jr	6-2 5-11		Maple Lake, Minn.	First year of football: 1916
СВ		TYLER HANSEN Jesse Doschadis	Jr Jr	5-11 5-9		Shoreview, Minn. Moorhead, Minn.	All-time bowl / play-off record: 10-7-2
ROV		MITCH TAUER		6-3		Atwater, Minn.	Years in post-season play: 10
		Matt Ahrndt		6-1		Benson, Minn.	Last postseason appearance/result:
		Landon Moline		6-2	19	Hanover, Minn.	2005/L 14-28 vs. Linfield (Ore.) 2 nd Round NCAA Playoffs
FS	18	DAN BERDAN	Sr	6-4	220	Ortonville, Minn.	All-time football record: 495-286-40 (95 seasons)
		Corbin Schwartz	So	6-2		New London, Minn.	NAIA National Championships:
-		Alex Sandahl	Jr	5-11		Warroad, Minn.	1964, 1978, 1981
СВ		CHRISTIAN ERICKSON			190	Viking, Minn.	MIAC Championships:
Snec		Monay Swafford eams	Jr	5-8	175	San Diego, Calif.	1931, 1934, 1942, 1952, 1957, 1964, 1969, 1970, 1974,
Pos		Name	Yr	Ht	Wt	Hometown	1978, 1979, 1980, 1981, 1986, 1988, 1990, 1995, 2004
LS/S			Jr	6-1	220	Moorhead, Minn.	
Н	05	Alex Grove		6-1	200	Willmar, Minn.	
P	57	Hank Van Liew		5-11		Snoqualmie, Wash.	
PK	36	Ben Wagner		5-10		St. Aubin, France	
ко	48	Eddie Clifton		6-0		Buffalo, Minn.	
KR	22	Tyler Hansen	Jr	5-11		Shoreview, Minn.	
PR	06 39	Brandon Zylstra Alex Sandahl	Jr Jr	6-4 5-11		Spicer, Minn. Warroad, Minn.	
FK	JJ	AICA Januani	וכ	J-11	100	wanoad, Pillilli	



GUSTAVUS NUMERICAL ROSTER

No.	Name	Yr.	Pos.	Ht.	Wt.	Hometown/ High School	47	Derek Lauermann	Fr.	DB	5-9	185	Eagan, Minn./Eagan
1	Harrison Feldkamp	Jr.	TE	6-4	240	Sibley, Iowa/Sibley-Ocheyedan	48	Logan Cooper	Fr.	LB	6-3	205	Watertown, Minn./Watertown Mayer
2	George Buchner	So.	WR	6-0	195	Excelsior, Minn./Minnetonka	49	Hunter Hoaglund	Fr.	LB	5-10	195	Excelsior, Minn./Minnetonka
3	Mitch Hendricks	Jr.	QB	5-11	160	Bemidji, Minn./Bemidji	50	Barret Panning	Sr.	DL	6-2	220	Hamburg, Minn./Central
4	Gabriel Boyce	Jr.	WR	5-10	175	Excelsior, Minn./Minnetonka	51	Alex McHugh	Fr.	LB	5-10	210	New Prague, Minn./New Prague
5	Michael Hintze	Sr.	DB/W		190	Brooklyn Park, Minn./Park Center	52	Philip Meddaugh	So.	LB	6-0	200	La Crosse, Wis./Aquinas
6	Luke Martinez	Jr.	TE	6-1	210	Lenexa, Kan./Saint Thomas Aquinas	53		So.	LB	6-1	210	Norwood, Minn./Central
7	Kyle Krzmarzick	Jr.	LB	5-10	210	Sleepy Eye, Minn./Sleepy Eye St. Mary's	54	Kyle Ellingsworth	Fr.	DL	5-10	240	Montgomery, Minn./Tri-City United
8	Spencer Chinelly	Sr.	WR	6-0	190	Bloomington, Minn./Jefferson	55		Jr.	0L	6-0	250	Jackson, Minn./Jackson County Central
9	S. Pablos Velez Medina	So.	WR	6-3	195	Cancun, Mexico/Instituto Cesare	56		So.	LB	5-11	210	North Mankato, Minn./West
10	Sam Lundberg	Jr.	QB	5-10	195	Ellendale, Minn./NRHEG	57	Tristan Schissler-Sjoberg		LB	6-0	200	Blaine, Minn./Blaine
11	Zack Martinez	Jr.	LB	6-1	220	Lenexa, Kan./Saint Thomas Aquinas	58		So.	LB	6-1	200	Richfield, Minn./Richfield
12	Nick Frandsen	Sr.	DB	6-1	185	North Oaks, Minn./Totino-Grace	58	Alexander Jensen	Fr.	OL.	6-5	330	Cambridge, Minn./Cambridge-Isanti
12	Nick Vanek	Fr.	QB	6-4	185	Prior Lake, Minn./Prior Lake	59		So.	0L	6-0	245	Maple Grove, Minn./Totino-Grace
13	Michael Schnabel	Sr.	WR	6-2	185	Champlin, Minn./Champlin Park	60		So.	0L	6-4	245	North Branch, Minn./North Branch
14	Drew Fredericksen	Fr.	WR	6-1	170	Forsyth, III./Maroa-Forsyth	61	Matt Mehrkens	Fr.	DL	6-0	200	Virginia, Minn./Virginia
15	Anders Raarup	Fr.	LB	6-2	215	Eagan, Minn./St. Thomas Academy	62	Marcus Kelly	Jr.	OL.	6-1	260	Woodbury, Minn./East Ridge
16	Tanner Mireault	Fr.	DB	6-0	170	Mahtomedi, Minn./Mahtomedi	63	'	So.	0L	6-3	260	Buffalo, Minn./Maple Lake
17	Aaron Peterson	Fr.	RB	6-0	175	Owatonna, Minn./Owatonna	64	Jake Langevin	Fr.	OL	6-2	305	Cannon Falls, Minn./Cannon Falls
18	Mauricio Miranda Flores	So.	DB	5-11	165	Cancun, Mexico/La Salle Cancun	65	Ethan Stordahl	Fr.	OL	6-2	220	Eden Prairie, Minn./Eden Prairie
18	Schuyler Thompson	Fr.	QB	6-4	180	Millville, Minn./Plainview-Elgin-Millville	66	Zach Vine	Sr.	OL OL	5-11	255	Lino Lakes, Minn./Centennial
19	Mitch Feske	So.	WR	6-2	170	St. Paul, Minn./Johnson	67		Jr.	OL OL	6-2	260	Lakeville, Minn./Lakeville South
20	Tanner Jensen	50. So.	DB	6-1	160	Lewiston, Minn./Lewiston-Altura	68	Chris Nelson	Fr.	DL	6-0	210	New London, Minn./New London-Spicer
20	Karim Ortiz Ham Sosa	Su. Fr.	RB	5-11	180		69	Travis Pepper	Sr.	DL	6-2	295	Overland Park, Kan./Blue Valley West
		rı. Sr.	DL	6-3	230	Bahia De Banderas, Mexico/Leonardo Da Vinci Adrian, Minn./Adrian	70	Jeremy Pastir	SI. Fr.	OL	0-2 5-10	275	Plymouth, Minn./Benilde-St. Margaret's
21	Andrew Lonneman Jamari Brooks-Gladden		DB DB	0-5 5-10	205	Chicago, III./Lincoln Park	70 71	Zach Severson	rı. Sr.	DL	5-10 6-0	265	
22										OL			Savage, Minn./Burnsville
23	Philip Sun	Jr.	DB	5-10	200	Doral, Fla./International American School	72 77		Jr.		5-10	240	Inver Grove Heights, Minn./South St. Paul
23	Jordan Nelson	Fr.	RB LB	5-10 6-0	185	Lake Lillian, Minn./ACGC	73 74		Jr.	OL	6-1 6-1	285 295	Edina, Minn./Edina
24	Matt Keller	Sr.			225 215	Eagan, Minn./Eagan	74	Zach LaFavor Joe Schultz	Fr.	OL OL			Le Center, Minn./New Prague
25	Anthony Boyce	Sr.	LB	6-1		Excelsior, Minn./Minnetonka	75 77		Fr.		6-2	250	Mendota Heights, Minn./St. Thomas Academy
25	Jake Olson	Fr.	RB	5-10	195	Stillwater, Minn./Stillwater Area	77 70	Brandon Anderson	Jr.	DL	6-0 6-5	290 315	Eden Valley, Minn./Eden Valley-Watkins
26	Cameron Cropsey	Sr.	DL	6-2	225	Eagan, Minn./Eastview	78 70	Cody Raduenz	Fr.	OL			Elk River, Minn./Elk River
27	Xavier Fust	Sr.	DB	5-10	205	Columbia Heights, Minn./Totino-Grace	79		Jr.	OL WD	6-2	300	Inver Grove Heights, Minn./Simley
28	Riley Trnka	So.	DL	6-0	200	Waconia, Minn./Waconia	80		So.	WR	5-6	145	St. Peter, Minn./St. Peter
28	Nathan Hajder	Fr.	DB	5-10	160	Rogers, Minn./Rogers	81	Matt Boyce	Jr.	WR	6-2	175	Excelsior, Minn./Minnetonka
29	Leeland Lauti	Fr.	RB	5-8	188	Ewa Beach, Hawaii/Damien Memorial	82	Casey Decker	Fr.	TE/P	6-1	205	Mapleton, Minn./Maple River
29	Sheldon Knutson	So.	DB	5-8	160	Lewiston, Minn./Lewiston-Altura	83		Jr.	WR	5-9	190	Nicollet, Minn./Nicollet
30	Mason Kaliszewski	So.	LB	5-11	205	Dayton, Minn./Totino-Grace	84	Hunter Johnson	Fr.	WR	5-7	165	Cannon Falls, Minn./Cannon Falls
30	Cam Hufendick	Fr.	WR	5-10	165	Minneapolis, Minn./Edina	85	Ellis Hirman	Fr.	WR	6-3	190	Zumbrota, Minn./Zumbrota-Mazeppa
31	Jacob Gonzalez	Fr.	DB	5-11	175	Woodbury, Minn./Hill-Murray	86	Scott Eischens	Fr.	WR	6-2	175	Victoria, Minn./Chanhassen
32	DaiVon Poole	Fr.	RB	5-8	170	San Angelo, Texas/Wiesbaden	87		Sr.	WR	6-2	200	Minneapolis, Minn./Washburn
33	Kyler Trnka	Sr.	TE	6-0	230	Waconia, Minn./Waconia	88		So.	WR	5-10	190	Prior Lake, Minn./Prior Lake
34	David Cliett	So.	RB	5-9	200	Maplewood, Minn./Hopkins	89	lan Napiorkowski	Fr.	WR	6-3	180	St. Charles, III./Burlington Central
35	Zach Rehnelt	Jr.	DB	5-11	175	Laguna Niguel, Calif./Tesoro	90		So.	DL	6-2	205	Cancun, Mexico/Tec-Milenio
36	Calvin Sanders	Fr.	DB	5-7	160	Blue Earth, Minn./Blue Earth Area	91		Fr.	DL	6-0	250	Ironton, Minn./Crosby Ironton
36	Bruno Rocha	So.	RB	5-5	140	Cancun, Mexico/Universidad Tec Millenio	92		Sr.	K	5-10	170	Rosemount, Minn./Rosemount
37	Jake Forcier	Sr.	DB	6-1	190	Watkins, Minn./Eden Valley-Watkins	93		Sr.	DL	6-0	280	Rosemount, Minn./Rosemount
38	Zach Burrington	Sr.	DB	6-1	195	Plymouth, Minn./Maple Grove	94		Sr.	K/P	6-4	200	Rapid City, S.D./Stevens
38	Jeff Graybill	Sr.	DB	5-10	175	Minneapolis, Minn./Providence Academy	95		Jr.	DL	6-3	240	Cologne, Minn./Central
39	Bill Rodning	Jr.	DB	5-8	185	Fergus Falls, Minn./Fergus Falls	96		Sr.	K/P	6-1	185	Savage, Minn./Prior Lake
40	Zach Tvedten	Sr.	DL	5-10	215	Elmore, Minn./Blue Earth Area	97	Sam Kimball	Fr.	DL	5-10	230	Shoreview, Minn./Mounds View
41	Andrew Allen	So.	LB	6-0	200	Richfield, Minn./Richfield	98	Brendan Boche	Fr.	K	6-5	195	Lakeville, Minn./Lakeville South
42	Parker Gessner	Jr.	DB	5-9	175	Anoka, Minn./St. Francis	99	Levi Folkert	Jr.	DL	6-3	220	Elgin, Minn./Plainview-Elgin-Millville
43	Derek Wilking	Jr.	TE	6-1	195	Nicollet, Minn./Nicollet							
44	Daniel Trentacoste	Fr.	DB	5-9	180	Orland Park, III./Carl Sandburg							
45	Jake Douglas	Jr.	WR	6-3	220	Montevideo, Minn./Montevideo							
46	Levi Gibbs	Jr.	DB/P	6-1	190	LaPorte, Colo./Poudre							



GUSTAVUS ALPHABETICAL/PRONUNCIATION ROSTER

41	Andrew Allen
77	Brandon Anderson
91	Trent Blom
_	Brendan Boche
4	Gabriel Boyce (BOY-ss)
25	Anthony Boyce (BOY-ss)
81	Matt Boyce (BOY-ss)
87	Sam Branstad
22	Jamari Brooks-Gladden
2	George Buchner
38	Zach Burrington
8	Spencer Chinelly
79	Matt Christianson
34	David Cliett (CLEYE-ett)
55	Logan Cooper
26	Cameron Cropsey
9	Sergio De Pablos Velez Medina
82	Casey Decker
_	Jake Douglas
_	
41	Scott Eischens (EYE-shens)
92	Jackson Eliason
54	,
1	Harrison Feldcamp
19	Mitch Feske (FESKEE)
83	Jamie Fischer
99	Levi Folkert
37	Jake Forcier (FORCE-ear)
12	Nick Frandsen (fr-A-ndsen)
73	Brian Franz (FRAH-nz)
14	Drew Fredericksen
27	Xavier Fust (ZAVIER)
	Parker Gessner
40	
	Levi Gibbs
31	Jacob Gonzalez
31 38	Jacob Gonzalez Jeff Graybill
31 38 53	Jacob Gonzalez Jeff Graybill Trevor Groschen (GROW-shen)
31 38	Jacob Gonzalez Jeff Graybill
31 38 53	Jacob Gonzalez Jeff Graybill Trevor Groschen (GROW-shen)
31 38 53 28	Jacob Gonzalez Jeff Graybill Trevor Groschen (GROW-shen) Nathan Hajder
31 38 53 28 3 5	Jacob Gonzalez Jeff Graybill Trevor Groschen (GROW-shen) Nathan Hajder Mitch Hendricks
31 38 53 28 3 5 85	Jacob Gonzalez Jeff Graybill Trevor Groschen (GROW-shen) Nathan Hajder Mitch Hendricks Michael Hintze
31 38 53 28 3 5 85 49	Jacob Gonzalez Jeff Graybill Trevor Groschen (GROW-shen) Nathan Hajder Mitch Hendricks Michael Hintze Ellis Hirman
31 38 53 28 3 5 85 49	Jacob Gonzalez Jeff Graybill Trevor Groschen (GROW-shen) Nathan Hajder Mitch Hendricks Michael Hintze Ellis Hirman Hunter Hoaglund
31 38 53 28 3 5 85 49 30	Jacob Gonzalez Jeff Graybill Trevor Groschen (GROW-shen) Nathan Hajder Mitch Hendricks Michael Hintze Ellis Hirman Hunter Hoaglund Cam Hufendick Tyler Jakes
31 38 53 28 3 5 85 49 30 56 20	Jacob Gonzalez Jeff Graybill Trevor Groschen (GROW-shen) Nathan Hajder Mitch Hendricks Michael Hintze Ellis Hirman Hunter Hoaglund Cam Hufendick Tyler Jakes Tanner Jensen
31 38 53 28 3 5 85 49 30 56 20	Jacob Gonzalez Jeff Graybill Trevor Groschen (GROW-shen) Nathan Hajder Mitch Hendricks Michael Hintze Ellis Hirman Hunter Hoaglund Cam Hufendick Tyler Jakes Tanner Jensen Alexander Jensen
31 38 53 28 3 5 85 49 30 56 20 58 84	Jacob Gonzalez Jeff Graybill Trevor Groschen (GROW-shen) Nathan Hajder Mitch Hendricks Michael Hintze Ellis Hirman Hunter Hoaglund Cam Hufendick Tyler Jakes Tanner Jensen Alexander Jensen Hunter Johnson
31 38 53 28 3 5 85 49 30 56 20 58 84 30	Jacob Gonzalez Jeff Graybill Trevor Groschen (GROW-shen) Nathan Hajder Mitch Hendricks Michael Hintze Ellis Hirman Hunter Hoaglund Cam Hufendick Tyler Jakes Tanner Jensen Alexander Jensen Hunter Johnson Mason Kaliszewski (kali-ZOO-ski)
31 38 53 28 3 5 85 49 30 56 20 58 84 30 24	Jacob Gonzalez Jeff Graybill Trevor Groschen (GROW-shen) Nathan Hajder Mitch Hendricks Michael Hintze Ellis Hirman Hunter Hoaglund Cam Hufendick Tyler Jakes Tanner Jensen Alexander Jensen Hunter Johnson Mason Kaliszewski (kali-ZOO-ski) Matt Keller
31 38 53 28 3 5 85 49 30 56 20 58 84 30 24 62	Jacob Gonzalez Jeff Graybill Trevor Groschen (GROW-shen) Nathan Hajder Mitch Hendricks Michael Hintze Ellis Hirman Hunter Hoaglund Cam Hufendick Tyler Jakes Tanner Jensen Alexander Jensen Hunter Johnson Mason Kaliszewski (kali-ZOO-ski) Matt Keller Marcus Kelly
31 38 53 28 3 5 85 49 30 56 20 58 84 30 24 62 97	Jacob Gonzalez Jeff Graybill Trevor Groschen (GROW-shen) Nathan Hajder Mitch Hendricks Michael Hintze Ellis Hirman Hunter Hoaglund Cam Hufendick Tyler Jakes Tanner Jensen Alexander Jensen Hunter Johnson Mason Kaliszewski (kali-ZOO-ski) Matt Keller Marcus Kelly Sam Kimball
31 38 53 28 3 5 85 49 30 56 20 58 84 30 24 62 97 29	Jacob Gonzalez Jeff Graybill Trevor Groschen (GROW-shen) Nathan Hajder Mitch Hendricks Michael Hintze Ellis Hirman Hunter Hoaglund Cam Hufendick Tyler Jakes Tanner Jensen Alexander Jensen Hunter Johnson Mason Kaliszewski (kali-ZOO-ski) Matt Keller Marcus Kelly Sam Kimball Sheldon Knutson
31 38 53 28 3 5 85 49 30 56 20 58 84 30 24 62 97	Jacob Gonzalez Jeff Graybill Trevor Groschen (GROW-shen) Nathan Hajder Mitch Hendricks Michael Hintze Ellis Hirman Hunter Hoaglund Cam Hufendick Tyler Jakes Tanner Jensen Alexander Jensen Hunter Johnson Mason Kaliszewski (kali-ZOO-ski) Matt Keller Marcus Kelly Sam Kimball
31 38 53 28 3 5 85 49 30 56 20 58 84 30 24 62 97 29	Jacob Gonzalez Jeff Graybill Trevor Groschen (GROW-shen) Nathan Hajder Mitch Hendricks Michael Hintze Ellis Hirman Hunter Hoaglund Cam Hufendick Tyler Jakes Tanner Jensen Alexander Jensen Hunter Johnson Mason Kaliszewski (kali-ZOO-ski) Matt Keller Marcus Kelly Sam Kimball Sheldon Knutson
31 38 53 28 3 5 85 49 30 56 20 58 84 30 24 62 97 29 63	Jacob Gonzalez Jeff Graybill Trevor Groschen (GROW-shen) Nathan Hajder Mitch Hendricks Michael Hintze Ellis Hirman Hunter Hoaglund Cam Hufendick Tyler Jakes Tanner Jensen Alexander Jensen Hunter Johnson Mason Kaliszewski (kali-ZOO-ski) Matt Keller Marcus Kelly Sam Kimball Sheldon Knutson Isaac Kotila (CUT-a-la)
31 38 53 28 3 5 85 49 30 56 20 58 84 30 24 62 97 29 63 58	Jacob Gonzalez Jeff Graybill Trevor Groschen (GROW-shen) Nathan Hajder Mitch Hendricks Michael Hintze Ellis Hirman Hunter Hoaglund Cam Hufendick Tyler Jakes Tanner Jensen Alexander Jensen Hunter Johnson Mason Kaliszewski (kali-ZOO-ski) Matt Keller Marcus Kelly Sam Kimball Sheldon Knutson Isaac Kotila (CUT-a-la) Kevin Krohn (KROH-n)
31 38 53 28 3 5 85 49 30 56 20 58 84 30 24 62 97 29 63 58 7	Jacob Gonzalez Jeff Graybill Trevor Groschen (GROW-shen) Nathan Hajder Mitch Hendricks Michael Hintze Ellis Hirman Hunter Hoaglund Cam Hufendick Tyler Jakes Tanner Jensen Alexander Jensen Hunter Johnson Mason Kaliszewski (kali-ZOO-ski) Matt Keller Marcus Kelly Sam Kimball Sheldon Knutson Isaac Kotila (CUT-a-la) Kevin Krohn (KROH-n) Kyle Krzmarzick (kriz-MAR-zick)
31 38 53 28 3 5 85 49 30 56 20 58 84 30 24 62 97 29 63 58 7	Jacob Gonzalez Jeff Graybill Trevor Groschen (GROW-shen) Nathan Hajder Mitch Hendricks Michael Hintze Ellis Hirman Hunter Hoaglund Cam Hufendick Tyler Jakes Tanner Jensen Alexander Jensen Hunter Johnson Mason Kaliszewski (kali-ZOO-ski) Matt Keller Marcus Kelly Sam Kimball Sheldon Knutson Isaac Kotila (CUT-a-la) Kevin Krohn (KROH-n) Kyle Krzmarzick (kriz-MAR-zick) Christian Kvalseth
31 38 53 28 3 5 85 49 30 56 20 58 84 30 24 62 97 29 63 58 7	Jeff Graybill Trevor Groschen (GROW-shen) Nathan Hajder Mitch Hendricks Michael Hintze Ellis Hirman Hunter Hoaglund Cam Hufendick Tyler Jakes Tanner Jensen Alexander Jensen Hunter Johnson Mason Kaliszewski (kali-ZOO-ski) Matt Keller Marcus Kelly Sam Kimball Sheldon Knutson Isaac Kotila (CUT-a-la) Kevin Krohn (KROH-n) Kyle Krzmarzick (kriz-MAR-zick) Christian Kvalseth Zach LaFavor Jake Langevin (LAYNJ-a-vin)
31 38 53 28 3 5 85 49 30 56 20 24 62 97 29 63 58 7 96 74 64 47	Jacob Gonzalez Jeff Graybill Trevor Groschen (GROW-shen) Nathan Hajder Mitch Hendricks Michael Hintze Ellis Hirman Hunter Hoaglund Cam Hufendick Tyler Jakes Tanner Jensen Alexander Jensen Hunter Johnson Mason Kaliszewski (kali-ZOO-ski) Matt Keller Marcus Kelly Sam Kimball Sheldon Knutson Isaac Kotila (CUT-a-la) Kevin Krohn (KROH-n) Kyle Krzmarzick (kriz-MAR-zick) Christian Kvalseth Zach LaFavor Jake Langevin (LAYNJ-a-vin) Derek Lauermann
31 38 53 28 3 5 85 49 30 56 20 58 84 30 24 62 97 29 63 58 7 96 74 64 47 35	Jeff Graybill Trevor Groschen (GROW-shen) Nathan Hajder Mitch Hendricks Michael Hintze Ellis Hirman Hunter Hoaglund Cam Hufendick Tyler Jakes Tanner Jensen Alexander Jensen Hunter Johnson Mason Kaliszewski (kali-ZOO-ski) Matt Keller Marcus Kelly Sam Kimball Sheldon Knutson Isaac Kotila (CUT-a-la) Kevin Krohn (KROH-n) Kyle Krzmarzick (kriz-MAR-zick) Christian Kvalseth Zach LaFavor Jake Langevin (LAYNJ-a-vin) Derek Lauermann Leelan Lauti
31 38 53 28 3 5 85 49 30 56 20 58 84 30 24 62 97 29 63 58 7 96 74 64 47 35 21	Jeff Graybill Trevor Groschen (GROW-shen) Nathan Hajder Mitch Hendricks Michael Hintze Ellis Hirman Hunter Hoaglund Cam Hufendick Tyler Jakes Tanner Jensen Alexander Jensen Hunter Johnson Mason Kaliszewski (kali-ZOO-ski) Matt Keller Marcus Kelly Sam Kimball Sheldon Knutson Isaac Kotila (CUT-a-la) Kevin Krohn (KROH-n) Kyle Krzmarzick (kriz-MAR-zick) Christian Kvalseth Zach LaFavor Jake Langevin (LAYNJ-a-vin) Derek Lauermann Leelan Lauti Andrew Lonneman
31 38 53 28 3 5 85 49 30 56 20 58 84 30 24 62 97 29 63 58 7 96 74 64 47 35	Jeff Graybill Trevor Groschen (GROW-shen) Nathan Hajder Mitch Hendricks Michael Hintze Ellis Hirman Hunter Hoaglund Cam Hufendick Tyler Jakes Tanner Jensen Alexander Jensen Hunter Johnson Mason Kaliszewski (kali-ZOO-ski) Matt Keller Marcus Kelly Sam Kimball Sheldon Knutson Isaac Kotila (CUT-a-la) Kevin Krohn (KROH-n) Kyle Krzmarzick (kriz-MAR-zick) Christian Kvalseth Zach LaFavor Jake Langevin (LAYNJ-a-vin) Derek Lauermann Leelan Lauti

11	Zack Martinez
88	Trevor Maxwell
51	Alex McHugh
52	Philip Meddaugh
61	Matt Mehrkens (MER-kins)
18	Mauricio Miranda Flores
16	Tanner Mireault
55	Collin Munoz
89	lan Napiorkowski
23	Jordan Nelson
68	Chris Nelson
95	Adam Neubarth (NEW-barth)
67 25	Scott Newby Jake Olson
20	Karim Ortiz Ham Sosa
90	Iker Ortiz Hidalgo (EE-ker)
50	Barret Panning
70	Jeremy Pastir (past-EAR)
69	Travis Pepper
17	Aaron Peterson
32	DaiVon Poole (DAY-von)
15	Anders Raarup
78	Cody Raduenz (RAY-denz)
35	Zach Rehnelt
36	Bruno Rocha (ROCKA)
39	Bill Rodning
72	Patrick Rosvold
36	Calvin Sanders
94	Thomas Scheusener (SHLOOZ-ner)
57	Tristan Schissler-Sjoberg
60 13	Jake Schmitz
75	Michael Schnabel (SCHNAY-bl) Joe Schultz
71	Zach Severson (SEE-ver-sen)
93	Mitch Snare
80	
65	Ethan Stordahl
23	Philip Sun
59	Joe Theiler (THY-ler)
18	Schuyler Thompson
44	Daniel Trentacoste
28	Riley Trnka (TRINKA)
33	Kyler Trnka (TRINKA)
40	Zach Tvedten
12	Nick Vanek
66	Zach Vine
43	Derek Wilking

Head Coach/Tight Ends: Peter Haugen

Defensive Coordinator/Linebackers: Corey Shea

Co-Offensive Coordinator/Quarterbacks: Carlin Shoemaker Co-Offensive Coordinator/Offensive Line: Charlie Cosgrove

Defensive Backs: Nate Johnson Defensive Line: Dennis Baldus Defensive Line: Marc Bachman Wide Receivers: Eli Shoemaker Kickers: Christian White



CONCORDIA NUMERICAL ROSTER

No.	Name	Pos.	Ht	Wt.	Yr.	Hometown/High School
01	Bruce Shields Jr.	Sr.	WR	5-9	175	Federal Way, Wash./Rainier Beach
02	Zach Southwick	Sr.	RB	5-11	185	Byron, Minn./Byron
02*	Sawyer Bohn	Fr.	WR	5-11	175	Labolt, S.D./Lac qui Parle Valley
03	Mitch Tauer	Sr.	S	6-3	205	Atwater, Minn./A-C-G-C
04	Cooper Gauldin	Jr.	RB	5-8	165	Annandale, Minn./Annandale
05	Alex Grove	So.	QB	6-1	200	Willmar, Minn./Willmar
05*	Brad Fabel	Fr.	FS	6-4	180	Cold Spring, Minn./ROCORI
06	Brandon Zylstra	Jr.	WR	6-4	210	Spicer, Minn./New London-Spicer
07	Mason Ness	Jr.	RB	6-1	200	Sabin, Minn./Moorhead
80	Derek Rachel	Jr.	LB	6-2	215	Maple Lake, Minn./Maple Lake
09	Erik Bye	Jr.	LB	6-1	220	Moorhead, Minn/Moorhead
09*	Michael McKnight	Fr.	RB	5-6	180	Seattle, Wash./Rainier Beach
10	Jesse Doschadis	Jr.	CB	5-10	185	Moorhead, Minn./Moorhead
10*	Dallas Raftevold	Fr.	S	5-11	185	Fargo, N.D./Fargo South
11	Dejan Basara	Jr.	LB	6-0	215	Elk Grove Village, III./Elk Grove
11*	Taylor Orr	Fr.	RB	6-0	170	Ypsilanti, N.D./Jamestown
12	Monay Swafford	Jr.	CB	5-8	175	San Diego, Calif./Mount Miguel
2*	Coulton Dangerfield	Fr.	RB	5-10	180	West Fargo, N.D./Oak Grove
13	Griffin Neal	Sr.	QB	6-4	220	Fargo, N.D./Fargo South
3*	Scott Cramer	Fr.	CB	5-11	155	Kindred, Minn./Kindred
14	Dane Ringquist	Fr.	RB	5-10	185	Fergus Falls, Minn./Fergus Falls
15	Austyn Raftevold	Jr.	LB	6-1	210	Fargo, N.D./Fargo South
15*	Max Knowlton	Fr.	LB	5-10	215	Isanti, Minn./Cambridge-Isanti
16	Matt Ahrndt	So.	S	6-1	180	Benson, Minn./Benson
17	Zach Kellen	Fr.	QB	6-5	220	Fargo, N.D./Fargo South
17 18	Dan Berdan	Sr.	S	6-4	220	Ortonville, Minn./Ortonville
10 19	Michael Herzog	or. Fr.	QB	6-0	195	Detroit Lakes, Minn./Detroit Lakes
	-			5-11	175	
20	Connor Hanson	So.	CB			Elk River, Minn./Elk River
20*	Dylan Raftevold	Fr.	5	5-8	170	Fargo, N.D./Fargo South
21	Chad Johnson	Fr.	RB	6-1	195	Glyndon, Minn./Dilworth-Glyndon-Fel
22	Tyler E. Hansen	Jr.	CB	5-11	170	Shoreview, Minn./Mounds View
22*	Jesse Quittschreiber	Fr.	LB	6-0	185	Arthur, N.D./Northern Cass
23	Joey Thorson	Jr.	FB	5-9	185	Fargo, N.D./Fargo Shanley
23*	Ryan Brandt	Fr.	LB	6-3	200	Frazee, Minn./Frazee
24	Jarret Johnson	So.	RB	5-9	190	Cavalier, N.D./Cavalier
24*	Jerry Hansen	Fr.	LB	6-1	205	Fargo, N.D./Northern Cass
25	Steffen Morical	Jr.	RB	5-9	180	Garfield, Minn./Jefferson
26	Tanner Tobkin	Jr.	RB	6-2	195	Willmar, Minn./New London-Spicer
26*	Tony Tierney	Fr.	CB	5-11	150	Birchwood, Minn./Mahtomedi
27	Conor Gessell	Fr.	RB	5-10	190	Baxterd, Minn./Brainerd
28	Landon Moline	So.	S	6-2	190	Hanover, Minn./Buffalo
28*	Zac Freese	Fr.	S	5-9	180	Sioux Falls, S.D./Washington
29	Rick Hutchinson	Jr.	RB	6-0	195	Detroit Lakes, Minn./Detroit Lakes
29*	Taylor Rostad	Fr.	FS	5-10	190	Fargo, N.D./Fargo South
30	Christian Erickson	Sr.	CB	6-1	190	Viking, Minn./Warren-Alvarado-Oslo
30*	Forrest Swant	Fr.	S	5-10	175	Walla Walla, Wash./Walla Walla
31	Maximilian Garcia-Persson	Fr.	CB	5-9	175	Upplands Vasby, Sweden/Arlanda
32	Jason Montonye	Fr.	RB	6-0	180	Graceville. Minn./C-G-B
33	Tony Olson	Sr.	LB	5-11	215	Annandale, Minn./St. Paul Central
				5-11		Hazen, N.D./Hazen
33* 74	Nate Leintz	Fr.	FB		200	
34	Alex McLean	Sr.	FB	5-10	225	Hillsboro, N.D./Hillsboro
34*	Taylor Salava	Fr.	LB	5-11	205	Sioux Falls, S.D./Lincoln
35	Stephen Erb	So.	DB	6-0	170	Pelican Rapids, Minn./Pelican Rapids
35*	Austin Montgomery	Fr.	S	5-9	185	Fergus Falls, Minn./Underwood
36	Benjamin Wagner	Sr.	K	5-10	135	St. Aubin de Medoc, France/Siuslaw (C
36*	Brady Drake	Fr.	CB	5-9	165	Fargo, N.D./Fargo Davies
37	Ben Schacht	Jr.	FB	5-10	185	Monticello, Minn./Monticello
37*	Gentry Middendorf	Fr.	LB	6-0	195	Sauk Centre, Minn./Melrose
38	Nick Anderson	Jr.	S	6-4	190	Lisbon, N.D./Lisbon
	Barrett Bataille	Fr.	FB	6-1	220	Annandale, Minn./Annandale
38*		Jr.	WR	5-11	180	Warroad, Minn./Warroad
	Alex Sandahl		FB	6-1	225	Brainerd, Minn./Brainerd
39		Fr.				
39 39*	Alex Evanson	Fr. So		6-7	1/5	New London, Minn /New London-Snice
39 39* 40	Alex Evanson Corbin Schwartz	So.	FS	6-2 6-1	175 200	
39 39* 40 41	Alex Evanson Corbin Schwartz Zach DeClusin	So. Jr.	FS RB	6-1	200	Bemidji, Minn./Bemidji
38* 39 39* 40 41 42	Alex Evanson Corbin Schwartz Zach DeClusin Cody Fox	So. Jr. Fr.	FS RB LB	6-1 6-0	200 205	Bemidji, Minn./Bemidji St. Michael, Minn./St. Michael-Albertvi
39 39* 40 41	Alex Evanson Corbin Schwartz Zach DeClusin	So. Jr.	FS RB	6-1	200	New London, Minn./New London-Spic Bemidji, Minn./Bemidji St. Michael, Minn./St. Michael-Albertvi Bismarck, N.D./Century Sauk Centre, Minn./Sauk Centre

46	Domenic Fraboni	Sr.	FB	6-2	230	Princeton, Minn./Princeton
47	Alex Austad	So.	LB	6-1	200	Cold Spring, Minn./ROCORI
48	Eddie Clifton	So.	K	6-0	160	Buffalo, Minn./Buffalo
49	Levi Hintermeister	Jr.	LB	5-10	210	Garfield, Minn./Brandon
50	Taylor Main	Sr.	LB	6-1	215	Brainerd, Minn./Brainerd
51	Danny Pike	Sr.	LB	6-1	215	Park Rapids, Minn./Park Rapids
52	Mitchell Floura	Fr.	0L	6-3	225	Paynesville, Minn./Paynesville Area
53	Casey Ward	So.	LB	5-11	215	Fergus Falls, Minn./Fergus Falls
54	Garrett Ott	Jr.	LB	6-0	205	Elk River, Minn./Elk River
54*	Derek Ludwig	Fr.	DE	6-5	215	Paynesville, Minn./Paynesville
55	Adam Frazier	Fr.	NG	6-4	300	Seattle, Wash./Ingraham
56	Dylan Connor	So.	LB	5-9	195	St. Peter, Minn./St. Peter
57	Hank Van Liew	So.	LB	5-11	205	Snoqualmie, Wash./Mount Si
57*	Simon Kasper	Fr.	DE	6-1	240	Fergus Falls, Minn./Fergus Falls
58	Tyler Hoffman	Fr.	(6-3	240	Rockville, Minn./ROCORI
60	Max Nelson	Fr.	0L	6-3	255	St. Joseph, Minn./ROCORI
61	Andy Seaberg	Jr.	0G	6-2	205	Bloomington, Minn./Jefferson
62	Jordan Christensen	Fr.	0L	6-5	230	Campbell, Minn./Breckenridge
63	Jon Asprey	So.	0G	6-3	240	Brainerd, Minn./Brainerd
64	David Brown	Jr.	0G	6-1	250	Litchfield, Minn./Litchfield
65	Tyler Gebhart	So.	OT	6-4	230	Detroit Lakes, Minn./Detroit Lakes
66	Clay Bachmeier	Jr.	OT	6-5	275	Fargo, N.D./Fargo South
67	Grant German	So.	0G	6-2	275	Fargo, N.D./Lake Central (Ind.)
68	Cody Pederson	Sr.	0L	6-3	285	Corcoran, Minn./Buffalo
69	Charlie Taffe	Sr.	OT	6-3	250	Ortonville, Minn./Ortonville
70	Tyler Ringdahl	So.	0L	6-1	245	Wahpeton, N.D./Wahpeton
71	Frederic Froyen	Fr.	NG	6-3	280	Bergen, Norway/Langhaugen Videregaende
72	Dallas Rieland	Fr.	OL.	6-6	290	Melrose, Minn./Melrose
73	Luke Magnuson	So.	DE	6-3	240	Spicer, Minn./New London-Spicer
74	Josh Berg	So.	OL.	6-2	275	Moorhead, Minn./Fargo Shanley
7 4 75	Alex Piepkorn	So.	OL OL	6-4	270	Fargo, N.D./Fargo North
76	Michael Backer	So.	OL OL	6-2	260	Graceville, Minn./Clinton-Graceville-Beardsley
77	Andrew McDonnell	So.	OT OT	6-7	255	Spicer, Minn./New London-Spicer
78	Kirby Siewert	Su. Fr.	DE	6-4	240	Detroit Lakes, Minn./Detroit Lakes
80	Keilan Madison	Fr.	WR	6-2	180	Renton, Wash./Rainier Beach
				6-3	165	
81 82	Nick Card	Fr. Fr.	WR WR	6-2	175	Fargo, N.D./Oak Grove
	Vince Colbrunn			6-2	205	Mankato, Minn./Mankato East
83 84	Joe Hendrickson	So. So.	WR WR	6-0	170	Lennox, S.D./Lennox
	Dylan Hoerchler					Atwater, Minn./A-C-G-C
85	Matt Connelly	So.	WR	6-0	195	Fargo, N.D./Fargo North
86	Chris Cunningham	Fr.	WR	6-0	180	Willmar, Minn./Willmar
87	Austin Dixson	Fr.	WR	6-1	180	Enderlin, N.D./Enderlin
89	Jon Baune	Jr.	WR	6-2	225	Fargo, N.D./Fargo South
90	Hayden Karr	Fr.	DE	6-4	230	Peoria, Ariz./Centennial
91	Nick Leen	Sr.	DE	6-5	250	Sauk Centre, Minn./Sauk Centre
92	Antonio Burks	Jr.	DE	6-1	230	Sioux Falls, S.D./Lincoln
93	Alex DeRosier	Fr.	NG	6-2	270	Brainerd, Minn./Brainerd
94	Joshua Kolar	So.	NG	6-3	275	Coon Rapids, Minn./Coon Rapids
95	Tanner Mikkelson	Fr.	DT	6-2	295	Benson, Minn./Benson
96	Connor Froehlich	Jr.	DL	5-11	240	Annandale, Minn./Annandale
97	Carl Nelson	Sr.	DL	6-0	280	Rolla, N.D./Rolla
98	Ryan Paulson	Sr.	DE	6-3	260	Gully, Minn./Fosston
99	Nate Adams	Sr.	DE	6-3	255	Litchfield, Minn./Litchfield

Head Coach – Terry Horan (Concordia '89; 14th Season – 89-45-0 First 13 seasons)

Dan Kostich (Running Coordinator/Offensive Line)

Dale Hertel (Co-Offensive Coordinator/Offensive Backs)

Aaron Willits (Co-Offensive Coordinator/Fullbacks)

Kyle Bakken (Defensive Coordinator/Linebackers)

Tony Reno (Defensive Line/Special Teams Co-Coordinator)

John Marsh (Receivers)

Dave Klug (Anchors/ JV Defensive Coordinator)

Terry Luschen (Slotbacks/Technical Coordinator)

Brian Mistro (Defensive Backs//Special Teams Co-Coordinator/ Co-Recruiting Coordinator)

Luke Peterson (Safeties/Concordia)





HEAD COACH PETER HAUGEN

YEARS AT GUSTAVUS: Six RECORD AT GUSTAVUS: 25-33 OFFICE PHONE: 507-933-7660 EMAIL: phaugen2@gustavus.edu

THE HAUGEN FILE

HOMETOWN

• Minneapolis, Minnesota

EDUCATION

- Bachelor's Degree: Physical Education (Bethel `91)
- Master's Degree: Educational Leadership (Bethel `98)
- Educational Administrative Licensure K-12 (Saint Mary's `07)

FAMILY

• Wife, Brenda; children Zeke, Zoe, and Zetta

COACHING

- 1992-93 Offensive Line Coach, Bethel University
- 1994-2008 Head Coach, Washburn High School

PROGRAM PRINCIPLES

• Vision: To be a team of Leaders, Scholars, and Servants who live a life of purpose and share a passion to be champions.

PROGRAM OUTCOMES

• Relationships Forged, Growth Challenged, Paths Defined

YEAR-BY-YEAR AT GUSTAVUS

<u>Year</u>	Overall	MIAC	Conf. Finish
2009	4-6	3-5	7th
2010	4-6	3-5	6th
2011	2-8	2-6	7th
2012	3-7	2-6	7th
2013	6-4	4-4	5th
2014	6-1	4-1	
TOTALS	25-33	18-28	

Peter Haugen, a native of Minneapolis and a 1991 graduate of Bethel University, is in his sixth year as head football coach at Gustavus Adolphus College.

The Gustavus football team capped the most successful season during head Coach Peter Haugen's tenure with an overall record of 6-4 and an MIAC mark of 4-4. Gustavus picked up signature wins over St. Olaf 45-19 on Homecoming in late-September and Saint John's in a double-overtime thriller 23-20 in early-November. Of Gustavus's four losses in 2013, three were by eight or fewer points. In the MIAC's post-season honors, first team all-conference recipients included senior running back Jeffrey Dubose (St. Paul, Minn.), senior center David Gschneidner (Edina, Minn.), and senior guard Lyle Opdahl (Norwood Young America, Minn.) on offense, and senior defensive tackle Donte Green (Minneapolis, Minn.), senior linebacker Joe Haas (Mission, Kan.), and junior cornerback Zach Dilger (South St. Paul, Minn.) on defense.

In five-plus seasons at the head of the Gustavus Adolphus football program, Haugen has compiled an overall record of 25-33 and an MIAC record of 18-27.

Haugen, who was the head football coach at Washburn High School for 15 years prior to coming to Gustavus, compiled an overall record of 111-44 during that span, while winning 11 league championships and posting a league record of 76-8. He directed the Millers to the Class AAAA quarterfinals in 2007 finishing with a mark of 9-3. In his last season as the Millers head coach, Haugen's squad posted a mark of 8-2. While building the program at Washburn, Haugen increased player participation from 35 players in 1994 to 110 players. He also implemented academic monitoring and meal programs for student athletes as well as creating and directing the highly successful Washburn Athletic Leadership Academy. He served as the chair of the Minneapolis Football Conference this past year and he is an active clinician working at many local and regional clinics including the NIKE Coach of the Year clinic. Haugen was also a member of the Metro coaching staff for the Minnesota All-Star game in 1998. He started his coaching career at his alma mater serving as the offensive line coach during the 1992 and 1993 seasons.

A three-sport standout at Bethel, Haugen was a starting tight end on the football team, a starting goaltender on the hockey team, and a starting catcher on the baseball team in the late '80s and early 90s. In his senior year, he earned All-Conference honors in football, and was selected Most Valuable Player of the hockey team.

Haugen became the 17th head coach in the 98-year history of Gustavus football. The Golden Gusties have a long and storied football tradition that includes 22 MIAC titles. The program ranks in the top-50 all-time in Division III (out of 235 institutions) with a .580 winning percentage.

Along with great teams, Gustavus has also been blessed with many outstanding individual players, which includes 29 players who have received All-America honors, 13 who have received CoSIDA Academic All-America honors, and five who have received NCAA Postgraduate Scholarships. Most recently in 2014, senior cornerback Torey Asao was named a CoSIDA Academic All-America honoree.

Peter, and his wife, Brenda live in St. Peter with their three children, Zeke (16), Zoe (14), and Zetta (8).



THE LAST TIME IT HAPPENED...

Individual Rushing

100+ Yards: 100 - Luke Martinez vs. Bethel (11/1/14)

200+ Yards: 264 - Jeffrey Dubose vs. Carleton (11/9/13)

3+ Touchdowns: 3 - Jeffrey Dubose vs. Concordia (11/16/13)

4+ Touchdowns: 4 - Jeffrey Dubose vs. Carleton (11/9/13)

Run of 50+ Yards: 61 - Mitch Hendricks vs. Carleton (10/4/14)

30+ Carries: 35 - Jeffrey Dubose vs.

Concordia (11/16/13) Opponent 100+ Yards: 145 - JJ Strnad, St.

Olaf (10/11/14)

Individual Passing

300+ Yards: 356 - Mitch Hendricks vs. Saint John's (10/18/14)

400+ Yards: 504 - Mitch Hendricks vs. Augsburg (9/27/14)

500+ Yards: 504 - Mitch Hendricks vs. Augsburg (9/27/14)

30+ Completions: 31 - Mitch Hendricks vs. Saint John's (10/18/14)

50+ Attempts: 54 - Mitch Hendricks vs. Saint John's (10/18/14)

4+ Touchdowns: 4 - Mitch Hendricks vs. Carleton (10/4/14)

5+ Touchdowns: 7 - Mitch Hendricks vs. Augsburg (9/27/14)

6+Touchdowns: 7 - Mitch Hendricks vs.

Augsburg (9/27/14)

Opponent 300+ Yards: 346 - Ayrton Scott, Augsburg (9/27/14)

Individual Receiving

100+ Yards: 158 - Matt Boyce vs. Saint John's (10/18/14)

200+ Yards: 252 - Chad Arlt vs. Augsburg (10/27/07)

3+ Touchdowns: 3 - Gabriel Boyce vs. St. Olaf (10/11/14)

Reception of 50+ Yards: 61 - Matt Boyce vs. Saint John's (10/18/14)

10+ Receptions: 12 - Matt Boyce vs. Augsburg (9/27/14)

11 - Gabriel Boyce vs. Augsburg (9/27/14) Opponent 100+ Yards: 128 - Alex Nelson,

St. Olaf (10/11/14)

Individual Special Teams

Punt Return TD: Ethan Armstrong vs. Macalester (10/21/06)

Kickoff Return TD: Greg Lane vs. Concordia (11/14/09)

Blocked Punt Return TD: Dan Opitz vs. St. Olaf (9/24/11)

Field Goal of 40+ Yards: 42 - Tom Huepenbecker vs. Mayville (9/17/11) Field Goal of 50+ Yards: 52 - Ryan Boutwell vs. Macalester (9/20/97)

Punt of 60+ Yards: 62 - Jordan Rudenick vs. Simpson (9/8/12)

Punt of 70+ Yards: 74 - Shane McClinton vs. St. Thomas (10/5/96)

Opponent Punt Return TD: Ross Yeast, Coe (9/13/08)

Opponent Kick Return TD: H. Bourne-McFarlane, Augsburg (9/15/12)

Individual Defense

2+ Interceptions: 2 - Michael Hintze vs. Bethel (11/1/14)

3+ Interceptions: 3 - Mike Fabel vs. Concordia (11/15/08)

Interception Return TD: Torey Asao vs. Simpson (9/8/12)

Fumble Return TD: Beau Bachman vs. Hamline (10/5/13)

3+ Sacks: 3.0 - Andrew Lonneman vs. Simpson (9/8/12)

Team Rushing

200+ Yards: 204 vs. Carleton (10/4/14) **300+ Yards:** 320 vs. St. Olaf (9/22/12) Fewer Than 100 Yards: 93 vs. Augsburg (9/27/14)

Negative Yards: -6 vs. Bethel (10/16/10) Multiple Players w/100+ Yards: Jeffrey Dubose (131) and Muresuk Mena (116) vs. Hamline (9/29/12)

4+ Touchdowns: 4 vs. Carleton (11/9/13) **5+ Touchdowns:** 5 vs. Hamline (10/5/13) **50+ Carries:** 54 vs. St. Thomas (10/11/03) Opponent 200+ Yards: 247 vs. Bethel (11/1/14)

Opponent 300+ Yards: 300 vs. Saint John's (10/18/14)

Opponent Fewer than 100 Yards: 30 vs. Carleton (10/4/14)

Opponent Negative Yards: -16 vs. Macalester (9/25/99)

Team Passing

300+ Yards: 356 vs. Saint John's (10/18/14) **400+ Yards:** 504 vs. Augsburg (9/20/14) Fewer Than 100 Yards: 77 vs. St. Olaf (9/22/12)

30+ Completions: 31 vs. Saint John's (10/18/14)

50+ Attempts: 54 vs. Saint John's (10/18/14)

Multiple Players w/100+ Receiving Yards: Matt Boyce (166), Gabriel Boyce (107) vs. Carleton (10/4/14)

4+ Touchdowns: 4 vs. Carleton (10/4/14) **5+ Touchdowns:** 7 vs. Augsburg (9/27/14) **6+ Touchdowns:** 7 vs. Augsburg (9/27/14) Opponent 300+ Yards: 346 vs. Augsburg (9/27/14)

Opponent Fewer Than 100 Yards: 17 vs. Carleton (11/12/11)

Team Scoring

40+ Points: 50 vs. Carleton (10/4/14) **50+ Points:** 50 vs. Carleton (10/4/14) 60+ Points: 66 vs. National Polytechnic

Opponent 40+ Points: 41 vs. Bethel (10/26/13)

Opponent 50+ Points: 59 vs. St. Olaf

Was Shut Out: 10/13/12 vs. Valley City State **Shut Out Opponent:** 10/4/14 vs. Carleton (50-0)

Team Offense

400+ Total Yards: 466 vs. Saint John's (10/18/14)

500+ Total Yards: 601 vs. Carleton (10/4/14)

600+ Total Yards: 601 vs. Carleton (10/4/14)

Fewer Than 100 Total Yards: 97 vs. Bethel

(10/16/10)

Team Defense

Opponent Fewer Than 150 Yards: 58 vs. Carleton (10/4/14)

Opponent More Than 400+ Yards: 418 vs. Bethel (10/26/13)

Opponent More Than 500+ Yards: 546 vs. Augsburg (9/27/14)

Overtime

Win: 23-20 vs. Saint John's 20T (11/2/13) Loss: 20-27 vs. St. Olaf 2OT (11/8/08)



2014 MIAC STATISTICAL LEADERS

TEAM STATISTICS - TOTAL OFFENSE

Rk	Team	GP	Rush	Pass	Tot./Off.	YPG	Pts.	PPG
1	Gustavus	8	1058	2870	3928	491.0	318	39.8
2	St. Thomas	8	1811	2078	3889	486.1	317	39.6
3	Concordia	9	2240	1893	4133	459.2	311	34.6
4	Hamline	8	1437	1854	3291	411.4	175	21.9
5	Augsburg	8	1307	1958	3265	408.1	224	28.0
6	Bethel	8	1547	1624	3171	396.4	274	34.2
7	Saint John's	8	1988	923	2911	363.9	250	31.2
8	St. Olaf	9	858	1632	2490	276.7	123	13.7
9	Carleton	8	1042	753	1795	224.4	96	12.2

PASSING

Rk	Name	Team	GP	Comp.	Att.	Pct.	Yds.	Y/G	Y/A	TD	Int.	Long
1	M Hendricks	Gustavus	8	225	318	70.8%	2809	351.1	8.8	31	6	61
2	A Scott	Augsburg	8	150	266	56.4%	1958	244.8	7.4	18	10	92
3	T Bona	Hamline	8	166	281	59.1%	1763	220.4	6.3	11	6	53
4	G Neal	Concordia	9	139	220	63.2%	1821	202.3	8.3	13	6	50
5	E Peterson	Bethel	8	119	188	63.3%	1589	198.6	8.5	17	7	77
6	N Penz	St. Olaf	9	175	301	58.1%	1621	180.1	5.4	9	8	54
7	M O'Connell	St. Thomas	8	93	150	62.0%	1166	145.8	7.8	7	5	56
8	J Gould	St. Thomas	7	58	88	65.9%	836	119.4	9.5	9	4	59
9	N Martin	Saint John's	7	42	72	58.3%	548	78.3	7.6	7	1	49
10	Z Creighton	Carleton	8	64	120	53.3%	601	75.1	5.0	2	6	63

RUSHING

Rk	Name	Team	GP	Rush	Yds.	Y/G	Avg.	TD	Long	Fum.	Lost.
1	S Sura	Saint John's	8	205	1350	168.8	6.6	12	47	5	4
2	A Duncan	Hamline	8	199	1106	138.2	5.6	7	51	1 M	1-1-4
3	A Scott	Augsburg	S8ta	139	r644e9	3180.5 A1	4.600	90	nf82en	ce5	2
4	J Washington	Augsburg	8	119	604	75.5	5.1	2	68	4	2
5	M Klitzke	Bethel	8	99	577	72.1	5.8	7	38	2	1
6	J Kaiser	St. Thomas	8	94	574	71.8	6.1	6	43	1	1
7	J Strnad	St. Olaf	9	136	644	71.6	4.7	6	90	3	1
8	B Marquardt	Bethel	8	95	530	66.2	5.6	3	36		-
9	C Madden	Carleton	8	117	493	61.6	4.2	3	50	2	1
10	A McLean	Concordia	9	82	535	59.4	6.5	8	60	-	-

RECEIVING

Rk	Name	Team	GP	Rec.	Rec./G	Yds.	Y/G	Avg.	TD	Lg.
1	M Boyce	Gustavus	8	67	8.4	988	123.5	14.7	15	61
2	G Boyce	Gustavus	8	72	9.0	869	108.6	12.1	8	49
3	J Sonnenfeld	Augsburg	8	47	5.9	732	91.5	15.6	10	74
4	H Friesen	Augsburg	6	34	5.7	477	79.5	14.0	4	92
5	B Marquardt	Bethel	8	37	4.6	579	72.4	15.6	8	77
6	P Sherman	Hamline	8	32	4.0	490	61.2	15.3	4	53
7	C Dowdle	St. Thomas	8	33	4.1	489	61.1	14.8	8	59
8	J Baune	Concordia	9	41	4.6	519	57.7	12.7	6	49
9	J Reinhardt	St. Olaf	9	53	5.9	509	56.6	9.6	4	54
10	B Zylstra	Concordia	8	32	4.0	421	52.6	13.2	4	50



2014 MIAC STATISTICAL LEADERS

	1 STATISTICS - D								_				
<u>Rk</u>	Name	<u>GP</u>	PPG	PTS	YD/G	Pass Y/G			TKL/G	INT	<u>FR</u>	SACK	TD
1 2	Saint John's Concordia	8 9	13.6 16.3	109 147	341.2 316.6	202.5 208.9	138.8 107.7		69.2 58.6	12 8	9 7	15 15	0
3	Bethel	8	17.1	137	298.0	190.4	107.6		74.5	9	6	10	1
4	Gustavus	8	20.5	164	323.4	165.9	157.5		73.1	11	1	22	i
5	St. Thomas	8	20.8	166	328.1	184.6	143.5		67.9	7	8	13	2
6	Carleton	8	33.0	264	417.2	218.2	199.0		71.0	6	7	7	Ō
7	St. Olaf	9	34.3	309	448.1	226.3	221.8		77.0	4	6	15	1
8	Hamline	8	34.4	275	418.2	249.8	168.5		65.2	6	5	13	0
9	Augsburg	8	35.5	284	410.4	224.5	185.9	9	71.6	8	7	11	0
KICK	ING				51								
Rk	Name	Team	GP	FGM	FGA	Pct.	Lg.	XPM	1 XPA	PC.	т	Pts.	
1	A Johnson	Saint Jo		8	9	89%	38	32	32	100		56	
2	T Schleusener	Gustavu		5	9	56%	27	37	44	849		52	
3	B Wagner	Concord		6	8	75%	42	33	35	949		51	
4	P Graupner	St. Thon		3	9	33%	43	38	39	979		47	
5	F Coughlin	Hamline		5	9	56%	30	18	19	95%		33	
6	B Davis	Carletor		6	9	67%	42	10	10	100		28	
7 8	N Van Loon	Bethel St. Olaf	7 9	2 4	3 8	67% 50%	30 30	20	27 15	749 879		26 25	
9	E Coughlin B Oliver	Augsbui		4	4	100%	39	13	12	589		25 19	
10	R Mestnik	Augsbui		1	2	50%	33	10	11	91%		13	
		7 (0.90.0 0			_	0070		,,,					
PUNT													
<u>Rk</u>	Name	Team	GP	Punt	Yds.	Avg.	Lg.	in20		TB		<u>lk.</u>	
1	G Toomey	Saint Jo		33	1233	37.4	56	15	9	3	0		
2	E Williams K Johnson	Carleton Hamline		45 31	1640 1117	36.4 36.0	59 50	12	8 4	1 2	2		
4	E Coughlin	St. Olaf	9	53	1711	32.3	60	13	7	0	1		
•	L cougnill	St. Star				02.0	1	10					
RETU		7 71		_	11 1	4 4 4					Щ		
Rk	Name	Team	1esKR	Yds					s.e.Avg.	TD	Lç	<u>g.</u>	
1	E Clark	Saint Jo		448			87 -			-	-		
2 3	C Madden	Carletor Gustavu		476 217	23.8 21.7		62 2 57 -		4 32.0	0	6	I	
4	Z Burrington T Peterson	St. Olaf	20	398			37 - 8		5 5.6	0	16	;	
5	A Nelson	St. Olaf	28	514	18.4		52 -			-	-		
6	H Adam	Hamline		375	17.9		51 -				_		
7	D Saline	Carleton	1 13	224	17.2	. 0	37 1			0	17		
8	I Malone	Augsbui	rg 17	292	17.2	1	89 4	. 5	5 13.8	0	29	9	
DEFE	NCE												
Rk	Name	Team	FP	Tkl. Ast	Tot. 1	kl./G Sck.	Yds T	EL Yo	s FF FI	R Yds.	Int. \	/ds. Bru	n Blk
1	C Foley	St. Olaf		55 31		9.6 3		8 1			1	4	2 1
2	A Hill	Hamline		44 32		9.5			3		1	Ó	5 -
3	Z Martinez	Gustavu	ıs 8	35 30	65	8.1 1	7 7	'.5 1	7	-	-	-	1 -
4	C Hanson	Saint Jo		37 27		8.0 1			4 2 -	-	-	-	3 -
4	M Heflin	Carletor		31 33		8.0 1.5	11		8 3 -	-	1	11	1 1
4	L Mathis	Bethel	8	23 41		8.0 1			9	-	- 1	-	
7	F Coleman	Augsbu		42 21 28 34		7.9 -			1 1 - 4 - 1		1	3	3 - 2 -
8 8	D Cook A M-Gonzalez	Carletor Augsbu		28 34 28 34		7.8 0.5 7.8 1.5			4 - 1 5 1 1	_	- 1	10	2 -
10	Z Heinrich	Carletor		24 36		10.0 -			12 -	-	1	5	1 -
. •		04.10001	. 0	50			O		. –		•	_	•



Golden Gustie Football Gustavus Adolphus Combined Team Statistics (as of Nov 04, 2014) All games

Date Opponent Score Sep 06, 2014 CROWN COLLEGE W 44-17 9/13/2014 at Lake Forest College W 42-9 * Sep 20, 2014 HAMLINE UNIVERSITY W 48-19 * 09/27/14 at Augsburg College W 55-31 * Oct 04, 2014 CARLETON COLLEGE W 50-0 * Oct 11, 2014 at St. Olaf College W 37-29	Att. 2417 1050 2273 2257 3196	Record: All games Conference Non-Conference Team Statistics FIRST DOWNS	Overall 6-2 4-2 2-0	Home 3-2 2-2 1-0	Away 3-0 2-0 1-0 GAC 214	Neutral 0-0 0-0 0-0 0-0 OPP 144
* Oct 18, 2014 #22 SAINT JOHN'S UNIV. L 23-30 Rushing		Rushing Passing Penalty RUSHING YARDAG Rushing Attempts Average Per Rush Average Per Game TDs Rushing PASSING YARDAG Comp-Att-Int Average Per Catch Average Per Game TDs Passing TOTAL OFFENSE Average Per Play Average Per Game KICK RETURNS: #- PUNT RETURNS: #-	E	233	65 134 15 1058 266 4.0 132.2 12 2870 3-329-6 8.7 12.3 358.8 31 3928 6.6 491.0 28-517 17-130	73 58 13 1260 345 3.7 157.5 13 1327 108-209-11 6.3 12.3 165.9 8 2587 4.7 323.4 39.864 8-21
Receiving gp no. yds avg yds avg ltd lg avg/g avg/g ltd Gabriel Boyce 8 72 869 12.1 8 49 108.6 Matt Boyce 8 67 988 14.7 15 61 123.5 George Buchner 8 26 347 13.3 0 44 43.4 Harrison Feldcamp 8 17 167 9.8 2 21 20.9 Luke Martinez 5 16 128 8.0 0 29 25.6 DaiVon Poole 6 11 143 13.0 2 49 23.8 Jake Douglas 8 6 39 6.5 1 15 4.9 Drew Fredericksen 6 4 80 20.0 1 35 13.3 Hunter Johnson 6 4 37 9.2 1 14 6.2 Jordan Sorensen 8 4 37 9.2 1 15 4.6 Leeland Lauti 6 4 23 5.8 0 12 3.8 Spencer Chinelly 4 1 8 8.0 0 8 2.0 Andrew Lonneman 8 1 4 4.0 0 4 0.5 Total 8 233 2870 12.3 31 61 358.8 Opponents 8 108 1327 12.3 8 74 165.9		INT RETURNS: #YAFUMBLES-LOST PENALTIES-Yards PUNTS-AVG TIME OF POSSESS 3RD-DOWN Convert 4TH-DOWN Convert Interceptions Jake Forcier Michael Hintze Xavier Fust Nick Frandsen Zach Burrington Anthony Boyce	ION/Gamo		11-235 12-5 48-498 26-39-2 28:25 55/111 9/14 td lg 0 9 0 20 0 78 0 54 0 33 0 12	6-38 7-1 46-396 50-35.2 31:35 47/126 12/20
Thomas Schleusener 5-9 55.6 0-0 5-6 0-1 0-2 0	saf pts - 90 - 52 - 48 - 18 - 18 - 12 - 12 - 6 - 6 - 6 - 6 - 6 - 6 - 6 - 6 - 6 - 1 2 1 318 - 164	Punting Thomas Schleusene Mitch Hendricks Levi Gibbs Punt Returns Gabriel Boyce George Buchner Michael Hintze Jordan Sorensen TEAM Total Opponents Kick Returns Zach Burrington Gabriel Boyce Matt Boyce Drew Fredericksen Hunter Johnson Nick Frandsen Jake Douglas Total Opponents	no. 24 1 1 1 1 1 1 1 1 1 1 1 1 1 1 1 1 1 1 1	951 39.6 5 33 33.0 3 36 36.0 3 yds avg 97 12.1 -5 -1.7 27 9.0 13 6.5 -2 -2.0 130 7.6 21 2.6 yds avg 217 21.7 146 18.2 42 14.0 34 17.0 22 11.0 44 22.0	3 3 3 3 3 3 3 3 3 0 0 0 6 0 0 0 0 10 0 1	i20 50+ blk 8 3 0 1 0 0 0 0 0
		Gabriel Boyce Matt Boyce	g rush 8 6 8 0	rcv pr 869 97 988 0	kr ir 146 0 42 0	total avg/g 1118 139.8 1030 128.8



Golden Gustie Football Gustavus Adolphus Overall Team Statistics (as of Nov 04, 2014) All games

Points Per Game FIRST DOWNS 214 Rushing 655 73 Passing 134 58 Penalty 155 13 RUSHING YARDAGE 1058 1220 1524 Yards gained rushing 162 Yards gained rushing 162 Rushing Attempts 266 345 Average Per Rush 4,0 3,7 Average Per Game 132,2 157,5 TDS Rushing 12 13 PASSING YARDAGE 2870 132,7 Comp-Att-Int 233-329-6 Average Per Sas Average Per Catch Average Per Catch 12,3 Average Per Game 358.8 165,9 TDS Passing 31 ROHAL OFFENSE 3928 Total Plays Total Plays Average Per Game 491,0 323,4 Average Per Game 491,0 323,4 RUCK RETURNS: #-Yards PUNT RETURNS: #-Yards INT RETURN AVERAGE PUNT RETURN AVERAGE PUNTS-Yards Average Per Game	Team Statistics	GAC	OPP
Points Per Game 39.8 20.5 FIRST DOWNS 214 144 Rushing 655 73 Passing 134 58 Penalty 15 13 RUSHING YARDAGE 1058 1200 Yards gained rushing 1220 1524 Yards lost rushing 162 264 Rushing Attempts 266 345 Average Per Rush 4.0 3.7 Average Per Game 132.2 157.5 TDS Rushing 12 13 PASSING YARDAGE 2870 1327 Comp-Att-Int 233-329-6 108-209-11 Average Per Catch 12.3 12.3 Average Per Catch 12.3 12.3 Average Per Game 358.8 165.9 TDS Passing 31 8 TOTAL OFFENSE 3928 2587 Total Plays 595 554 Average Per Game 491.0 323.4 KICK RETURNS: #-Yards 17-130 8-21 INT RETURNS: #-Yards 17-130 8-21 INT RETURNS: #-Yards 17-130 8-21 INT RETURN AVERAGE 7.6 2.6 FUMBLES-LOST 12-5 7-1 PENALTIES-Yards 48-498 46-396 FUMBLES-LOST 12-5 7-1 PENALTIES-Yards 39.2 35.2 Net game 39.2 35.2 Net game 36.1 32.2 Net game 39.2 35.2 Net game 39.1 32.2 Net game 39.2 35.2 Net game 39.2 35.2 Net game 39.1 32.2 Net game 39.2 35.2 Net game 39.1 32.2 Net game 39.2 35.2 Net game 39.1 32.2 Net game 39.1 32.2 Net game 39.2 35.2 Net game 39.1 39.2 Net game 39.2 35.2 Net game 39.2 39.2 Net game 3	SCORING	318	164
Rushing Passing RUSHING YARDAGE Passing Passin			20.5
Rushing 65 73 Passing 134 58 Penalty 15 13 RUSHING YARDAGE 1058 1260 Yards lost rushing 162 264 Rushing Attempts 266 345 Average Per Game 132.2 157.5 TDS Rushing 12 13 Average Per Game 132.2 157.5 TDS Rushing 12 13 PASSING YARDAGE 2870 1327 Comp-Att-Int 233-329-6 108-209-11 Average Per Game 358.8 165-209-11 Average Per Game 358.8 165-3 Average Per Game 358.8 165-3 TDS Passing 31 8 TOTAL OFFENSE 3928 258-7 Total Plays 6.6 4.7 Average Per Game 491.0 323-4 AVerage Per Play 6.6 4.7 Average Per Jame 491.0 32-1 KICK RETURNS: #-Yards 17-	FIRST DOWNS		144
Passing Penalty		65	73
Penalty			58
RUSHING YARDAGE Yards gained rushing Yards lost rushing 162 Rushing Attempts Average Per Rush Average Per Rush Average Per Game 132.2 157.5 TDs Rushing 12 13 PASSING YARDAGE 2870 Comp-Att-Int Average Per Game 333-329-6 108-209-11 Average Per Game 358.8 165.9 TDs Rushing 12 13 PASSING YARDAGE 2870 Comp-Att-Int Average Per Game 358.8 165.9 TDs Passing 31 31 38 Average Per Game 358.8 165.9 TDs Passing 31 10 TOTAL OFFENSE 3928 595 554 Average Per Play 6.6 6.7 Average Per Play 6.6 6.6 4.7 Average Per Game 491.0 323.4 KICK RETURNS: #-Yards 17-130 8-21 INT RETURNS: #-Yards 17-130 8-21 INT RETURNS: #-Yards 11-235 6-38 KICK RETURNS AVERAGE PUNT RETURN AVERAGE 11-235 6-38 KICK RETURN AVERAGE 7.6 2.6 INT RETURN AVERAGE 7.6 2.6 INT RETURN AVERAGE 11-25 7-1 PENALTILES-Yards 48-498 46-396 Average Per Game 62.2 49.5 PUNTS-Yards 48-498 46-396 Average Per Punt 39.2 35.2 Average Per Punt Average Per Punt Average Per Junt Average		15	13
Yards gained rushing 162 264 Yards lost rushing 162 264 Rushing Attempts 266 345 Average Per Rush 4.0 3.7 Average Per Game 132.2 157.5 TDs Rushing 12 13 PASSING YARDAGE 2870 132.7 Comp-Att-Int 233-329-6 108-209-11 Average Per Pass 8.7 6.3 Average Per Game 358.8 165.9 TDs Passing 31 8 TOTAL OFFENSE 3928 2587 Total Plays 595 554 Average Per Game 491.0 323.4 KICK RETURNS: #-Yards 19.0 323.4 KICK RETURNS: #-Yards 17-130 8-21 INT RETURNS: #-Yards 11-235 6-38 KICK RETURN AVERAGE 18.5 22.2 PUNT RETURN AVERAGE 12.4 6.3 FUMBLES-LOST 12-5 7-1 PENALTIES-Yards 48-498 46-396 <		1058	1260
Yards lost rushing 162 264 Rushing Attempts 266 345 Average Per Rush 4.0 3.7 Average Per Game 132.2 157.5 TDS Rushing 12 13 PASSING YARDAGE 2870 1327 Comp-Att-Int 233-329-6 108-209-11 Average Per Pass 8.7 6.3 Average Per Game 358.8 165.9 TDs Passing 31 8 TOTAL OFFENSE 3928 2587 Total Plays 595 554 Average Per Game 491.0 323.4 Average Per Game 491.0 323.4 Average Per Game 491.0 323.4 KICK RETURNS: #-Yards 17-130 8-21 TDT RETURNS: #-Yards 17-130 8-21 MIT RETURN AVERAGE 18.5 22.2 PUNT RETURN AVERAGE 18.5 22.2 PUNT RETURN AVERAGE 21.4 6.3 FUNTS-Yards 48-498 46-396 <tr< td=""><td>Yards gained rushing</td><td></td><td>1524</td></tr<>	Yards gained rushing		1524
Average Per Rush Average Per Game 132.2 157.5 TDS Rushing 12 137 PASSING YARDAGE 2870 1327 Comp-Att-Int Average Per Pass 8.7 Average Per Catch 12.3 12.3 Average Per Catch 12.3 Average Per Game 358.8 165.9 TDS Passing 31 TOTAL OFFENSE 3928 2587 Total Plays Average Per Hay 6.6 4.7 Average Per Game 491.0 323.4 KICK RETURNS: #-Yards 17-130 RICK RETURNS: #-Yards 11-235 RICK RETURNS: #-Yards 11-235 RICK RETURNS: #-Yards 11-235 RICK RETURN AVERAGE 18.5 22.2 RINT RETURN AVERAGE 18.5 E2.2 RUNT RETURN AVERAGE 18.5 E2.2 RUNT RETURN AVERAGE 21.4 6.3 FUMBLES-LOST 12-5 FORDATE PENALTIES-Yards Average Per Game 62.2 49.5 PUNTS-Yards Average Per Game 62.2 49.5 RUSHBLES-LOST 12-5 FORDATE Average Per Game 62.2 Average Per Junt Average Per Game 62.2 Average Per Junt Average 75.5 75.3306 75.1791 Average Per Kick 77.12 Average Per Kick 77.13 Average Per Game 78.5 Average Per Junt 79.5 Average Junt		162	264
Average Per Game TDS Rushing 12 133.2 PASSING YARDAGE Comp-Att-Int Average Per Pass Average Per Catch Average Per Game TDS Passing TOTAL OFFENSE Total Plays Average Per Jay Average Per Jay Average Per Jay Average Per Game TOTAL OFFENSE Total Plays Total Plays Average Per Game Average Per Jay Average Jay Butter Jay Average Jay Butter Jay B	Rushing Attempts	266	345
TDs Rushing PASSING YARDAGE PASSING YARDAGE 2870 1327 Comp-Att-Int 233-329-6 108-209-11 Average Per Pass 8.7 6.3 Average Per Catch 12.3 12.3 12.3 Average Per Game 358.8 165.9 TDs Passing 31 8 TOTAL OFFENSE 3928 2587 Average Per Play 6.6 4.7 Average Per Play 8.6 Average Per Game 491.0 323.4 KICK RETURNS: #-Yards PUNT RETURNS: #-Yards 17-130 8-21 INT RETURNS: #-Yards 11-235 6-38 KICK RETURN AVERAGE PUNT RETURN AVERAGE INT RETURN AVERAGE FUNT RETURN AVERAGE INT RETURN AVERAGE PENALTIES-Yards 48-498 46-396 Average Per Game 62.2 49.5 PUNTS-Yards Average Per Dunt 39.2 35.2 Net punt average 86-10 XICK PETURN AVERAGE PUNT RETURN AVERAGE 90-1759 EVALUATE STANDAY AVERAGE 91.4 6.3 FUMBLES-LOST FUNDAY FUNDAY FUNDAY AVERAGE 92.4 9.5 FUNDAY	Average Per Rush	4.0	3.7
PASSING YARDAGE Comp-Att-Int Average Per Pass	Average Per Game	132.2	157.5
Comp-Att-Int 233-329-6 108-209-11 Average Per Pass 8.7 6.3 Average Per Catch 12.3 12.3 Average Per Game 358.8 165.9 TDS Passing 31 8 TOTAL OFFENSE 3928 2587 Total Plays 595 554 Average Per Play 6.6 4.7 Average Per Game 491.0 323.4 KICK RETURNS: #-Yards 28-517 39-864 PUNT RETURNS: #-Yards 17-130 8-21 INT RETURNS: #-Yards 11-235 6-38 KICK RETURN AVERAGE 18.5 22.2 PUNT RETURN AVERAGE 18.5 22.2 INT RETURN AVERAGE 7.6 2.6 INT RETURN AVERAGE 21.4 6.3 FUMBLES-LOST 12-5 7-1 PENALTIES-Yards 48-498 46-396 Average Per Game 62.2 49.5 PUNTS-Yards 26-1020 50-1759 Average Per Mick 60.1 32.2	TDs Rushing	12	13
Average Per Catch 12.3 12.3 Average Per Catch 12.3 12.3 Average Per Game 358.8 165.9 TDs Passing 31 8 TOTAL OFFENSE 3928 2587 Total Plays 595 554 Average Per Play 6.6 4.7 Average Per Game 491.0 323.4 KICK RETURNS: #-Yards 28-517 39-864 RICK RETURNS: #-Yards 17-130 8-21 INT RETURNS: #-Yards 11-235 6-38 KICK RETURNS: #-Yards 11-235 6-38 KICK RETURN AVERAGE 18.5 22.2 PUNT RETURN AVERAGE 7.6 2.6 FUMBLES-LOST 12-5 7-1 PENALTIES-Yards 48-498 46-396 Average Per Game 62.2 49.5 PUNTS-Yards 26-1020 50-1759 Average Per Punt 39.2 35.2 Net punt average 36.1 32.2 KICKOFFS-Yards 55-3306 35-1791 Average Per Kick 60.1 51.2 Net kick average 55.5 31.0 TIME OF POSSESSION/Game 28:25 31.35 SRD-DOWN Conversions 55/111 47/126 3rd-Down Pct 50% 37% ATH-DOWN Conversions 55/111 47/126 SACKS BY-Yards 22-174 10-73 MISC YARDS 0 0 0 COUCHDOWNS SCORED 44 21 FIELD GOALS-ATTEMPTS 5-9 5-5 ON-SIDE KICKS 0-0 1-1 FIED-ZONE SCORES (34-40) 85% (20-24) 83% RED-ZONE SCORES (34-40) 85% (20-24) 83% RED-ZONE TOUCHDOWNS (29-40) 73% (16-24) 67%	PASSING YARDAGE	2870	1327
Average Per Catch Average Per Game 358.8 165.9 TDS Passing 31 8 TOTAL OFFENSE 3928 2587 Total Plays 595 554 Average Per Play 6.6 4.7 Average Per Game 491.0 323.4 KICK RETURNS: #-Yards LINT RETURN AVERAGE LINT LINT LINT RETURN AVERAGE LINT RETURN AVERAGE LINT LINT LINT RETURN AVERAGE LINT LINT LINT RETURN AVERAGE LINT LINT LINT LINT RETURN AVERAGE LINT LINT RETURN LINT RETURN AVERAGE LINT LINT RETURN LINT RETURN AVERAGE LINT LINT RETURN LINT	Comp-Att-Int	233-329-6	108-209-11
Average Per Game TDS Passing TOTAL OFFENSE TOTAL OFFENSE TOTAL Plays AVERAGE PER GAME KICK RETURNS: #-Yards TOTAL PlayS TOTA	Average Per Pass	8.7	6.3
TDS Passing 31 8 TOTAL OFFENSE 3928 2587 Total Plays 595 554 Average Per Play 6.6 4.7 Average Per Game 491.0 323.4 KICK RETURNS: #-Yards 28-517 39-864 PUNT RETURNS: #-Yards 17-130 8-21 INT RETURNS: #-Yards 11-235 6-38 KICK RETURN AVERAGE 18.5 22.2 PUNT RETURN AVERAGE 7.6 2.6 INT RETURN AVERAGE 21.4 6.3 FUMBLES-LOST 12-5 7-1 PENALTIES-Yards 48-498 46-396 Average Per Game 62.2 49.5 PUNTS-Yards 26-1020 50-1759 Average Per Punt 39.2 35.2 Net punt average 36.1 32.2 KICKOFFS-Yards 55-3306 35-1791 Average Per Kick 60.1 51.2 Net kick average 52.5 35.0 TIME OF POSSESSION/Game 28:25 31:35 <td>Average Per Catch</td> <td>12.3</td> <td>12.3</td>	Average Per Catch	12.3	12.3
TOTAL OFFENSE 3928 2587 Total Plays 595 554 Average Per Play 6.6 4.7 Average Per Game 491.0 323.4 KICK RETURNS: #-Yards 28-517 39-864 PUNT RETURNS: #-Yards 117-130 8-21 INT RETURNS: #-Yards 11-235 6-38 KICK RETURN AVERAGE 18.5 22.2 PUNT RETURN AVERAGE 7.6 2.6 INT RETURN AVERAGE 7.6 2.6 INT RETURN AVERAGE 21.4 6.3 FUMBLES-LOST 12-5 7-1 PENALTIES-Yards 48-498 46-396 Average Per Game 62.2 49.5 PUNTS-Yards 26-1020 50-1759 Average Per Punt 39.2 35.2 Net punt average 36.1 32.2 Net punt average 55-3306 35-1791 Average Per Kick 60.1 51.2 Net kick average 52.5 35.0 TIME OF POSSESSION/Game 28:25	Average Per Game	358.8	165.9
Total Plays Average Per Play Average Per Game Average Per Punt Average Per Punt Average Per Punt Average Per Punt Average Per Rick Average Per Kick Average Per Vick Average Per Kick Average Per Vick Average Per Vi	TDs Passing	31	8
Average Per Play Average Per Game 491.0 Average Per Game 491.0 323.4 KICK RETURNS: #-Yards PUNT RETURNS: #-Yards 17-130 8-21 INT RETURNS: #-Yards 11-235 6-38 KICK RETURN AVERAGE 18.5 22.2 PUNT RETURN AVERAGE 18.5 EVARTOR AVERAGE PUNT RETURN AVERAGE 18.5 EVARTOR AVERAGE 18.5 EVARTOR AVERAGE PUNT RETURN AVERAGE 18.5 EVARTOR AVERAGE PUNT RETURN AVERAGE 18.5 EVARTOR AVERAGE 18.5 EVARTOR AVERAGE EVAR	TOTAL OFFENSE	3928	2587
Average Per Game KICK RETURNS: #-Yards RICK RETURNS: #-Yards PUNT RETURNS: #-Yards INT RETURN AVERAGE INT RETURN AVERAGE PUNT RETURN AVERAGE INT RETURN	Total Plays	595	554
KICK RETURNS: #-Yards 28-517 39-864 PUNT RETURNS: #-Yards 17-130 8-21 INT RETURNS: #-Yards 11-235 6-38 KICK RETURN AVERAGE 18.5 22.2 PUNT RETURN AVERAGE 7.6 2.6 INT RETURN AVERAGE 21.4 6.3 FUMBLES-LOST 12-5 7-1 PENALTIES-Yards 48-498 46-396 Average Per Game 62.2 49.5 PUNTS-Yards 26-1020 50-1759 Average Per Punt 39.2 35.2 Net punt average 36.1 32.2 KICKOFFS-Yards 55-3306 35-1791 Average Per Kick 60.1 51.2 Net kick average 52.5 35.0 TIME OF POSSESSION/Game 28:25 31:35 3RD-DOWN Conversions 55/111 47/126 3rd-Down Pct 50% 37% 4TH-DOWN Conversions 9/14 12/20 4th-Down Pct 64% 60% SACKS BY-Yards 22-174 10-73 MISC YARDS 0 0	Average Per Play	6.6	4.7
PUNT RETURNS: #-Yards 17-130 8-21 INT RETURNS: #-Yards 11-235 6-38 KICK RETURN AVERAGE 18.5 22.2 PUNT RETURN AVERAGE 7.6 2.6 INT RETURN AVERAGE 7.6 2.6 INT RETURN AVERAGE 7.6 2.6 INT RETURN AVERAGE 7.6 2.6 FUMBLES-LOST 12-5 7-1 PENALTIES-Yards 48-498 46-396 Average Per Game 62.2 49.5 PUNTS-Yards 26-1020 50-1759 Average Per Punt 39.2 35.2 KICKOFFS-Yards 36.1 32.2 KICKOFFS-Yards 55-3306 35-1791 Average Per Kick 60.1 51.2 Net kick average 52.5 35.0 IME OF POSSESSION/Game 28:25 31:35 3RD-DOWN Conversions 55/111 47/126 3rd-Down Pct 50% 37% ATH-DOWN Conversions 9/14 12/20 4th-Down Pct 64% 60% SACKS BY-Yards 22-174 10-73 MISC YARDS 0 0 TOUCHDOWNS SCORED 44 21 FIELD GOALS-ATTEMPTS 5-9 5-5 ON-SIDE KICKS 0-0 1-1 RED-ZONE SCORES (34-40) 85% (20-24) 83% RED-ZONE TOUCHDOWNS (29-40) 73% (16-24) 67%	Average Per Game	491.0	323.4
INT RETURNS: #-Yards KICK RETURN AVERAGE PUNT RETURN AVERAGE PUNT RETURN AVERAGE INT RETURN AVERAGE I	KICK RETURNS: #-Yards	28-517	
KICK RETURN AVERAGE 18.5 22.2 PUNT RETURN AVERAGE 7.6 2.6 INT RETURN AVERAGE 21.4 6.3 FUMBLES-LOST 12-5 7-1 PENALTIES-Yards 48-498 46-396 Average Per Game 62.2 49.5 PUNTS-Yards 26-1020 50-1759 Average Per Punt 39.2 35.2 Net punt average 36.1 32.2 KICKOFFS-Yards 55-3306 35-1791 Average Per Kick 60.1 51.2 Net kick average 52.5 35.0 TIME OF POSSESSION/Game 28:25 31:35 3RD-DOWN Conversions 55/111 47/126 3rd-Down Pct 50% 37% 4TH-DOWN Conversions 9/14 12/20 4th-Down Pct 64% 60% SACKS BY-Yards 22-174 10-73 MISC YARDS 0 0 TOUCHDOWNS SCORED 44 21 FIELD GOALS-ATTEMPTS 5-9 5-5 ON-SIDE KICKS 0-0 1-1 RED-ZONE SCO	PUNT RETURNS: #-Yards	17-130	8-21
PUNT RETURN AVERAGE INT RETURN AVERAGE INT RETURN AVERAGE FUMBLES-LOST PENALTIES-Yards Average Per Game Average Per Game PUNTS-Yards Average Per Punt Net punt average RICKOFFS-Yards Average Per Kick Net kick average INTER BY STONE SSION/Game INTER BY STONE SACKS BY-Yards FUNTS-Yards TOUCHDOWNS SCORED RED-ZONE SCORES FUNTS-Yards 12-5 7-1 12-5 7-1 12-5 7-1 12-5 7-1 12-5 7-1 12-5 7-1 12-5 7-1 12-5 7-1 12-5 7-1 12-5 7-1 12-5 7-1 12-5 7-1 12-5 7-1 12-5 7-1 12-5 7-1 12-5 7-1 12-5 7-1 12-5 7-1 12-5 7-1 12-5 7-1 12-5 7-1 12-5 7-1 12-5 7-1 12-5 7-1 12-5 7-1 12-5 7-1 12-5 7-1 12-5 7-1 12-5 7-1 12-5 7-1 12-5 7-1 12-5 7-1 12-5 7-1 12-5 7-1 12-5 7-1 12-5 7-1 12-5 7-1 12-5 7-1 12-5 7-1 12-5 7-1 12-5 7-1 12-5 7-1 12-5 7-1 12-5 7-1 12-5 7-1 12-5 7-1 12-5 7-1 12-5 7-1 12-5 7-1 12-5 7-1 12-5 7-1 12-5 7-1 12-5 7-1 12-5 7-1 12-5 7-1 12-5 7-1 12-5 7-1 12-5 7-1 12-5 7-1 12-5 7-1 12-5 7-1 12-5 7-1 12-5 7-1 12-5 7-1 12-5 7-1 12-5 7-1 12-5 7-1 12-5 7-1 12-5 7-1 12-5 7-1 12-5 7-1 12-5 7-1 12-5 7-1 12-5 7-1 12-5 7-1 12-5 7-1 12-5 7-1 12-5 7-1 12-5 7-1 12-5 7-1 12-5 7-1 12-5 7-1 12-5 7-1 12-5 7-1 12-5 7-1 12-5 7-1 12-5 7-1 12-5 7-1 12-5 7-1 12-5 7-1 12-5 7-1 12-5 7-1 12-5 7-1 12-5 7-1 12-5 7-1 12-5 7-1 12-5 7-1 12-5 7-1 12-5 7-1 12-5 7-1 12-5 7-1 12-5 7-1 12-5 7-1 12-5 7-1 12-5 7-1 12-5 7-1 12-5 7-1 12-5 7-1 12-5 7-1 12-5 7-1 12-5 7-1 12-5 7-1 12-5 7-1 12-5 7-1 12-5 7-1 12-5 7-1 12-5 7-1 12-5 7-1 12-5 7-1 12-5 7-1 12-5 7-1 12-5 7-1 12-5 7-1 12-5 7-1 12-5 7-1 12-5 7-1 12-5 7-1 12-5 7-1 12-5 7-1 12-5 7-1 12-5 7-1 12-5 7-1 12-5 7-1 12-5 7-1 12-5 7-1 12-5 7-1 12-5 7-1 12-5 7-1 12-5 7-1 12-5 7-1 12-5 7-1 12-12-12 12-12 12-12 12-12 12-12 12-12 12-12 12-12 12-12 12-12 12-12 12-12 12-12 12-12 12-12 12-12 12-12 12-12 12-12 12-12 12-12 12-12 12-12 12-12 12-12 12-12 12-12 12-12 12-12 12-12 12-12 12-12 12-12 12-12 12-12 12-12 12-12 12-12 12-12 12-12 12-12 12-12 12-12 12-12 12-12 12-12 12-12 12-12 12-12 12-12 12-12 12-12 12-12 12-12 12-12 12-12 12-12 12-12 12-12 12-12 12-12 12-12 12-12 12-12 12-12 12-12 12-12 12-12 12-12 12-12 12-12 12-12 12-12 1			6-38
INT RETURN AVERAGE FUMBLES-LOST FUMBLES-LOST PENALTIES-Yards Average Per Game Average Per Game Average Per Punt Net punt average RICKOFFS-Yards Average Per Kick Net kick average TIME OF POSSESSION/Game Srd-Down Pct Srd-Down Pct Ath-Down Pct SACKS BY-Yards TOUCHDOWNS SCORED TILED GOALS-ATTEMPTS ON-SIDE KICKS RV-SACKS BY-SORES RED-ZONE TOUCHDOWNS 12.4 12.5 7.1 12.5 7.1 12.5 7.1 12.5 7.1 12.5 7.1 12.5 7.1 12.5 7.1 12.5 7.1 12.5 7.1 12.5 7.1 12.5 7.1 12.5 7.1 12.5 7.1 12.5 7.1 12.5 7.1 12.5 7.1 12.5 7.1 12.5 7.1 12.5 7.1 12.5 7.1 12.5 7.1 12.5 7.1 12.5 7.1 12.5 7.1 12.5 7.1 12.5 7.1 12.5 7.1 12.5 7.1 12.5 7.1 12.5 7.1 12.5 7.1 12.5 7.1 12.5 7.1 12.5 7.1 12.5 7.1 12.5 7.1 12.5 7.1 12.5 7.1 12.5 7.1 12.5 7.1 12.5 7.1 12.5 7.1 12.5 7.1 12.5 7.1 12.5 7.1 12.5 7.1 12.5 7.1 12.5 7.1 12.5 7.1 12.5 7.1 12.5 7.1 12.5 7.1 12.5 7.1 12.5 7.1 12.5 7.1 12.5 7.1 12.5 7.1 12.5 7.1 12.5 7.1 12.5 7.1 12.5 7.1 12.5 7.1 12.5 7.1 12.5 7.1 12.5 7.1 12.5 7.1 12.5 7.1 12.5 7.1 12.5 7.1 12.5 7.1 12.5 7.1 12.5 7.1 12.5 7.1 12.5 7.1 12.5 7.1 12.5 7.1 12.5 7.1 12.5 7.1 12.5 7.1 12.5 7.1 12.5 7.1 12.5 7.1 12.5 7.1 12.5 7.1 12.5 7.1 12.5 7.1 12.5 7.1 12.5 7.1 12.5 7.1 12.5 7.1 12.5 7.1 12.5 7.1 12.5 7.1 12.5 7.1 12.5 7.1 12.5 7.1 12.5 7.1 12.5 7.1 12.5 7.1 12.5 7.1 12.5 7.1 12.5 7.1 12.5 7.1 12.5 7.1 12.5 7.1 12.5 7.1 12.5 7.1 12.5 7.1 12.5 7.1 12.5 7.1 12.5 7.1 12.5 7.1 12.5 7.1 12.5 7.1 12.5 12.5 12.5 12.5 12.5 12.1 12.1 12			22.2
FUMBLES-LOST 12-5 7-1 PENALTIES-Yards 48-498 46-396 Average Per Game 62.2 49.5 PUNTS-Yards 26-1020 50-1759 Average Per Punt 39.2 35.2 Net punt average 36.1 32.2 KICKOFFS-Yards 55-3306 35-1791 Average Per Kick 60.1 51.2 Net kick average 52.5 35.0 TIME OF POSSESSION/Game 28:25 31:35 3RD-DOWN Conversions 55/111 47/126 3rd-Down Pct 50% 37% 4TH-DOWN Conversions 9/14 12/20 4th-Down Pct 64% 60% SACKS BY-Yards 22-174 10-73 MISC YARDS 0 0 TOUCHDOWNS SCORED 44 21 FIELD GOALS-ATTEMPTS 5-9 5-5 ON-SIDE KICKS 0-0 1-1 RED-ZONE SCORES (34-40) 85% (20-24) 83% RED-ZONE TOUCHDOWNS (29-40) 73% (16-24) 67%			2.6
PENALTIES-Yards 48-498 46-396 Average Per Game 62.2 49.5 PUNTS-Yards 26-1020 50-1759 Average Per Punt 39.2 35.2 Net punt average 36.1 32.2 KICKOFFS-Yards 55-3306 35-1791 Average Per Kick 60.1 51.2 Net kick average 52.5 35.0 TIME OF POSSESSION/Game 28:25 31:35 3RD-DOWN Conversions 55/111 47/126 3rd-Down Pct 50% 37% 4TH-DOWN Conversions 9/14 12/20 4th-Down Pct 64% 60% SACKS BY-Yards 22-174 10-73 MISC YARDS 0 0 TOUCHDOWNS SCORED 44 21 FIELD GOALS-ATTEMPTS 5-9 5-5 ON-SIDE KICKS 0-0 1-1 RED-ZONE SCORES (34-40) 85% (20-24) 83% RED-ZONE TOUCHDOWNS (29-40) 73% (16-24) 67%			6.3
Average Per Game 62.2 49.5 PUNTS-Yards 26-1020 50-1759 Average Per Punt 39.2 35.2 Net punt average 36.1 32.2 KICKOFFS-Yards 55-3306 35-1791 Average Per Kick 60.1 51.2 Net kick average 52.5 35.0 TIME OF POSSESSION/Game 28:25 31:35 3RD-DOWN Conversions 55/111 47/126 3rd-Down Pct 50% 37% 4TH-DOWN Conversions 9/14 12/20 4th-Down Pct 64% 60% SACKS BY-Yards 22-174 10-73 MISC YARDS 0 0 TOUCHDOWNS SCORED 44 21 FIELD GOALS-ATTEMPTS 5-9 5-5 ON-SIDE KICKS 0-0 1-1 RED-ZONE SCORES (34-40) 85% (20-24) 83% RED-ZONE TOUCHDOWNS (29-40) 73% (16-24) 67%			7-1
PUNTS-Yards 26-1020 50-1759 Average Per Punt 39.2 35.2 Net punt average 36.1 32.2 KICKOFFS-Yards 55-3306 35-1791 Average Per Kick 60.1 51.2 Net kick average 52.5 35.0 TIME OF POSSESSION/Game 28:25 31:35 3RD-DOWN Conversions 55/111 47/126 3rd-Down Pct 50% 37% 4TH-DOWN Conversions 9/14 12/20 4th-Down Pct 64% 60% SACKS BY-Yards 22-174 10-73 MISC YARDS 0 0 TOUCHDOWNS SCORED 44 21 FIELD GOALS-ATTEMPTS 5-9 5-5 ON-SIDE KICKS 0-0 1-1 RED-ZONE SCORES (34-40) 85% (20-24) 83% RED-ZONE TOUCHDOWNS (29-40) 73% (16-24) 67%			
Average Per Punt 39.2 35.2 Net punt average 36.1 32.2 KICKOFFS-Yards 55-3306 35-1791 Average Per Kick 60.1 51.2 Net kick average 52.5 35.0 TIME OF POSSESSION/Game 28:25 31:35 3RD-DOWN Conversions 55/111 47/126 3rd-Down Pct 50% 37% 4TH-DOWN Conversions 9/14 12/20 4th-Down Pct 64% 60% SACKS BY-Yards 22-174 10-73 MISC YARDS 0 0 TOUCHDOWNS SCORED 44 21 FIELD GOALS-ATTEMPTS 5-9 5-5 ON-SIDE KICKS 0-0 1-1 RED-ZONE SCORES (34-40) 85% (20-24) 83% RED-ZONE TOUCHDOWNS (29-40) 73% (16-24) 67%			
Net punt average 36.1 32.2 KICKOFFS-Yards 55-3306 35-1791 Average Per Kick 60.1 51.2 Net kick average 52.5 35.0 TIME OF POSSESSION/Game 28:25 31:35 3RD-DOWN Conversions 55/111 47/126 3rd-Down Pct 50% 37% 4TH-DOWN Conversions 9/14 12/20 4th-Down Pct 64% 60% SACKS BY-Yards 22-174 10-73 MISC YARDS 0 0 TOUCHDOWNS SCORED 44 21 FIELD GOALS-ATTEMPTS 5-9 5-5 ON-SIDE KICKS 0-0 1-1 RED-ZONE SCORES (34-40) 85% (20-24) 83% RED-ZONE TOUCHDOWNS (29-40) 73% (16-24) 67%			
KICKÖFFS-Yards 55-3306 35-1791 Average Per Kick 60.1 51.2 Net kick average 52.5 35.0 TIME OF POSSESSION/Game 28:25 31:35 3RD-DOWN Conversions 55/111 47/126 3rd-Down Pct 50% 37% 4TH-DOWN Conversions 9/14 12/20 4th-Down Pct 64% 60% SACKS BY-Yards 22-174 10-73 MISC YARDS 0 0 TOUCHDOWNS SCORED 44 21 FIELD GOALS-ATTEMPTS 5-9 5-5 ON-SIDE KICKS 0-0 1-1 RED-ZONE SCORES (34-40) 85% (20-24) 83% RED-ZONE TOUCHDOWNS (29-40) 73% (16-24) 67%			
Average Per Kick Net kick average TIME OF POSSESSION/Game 3RD-DOWN Conversions 3rd-Down Pct 3rd-Down Pct 4TH-DOWN Conversions 4TH-DOWN Conversions 9/14 12/20 4th-Down Pct 64% 60% SACKS BY-Yards 10-73 MISC YARDS 0 0 TOUCHDOWNS SCORED FIELD GOALS-ATTEMPTS 0-5-5 ON-SIDE KICKS RED-ZONE SCORES (34-40) 85% (29-40) 73% (16-24) 67%			
Net kick average 52.5 35.0 TIME OF POSSESSION/Game 28:25 31:35 3RD-DOWN Conversions 55/111 47/126 3rd-Down Pct 50% 37% 4TH-DOWN Conversions 9/14 12/20 4th-Down Pct 64% 60% SACKS BY-Yards 22-174 10-73 MISC YARDS 0 0 TOUCHDOWNS SCORED 44 21 FIELD GOALS-ATTEMPTS 5-9 5-5 ON-SIDE KICKS 0-0 1-1 RED-ZONE SCORES (34-40) 85% (20-24) 83% RED-ZONE TOUCHDOWNS (29-40) 73% (16-24) 67%			
TIME OF POSSESSION/Game 28:25 31:35 3RD-DOWN Conversions 55/111 47/126 3rd-Down Pct 50% 37% 4TH-DOWN Conversions 9/14 12/20 4th-Down Pct 64% 60% SACKS BY-Yards 22-174 10-73 MISC YARDS 0 0 TOUCHDOWNS SCORED 44 21 FIELD GOALS-ATTEMPTS 5-9 5-5 ON-SIDE KICKS 0-0 1-1 RED-ZONE SCORES (34-40) 85% (20-24) 83% RED-ZONE TOUCHDOWNS (29-40) 73% (16-24) 67%			
3RD-DOWN Conversions 55/111 47/126 3rd-Down Pct 50% 37% 4TH-DOWN Conversions 9/14 12/20 4th-Down Pct 64% 60% SACKS BY-Yards 22-174 10-73 MISC YARDS 0 0 TOUCHDOWNS SCORED 44 21 FIELD GOALS-ATTEMPTS 5-9 5-5 ON-SIDE KICKS 0-0 1-1 RED-ZONE SCORES (34-40) 85% (20-24) 83% RED-ZONE TOUCHDOWNS (29-40) 73% (16-24) 67%			
3rd-Down Pct 50% 37% 4TH-DOWN Conversions 9/14 12/20 4th-Down Pct 64% 60% SACKS BY-Yards 22-174 10-73 MISC YARDS 0 0 TOUCHDOWNS SCORED 44 21 FIELD GOALS-ATTEMPTS 5-9 5-5 ON-SIDE KICKS 0-0 1-1 RED-ZONE SCORES (34-40) 85% (20-24) 83% RED-ZONE TOUCHDOWNS (29-40) 73% (16-24) 67%			
4TH-DOWN Conversions 9/14 12/20 4th-Down Pct 64% 60% SACKS BY-Yards 22-174 10-73 MISC YARDS 0 0 TOUCHDOWNS SCORED 44 21 FIELD GOALS-ATTEMPTS 5-9 5-5 ON-SIDE KICKS 0-0 1-1 RED-ZONE SCORES (34-40) 85% (20-24) 83% RED-ZONE TOUCHDOWNS (29-40) 73% (16-24) 67%			
4th-Down Pct 64% 60% SACKS BY-Yards 22-174 10-73 MISC YARDS 0 0 TOUCHDOWNS SCORED 44 21 FIELD GOALS-ATTEMPTS 5-9 5-5 ON-SIDE KICKS 0-0 1-1 RED-ZONE SCORES (34-40) 85% (20-24) 83% RED-ZONE TOUCHDOWNS (29-40) 73% (16-24) 67%			
SACKS BY-Yards 22-174 10-73 MISC YARDS 0 0 TOUCHDOWNS SCORED 44 21 FIELD GOALS-ATTEMPTS 5-9 5-5 ON-SIDE KICKS 0-0 1-1 RED-ZONE SCORES (34-40) 85% (20-24) 83% RED-ZONE TOUCHDOWNS (29-40) 73% (16-24) 67%			
MISC YARDS 0 0 TOUCHDOWNS SCORED 44 21 FIELD GOALS-ATTEMPTS 5-9 5-5 ON-SIDE KICKS 0-0 1-1 RED-ZONE SCORES (34-40) 85% (20-24) 83% RED-ZONE TOUCHDOWNS (29-40) 73% (16-24) 67%			
TOUCHDOWNS SCORED 44 21 FIELD GOALS-ATTEMPTS 5-9 5-5 ON-SIDE KICKS 0-0 1-1 RED-ZONE SCORES (34-40) 85% (20-24) 83% RED-ZONE TOUCHDOWNS (29-40) 73% (16-24) 67%			
FIELD GOALS-ATTEMPTS 5-9 5-5 ON-SIDE KICKS 0-0 1-1 RED-ZONE SCORES (34-40) 85% (20-24) 83% RED-ZONE TOUCHDOWNS (29-40) 73% (16-24) 67%			
ON-SIDE KICKS 0-0 1-1 RED-ZONE SCORES (34-40) 85% (20-24) 83% RED-ZONE TOUCHDOWNS (29-40) 73% (16-24) 67%			
RED-ZONE SCORES (34-40) 85% (20-24) 83% RED-ZONE TOUCHDOWNS (29-40) 73% (16-24) 67%			
RED-ZONE TOUCHDOWNS (29-40) 73% (16-24) 67%			
DAT ATTEMPTO (37 44) 040/ (43 44) 040/		(29-40) /3%	
			(13-16) 81%
			3619
		5/2899	3/1206
Neutral Site Games 0/0	iveutral Site Games		0/0

 Score by Quarters
 1st 2nd
 3rd
 4th
 0T
 Total

 Gustavus Adolphus
 79 107
 67
 65
 0
 318

 Opponents
 27
 45
 36
 56
 0
 164



Golden Gustie Football Gustavus Adolphus Overall Individual Statistics (as of Nov 04, 2014) All games

Rushing	gp	att	gain	loss	net	avg	td	lg	avg	
Luke Martinez	5	74	363	9	354	4.8	3	21	70	
Leeland Lauti	6	54	265	17	248	4.6	3	15	41	
DaiVon Poole	6	61	232	14	218	3.6	2	36	36	.3
Mitch Hendricks	8	47	255	90	165	3.5	2	61	20	.6
Sam Lundberg	4	5	31	5	26	5.2	1	27	6	5.5
David Cliett	3	10	25	1	24	2.4	1	5	8	3.0
Aaron Peterson	3	4	22	0	22	5.5	0	8	7	.3
Drew Fredericksen	6	2	21	0	21	10.5	0	18	3	.5
Gabriel Boyce	8	3	6	0	6	2.0	0	2	0	.8
TEAM	6	6	0	26	-26	-4.3	0	0	-4	.3
Total	8	266	1220	162	1058	4.0	12	61	132	.2
Opponents	8	345	1524	264	1260	3.7	13	42	157	.5
Passing	gp			p-att-in	t p	ct	yds	td	lg	avg/g
Mitch Hendricks	8	173.3		5-318-6	70	.8 2	809	31	61	351.1
Sam Lundberg	4	119.3	31 8	-11-0	72	.7	61	0	14	15.2
Total	8	171.5	4 233	3-329-6	70.	.8 2	870	31	61	358.8
Opponents	8	107.1	1 108	-209-11	1 51.	.7 1	327	8	74	165.9
Receiving	gp	no.	yds	avg	td	lg	avg			
Gabriel Boyce	8	72	869	12.1	8	49	108			
Matt Boyce	8	67	988	14.7	15	61	123			
George Buchner	8	26	347	13.3	0	44	43			
Harrison Feldcamp	8	17	167	9.8	2	21	20			
Luke Martinez	5	16	128	8.0	0	29	25			
DaiVon Poole	6	11	143	13.0	2	49	23			
Jake Douglas	8	6	39	6.5	1	15	4			
Drew Fredericksen	6	4	80	20.0	1	35	13	.3		
Hunter Johnson	6	4	37	9.2	1	14	6	.2		
Jordan Sorensen	8	4	37	9.2	1	15	4	.6		
Leeland Lauti	6	4	23	5.8	0	12	3	.8		
Spencer Chinelly	4	1	8	8.0	0	8	2	.0		
Andrew Lonneman	8	1	4	4.0	0	4	0.	<u>.5</u>		
Total	8	233	2870	12.3	31	61	358	.8		
Opponents	8	108	1327	12.3	8	74	165	.9		

Punt Returns	no.	у	ds	avg	td	lg
Gabriel Boyce	8		97	12.1	0	52
George Buchner	3		-5	-1.7	0	1
Michael Hintze	3		27	9.0	0	16
Jordan Sorensen	2		13	6.5	0	19
TEAM	1		-2	-2.0	0	0
Total	17	1	30	7.6	0	52
Opponents	8		21	2.6	0	11
Interceptions	no.	у	ds	avg	td	lg
Jake Forcier	3		14	4.7	0	9
Michael Hintze	3		40	13.3	0	20
Xavier Fust	2		82	41.0	0	78
Zach Burrington	1		33	33.0	0	33
Anthony Boyce	_1		12	12.0	0	12
Nick Frandsen	1		54	54.0	0	54
Total	11	2	35	21.4	0	78
Opponents	6		38	6.3	0	17
Kick Returns	no.	у	ds	avg	td	lg
Zach Burrington	10		17	21.7	0	57
Gabriel Boyce	8	1	46	18.2	0	32
Matt Boyce	3		42	14.0	0	19
Drew Fredericksen	2		34	17.0	0	17
Nick Frandsen	2		44	22.0	0	23
Hunter Johnson	2		22	11.0	0	15
<mark>Jake D</mark> ouglas	1		12	12.0	0	12
Total	28	5	17	18.5	0	57
Opponents	39	8	64	22.2	0	51
Fumble Returns	 no.	у	ds	avg	td	<u>lg</u>
Michael Hintze	0		0	0.0	1	0
Total	0		0	0.0	1	0
Opponents	2		20	10.0	0	13



Golden Gustie Football Gustavus Adolphus Overall Defensive Statistics (as of Nov 04, 2014) All games

			Ta	ackles		Sacks	Pass o	lefense	Fumbles	;	blkd	
# Defensive Leaders	gp	ua	а	tot	tfl/yds	no-yds	int-yds	brup qbh	rcv-yds	ff	kick	saf
11 Zack Martinez	8	35	30	65	10-17	1.0-7		1 1				
56 Tyler Jakes	8	29	16	45	4-21	3.0-18		2 .				
27 Xavier Fust	8	28	15	43	2-1		2-82	5 .		1		
25 Anthony Boyce	8	14	21	35	8-17	1.5-12	1-12	3 .				
7 Kyle Krzmarzick	7	21	13	34	4-10			2 .		2		
37 Jake Forcier	6	18	12	30			3-14	6 .				
38 Zach Burrington	8	22	8	30			1-33					
12 Nick Frandsen	8	21	8	29	2-5		1-54	8 .		1		1
71 Zach Severson	8	15	11	26	4-9	1.0-6		. U.				
21 Andrew Lonneman	8	11	13	24	3-7	1.0-5						
93 Mitch Snare	8	11	11	22	3-11	1.5-10						
5 Michael Hintze	8	16	5	21	2-4		3-40	2 .				
24 Matt Keller	4	8	13	21	3-4	0.5-2		1 .				
69 Travis Pepper	8	9	12	21	4-16	1.5-13						
90 Iker Ortiz Hidalgo	7	10	7	17	5-35	2.0-29			1-0			
95 Adam Neubarth	7	6	7	13	4-13	1.5-11						
30 Mason Kaliszewski	8	6	7	13	1-1							
40 Zach Tvedten	7	6	3	9	5-17	2.5-14						
50 Barret Panning	6	6	3	9	4-35	3.0-34				1		
15 Anders Raarup	6	6	3	9	1-1							
23 Philip Sun	7	6	2	8								
20 Tanner Jensen	8	4	3	7								
46 Levi Gibbs	7	4	2	6								
82 Casey Decker	4	2	4	6								
TM TEAM	6	6		6	2-2							
26 Cameron Cropsey	3	4	2	6	4-16	2.0-13						
41 Andrew Allen	5	1	2	3	1-2	_						
31 Jacob Gonzalez	4	3		3	1-2							
77 B. Anderson	5	2	1	3								
14 Drew Fredericksen		2	1	3								
68 Chris Nelson	2	1	1	2	1-1							
3 Mitch Hendricks	8	2		2								
63 Isaac Kotila	5	2		2	1-2							
6 Luke Martinez	5	2		2						1		
62 Marcus Kelly	7	1		1								
57 T. Schissler-Sjober			1	1								
16 Tanner Mireault	5		1	1								
48 Logan Cooper	1	1		1								
91 Trent Blom	2	1		1								
58 Kevin Krohn	2		1	1								
35 Zach Rehnelt	1		1	1								
45 Jake Douglas	8		1	1	i i	•						
2 George Buchner	8		1	1	i	•						
4 Gabriel Boyce	8	1	_	1		•						
Total	8	343	242	585	79-249	22-174	11-235	30 1	1-0	6		1
Opponents	8		204	585	46-151	10-73		37 2		10	2	_
Орропсис	ام	301	201	555	10 151	10 / 5	0 00	5, 2	J 20	-0	_	•



Golden Gustie Football Gustavus Adolphus Team Game-by-Game Comparison (as of Nov 04, 2014) All games

		1	First	Downs		Rushing	Passing		Total Offense	Return	Turn-
Opponent	Score	Total	Rush	Pass	Pen	Number-Yards	Comp-Att-Int	Yards	Plays-Yards	Yards	Overs
CROWN COLLEGE	44 - 17	25 / 17	6 / 13	18 / 3	1 / 1	26-105 / 47-189	25-30-0 / 11-25-1	291 / 71	56-396 / 72-260	171 / 95	2 / 1
Lake Forest College	42 - 9	29 / 10	6 / 2	23 / 8	0 / 0	32-108 / 29-34	36-45-0 / 15-29-2	385 / 179	77-493 / 58-213	132 / 157	0 / 2
HAMLINE UNIVERSITY	48 - 19	33 / 21	10 / 6	21 / 10	2 / 5	36-152 / 41-116	32-45-0 / 20-36-1	451 / 222	81-603 / 77-338	116 / 202	0 / 1
Augsburg College	55 - 31	26 / 29	7 / 11	18 / 17	1 / 1	26-93 / 42-200	33-39-1 / 27-42-3	504 / 346	65-597 / 84-546	76 / 84	1 / 3
CARLETON COLLEGE	50 - 0	26 / 7	8 / 3	16 / 1	2/3	39-204 / 39-30	25-31-0 / 4-8-0	397 / 28	70-601 / 47-58	60 / 82	2 / 1
St. Olaf College	37 - 29	26 / 22	11 / 8	11 / 13	4 / 1	41-171 / 41-144	26-37-1 / 20-41-2	282 / 296	78-453 / 82-440	148 / 160	1 / 2
SAINT JOHN'S UNIV.	19 - 29	27 / 21	9 / 16	15 / 3	3 / 2	27-110 / 58-300	31-54-3 / 3-9-0	356 / 56	81-466 / 67-356	83 / 116	4 / 0
BETHEL UNIVERSITY	23 - 30	22 / 17	8 / 14	12 / 3	2 / 0	39-115 / 48-247	25-48-1 / 8-19-2	204 / 129	87-319 / 67-376	96 / 47	1 / 2
Totals	318 - 16/	21/ / 1//	65 / 73	13/ / 58	15 / 13	266-1058 / 3/5-1260	233-320-6 / 108-200-11	2870 / 1327	505_3028 / 55/_2587	882 / 9/3	11 / 12

	3rd Down	4th Down	Time of	ТОР	Avg	Avg	Avg	Punting	Penalties	
Opponent	Conversions	Conversions	Possession	Margin	Yds/Rush	Yds/Pass	Yds/Play	Number-Avg	Number-Yards	Sacks
CROWN COLLEGE	5-8 / 7-18	0-0 / 1-2	21:34 / 38:26	-16:52	4.0 / 4.0	9.7 / 2.8	7.1 / 3.6	2-48.5 / 7-33.9	7-117 / 3-15	1 / 1
Lake Forest College	7-12 / 7-16	0-1 / 0-0	31:23 / 28:37	2:46	3.4 / 1.2	8.6 / 6.2	6.4 / 3.7	4-39.8 / 8-41.1	6-53 / 5-38	2 / 2
HAMLINE UNIVERSITY	7-14 / 4-18	1-1 / 3-6	29:59 / 30:01	-0:02	4.2 / 2.8	10.0 / 6.2	7.4 / 4.4	5-36.0 / 6-32.5	10-136 / 5-49	2 / 2
Augsburg College	4-9 / 9-16	1-1 / 1-2	26:49 / 33:11	-6:22	3.6 / 4.8	12.9 / 8.2	9.2 / 6.5	3-44.7 / 4-23.2	7-51 / 6-42	4 / 1
CARLETON COLLEGE	8-13 / 2-11	0-1 / 0-0	31:44 / 28:16	3:28	5.2 / 0.8	12.8 / 3.5	8.6 / 1.2	2-38.0 / 9-36.9	6-46 / 7-60	6 / 0
St. Olaf College	6-15 / 11-20	3-4 / 1-3	28:46 / 31:14	-2:28	4.2 / 3.5	7.6 / 7.2	5.8 / 5.4	2-33.0 / 6-30.2	6-56 / 6-54	3 / 1
SAINT JOHN'S UNIV.	10-18 / 3-14	2-2 / 4-4	27:24 / 32:36	- 5 :12	4.1 / 5.2	6.6 / 6.2	5.8 / 5.3	1-37.0 / 4-38.0	4-25 / 7-62	3 / 2
BETHEL UNIVERSITY	8-22 / 4-13	2-4 / 2-3	29:40 / 30:20	-0:40	2.9 / 5.1	4.2 / 6.8	3.7 / 5.6	7-38.7 / 6-40.0	2-14 / 7-76	1 / 1
Totals	55-111 / 47-126	9-14 / 12-20	227:19 / 252:41	-25:22	4.0 / 3.7	8.7 / 6.3	6.6 / 4.7	26-39.2 / 50-35.2	48-498 / 46-396	22 / 10

Note: Game totals are displayed in the format TEAM/OPPONENT for each category





CAME 1 - SEPT. 6

17 CROWN **GUSTAVUS** 44

St. Peter, Minn. (2,417) **Hollingsworth Field** 72°, Sunny

St. Peter. Minn. - The Gustavus Adolphus football team ran away with a 44-17 victory over Crown College in its 2014 season-opener on Saturday afternoon at Hollingsworth Field. The Gusties jumped out to a 30-7 halftime lead and never looked back as their aerial attack proved to be too much for the Crown secondary. Quarterback Mitch Hendricks (Jr., Laporte, Minn.) was efficient throughout the afternoon, going 23-for-28 for 260 yards with five touchdowns. His top target was Matt Boyce (Jr., Excelsior, Minn.) who made nine catches for 146 yards and three touchdowns.

"The offense as a whole was clicking today," said Hendricks. "The offensive line did a great job of keeping their defenders off me, the running backs ran the ball well after a bit of a slow start, and the receivers made plays. Matt made some big catches and Gabe and George were making guys miss all over the field. It's a receiving corps that is young but explosive and that's what we want to take advantage of. We executed what we needed to today and that was enough to put points on the board and pick up a win."

After forcing Crown to punt on the opening possession of the game, Gustavus went to work on it's first offensive drive of the season. Hendricks completed all five of his passes on a drive that totaled 60 yards on nine plays in 2:51. The series was capped off by a 12-yard touchdown pass from Hendricks to Harrison Feldkamp (Jr., Sibley, Iowa.) that put Gustavus on top 6-0. Mitch Hendricks threw for five touchdowns and 260 yards in efficient fashion.

Following another defensive stop, Hendricks continued to stay hot in the passing game. On third down and six from the Crown 28-yard-line, Hendricks connected with Matt Boyce for a 28-yard catchand-run touchdown that put Gustavus on top 13-0 following the extra point with 4:44 remaining in the first quarter.

Crown got back into the game and generated some momentum at the end of the first quarter when DaiVon Poole (Fr., San Angelo, Texas) coughed up a fumble that was recovered by the Storm at the Gustavus 31-yard-line. Later at the 13:34 mark of the second quarter, Crown quarterback Brandon McMormick hit Ben Olson on a three-yard touchdown pass, cutting the lead to 13-7 after the extra

Gustavus responded to Crown's score with a 26-yard field goal by Thomas Scheusener (Sr., Rapid City, S.D) on its next possession, extending its lead to 16-7 with 11:09 left in the half.

Taking advantage of a short field less than three minutes later, Hendricks once again went up top to Matt Boyce for the second of their three touchdowns together. This time, the junior quarterback hit Boyce from 37 yards out to bring the score to 23-7.

Gustavus's defense – which took away Crown's passing game all afternoon – was rewarded with an interception with less than two minutes left in the opening half. On third and nine from the Crown 40-yard-line, Nick Frandsen (Sr., North Oaks, Minn.) picked off McCormick at the Gustavus 20 and returned the pick 54 yards to the Crown 26.

Sticking to the trend. Hendricks hit Matt Boyce on an 18-yard touchdown two plays later. The pair's third touchdown put the Gusties on top 30-7 after the extra point.

The Storm drove down to the Gustavus 20-yard-line on their next drive and capped the first half with a 37-yard field goal by Chad Anenson.

At halftime, Gustavus was on top 30-10 and Mitch Hendricks was clicking. He was 16-for-20 for 194 yards with four touchdowns. Matt Boyce had made seven of his nine catches for 120 yards with three touchdowns.

The Gusties opened up with the ball in the second half and put together an eight-play, 68-vard scoring drive that lasted just 2:32. Hendricks capped the drive with a 13-vard touchdown pass to Gabriel Boyce (Jr., Excelsior, Minn.) that extended the lead to 37-10 after Scheusener's extra point. Gabriel finished behind his twin brother with 66 yards on six catches.

After a bend-don't-break defensive stand, Gustavus got the ball back at the 4:16 mark of the third. Running back Leeland Lauti (Fr., Ewa Beach, Hawaii) carried much of the load during the Gusties' 11-play, 70-yard scoring drive. Of the 70 yards of field covered, Lauti ran for 60 yards of it and eventually capped the drive with an eight-yard touchdown at 14:14 of the fourth quarter. His score brought an end to Gustavus's scoring for the afternoon and extended its lead to 44-10.

Overall, running back Luke Martinez (Jr., Lenexa, Kan.) led the Gusties on the ground with 62 yards on 11 carries (5.6 ypc). Lauti finished with a net of 59 yards after nine rushes (6.6 ypc).

Crown brought the score to a final (44-17) with :34 seconds to go in the game when Matt Michaud plunged across the goal line from two yards out.

To go along with Gustavus's stellar passing display, its pass defense was just as impressive. Crown quarterback Brandon McCormick finished with just 72 yards through the air after going 11-for-25 with one interception and one touchdown.

Crown rushed for 167 yards for a total of 239 yards in the game. To go along with 270 vards through the air. Gustavus tallied 119 vards on the ground for a total of 389. The Gusties were 5-for-5 in red-zone scoring and picked up 24 first downs compared to Crown's 16.

Leading a balanced defense was linebacker Zack Martinez (Jr., Lenexa, Kan.) who recorded a team-best eight tackles (four solo). Tyler Jakes (So., North Mankato, Minn.) finished behind him with seven (six solo).

Quickie Statistics (Final) Crown College vs Gustavus Adolphus (Sep 06, 2014 at St. Peter, Minn.)

	CROWN	GAC
Score	17	44
FIRST DOWNS	17	25
RUSHES-YARDS (NET)	47-189	26-105
PASSING YDS (NET)	71	291
Passes Att-Comp-Int	25-11-1	30-25-0
TOTAL OFFENSE PLAYS-YARDS	72-260	56-396
Fumble Returns-Yards	1-13	0-0
Punt Returns-Yards	0-0	5-66
Kickoff Returns-Yards	5-82	2-51
Interception Returns-Yards	0-0	1-54
Punts (Number-Avg)	7-33.9	2-48.5
Fumbles-Lost	0-0	2-2
Penalties-Yards	3-15	7-117
Possession Time	38:26	21:34
Third-Down Conversions	7 of 18	5 of 8
Fourth-Down Conversions	1 of 2	0 of 0
Red-Zone Scores-Chances	3-4	5-5

			roultil					1 01 2	U	5 5				
			Red-Zo	ne S	cores-	nane	ces	3-4		5-5				
Crown	College							Gustavus Adol	phus					
Rushing		No. G	ain Los	s Ne	et TD	La	Ava	Rushing	No.	Gain Lo	ss N	et TD	La	Ava
Josh Edli	und	18			2 0	31	4.0	Leeland Lauti	9	62		59 0	15	6.6
Jacob Pa	rdee	10	40	0 4	0 0	10	4.0	Luke Martinez	10	41	2	39 0	12	3.9
Keng Xic	ng	5	31	2 2	9 0	13	5.8	DaiVon Poole	4	11	5	6 0	4	1.5
Matt Mic	haud	8	29	4 2	5 1	9	3.1	Mitch Hendricks	2	8	5	3 1	8	1.5
Passing		C-A	۱-I ۱	/ds	TD Lo	na s	Sack	Passing	c-	A-I	Yds	TD Lo	na S	Sack
Brandon	McCormi	11-2	5-1	71	1	18	1	Mitch Hendricks	23-	28-0	281	5	37	0
								Sam Lundberg	2-	2-0	10	0	6	1
Receivii	ng	No.	Yards	TD	Long	,		Receiving	No.	Yards	s TD	Long		
Brody Ed	eberg	5	24	0	17	7		Matt Boyce	9		1 3	37	7	
Josh Edli		2	17	0	14			Gabriel Boyce	6					
Trey Pea		1	18	0	18			George Buchner	4			13		
Ethan Ke	eller	1	5	0		5		Jake Douglas	2	15	5 0	15	5	
Punting		No.	Yds A	lvg	Long	In20	ТВ	Punting	No.		Avg	Long	In20	ТВ
Chad An	enson	7	237 3	3.9	41	C	0	Thomas Schleusener	2	97	48.5	50	1	. 0
Punt Re	eturns	No.	Yards	TD	Long	L		Punt Returns	No.	Yards		Long	L	
						_		Gabriel Boyce	4	65		52		
								George Buchner	1	1	. 0	1		
Kick Re		No.	Yards	TD	Long			Kick Returns	No.	Yards		Long		
Elijah Br		4	61	0	20			Nick Frandsen	1	21		21		
Keng Xio	ong	1	21	0	21			Gabriel Boyce	1	30	0	30		
Tackles			Total	Sa	cks	TF		Tackles		A Tota		icks	TFI	
Jalen Ph		7-1	8		0.0		0	Zack Martinez	4-4		8	0.0		1
Joel Silv		4-1	5		0.0		0	Tyler Jakes	6-1		7	0.0		1
	Andrews	4-1	5		0.0		0	Kyle Krzmarzick	5-1		6	0.0		1
Zach Jus	czak	4-1	5		0.0		2	Mitch Snare	3-3		6	0.0		D
Qtr		Scoring											V-I	
1st	08:04							dricks (Thomas Schleusener		1), 8-60 2:4	ь		0 -	
	04:44							Thomas Schleusener kick), 4-					0 -	
2nd	13:34							mi (Chad Anenson kick), 9-44	3:46				7 -	
	11:09 09:12							goal, 9-51 1:36	27.0.05				7 -	
	09:12							Thomas Schleusener kick), 1- Thomas Schleusener kick), 2-					7 - :	
	01:05							Thomas Schleusener kick), 2- val. 4-45 0:55	20 U:ZU				10 -	
3rd	12:28							ial, 4-45 0:55 s (Thomas Schleusener kick)	0 00 0.0	n			10 -	
3rd 4th	14:14							s (Inomas Schleusener kick) as Schleusener kick)					10 -	
4th	00:34	CROW!	M - Matt	Mich	KS O YC	d run	(Chac	d Anenson kick), 14-7	5 6.56	5.02			17 -	
	00.34	CICOVVI	· Platt	PHICHE	uu Z y	u iui	Cliac	Anenson Kick), 14-7	5 0.50				1/-	77





CAME 2 - SEPT. 13

GUSTAVUS 42 LAKE FOREST 9

Lake Forest, III. (1,050) Farwell Field 53°, Partly Cloudy

Lake Forest, III. - The Gustavus Adolphus football team completed the non-conference portion of its regular season schedule with a 42-9 victory over Lake Forest College on Saturday afternoon at Farwell Field. With just a 14-9 cushion at halftime, Gustavus's offense found its rhythm and its defense went into lock-down mode over the course of the final 30 minutes. The Gusties scored 28 points and allowed just three first downs and a total of 58 yards in a second half dominated by the Black and Gold.

Gustavus heads into Minnesota Intercollegiate Athletic Conference play with an overall record of 2-0. The Foresters suffer their first loss at Farwell Field since 2011 and are now 1-1.

"It's a big win and I'm proud of the guys and their effort against an unfamiliar opponent," said Head Coach Peter Haugen. "We improved as the game went on and I'm pleased with the steps we made."

On the opening possession of the afternoon, Lake Forest put together a six-play, 68-yard drive that was capped off by a Anthoney Prestly touchdown run from six yards out. Following a failed extra point attempt, the Foresters found themselves on top 6-0 by the 12:21 mark.

"Lake Forest came out strong at the beginning and we started to get things going as the game progressed," Haugen said about the start of the game. "I'm extremely proud of our defense for holding its own as our offense slowly found rhythm. With the exception of their first drive, the defense did an outstanding job and was flying around the field. We got a tremendous effort by our defensive front and linebackers shutting down the run throughout the game."

Gustavus's offense struggled to get into a groove for much of the opening portion of the game. It wasn't until after being forced to punt three straight times and turning over the ball on downs on the next drive that Gustavus was able to generate some offense. With possession of the ball halfway through the second quarter, quarterback Mitch Hendricks (Jr., Laporte, Minn.) completed three straight passes that covered 60 yards and led to the squad's first touchdown of the day. The third of his consecutive completions was a 36-yard touchdown pass to Gabriel Boyce (Jr., Excelsior, Minn.). With Thomas Schleusener's (Sr., Rapid City, S.D.) extra point, the first of his six, Gustavus had its first lead of the afternoon up 7-6 with 8:59 left in the opening half.

The Gustie offense got the ball back quickly thanks to an interception by cornerback Michael Hintze (Sr., Brooklyn Park, Minn.) on the first play of the Lake Forest's next possession.

Following Hintze's pick, it once again took Hendricks just three pass completions to get the ball into the end zone. This time he covered 45 yards and capped the drive 11-yard touchdown strike to Hunter Johnson (Fr., Cannon Falls, Minn.) at the 7:59 mark of the quarter. The touchdown was Johnson's first of his career as he finished the game with two catches for 17 yards.

Lake Forest brought the second quarter's scoring to a close with a 42-yard field goal by Jon Gurchak that cut the lead to 14-9 with :06 seconds on the clock.

At halftime, Gustavus had totaled 172 yards of total offense compared to Lake Forest's 155 yards.

It didn't take long for the Gustie offense come alive in the second half. On their first possession of the third quarter, the Gusties marched 78 yards for a touchdown that gave them a 21-9 advantage and took only 2:44. Hendricks completed 7-of-8 passes on a drive that ended with a 25-yard touchdown reception by Matt Boyce (Jr., Excelsior, Minn.).

From that point on, Gustavus scored on its next two offensive possessions. Hendricks found Gabriel Boyce from 11-yards out to give the Gusties a 28-9 advantage at 6:26 of the third quarter, and Luke Martinez (Jr., Lenexa, Kan.) then put the finishes touches on a 12-play, 98-yard drive with a three-yard touchdown run at 12:47 of the fourth quarter.

Gabriel Boyce paced all receivers with nine catches for 105 yards to go along with his two touchdowns. Matt Boyce finished next in line with 74 yards on six catches with one touchdown grab.

Luke Martinez led the way on the ground with 56 yards on 11 carries for an average of 5.1 yards per rush. He

also made his presence felt in the passing game with six catches for 48 yards.

After Martinez's touchdown run, Gustavus's defense got into the scoring mix with a touchdown of its own halfway through the fourth quarter. Strong safety Xavier Fust (Sr., Columbia Heights, Minn.) picked off Prestly at the Gustavus 21-yard-line and returned it 78 yards to the Lake Forest one-yard-line. It was at the one that Fust was stripped of the ball by Mike Rantis. Fortunately for Gustavus, Michael Hinzte was on the scene and was able to recover the fumble in the end zone for a touchdown, which gave Gustavus a 42-9 lead with 9:23 remaining. Hintze's touchdown signified the end of the afternoon's scoring.

Mitch Hendricks completed a pass to ten different receivers throughout the day and finished 32-for-41 for a career-high 356 yards with four touchdowns. His 356-yard passing total ranks sixth in Gustavus history and is the second time in his career that he has eclipsed the 300-yard mark.

"Mitch is playing so well and commanding this offense with such great confidence and authority," commented Haugen about his junior quarterback. "He has a supporting cast around him that is playing at the top of its game. From his receivers getting open to his young offensive line providing solid protection, it was complete team effort. He threw to ten different guys today – when you have that many targets you believe in, it makes your job a lot easier." Gabriel Boyce led Gustavus's receiving corps with a pair of touchdowns to go with 105 yards on nine catches.

As a team, Gustavus finished with 108 yards rushing and 385 yards passing for a total 493 yards. The Gusties picked up 29 first downs compared to Lake Forest's 10, went 3-for-3 in the red zone with three touchdowns, and won the time of possession battle 31:23-to-28:37.

The Foresters were limited to a total of 213 yards (34 rush, 179 pass). It is the lowest rushing total allowed by a Gustavus defense since 2012 when the Gusties gave up 27 yards to Simpson in the season-opener. Defensive coordinator Corey Shea's until also allowed the fewest amount of total yards since 2011 when it gave up 141 yards to Carleton's offense.

Leading the defense was Zach Martinez (Jr., Lenexa, Kan.) who posted nine tackles (four solo) and one tackle for loss. Nick Frandsen (Sr., North Oaks, Minn.) finished next in line with seven tackles (6 solo), and Zach Burrington (Sr., Plymouth, Minn.) recorded six (four solo).

"It's still a learning process but this is another step in the right direction," Haugen concluded.
"We are encouraged by the effort today and are looking forward to getting into conference play next weekend. Our league is one of the most challenging in the country, so we're going to have to stay true to the process and get back to work on Monday."

Quickie Statistics (Final) Gustavus Adolphus vs Lake Forest College (9/13/2014 at Lake Forest, Ill.)

	GAC	LFC
Score	42	9
FIRST DOWNS	29	10
RUSHES-YARDS (NET)	32-108	29-34
PASSING YDS (NET)	385	179
Passes Att-Comp-Int	45-36-0	29-15-2
TOTAL OFFENSE PLAYS-YARDS	77-493	58-213
Fumble Returns-Yards	0-0	0-0
Punt Returns-Yards	2-15	3-8
Kickoff Returns-Yards	3-38	6-149
Interception Returns-Yards	2-79	0-0
Punts (Number-Avg)	4-39.8	8-41.1
Fumbles-Lost	2-0	1-0
Penalties-Yards	6-53	5-38
Possession Time	31:23	28:37
Third-Down Conversions	7 of 12	7 of 16
Fourth-Down Conversions	0 of 1	0 of 0
Red-Zone Scores-Chances	3-3	1-1

Rushing	No.	Gain L	oss	Net	TD	Lg	Avg
Luke Martinez	11	56	0	56	1	14	5.1
Mitch Hendricks	5	40	12	28	0	25	5.6
Leeland Lauti	9	29	7	22	0	10	2.4
DaiVon Poole	3	5	0	5	0	2	1.7
Passing	C-	A-I	Yd	s TE	Lo	ng :	Sack
Mitch Hendricks	32-	41-0	35			36	1
Sam Lundberg	4-	4-0	2	9 ()	11	1
Receiving	No.	Yard	s 1	ΓD	Long		
Gabriel Boyce	9	10	5	2	36		
Matt Boyce	6	7	4	1	25		
Luke Martinez	6	4	8	0	15		
Harrison Feldcamp	5	4	7	0	16		
Punting	No.	Yds	Αv	g Lo	ng I	[n20	ТЕ
Thomas Schleusener	4	159	39.	8	46	1	. (
Punt Returns	No.	Yard:	s 1	D I	Long		
George Buchner	1	-	1	0	0		
Gabriel Bovce	1	11		0	16		

Gustavus Adolphus

Rushing	No. 0	ain Lo	ss I	Net	TD	Lg	Avg
Sam Mulford	7	17	3	14	0	7	2.0
Nick Cole	5 2	10	0	10	0	5	2.0
Willie McIntyre		9	0	9	0	7	4.5
Charlie Quinn	4	8	0	8	0	4	2.0
Passing	C	A-I	Yds	TD	Lo	na :	Sack
AnthoneyPrestly	15-	29-2	179	0)	40	2
Receiving	No	Yards	: ТІ		Long		
Max Sorby	5	59		0	26		
Alex Pasiewicz		19		n	- 8		
Mike Rantis	2	67		n	40		
Luke Capone	3 2 2	16		Ö	10		
Punting	No.	Yds	Avg	Lo	ng 1	[n20	ТВ
Jon Gurchak	8	329	41.1		58	2	
Punt Returns		Yards	т	L	.ong		
Joey Kropp	3	8)	8		
Kick Returns	No	Yards	т	٠.	.ong		
Joev Kropp	4	111) [34		
Chase Slagboom	2	38			25		

ck Returns	No.	Yards	TD	Long		Kick Returns	No
abriel Boyce	3	38	0	23		Joey Kropp	_
						Chase Slagboom	- 2
ickles	UA-A	Total	Sac	ks	TFL	Tackles	UA-
ck Martinez	4-5	9	0	0.0	1	Joey Kropp	6-
ck Frandsen	6-1	7	0	0.0	0	Mitch Coha	7-
ch Burrington	4-2	6	0	0.0	0	John Preston	3-
vier Fust	3-2	5	0	0.0	1	Pat Clark	3-

Tackles	UA-A	Total	Sacks	TFL
Joey Kropp	6-5	11	0.0	0
Mitch Coha	7-3	10	0.0	0
John Preston	3-7	10	0.0	1
Pat Clark	3-5	8	0.0	0
				V-H

1st	12:21	LFC - AnthoneyPrestly 6 yd run (Jon Gurchak kick failed), 6-68 2:39	0 - 6
2nd	08:59	GAC - Gabriel Boyce 36 yd pass from Mitch Hendricks (Thomas Schleusener kick), 4-60 0:43	7 - 6
	07:59	GAC - Hunter Johnson 11 yd pass from Mitch Hendricks (Thomas Schleusener kick), 3-45 0:44	14 - 6
	00:06	LFC - Jon Gurchak 42 yd field goal, 13-44 4:32	14 - 9
3rd	12:14	GAC - Matt Boyce 25 yd pass from Mitch Hendricks (Thomas Schleusener kick), 9-78 2:38	21 - 9
	06:26	GAC - Gabriel Boyce 11 yd pass from Mitch Hendricks (Thomas Schleusener kick), 11-88 3:30	28 - 9
4th	12:47	GAC - Luke Martinez 3 yd run (Thomas Schleusener kick), 12-98 4:44	35 - 9
	09:23	GAC - Michael Hintze 0 yd fumble recovery (Thomas Schleusener kick)	42 - 9





GAME 3 - SEPT 20

CROWN 19 GUSTAVUS 48

St. Peter, Minn. (2,273) Hollingsworth Field 68°, Sunny

St. Peter, Minn. - The Gustavus Adolphus football team's early-season air raid led by junior quarterback Mitch Hendricks (Jr., Laporte, Minn.) continued terrorize opposing secondaries in a 48-19 victory over Hamline University on Saturday afternoon at Hollingsworth Field. Hendricks threw four touchdown passes for the second straight weekend and completed 31-of-43 passes on his way to setting a new school-record for passing yards in a game with 443. With a victory in their opening Minnesota Intercollegiate Athletic Conference game of the year, the Gusties improve to 3-0 for the first time since 2007. Hamline suffers its first loss and is now 2-1 overall and 0-1 in the MIAC.

Not since Dean Kraus '89 lit up Bethel for 403 yards in 1985 has a Gustavus quarterback broke the 400-yard passing mark in a game. With 281 yards and five touchdowns in week one, and 356 yards and four touchdowns last weekend, Hendricks solidified himself as one of the hottest quarterbacks in the country with today's record-breaking performance. He finished the day just two completions shy of Gustavus's single-game record, and now has reached the 1000-yards passing mark with a total of 1,080 on the year. Hendricks has yet to throw an interception and now has 13 total touchdown passes.

Gustavus's big first half began almost immediately. After the defense forced on three-and-out on Hamline's opening possession, the offense took over and scored the opening touchdown of the game on a drive that took just 3:37. On the possession, Hendricks connected with Gabriel Boyce (Jr., Excelsior, Minn.) on a 40-yard skinny post that gave Gustavus 1st-and-goal on Hamline one-yard-line. Two plays later, David Cliett (So., Maplewood, Minn.) plunged over the goal line for the first touchdown of his collegiate career. After the extra point by Thomas Schleusener (Sr., Rapid City, S.D.), Gustavus was on top 7-0 with 9:20 on the clock.

With fourth-and-inches deep in Gustavus territory later in the quarter, the defense once again came up with a big stand on a quarterback sneak to force the Pipers to turn the ball back over on downs. Six plays and 61 yards later, the Gusties were into the end zone for the second time. Matt Boyce (Jr., Excelsior, Minn.) got over the top of the Piper defensive backs on a play-action stutter-and-go for a 35-yard touchdown. Schleusener converted the extra point to give the Gusties a 14-0 lead :10 seconds remaining in the first quarter.

On Hamline's opening drive of the second quarter, safety Jake Forcier (Sr., Watkins, Minn.) picked off quarterback Tim Bona at the Piper 30-yard-line and returned in nine yards to the Hamline 21.

Following Forcier's interception, his first of the season, and a personal foul on Hamline, Gustavus was set up with 1st-and-10 on the 11-yard-line. On the first offensive play, running back Luke Martinez (Jr., Lenexa, Kan.) took a handoff on a draw, spun away from a tackle, and dove into the end zone for the score. Schleusener's converted extra point gave Gustavus a 21-0 lead with 14:35 left in the second quarter.

Hamline was able to stop the bleeding and cut the lead to 21-7 at the 9:51 mark of the second quarter when Austin Duncan scored on a 12-yard run. Duncan finished the game with 99 yards on 20 carries with another touchdown, which came with :25 left to go in the third quarter.

After Duncan's score, the Gusties responded two drives later with a 15-yard touchdown connection between Hendricks and Matt Boyce. Hendricks put a back shoulder throw in a place where only his intended target could get it, and Boyce did the rest – catching the pass outside his body and touching one foot down in-bounds for the touchdown. With Schleusener's extra point, Gustavus led 28-7 with 4:57 left to go in the half.

Hamline cut the lead to 28-13 with 1:06 left in the half on a Tim Bona touchdown pass to Hoyfal Adam from 18 yards out. Bona finished the game 20-for-36 for 222 yards with one touchdown and an interception. He was sacked twice – once by Travis Pepper (Sr., Overland Park, Kan.) and again by Barret Panning (Sr., Ham Lake, Minn.).

With the ball back in the possession of Gustavus and 1:00 remaining in the opening half, Hendricks went to work. He orchestrated a three-play, 69-yard drive that was capped off with a 15-yard touchdown pass

to running back DaiVon Poole (San Angelo, Texas). Pool caught a drop-off screen out of the backfield and had nothing but daylight in front of him as he ran in for the score. Schleusener missed the extra point, as Gustavus went into the locker room with a 34-13 halftime advantage

After trading possessions to start the third quarter, the Gustie offense got back into rhythm with a 15-play, 89-yard scoring drive. A 23-yard pass to Gabriel Boyce set up a three-yard touchdown run for running back Leeland Lauti (Fr., Ewa Beach, Hawaii) with 2:52 left in the frame. The touchdown was also Lauti's first of his college career. Schleusener tacked on the extra point to up give Gustavus its largest lead at 41-13.

Travis Pepper celebrates his first sack of the season.

Hendricks made the most of his last offensive series of the day early in the fourth quarter. On 2nd-and-6 from the Hamline 49-yard line, the junior from Laporte, Minnesota broke Gustavus's single-game passing mark on a 40-yard completion to Matt Boyce who once again got open on a seam route. In a fitting end to the drive, Hendricks completed a one-yard, play-action pass to Jake Douglas (Jr., Montevideo, Minn.) for the touchdown. Schleusener added the extra point to bring the score to a final at 48-19 with 12:55 left to play.

By the end of the day, the Gusties racked up 603 total yards of offense (451 passing, 152 rushing). It is the first time that a Gustavus offense has totaled more than 600 yards since a 650-yard performance against Concordia on Oct. 24, 1998.

Hendricks connected with seven different receivers throughout the course of the afternoon. His top targets included Matt and Gabriel Boyce who combined for 18 catches and 299 yards. Matt made two touchdown grabs and finished with 156 yards on a eight receptions, while Gabriel tallied 143 yards on 10 receptions. George Buchner (So., Excelsior, Minn.) was next in line with five catches for 66 yards.

Gustavus's ground game was headed up by Luke Martinez and DaiVon Poole. Martinez ran for 76 yards on nine carries with his one touchdown, while Pool collected 56 yards on 12 carries.

Defensively, Gustavus allowed 338 total yards (222 passing, 116 rushing). Matt Keller (Sr., Eagan, Minn.) led the way with nine tackles (5 solo), while Zack Martinez (Jr., Lenexa, Minn.) finished with eight (5 solo). The Gustie defense registered nine tackles for loss and broke up a total of seven passes.

Quickie Statistics (Final) Hamline University vs Gustavus Adolphus (Sep 20, 2014 at St. Peter, Minn.)

	HU	GAC
Score	19	48
FIRST DOWNS	21	33
RUSHES-YARDS (NET)	41-116	36-152
PASSING YDS (NET)	222	451
Passes Att-Comp-Int	36-20-1	45-32-0
TOTAL OFFENSE PLAYS-YARDS	77-338	81-603
Fumble Returns-Yards	0-0	0-0
Punt Returns-Yards	0-0	2-19
Kickoff Returns-Yards	6-202	4-88
Interception Returns-Yards	0-0	1-9
Punts (Number-Avg)	6-32.5	5-36.0
Fumbles-Lost	1-0	0-0
Penalties-Yards	5-49	10-136
Possession Time	30:01	29:59
Third-Down Conversions	4 of 18	7 of 14
Fourth-Down Conversions	3 of 6	1 of 1
Red-Zone Scores-Chances	3-4	6-6

Hamline Univer	sity							Gustavus Adol	phus						
Rushing	No.	Gain L	oss	Net	TD	Lg	Avg	Rushing	No.	Gain Lo	oss	Net	TD	Lg	Avg
Austin Duncan	20	99	0	99	2	18	4.9	Luke Martinez	9	78	2	76	1	21	8.4
Josiah Harris	2	13	0	13	0	8	6.5	DaiVon Poole	12	56	0	56	0	12	4.7
Brendan Nachtrieb	5	14	3	11	0	- 5	2.2	David Cliett	4	12	0	12	1	- 5	3.0
Ryan Ferkinhoff	4	10	Ō	10	ō	4	2.5	Leeland Lauti	5	9	3	6	1	4	1.2
Passing	C	A-I	Yc	s TC	Lo	ng	Sack	Passing	c-	A-I	Yd	s TD	Lo	ng :	Sack
Tim Bona	20-	35-1	22	2 1		25	2	Mitch Hendricks	31-	43-0	44:	3 4		40	2
Naji El-Araby	0-	1-0		0 ()	0	0	Sam Lundberg	1-	2-0	- 1	8 0		8	0
Receiving	No.	Yard	ls	TD	Long	,		Receiving	No.	Yard:	s T	D L	ong		
Phillip Sherman	6	- 6	3	0	16	5		Gabriel Boyce	10	14:	3	0	40		
Nati El-Araby	4	4	10	0	13	3		Matt Bovce	8	150	6	2	40		
Nick Kampa	3		19	0	25	5		George Buchner	5	6	6	0	18		
Hoyfal Adam	2	2	24	1	18	3		DaiVon Poole	3	31	8	1	18		
Punting	No.			g Lo	ng i	In20	тв	Punting	No.	Yds	Ave	g Loi	ng 1	n20	тв
Kyle Johnson	6	195	32	5	39		1 0	Thomas Schleusener	5	180	36.0	0 .	46	- 1	1
Punt Returns	No.	Yard	s	TD I	Long	1		Punt Returns	No.	Yards	з Т	D L	ong		
						-		Michael Hintze	1	16		0	16		
								Gabriel Boyce	1	3	3	0	3		
Kick Returns		Yard			Long			Kick Returns	No.	Yards		D L	ong		
Naji El-Araby	3	7		0	31			Gabriel Boyce	3	69		0	32		
Hoyfal Adam	3	12	7	0	51			Matt Boyce	1	19	9	0	19		

Н	oyfal A	dam	3	127	0	51		Matt Boyce	1	19	0	19	
T	ackles		UA-A	Total	Sack	s	TFL	Tackles	UA-A	Total	Sacks	TFL	
A	nthony	Hill	9-1	10	0.1	0	0	Matt Keller	5-4	9	0.0	0	
Z	ach Scl	nwalbach	7-3	10	0.0	0	0	Zack Martinez	5-3	8	0.0	1	
D	arrian :	Smith	6-4	10	0.1	0	0	Kyle Krzmarzick	5-1	6	0.0	2	
Jo	nny N	guyen	4-2	6	0.0	0	1	Jake Forcier	5-0	5	0.0	0	
	Qtr	Time	Scoring									V-H	
	1st	09:20	GAC - D	David Cli	ett 3 yo	run (Thoma:	s Schleusener kick), 10-	80 3:27			0 - 7	
		00:10	GAC - Mat	tt Boyce 35	yd pass fr	om Mitc	h Hendrick	is (Thomas Schleusener kick), 6-	61 1:59			0 - 14	
	2nd	14:35	GAC - L	AC - Luke Martinez 11 vd run (Thomas Schleusener kick), 1-21 0:06									

	00:10	GAC - Matt Boyce 35 ya pass from Milton Hendricks (Thomas Schleusener Kick), 6-61 1:59	0 - 14
2nd	14:35	GAC - Luke Martinez 11 yd run (Thomas Schleusener kick), 1-21 0:06	0 - 21
	09:51	HU - Austin Duncan 12 yd run (Forrest Coughlin kick), 8-70 2:18	7 - 21
	04:57	GAC - Matt Boyce 15 yd pass from Mitch Hendricks (Thomas Schleusener kick), 7-45 1:59	7 - 28
	01:06	HU - Hoyfal Adam 18 yd pass from Tim Bona (Forrest Coughlin kick failed), 4-69 0:40	13 - 28
	00:33	GAC - DaiVon Poole 15 yd pass from Mitch Hendricks (Thomas Schleusener kick failed), 3-69 0:27	13 - 34
3rd	02:54	GAC - Leeland Lauti 3 yd run (Thomas Schleusener kick), 15-89 6:03	13 - 41
	00:25	HU - Austin Duncan 9 yd run (Tim Bona pass failed), 6-53 2:21	19 - 41
4th	12:55	GAC - Jake Douglas 1 yd pass from Mitch Hendricks (Thomas Schleusener kick), 6-64 2:26	19 - 48





GAME 4 - SEPT. 27

GUSTAVUS 55 AUGSBURG 31

Minneapolis, Minn. (2,257) Edor Nelson Field 78°, Sunny and Warm

St. Peter, Minn. - Prior to kickoff between the Gustavus and Augsburg football teams on Saturday, Sept. 27, only two quarterbacks in the history of Gustavus football had eclipsed 400 yards passing in a single game. With 403 yards against Bethel in 1985, Dean Kraus was the sole member of the club for nearly 30 years. Although there still exists just two names on the exclusive list, one of those names now appears twice. By 3:51 p.m. this afternoon, junior Mitch Hendricks (Laporte, Minn.) accounted for 504 passing yards – shattering his own school-record, which he set last weekend with 443 yards against Hamline.

Before this season, only three quarterbacks had ever thrown for five touchdowns in a single game. Jordan Stolp '08 threw five in 2005 against Augsburg, and Jordan Becker '10 threw five in 2009 against Pacific Lutheran. In 1998 against Hamline, the other of those quarterbacks, Bob Southworth '99, threw for a school-record six touchdowns. In the 2014 season-opener against Crown, Mitch Hendricks joined the above predecessors with five touchdown strikes. By 3:51 p.m. today, Hendricks left them all behind with a school-record seven touchdown passes to four different receivers.

Through the opening three weeks of the season, the Hendricks-led Gustie air raid has been billed dynamic, surgical, and most often, efficient. It was just that in more against the Auggies this afternoon. By the final tick of the game clock at 3:51 p.m., Hendricks had completed 33 of his 39 passes for a completion percentage of 84.6. To add his name to the program's record book one more time, Hendricks tied the record for completions in a single game – matching Dean Kraus and Jordan Stolp's marks set in 1985 against Bethel and 2007 against St. Thomas, respectively. Matt Boyce caught three TDs and a total of 12 passes for a career-best 178 yards.

Thanks in large part to the single best game ever had by a Gustavus quarterback, the Gusties came away with 55-31 victory over Augsburg College in what was their first MIAC road test of the season. Gustavus improves to 4-0 overall and 2-0 in the MIAC with the win, while Augsburg drops to 2-2 overall and 1-1 in the MIAC with the loss. The Gusties begin their campaign with four straight wins for the first time since 1998.

For a second-straight week, both Matt Boyce (Jr., Excelsior, Minn.) and Gabriel Boyce (Jr., Excelsior, Minn.) finished the game with more than 100 yards receiving. Matt caught 12 passes for 178 yards and made three touchdown grabs, while Gabriel caught 11 passes for 154 yards with two touchdown receptions. Matt's 178 yards rank fifth in Gustavus history.

Hendricks spread the ball around to seven different receivers over the course of the afternoon. Outside the five touchdowns the Boyce twins accounted for, Harrison Feldcamp (Jr., Sibley, Iowa) caught one and Drew Frederickson (Fr., Forsyth. III.) caught the other. Frederickson's touchdown was the first of his collegiate career.

Featured in Gustavus's ground game was rookie DaiVon Poole (San Angelo, Texas) who became the first Gustie running back this season to rack up more than 100 yards rushing in a game. Poole finished with 101 yards on 21 carries (4.8 ypc) to go along with a three-yard touchdown plunge for the first score of the game.

Gustavus totaled 597 yards of total offense and scored over 50 points for the first time this season and the first time since putting up 52 against Hamline in 2013.

Despite Gustavus's offensive explosion, Augsburg's offense followed suit for much of the afternoon. Led by quarterback Ayrton Scott, the Auggies totaled 546 yards (200 rush, 346 pass). Through the air, Scott was 27-for-41 for 346 yards and three touchdowns. He also carried the ball 20 times or 94 yards with one rushing touchdown. Scott's favorite target was Joey Sonnenfeld who caught two touchdown passes and made eight catches for 140 yards. Gabriel Boyce made 11 catches for 154 to go along with two touchdown grabs.

In the end, turnovers and big plays by the Gustavus defense made the difference. The Gusties sacked Scott a total of four times and picked him off thrice. Zach Twedten (Sr., Elmore, Minn.) had a pair of sacks, while Jake Forcier (Jr., Watkins, Minn.) came up with two interceptions, and Anthony Boyce (Sr., Excelsior, Minn.) recorded another. Anthony Boyce led the team with a game/season-high IT tackles (5 solo). Zack Martinez (Jr., Lenexa, Kan.) finished next in line with nine (2 solo), and Xavier Fust (Sr., Columbia Heights, Minn.) recorded eight (2 solo).

When the scoring began halfway through the opening quarter, it came masses. Gustavus got on the scoreboard first when DaiVon Pool ran in from three yards out to put the Gusties on top 7-0 following Thomas Schleuesener's (Sr., Rapid City, S.D.) extra point.

Augsburg answered with a touchdown to tie the game at 7-7 on the next drive and the race was on. At the 1:47 mark of the first quarter, Mitch Hendricks found Matt Boyce on 20-yard strike for the first of their three touchdown connections. Schleuesener added the extra point to put Gustavus up 14-7.

Following a defensive stop, Gustavus got the ball back and quickly went to the air. Hendricks found Matt Boyce on a 25-passs and then connected with Drew Frederickson from 35 yards out for the score. Schleuesener missed the extra point and Gustavus was up 20-7 with 12:25 left in the second quarter.

After an over eight-minute Augsburg drive stalled at the Gustavus 31-yard-line, the Gusties took over with :40 seconds

remaining in the half. Disaster stuck on the opening play of the ensuing drive when Hendricks threw his first interception of the season. Despite the sudden momentum swing, Gustavus's defense held strong and allowed the Auggies just a field goal, which cut the lead to 20-10 at the half.

It took Hendricks and the Gustavus offense little time to get back on track in the third quarter. The Gusties marched 61 yards in just over two minutes, capping the drive with a 17-yard touchdown pass to Gabriel Boyce. Schleuesener's extra point pushed the score to 27-10.

The Gusties forced a punt on Augsburg's next possession and once again put together a touchdownscoring drive. This time, Hendricks finished what was an 82-yard drive with a six-yard pass to Harrison Feldcamp. With the extra point by Schleuesener, Gustavus led 34-10 with 4:45 left in the third. Anthony Boyce's interception set up Gustavus's victory-sealing score late in the fourth quarter.

Anthony Boyce's interception set up Gustavus's victory-sealing score late in the fourth quarter.

Facing their largest deficit of the game, the Auggies got their offense back on track with a 75-yard scoring drive that took just :53 seconds. Ayrton Scott broke free and went 42 yards for the touchdown, cutting the lead to 34-17 with 3:52 left in the third.

Gustavus responded to Augsburg's quick strike with one of its own. Following a 12-yard pass to Gabriel, and a 15-yard run by Poole, Hendricks went deep to Matt Boyce for a 49-yard touchdown – the team's longest pass play of the season. After the extra point, the Gusties were back up 14 points at 41-17 with 2:57 to go in the third.

Despite a 41-17 deficit after three quarters, Augsburg would not go away quietly. Ayrton Scott connected with Scott Bossard on an 11-yard touchdown pass, and then hit Joey Sonnenfeld from 74 yards out. The two scores came three minutes apart from one another, as Gustavus found itself clinging to a 41-31 lead with 111:14 remaining in the game.

Refusing to succumb to the same fate of recent Gustavus teams against Augsburg, the offense responded with 14 unanswered points and the defense came up with back-to-back interceptions. Anthony Boyce came up with the first pick with just under eight minutes remaining, and Forcier picked off his second pass of the day with four minutes to go.

Hendricks first orchestrated a seven-play, 76-yard drive that came to a quick conclusion when Gabriel Boyce caught a 49-yard touchdown pass — matching his brother's team/season-long. The junior quarterback then capitalized on the Boyce interception with a touchdown-scoring drive that put the nail in the coffin. With a two-yard pass to Matt Boyce with 4:24 on the clock, the game's scoring came to and end. Schleuesener tacked on an extra point to both scores to bring the score to a final at 55-31.

Peter Haugen earns his first win over Augsburg with today's victory and snaps the Auggies' five-year run along with it.


Quickie Statistics (Final) Gustavus Adolphus vs Augsburg College (09/27/14 at Minneapolis, Minn.)

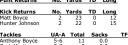
	GAC	AUG
Score	55	3:
FIRST DOWNS	26	29
RUSHES-YARDS (NET)	26-93	42-200
PASSING YDS (NET)	504	346
Passes Att-Comp-Int	39-33-1	42-27-3
TOTAL OFFENSE PLAYS-YARDS	65-597	84-546
Fumble Returns-Yards	0-0	0-0
Punt Returns-Yards	0-0	0-0
Kickoff Returns-Yards	5-54	4-84
Interception Returns-Yards	3-22	1-0
Punts (Number-Avg)	3-44.7	4-23.2
Fumbles-Lost	1-0	0-0
Penalties-Yards	7-51	6-42
Possession Time	26:49	33:1:
Third-Down Conversions	4 of 9	9 of 16
Fourth-Down Conversions	1 of 1	1 of 2
Red-Zone Scores-Chances	5-6	3-3

Rushing	No.	Gain	Loss	Net	TD	Lg	Avg	Ru
DaiVon Poole	21	110	9	101	1	36	4.8	J.W
David Cliett	1	3	0	3	0	3	3.0	Ayı
TEAM	1	0	3	-3	0	0	-3.0	Dai
Mitch Hendricks	3	6	14	-8	0	5	-2.7	Hui
Passing	c	-A-I	Yd	s TD	Lo	ng	Sack	Pa

Mitch Hendricks	3	6	14	-8	0 5	-2.7
Passing	C-/	A-I	Yds	TD	Long	Sack
Mitch Hendricks	33-3	39-1	504	7	49	1
Receiving	No.	Yard	s TC	L	ong	
Matt Boyce	12	17	R 3	3	49	

Gustavus Adolphus





Rusillig	NO.	Gaiii	LUSS	net	עו	Ly	Avy
J.Washington	18	101	2	99	0	12	5.5
Ayrton Scott	20	117	23	94	1	42	4.7
Dantavian Sears	3	8	0	8	0	4	2.7
Hunter Friesen	1	0	1	-1	0	0	-1.0
Passing	С	-A-I	Yo	is TC	Lo	ng	Sack
Ayrton Scott	27	-41-3	34	16 3	3	74	4
TEAM	0	-1-0		0 ()	0	0
Receiving	No	. Yaı	rds	TD I	Long	,	
Joey Sonnenfeld		8 1	140	2	74	1	



Punt Returns	No.	Yards	TD	Long	
Kick Returns	No.	Yards	TD	Long	
Isiah Malone	3	62	0	24	
Hunter Friesen	1	22	0	22	
Tackles	UA-A	Total	Sa	cks	TFL
A.Medina-Gonzlz	7-4	11		0.0	1
Felix Coleman	6-3	9		0.0	0

Qtr	Time	Scoring Play	V-H
1st	06:43	GAC - DaiVon Poole 3 yd run (Thomas Schleusener kick), 9-62 3:24	7 - 0
	03:29	AUG - Joey Sonnenfeld 12 yd pass from Ayrton Scott (Brandyn Oliver kick), 11-74 3:14	7 - 7
	01:47	GAC - Matt Boyce 20 yd pass from Mitch Hendricks (Thomas Schleusener kick), 5-71 1:42	14 - 7
2nd	12:25	GAC - Drew Fredericksen 35 yd pass from Mitch Hendricks (Thomas Schleusener kick failed), 2-60 0:20	20 - 7
	00:08	AUG - Brandyn Oliver 33 yd field goal, 5-37 0:27	20 - 10
3rd	12:48	GAC - Gabriel Boyce 17 yd pass from Mitch Hendricks (Thomas Schleusener kick), 6-61 2:12	27 - 10
	04:45	GAC - Harrison Feldcamp 6 yd pass from Mitch Hendricks (Thomas Schleusener kick), 9-82 3:46	34 - 10
	03:52	AUG - Ayrton Scott 42 yd run (Brandyn Oliver kick), 3-75 0:53	34 - 17
	02:57	GAC - Matt Boyce 49 yd pass from Mitch Hendricks (Thomas Schleusener kick), 3-76 0:55	41 - 17
4th	14:19	AUG - Scott Bossard 11 yd pass from Ayrton Scott (J.Washington pass from Ayrton Scott), 11-76 3:38	41 - 25
	11:14	AUG - Joey Sonnenfeld 74 yd pass from Ayrton Scott (Ayrton Scott pass failed), 3-85 0:56	41 - 31
	08:10	GAC - Gabriel Boyce 49 yd pass from Mitch Hendricks (Thomas Schleusener kick), 7-76 3:04	48 - 31
	04:24	GAC - Matt Boyce 2 vd pass from Mitch Hendricks (Thomas Schleusener kick), 7-41 3:18	55 - 31





CAME 5 - OCT. 4

CARLETON 0 GUSTAVUS 50

St. Peter, Minn. (3,196) Hollingsworth Field 48°, Sunny and Windy

St. Peter, Minn. - The Gustavus Adolphus football team thrilled the Homecoming crowd with 50-0 victory over Carleton College on Saturday afternoon at Hollingsworth Field. Gustavus improves to 5-0 overall and 3-0 in the MIAC, while Carleton drops to 1-4 overall and 0-3 in the MIAC. The Gusties are 5-0 for the first time since 1998.

The Mitch Hendricks (Sr., Bemidji, Minn.) led air raid continued, while the defense turned in its best performance of the season. Through the air, Hendricks threw four touchdown passes and finished 24-for-28 for 383 yards. He also added 69 yards on the ground, which included a 61-yard touchdown run. His top targets were the Boyce twins, who combined for 18 catches and 273 yards. Matt (Jr., Excelsior, Minn.) caught nine passes for 166 yards with two touchdowns, while Gabriel (Jr., Excelsior, Minn.) caught nine passes for 107 yards. As a whole, Gustavus totaled 607 yards (204 rush, 397 pass).

Gustavus's defense was as relentless as its offense. The Gusties held Carleton to just 58 net yards of total offense, which included 30 yards on the ground and 28 yards through the air. The Black and Gold registered a season-best six sacks, tallied 15 tackles for loss, and allowed the Knights just seven first downs all afternoon.

Even before a large number of the more than 3,100 fans had settled into their seats, Gustavus was taking to the air. On the first play from scrimmage, Mitch Hendricks went up top to Matt Boyce and connected on 42-yard fly that gave the Gusties 1st-and-10 on the Carleton 20-yard line. Two plays later Hendricks found Jordan Sorensen (So., St. Peter, Minn.) in the back of the end zone from 15 yards out with 13:31 on the clock. Thomas Schleusener (Rapid City, S.D.) added the extra point to put the Gusties on top 7-0.

Gustavus's defense forced its first of six total three-and-outs on Carleton's next possession, and Hendricks went back to work through the air. He completed five straight passes, took a break by handing the ball off to Leeland Lauti (Fr., Ewa Beach, Hawaii), and then capped the drive with a 30-yard strike to Matt Boyce on a skinny post for the touchdown. With Schleusener's extra point, Gustavus led 14-0 with 8:41 left in the first.

After establishing the passing game, Hendricks showed off his ability in the running game. On 1st-and-10 from the his own 39-yard-line, Hendricks found a hole on a quarterback draw and scampered 61 yards into the end zone for what was the team's longest offensive play from scrimmage this season. Schleusener tacked on the extra point to complete the first quarter's scoring and give the Black and Gold a 21-0 advantage.

On Gustavus's next offensive possession, Hendricks got his running backs involved in the passing game by finding DaiVon Poole (Fr., San Antonio, Texas) on a wheel route up the left sideline. Poole caught the pass and proceeded to outrun the defense 49 yards for the score. Schleusener's point after put the home team on top 28-0 with 13:37 left in the second quarter.

Although the offense was stopped on its next two possessions, Gustavus's defense got the ball back in the its hands with :38 seconds left in the half. All it took was :06 seconds for the Gusties to find the end zone, as Hendricks aired out a deep post to Boyce who tracked it down, secured the catch, and took it into the end zone for the touchdown. Schleusener's kick extended Gustavus's lead to 35-0, which it remained for the remaining minutes of the half.

By halftime, Hendricks was 17-or-20 for 275 yards with four passing touchdowns and one rushing. Gustavus allowed a net of just 46 yards despite Carleton controlling the clock for 18:17 of the half.

Although the Gusties drove nearly the entire length of the field in just under five minutes to start the second half, a Hendricks fumble inside the Carleton 10-yard-line gave the ball to the Knights with 10:15 on the clock.

Less than one minute after the fumble, the Gusties came up with a safety to push the lead to 37-0 with 9:17 left in the third. After his initial hole closed up, Carleton running back Chris Madden attempted to bounce the play outside where he was met by a triggering Nick Frandsen (Sr., North Oaks, Minn.) who came up and made the tackle in the end zone.

After Iker Ortiz Hidalgo (So., Cancun, Mexico) recovered a fumble that was stripped by Kyle Krzmarzick (Jr., Sleepy Eye, Minn.), Hendricks completed his final pass of the game to George Buchner (So., Excelsior, Minn.) for 29 yards to give Gustavus 1st-and-goal from the three-yard-line. Dailyon Poole plunged in from two yards for his second touchdown of the game. Poole finished the game with 46 yards on 17 carries and 46 yards on two catches. Schleusener missed the extra point and Gustavus led 43-0 with 3:45 to go in the third.

The game's final score came at the 2:34 mark of the fourth quarter when backup quarterback Sam Lundberg (Jr., Ellendale, Minn.) ran in from four yards out to cap a nine-play, 66-yard drive.

Leading Gustavus's stifling defensive effort in tackles was Jake Forcier (Sr., Watkins, Minn.) with seven (three solo). Barret Panning (Sr., Hamburg, Minn.) was unyielding at the line of scrimmage, finishing with two sacks and two tackles for loss.

Carleton quarterbacks Zach Creighton and Ethan Trujillo went a combined 4-for-8 for 14 yards through the air. Chriss Madden led the Knights on the ground with 30 yards on 15 carries.

Quickie Statistics (Final) Carleton College vs Gustavus Adolphus (Oct 04, 2014 at St. Peter, MN)

	CAR	GAC
Score	0	50
FIRST DOWNS	7	26
RUSHES-YARDS (NET)	39-30	39-204
PASSING YDS (NET)	28	397
Passes Att-Comp-Int	8-4-0	31-25-0
TOTAL OFFENSE PLAYS-YARDS	47-58	70-601
Fumble Returns-Yards	0-0	0-0
Punt Returns-Yards	0-0	4-6
Kickoff Returns-Yards	5-82	2-54
Interception Returns-Yards	0-0	0-0
Punts (Number-Avg)	9-36.9	2-38.0
Fumbles-Lost	2-1	4-2
Penalties-Yards	7-60	6-46
Possession Time	28:16	31:44
Third-Down Conversions	2 of 11	8 of 13
Fourth-Down Conversions	0 of 0	0 of 1
Red-Zone Scores-Chances	0-0	3-4

	Rea-	Zone Score	es-chanc	es	0-0		3-4		
Carleton College	e				Gustavus Adolp	hus			
Rushing	No. Gain Lo	oss Net 1	TD La	Ava	Rushing	No. G	ain Loss	s Net T	D Lg Avg
Chris Madden	15 43	13 30	0 12	2.0	Mitch Hendricks	4	76 7	7 69	1 61 17.2
Tyler O'Keefe	7 19	2 17	0 9	2.4	DaiVon Poole	17			1 6 2.7
Zach Creighton	14 43	48 -5		-0.4	Leeland Lauti	8	32 (0 6 4.0
Ethan Trujillo	3 1	13 -12	0 1	-4.0	Sam Lundberg	3	31 1	1 30	1 27 10.0
Passing	C-A-I	Yds TD	Long S	Sack	Passing	C-/	A-I Y	ds TD I	Long Sack
Zach Creighton	2-6-0	14 0	7	4	Mitch Hendricks	24-2	28-0 3	883 4	49 0
Ethan Trujillo	2-2-0	14 0	14	2	Sam Lundberg	1-3	3-0	14 0	14 0
Receiving	No. Yard:	s TD Lo	ong		Receiving	No.	Yards	TD Lo	na
Zach Creighton	2 14		14		Matt Boyce	9	166	2	47
Dane Birkeland	1 9	9 0	7		Gabriel Boyce	9	107		27
Matt Mensinger	1 !	5 0	5		DaiVon Poole	2	46		49
					George Buchner	2	46	0	29
Punting	No. Yds	Avg Lon	g In20	ТВ	Punting	No.	Yds A	vg Long	In20 TB
Eric Williams	9 332	36.9 5	2 1	0	Thomas Schleusener	2	76 31	8.0 40	0 1
Punt Returns	No. Yards	TD Lo	ng		Punt Returns	No.	Yards	TD Lo	ng
					Gabriel Boyce	2	13	0	15
					George Buchner	1	-5	0	0
Kick Returns	No. Yards	TD Lo	ng		Kick Returns	No.	Yards	TD Lo	ng
Chris Madden	2 41		26		Zach Burrington	2	54	0	34
Zach Creighton	2 37	7 0	20						
Tackles	UA-A Tota	al Sacks	TFI	<u>L</u>	Tackles	UA-A	Total	Sacks	TFL
Dylan Saline		1 0.0		1	Jake Forcier	3-4	7	0.0	0
Alexander Polk		7 0.0		0	Kyle Krzmarzick	5-0	5	0.0	0
Zach Heinrich	4-3	7 0.0		0	Tyler Jakes	4-1	5	1.0	1
Pat Dale	6-0	6 0.0		1	Anders Raarup	3-1	4	0.0	1

Qtr	Time	Scoring Play	V-H
1st	13:31	GAC - Jordan Sorensen 15 yd pass from Mitch Hendricks (Thomas Schleusener kick), 4-62 1:29	0 - 7
	08:41	GAC - Matt Boyce 30 yd pass from Mitch Hendricks (Thomas Schleusener kick), 6-53 2:26	0 - 14
	05:07	GAC - Mitch Hendricks 61 yd run (Thomas Schleusener kick), 3-92 0:29	0 - 21
2nd	13:37	GAC - DaiVon Poole 49 yd pass from Mitch Hendricks (Thomas Schleusener kick), 6-74 2:23	0 - 28
	00:32	GAC - Matt Boyce 47 yd pass from Mitch Hendricks (Thomas Schleusener kick), 2-47 0:06	0 - 35
3rd	09:17	GAC - Nick Frandsen safety	0 - 37
	03:45	GAC - DaiVon Poole 2 yd run (Thomas Schleusener kick failed), 3-32 0:42	0 - 43
4th	02:34	GAC - Sam Lundberg 4 yd run (Thomas Schleusener kick), 9-66 4:57	0 - 50





GAME 6 - OCT. 111

GUSTAVUS 37 ST. OLAF 29

Northfield, Minn. (312) Manitou Field 54°, Clear and Calm

Northfield, Minn. – The Gustavus Adolphus football team was able to hold off St. Olaf College in a 37-29 victory on Saturday afternoon at Manitou Field. Gustavus improves to 6-0 overall and 4-0 in the MIAC, while St. Olaf drops to 0-6 overall and 0-4 in the MIAC. The Gusties are now 6-0 for the first time since 1987.

Clinging to a 37-29 lead with less than five minutes remaining in the game, Gustavus was able to shut down St. Olaf's potentially game-tying drive and seal the victory with an interception by Xavier Fust (Sr., Columbia Heights, Minn.) with less than one minute on the clock.

Although Gustavus led 37-22 by the 8:41 in the fourth quarter, the Oles refused to go down quietly. Penz completed an 11-yard touchdown pass to Joel Reinhardt at the 4:08 mark to bring the game within one score down 37-29. St. Olaf recovered an onside kick and then drove the ball to the Gustavus 17-yard-line before being stopped thanks to Fust's interception.

After St. Olaf took a 7-0 lead in the first quarter, Gustavus responded with a touchdown on its following offensive possession. Running back Leeland Lauti (Fr., Ewa Beach, Hawaii) ran in the first of his two touchdowns from two yards out to tie the game at 7-7 at the 1:41 mark.

Lauti added his second touchdown on a one-yard plunge at the 7:16 mark of the second quarter to give Gustavus its first lead up 14-7. The rookie tailback totaled a season-best 123 yards on 21 carries in the game.

The back-and-forth continued throughout the second quarter. St. Olaf tied the game at 14-14 with a JJ Strnad touchdown run with 4:26 left in the half, and Gustavus answered with a seven-yard touchdown pass from Mitch Hendricks (Jr., Bemidji, Minn.) to Gabriel Boyce (Jr., Excelsior, Minn.) with 1:26 on the clock. Gustavus's extra point try was blocked and taken into the end zone, bringing the score to 20-14.

The Gusties forced a three-and-out and went to the air with under 1:30 to go in the half. Hendricks connected with Gabriel Boyce on a 25-yard strike to bring the score to 27-16 after Thomas Schleusener's (Sr., Rapid City, S.D.) extra point.

After forcing a punt on the first drive of the third quarter, Gustavus took over and put together an 11-play, 88-yard touchdown scoring drive. Once again, Hendricks went to Gabriel Boyce who brought in an 11-yard grab to give the Gusties their largest lead of the afternoon up 34-16 after Schleusener's kick.

St. Olaf cut the lead to 34-22 at the 2:23 mark of the third quarter, and Gustavus added a 21-yard field goal by Schleusener at the 8:41 mark to bring the score to 37-22.

Gabriel Boyce Gustavus's receiving corps with 125 yards on nine catches to go along with three touchdowns. George Buchner (So., Excelsior, Minn.) finished next in line with 75 yards on eight catches.

Mitch Hendricks was 26-for-37 for 282 yards with three touchdowns and one interception. He connected with seven different receivers and added 37 yards rushing on eight carries.

Gustavus tallied 171 yards rushing and 282 yards passing for a total of 453 yards. St. Olaf totaled 440 yards on 144 yards rushing and 296 yards passing.

Quickie Statistics (Final) Gustavus Adolphus vs St. Olaf College (Oct 11, 2014 at Northfield, Minn.)

	GAC	STO
Score	37	29
FIRST DOWNS	26	22
RUSHES-YARDS (NET)	41-171	41-144
PASSING YDS (NET)	282	296
Passes Att-Comp-Int	37-26-1	41-20-2
TOTAL OFFENSE PLAYS-YARDS	78-453	82-440
Fumble Returns-Yards	0-0	0-0
Punt Returns-Yards	3-13	1-0
Kickoff Returns-Yards	4-99	7-156
Interception Returns-Yards	2-36	1-4
Punts (Number-Avg)	2-33.0	6-30.2
Fumbles-Lost	1-0	1-0
Penalties-Yards	6-56	6-54
Possession Time	28:46	31:14
Third-Down Conversions	6 of 15	11 of 20
Fourth-Down Conversions	3 of 4	1 of 3
Red-Zone Scores-Chances	5-5	3-4

		Third-I	Down	Conver	sions		6 of 15	11 0	f 20				
		Fourth	-Dowr	Conv	ersion	s	3 of 4	1	of 3				
		Red-7	one So	ores-C	hance	e e	5-5	_	3-4				
		ited L	0110 00	.0.05			3 3		٠.				
Gustavus Adolp	hus						St. Olaf College						
Rushing		ain Los			Lg /	lvg	Rushing		ain Lo			Lg /	Avg
Leeland Lauti			4 12			5.9	J.J. Strnad	35	150	5 14	5 2		4.1
Mitch Hendricks	8	43	6 3	7 0	24	4.6	Mat. Livingston	1	2	0	2 0	2	2.0
David Cliett	5	10	1	9 0	5	1.8	Nate Penz	5	26	29 -	3 0	26 -	0.6
DaiVon Poole	4	4	0	4 0	3	1.0							
Passing	C-A			D Lo	ng Sa	ack	Passing	C-/			TD Lo	ng S	ack
Mitch Hendricks	26-3	7-1	282	3	32	1	Nate Penz	20-4	11-2	296	2	54	3
Receiving	No	Yards	TD	Long			Receiving	No	Yards	TD	Long		
Gabriel Boyce	9	125	3	31			Alex Nelson	8	128		40		
George Buchner	8	75	ō	32			loel Reinhardt	6	105	2	54		
Matt Bovce	3	12	ő	5			1.1. Strnad	3	32	ñ	13		
Drew Fredericksen		35	ő	29			Connor Yahn	1	15	ő	15		
Diew iredended	-	33					Common rumm	-					
Punting	No.	Yds	Ava I	ona 1	n20	тв	Punting	No.	Yds	Ava I	ona 1	n20	ТВ
Thomas Schleusener	1		33.0	33	1	0	Ezra Coughlin	6		30.2	45	2	0
Mitch Hendricks	1		3.0	33	1	ō							
Punt Returns		Yards	TD	Long			Punt Returns	No.	Yards		Long		
Jordan Sorensen	2	13	0	19			Troy Peterson	1	0	0	0		
Michael Hintze	1	0	0	0									
Kick Returns	No.	Yards	TD	Long			Kick Returns	No.	Yards	TD	Long		
Zach Burrington	3	87	0	57			Troy Peterson	4	89	0	28		
Jake Douglas	1	12	0	12			Alex Nelson	3	67	0	25		
			_										
Tackles		Total			TFL		Tackles		Tota		cks	TFL	
Zack Martinez	5-6	11		0.0	2		John Bennett	5-2	- 3		0.0	0	
Xavier Fust	6-3	9		0.0	0		Coleman Foley	4-3	- 3		0.0	0	
Tyler Jakes	5-3	8		1.0	1		Riley Hedstrom	5-1	6)	0.0	0	
Qtr Time	Scoring	Plav										V-H	

 3rd
 07:19
 GAC - Gatheli Boyes 11 yd pass from Mitch Hendricks (Thomas Schleusaner kisk), 11:88 4:20
 3

 02:23
 57:0 - J.J. Strand 10 yd run (Erra Crouphlin kick failed), 11:80 4:52
 3

 4th
 08:41
 GAC - Thomas Schleusener 21 yd field goal, 10:60 3:43
 04:08
 57:00 - 102 Reinhardt 11 yd pass from Nate Penru (Ezra Couphlin kick), 5:70 1:12
 3





GAME 6 - OCT. 18

SAINT JOHN'S 19 GUSTAVUS 29

St. Peter, Minn. (3,419) Hollingsworth Field 50°, Partly Cloudy

St. Peter, Minn. - The Gustavus Adolphus football team suffered its first loss of the season to Saint John's University 29-19 on Saturday afternoon at Hollingsworth Field. Although Gustavus led 13-7 at halftime, Saint John's outscored the Gusties 22-6 over the final 30 minutes. Gustavus drops to 6-1 overall and 4-1 in the MIAC, while Saint John's improves to 5-1 overall and 4-1 in the MIAC.

Turnovers and red zone scoring turned out to be the difference. Gustavus committed four turnovers (3 interceptions, 1 fumble) and went 3-for-6 in the red zone, while Saint John's didn't commit a turnover and was a perfect 5-for-5 in the red zone.

With a 13-play, 75-yard touchdown-scoring drive on its opening possession of the game, the red-hot Gustie offense picked up right where it left off the first six weeks of the season. On 3rd-and-goal from the six-yard-line, Mitch Hendricks (Jr., Bemidji, Minn.) found Matt Boyce (Jr., Excelsior, Minn.) on a slant for the pair's first of two touchdown connections. With Thomas Schleusener's (Sr., Rapid City, S.D.) extra point, Gustavus led 7-0 with 10:18 left in the first quarter.

After Gustavus's defense forced a three-and-out on Saint John's ensuing possession, the offense took control and put points on the board once again. After a 15-play, 56-yard drive stalled on Saint John's nine-yard-line, Schleusener burred a 26-yard field goal to give the Black and Gold a 10-0 lead with 1:56 left in the opening quarter.

Saint John's was able to snap Gustavus's momentum on its next drive with a touchdown of its own. On 2nd-and-goal from the one-yard-line, Johnnie running back Sam Sura went up-and-over the pile and into the end zone for the touchdown. With Alexi Johnson's extra point, Saint John's cut the gap to 10-7 with

Although it looked as if Gustavus was on its way to another touchdown with second-and-goal at the Johnnie five-yard-line, Saint John's came up with the first of its four turnovers when Trevor Warner picked off Mitch Hendricks in the end zone.

Despite the momentum swing, the Gustie offense bounced back and was able to add a field goal to their lead with :26 seconds remaining in the half. Capping the 12-play, 59-yard drive was Schleusener who split the uprights from 27-yards out to bring the score to 13-7, which it remained until the clock ran out.

By halftime, Gustavus had already racked up 315 total yards (251 pass, 64 rush) on 55 plays. Saint John's had just 107 yards (42 pass, 65 rush) on 25 plays. Hendricks was 22-for-37 for 251 yards with his top targets being Matt and Gabriel Boyce (Jr., Excelsior, Minn.). Matt had six catches (one of which being a 61-yard post) for 111 yards, while Gabriel had seven catches for 76 yards.

Saint John's came out of the locker room after halftime with one goal in mind – establish the run. The Johnnies did that. Going to work with the option and attacking the edge of Gustavus's defense was quarterback Nick Martin and running back Sam Sura. On the opening drive of the second half, the Johnnies put together a nine-play, 53-yard scoring-drive that was capped by an Alexi Johnson field goal at 10:59 to put the cut the Gustavus advantage to 13-10.

On the ensuing drive, Gustauvs's Luke Martinez (Jr., Lenexa, Kan.) fumbled at the his own 39-yard-line, and Saint John's Sean Tillman picked up the loose ball and brought it back to the 32.

After the fumble, the Johnnies went back to work on the ground. After marching 31 yards on six straight running plays, Sam Sura took an option pitch from Martin and strolled into the end zone untouched to give Saint John's its first lead of the afternoon. Johnson's extra point brought the score to 17-13 with 6:34 left in the third quarter.

Trailing by seven points (20-13) after a 29-yard field goal by Johnson at the 14:56 mark of the fourth quarter, Gustavus got back into rhythm and put together an eight-play, 76-yard touchdown-scoring drive. Hendricks connected with Matt Boyce up the seam on a 26-yard skinny post to bring the Gusties within

one point down 20-19 with 11:47 left to play in the game.

Perhaps the biggest play of the game occurred on the extra point following Boyce's touchdown. With a strong push up the middle, Schleusener's kick was blocked by Johnnie Sam Brynestad, picked up and then returned more than 80 yards to the house by Trevor Warner for two points. Instead of a 20-20 score, Gustavus now found itself trailing 22-19.

Saint John's built on the energy of the blocked extra point and put together a touchdown-scoring drive that went 75 yards on 10 plays and featured nothing but carries by the Johnnie backfield. Capping the drive was Martin who held on to the option sweep and walked untouched into the end zone. Johnson's extra point extended the gap to 29-19 with 7:15 on the clock.

Although Gustavus drove the ball with efficiency on its final two possessions of the game, Saint John's defense was able to put to rest any comeback hopes with a pair of deep-territory interceptions by cornerback Andrew Norri. Norri first picked off Hendricks on a tipped pass at the one-yard-line, then later snagged a ball intended for Matt Boyce in the back of the end zone. Norri also recorded two pass breakups and led the Johnnie defense in tackles with nine (9 solo) on the afternoon.

Hendricks finished 31-for-54 for 356 yards with two touchdowns and three interceptions. Matt Boyce had nine catches for 158 yards with two touchdowns, while Gabriel Boyce caught nine passes for 89 yards.

Through the air, Johnnie quarterback Nick Martin completed three of his nine passes. Josh Bungum had all three catches for 56 yards.

Of Saint John's 356 yards of total offense, 300 were on the ground. Leading the way was Sam Sura who carried 32 times for 205 yards with two touchdowns. Martin finished next in line with 55 yards on 16 carries.

The Gusties added 110 rushing yards to Hendrick's passing total to give them 466 total yards. Luke Martinez led the way on the ground with 83 yards on 14 carries and also caught seven passes for a 62 yards.

Although Saint John's was just 3-for-14 on third down, it converted on all four of its fourth down tries. The Johnnies won the time of possession battle 32:36-to-27:24, holding onto the ball for more than 20 minutes of the second half.

Quickie Statistics (Final) #22 Saint John's Univ. vs Gustavus Adolphus (Oct 18, 2014 at St. Peter, Minn.)

	SJU	GAC
Score	29	19
FIRST DOWNS	21	27
RUSHES-YARDS (NET)	58-300	27-110
PASSING YDS (NET)	56	356
Passes Att-Comp-Int	9-3-0	54-31-3
TOTAL OFFENSE PLAYS-YARDS	67-356	81-466
Fumble Returns-Yards	1-7	0-0
Punt Returns-Yards	1-2	0-0
Kickoff Returns-Yards	4-92	5-83
Interception Returns-Yards	3-15	0-0
Punts (Number-Avg)	4-38.0	1-37.0
Fumbles-Lost	0-0	1-1
Penalties-Yards	7-62	4-25
Possession Time	32:36	27:24
Third-Down Conversions	3 of 14	10 of 18
Fourth-Down Conversions	4 of 4	2 of 2
Red-Zone Scores-Chances	5-5	3-6

								-
Saint John's l	Univ.							Gustavus Ad
Rushing	No.	Gain I	Loss	Net	TD	Lg	Avg	Rushing
Sam Sura	32	205	0	205	2	24	6.4	Luke Martinez
Nick Martin	16	84	29	55	1	19	3.4	Mitch Hendrick
Zack Sundly	4	26	0	26	0	13	6.5	Leeland Lauti
Josh Bungum	4	18	0	18	0	11	4.5	Gabriel Boyce
Passing	c-	A-I	Yd	s TD	Lo	ng	Sack	Passing
Nick Martin	3-	9-0	5	6 ()	22	3	Mitch Hendrick
Receiving	No.	Yar	ds	TD I	Long			Receiving
Joeh Rungum			56	0	22	5		Matt Boyce

Rushing	No.	Gain	Loss	Net	TD	Lg	Α١
Luke Martinez	14	84	1	83	0	18	- 5
Mitch Hendricks	10	38	19	19	0	10	1
Leeland Lauti	2	6	0	6	0	3	3
Gabriel Boyce	1	2	0	2	0	2	2
Passing		A-I	v	s TC			c-
Passing				5 IL	LU	ng_	Sac
Mitch Hendricks		54-3	35			61	Sac
Mitch Hendricks Receiving	31-	54-3 Ya r	35 ds	6 2		61	Sac
Mitch Hendricks	31-	54-3 Ya r	35	6 2		61	Sac

Punting	No.	Yds	Avg	Long	In20	т
Griffin Toomey	4	152	38.0	42	0	
Punt Returns	No.	Yard	s TD	Lon	g	
Josh Bungum	1	- :	2 0		2	

Punt Returns	No.	Yards	TD	Lon	9.	
Thomas Schleusener	1	37	37.0	37	0	0
Punting	No.	Yds	Avg	Long	In20	ТВ
Harrison Feldcamp	4	38		1	5	

Tackles	UA-A	Total	Sacks	TFL
Andrew Norri	9-0	9	0.0	0
Carter Hanson	6-2	8	0.0	0
Drake Matuska	5-0	5	0.0	0
Reid Bjorklund	3-2	5	0.0	0

Nick Frandsen	1	23	0	23
Tackles	UA-A	Total	Sacks	TF
Xavier Fust	7-0	7	0.0	
Zach Burrington	6-0	6	0.0	
Zack Martinez	5-1	6	0.0	
Zach Severson	5-1	6	0.0	

Qtr	Time	Scoring Play	V-H
1st	10:18	GAC - Matt Boyce 6 yd pass from Mitch Hendricks (Thomas Schleusener kick), 13-75 4:42	0 - 7
	01:56	GAC - Thomas Schleusener 26 yd field goal, 15-56 6:19	0 - 10
2nd	11:39	SJU - Sam Sura 1 vd run (Alexi Johnson kick), 12-69 5:07	7 - 10
	00:26	GAC - Thomas Schleusener 27 yd field goal, 12-59 1:34	7 - 13
3rd	10:59	SJU - Alexi Johnson 37 vd field goal, 9-53 3:55	10 - 13
	06:34	SJU - Sam Sura 1 yd run (Alexi Johnson kick), 7-32 3:47	17 - 13
4th	14:56	SJU - Alexi Johnson 29 vd field goal, 11-53 5:08	20 - 13
	11:47	GAC - Matt Boyce 26 yd pass from Mitch Hendricks (Thomas Schleusener kick blockd), 8-76 3:05	20 - 19
	11:47	SJU - Trevor Warner PAT return	22 - 19
	07:15	S1U - Nick Martin 5 vd run (Alexi Johnson kick), 10-75 4:27	29 - 19





GAME 8 - NOV. 1

BETHEL 30 GUSTAVUS 23

St. Peter, Minn. (3,189) Hollingsworth Field 42°, Mostly Sunny

St. Peter, Minn. - The Gustavus Adophus football team suffered a 30-23 loss to Bethel University on Saturday afternoon at Hollingsworth Field. The Royals used a big second half during which they scored 23 unanswered points en route to the seven point victory. Gustavus drops to 6-2 overall and 4-2 in the MIAC, while Bethel improves to 7-1 overall and 6-0 in the MIAC.

In what was a game of two halves, Bethel won the second. Although the Gusties led 13-7 at halftime and then 16-14 after three quarters, Bethel scored 16 points in the fourth quarter to take a 30-23 lead. Although a Gustavus touchdown brought the game to within one score down 30-23 with :24 seconds left in the fourth quarter, the Gusties were unable to recover an onside kick attempt, and Bethel held on for the win.

After shutting down Gustavus's opening two drives of the game, Bethel was the first to put points on the scoreboard at the 3:37 mark of the first quarter. Running back Bridgeport Tusler took a draw, burst through the line and into the second level where he made a pair of defenders miss before getting to the outside and then into the end zone. Tusler was the first of Bethel's three running backs to score a touchdown, finishing the game with 70 yards on 13 carries (5.4 avg.).

Gustavus tied the game early in the second quarter when it put together a 13-play, 59-yard touchdown scoring drive. Running back Luke Martinez (Lenexa, Kan.) took a handoff over the right tackle and plunged into the end zone for the two-yard touchdown. Thomas Schleusener (Rapid City, S.D.) tacked on the extra point and the game was tied at 7-7 with 10:33 left in the second quarter.

On Bethel's ensuing offensive possession, cornerback Michael Hintze (Sr., Brookly Park, Minn.) picked off a pass and returned it 11 yards to the Gustavus 43-yard-line. Gustavus turned Hinte's pick into points less then three minutes later at the 7:14 mark when quarterback Mitch Hendricks (Jr., Bemidji, Minn.) connected with receiver Matt Boyce (Jr., Excelsior, Minn.) in the end zone. Hendricks dropped back to pass, rolled right, and fired to Boyce who broke away from coverage during Hendricks' roll out. Schleusener's extra point was no good, as the Gusties led 13-7 with 7:14 remaining in the first half.

With a six point advantage at the start of the third quarter, Gustavus's defense forced a three-and-out and its offense scored on the next possession. Once the drive stalled at Bethel's nine-yard-line, Schleusener knocked through a 26-yard field goal to put Gustavus on top 16-7 with 8:05 remaining in the frame.

The field goal signified the beginning of what was a 23-point scoring-run by Bethel. With just over six minutes remaining in the third quarter, Bethel's Charles Johnson caught a slant, bounced off a would-be tackler, and then outran everyone to the end zone for a 58-yard touchdown reception. Johnson's score—with Andrew O'Reilly's kick added—cut the lead to 16-14 with 6:29 left in the third.

The Royals scored at the 9:37 mark of the fourth quarter to give them their first lead since the opening quarter and go up to 22-16. Set up by a 49-yard catch by Bryce Marquardt and a 26-yard run by Marshall Klitzke, the Royals capped a six-play, 84-yard drive with a two-yard Klitzek touchdown. Marshall Klitzke finished second on the team in rushing with 75 yards on 14 carries (5.4 avg.).

Following a second straight fourth quarter punt by Gustavus, Bethel stuck in the dagger with 1:57 remaining in the game to extend its lead to 30-16 after a two point conversion. Brandon Marquardt was

the third and final running back to score a touchdown, going in from eight yards away. He paced Bethel's ground game with 87 yards on 13 carries (6.7 avg.). All three Royal running backs averaged more than five yards per carry.

Gustavus brought the afternoon's scoring to a close when Mitch Hendricks found Matt Boyce for the second time in the game. Boyce's touchdown, which came with just :24 seconds left on the clock, brought the score to a final at 30-23 after Schleusener's added kick.

Matt Boyce finished the day with 93 receiving yards on 11 catches to go along with his two touchdowns. With 15 on the season, Matt is now owner of the Gustavus football program's single-season touchdown receptions record. He broke the previous record of 14 held by Ryan Hoaq '03 and set in 2001.

Mitch Hendricks was 25-for-48 for 204 yards with two touchdowns through the air. Gabriel Boyce (Jr., Excelsior, Minn.) also had a good day receiving by catching five passes for 81 yards. Hendricks' counterpart, Erik Peterson, was 8-for-19 for 128 yards with one touchdown pass. His top target was Marquardt who made three catches for 65 yards.

In the end, Bethel's ground attack was the difference. Out of their 376 total yards, the Royals ran for 247. The Gusties threw for 204 yards and ran for 115 for a total of 319 in the game. Luke Martinez led the way on the ground with 100 yards on 30 carries (3.3 avg.).

Field position also played a key factor in this afternoon's game. Gustavus punter Thomas Schleusener punted six times for 235 yards (39.2 avg.) with two downed inside the 20-yard-line. Bethel punter Philip Peterson punted six times for 240 yards (40 avg.) with one downed inside the 20.

Defensively, Gustavus forced two turnovers, which were both interceptions by Michael Hintze. Linebackers Zack Martinez (Jr., Lenexa, Minn.) and Tyler Jakes (So., North Mankato, Minn.) led all defensive players with 12 tackles each. Eight of Martinez's tackles were solo while he also added two tackles for loss.

Quickie Statistics (Final)
Bethel University vs Gustavus Adolphus (Nov 01, 2014 at Saint Peter, MN)

	BU	GAC
Score	30	23
FIRST DOWNS	17	22
RUSHES-YARDS (NET)	48-247	39-115
PASSING YDS (NET)	129	204
Passes Att-Comp-Int	19-8-2	48-25-1
TOTAL OFFENSE PLAYS-YARDS	67-376	87-319
Fumble Returns-Yards	0-0	0-0
Punt Returns-Yards	3-11	1-11
Kickoff Returns-Yards	2-17	3-50
Interception Returns-Yards	1-19	2-35
Punts (Number-Avg)	6-40.0	7-38.7
Fumbles-Lost	2-0	1-0
Penalties-Yards	7-76	2-14
Possession Time	30:20	29:40
Third-Down Conversions	4 of 13	8 of 22
Fourth-Down Conversions	2 of 3	2 of 4
Red-Zone Scores-Chances	2-3	4-5

	Fourth-Down Conversions	2 of 3	2 of 4		
	Red-Zone Scores-Chances	2-3	4-5		
Bethel Universi	ity	Gustavus Adolp	hus		
Rushing	No. Gain Loss Net TD Lg Avg			oss Net TD	
Brandon Marquardt	13 89 2 87 1 25 6.7		30 104	4 100 1	
Marshall Klitzke	14 78 3 75 1 26 5.4		9 31	16 15 0	8 1.7
Bridgeport Tusler	13 73 3 70 1 24 5.4				
Erik Peterson	7 30 14 16 0 12 2.3				
Passing	C-A-I Yds TD Long Sack	Passing	C-A-I	Yds TD Lo	ng Sack
Erik Peterson	8-19-2 129 1 58 1	Mitch Hendricks	25-48-1	204 2	22 1
Receiving	No. Yards TD Long	Receiving	No. Yard	s TD Lone	a
Bryce Marquardt	3 65 0 49	Matt Boyce	11 9	3 2 2	2
Bridgeport Tusler	3 5 0 4	Gabriel Boyce	9 8	1 0 2	1
Charles Johnson	1 58 1 58	Luke Martinez	2 1	0 0	5
Brandon Marquardt	1 1 0 1	George Buchner	1 1	0 0 1	0
Punting	No. Yds Avg Long In20 T	B Punting	No. Yds	Avg Long	In20 TB
Philip Peterson		O Thomas Schleusener	6 235	39.2 53	2 0
		Levi Gibbs	1 36	36.0 36	0 0
Punt Returns	No. Yards TD Long	Punt Returns	No. Yard:	s TD Lond	
Bridgeport Tusler	3 11 0 11	Michael Hintze	1 1		
Kick Returns	No. Yards TD Long	Kick Returns	No. Yard:	s TD Lond	
Brandon Marguard		Drew Fredericksen	2 3		
Matt Mehlhorn	1 0 0 0	Zach Burrington	1 10	6 0 16	5
Tackles	UA-A Total Sacks TFL	Tackles	UA-A Tot	al Sacks	TFL
Zach Eenhuis	6-3 9 0.0 2	Zack Martinez	8-4	12 0.0	2
Matt Mehlhorn	6-2 8 0.0 1	Tyler Jakes	4-8	12 0.0	ō
Ben Wahlquist	5-3 8 0.0 0	Xavier Fust	5-3	8 0.0	1
Josh Treimer	5-1 6 0.0 0	Iker Ortiz Hidalgo	4-0	4 1.0	1
Qtr Time Scoring Play V-H					
1st 03:37	BU - Bridgeport Tusler 24 yd run (Ar				7 - 0
2nd 10:33	GAC - Luke Martinez 2 yd run (Thom	as Schleusener kick), 13	8-59 4:36		7 - 7
07:14	GAC - Matt Boyce 18 vd pass from Mitch Hendrick	(Thomas Schleusener kick failed	1), 8-57 2:19		7 - 13