## GUSTAVUS ADOLPHUS COLLEGE 2014-15 MEN'S HOCKEY GAME NOTES

# 2014-15 GUSTAVUS SCHEDULE

DATE	OPPONENT	TIME/RESU
10/31	Bethel University#	L2
11/2	St. Olaf College#	W 6
11/7	UW-STEVENS POINT	L1-
11/8	UW-STOUT	W 4
11/14	Concordia College*	7:00 p.i
11/15	Concordia College*	2:00 p.i
11/21	Hamline University*	7:00 p.i
11/22	HAMLINE UNIVERSITY*	7:05 p.ı
11/29	LAWRENCE UNIVERSITY	7:05 p.ı
11/30	MARIAN UNIVERSITY	7:05 p.ı
12/5	ST. OLAF COLLEGE*	7:05 p.ı
12/6	St. Olaf College*	7:30 p.i
1/2	WILLIAMS COLLEGE	5:05 p.i
1/9	FINLANDIA UNIVERSITY	8:05 p.ı
	COLLEGE OF ST. SCHOLASTICA	7:05 p.ı
	Augsburg College*	7:05 p.i
	AUGSBURG COLLEGE*	7:05 p.ı
	Saint Mary's University*	7:00 p.i
	SAINT MARY'S UNIVERSITY*	7:05 p.ı
	Saint John's University*	7:00 p.i
	SAINT JOHN'S UNIVERSITY*	7:05 p.ı
	UNIVERSITY OF ST. THOMAS*	7:05 p.ı
	University of St. Thomas*	7:00 p.i
	Bethel University*	7:00 p.i
2/21	<b>BETHEL UNIVERSITY*</b>	7:05 p.ı

HOME GAMES in BOLD FACE CAPS; all times Central \* MIAC game # MIAC Showcase (Blaine, Minn.)

# **GUSTAVUS QUICK FACTS**

Location:	St. Peter, Minnesota
Address:	800 West College Ave.
	St. Peter, MN 56082
Founded:	1862
Enrollment:	2,500
Nickname:	Golden Gusties
School Colors:	Black and Gold
Home Arena:	Don Roberts Ice Rink
Conference:	Minnesota Intercollegiate Athletic
NCAA Affiliation:	NCAA Division III
President:	Rebecca M. Bergman
Athletic Director:	Tom Brown
Assistant Athletic Director	r: Jared Phillips
Athletic Trainer:	Troy Banse
Equipment Manager:	Wayne Norman
<b>Sports Information Direct</b>	or: Ethan Armstrong
<b>Sports Information Gradu</b>	ate Assistant: Nick Hoelmer

### GUSTAVUS ADOLPHUS COLLEGE "Golden Gusties" 2-2-0 Overall

CONCORDIA COLLEGE "Cobbers" 2-2-0 Overall

sports.com/sports/mice/2014-15/boxscores/20141114\_pjkw.xml

## GAME 5

-4

5-3 **-4** 

**I-3** m.

m. m. **m.** m. m.

m. m. m.

m. **m.** 

m.

m.

m. **m.** 

m.

m.

m.

m.

## GAME INFORMATION

DATE: Friday, November 15
<b>TIME:</b> 7:00 p.m.
SITE: Moorhead, Minnesota
ARENA: Moorhead Sports Center
WEB VIDEO: None
LIVE STATS: https://concordiamn.prestor
GAME 6
GAME 0

## **GAME INFORMATION**

DATE: Saturday, November 16 TIME: 2:00 p.m. SITE: Moorhead, Minnesota ARENA: Moorhead Sports Center WEB VIDEO: None LIVE STATS: https://concordiamn.prestosports.com/sports/mice/2014-15/boxscores/20141114\_pjkw.xml

## SETTING THE SCENE

The Gustavus Adolphus men's hockey team will travel to Moorhead, Minnesota for the opening series of its 2014-15 MIAC schedule against the Cobbers of Concordia College.

The Gusties and Cobbers will begin the weekend with a 7:00 p.m. game on Friday, Nov. 14. The two teams will then cap the weekend on Saturday, Nov. 15 with a 2:00 p.m. game. Both contests will be played at the Moorhead Sports Center.

Gustavus heads into league play at 2-2-0 overall after falling to No. 2 UW-Stevens Point 4-1 and defeating UW-Stout 4-3 in overtime last weekend in St. Peter. The Cobbers come in at 2-2-0 overall after falling to UW-River Falls 4-3 and defeating UW-Superior 2-1 last weekend in Moorhead.



YOUTUBE

youtube.com/gustavusathletics





FLICKR flickr.com/photos/gogusties

MEN'S HOCKEY MEDIA CONTACT Sports Information Director: Ethan Armstrong Email: earmstr2@gac.edu • Cell: 320-815-2351 • Office: 507-933-7647

# **14-TIME MIAC CHAMPION**



## STATISTICAL COMPARISON

Gustavus		Concordia		
3.25 (T-1st)	Goals For	3.00 (3rd)		
3.50 (T-8th)	Goals Against	2.50 (T-4th)		
23.1%-3/13 (T-1st)	Power Play	16.7%-2/12 (T-3rd)		
91.7%-11/12 (4th)	Penalty Kill	72.7%-8/11 (T-9th)		
+1 (T-2nd)	Special Teams Net	0 (T-4th)		
17.5 (2nd)	Penalty Minutes	12.6 (6th)		
- Overall per game averages with MIAC rank				

## **THE SERIES**

	VS. CONCORDIA	
All-Time Last Meeting Current Stre	81-26-5 W 3-1 (11/16/13) W - 1	
Record at G	vs. Concordia	200-150-32 20-7-3
Head Coach Record at Co		58-79-21 5-8-1
Last 10 <u>Date</u> 11/16/13 11/15/13 1/26/13 1/25/13 10/27/12 1/28/12 1/27/12 10/29/11 2/5/11	Location Don Roberts Ice Rink Don Roberts Ice Rink Moorhead Sports Center Moorhead Sports Center Fogerty Ice Arena Don Roberts Ice Rink Don Roberts Ice Rink Fogerty Ice Arena	<b>5-5-1</b> <u>Result</u> W 3-1 L 1-3 L 1-3 W 7-4 W 5-1 W 2-0 T 4-4 L 2-3
2/5/11 2/4/11	Moorhead Sport Center Moorhead Sports Center	W 3-1 L 1-9

# **CAREER SCORING VS. CONCORDIA**

Player	Games	Goals	Assists	<b>Points</b>
Andy Pearson	8	0	7	7
Jack Walsh	7	2	0	2
Schyler Adams	4	0	2	2
Blake Schammel	7	0	1	1
Darren Lapic	5	1	0	1
Nate Paulsen	4	0	1	1
Sam Smith	3	0	1	1
Cory Ellis	3	1	0	1
Jared Docken	2	1	0	1
Tyler Lapic	5	0	0	0
Drew Aspinwall	2	0	0	0
Gavin Tufte	2	0	0	0
Sam Majka	2	0	0	0
Blake Barnes	1	0	0	0
Goaltending	Record	Min.	GA	Saves
John McLean	2-2-0	236:20	7	94

### **GAME NOTES**

#### LIVE COVERAGE

Live stats for both Friday and Saturday's games will be produced by Concordia via the link below.

#### Live Stats

https://concordiamn.prestosports.com/sports/mice/2014-15/ boxscores/20141115\_9yl1.xml

#### GUSTAVUS EMBARKS ON 73RD SEASON OF MEN'S HOCKEY

The Gustavus men's hockey team is in its 73rd season of existence. One of the storied programs in collegiate hockey, Gustavus has compiled an all-time record of 851-620-68 overall and 563-424-42 in the MIAC. The Gusties have won 14 MIAC Championships and earned a place in the NCAA Division III Tournament six times, which includes a runner-up finish in 2009.

Gustavus first recognized a men's hockey team in 1937 when then Director of Physical Education George Myrum became interested in the sport and raised the funds to sponsor a team. The Gusties fell to Carleton in their first ever intercollegiate game in 1936. It would take until 1939, the first year Gustavus played on natural ice in the on-campus fieldhouse, for Gustavus to record the first victory in the program's history.

#### GUSTAVUS COACHING STAFF

Head Coach Brett Petersen is in his 15th season at the helm of the Gustavus men's hockey program. Petersen has compiled a 200-150-32 overall record in his 14-plus seasons at Gustavus. His 200 wins at Gustavus ranks second behind legendary coach Don Roberts. He has been named MIAC Coach of the Year twice in his tenure, once in 2001-02 and again in 2009-10.

Within MIAC play, Gustavus holds a record 124-79-21 during the Petersen era. The Gusties have earned a trip to the MIAC Playoffs 13 straight seasons and have advanced to the MIAC Playoff Championship a total of six times under Petersen. Since the turn of the century, Gustavus has qualified for the NCAA Division III Tournament three times in 2009, 2010, and 2012. The Gusties advanced all the way to the NCAA Championship in 2009 where they fell to Neumann 4-1 at Herb Brooks Arena in Lake Placid, N.Y.

Petersen, a Roseville, Minn. native, received his Bachelor of Science degree in business administration from the University of Denver in 1992 and his Master of Science degree in athletic administration in 2000 from St. Cloud State.

Former men's hockey standout David Martinson is in his third season as the assistant men's hockey coach at Gustavus. A 2010 graduate and one of the most decorated hockey players to don a three crowned sweater, Martinson is a native of St. Louis Park, Minn. After being named the MIAC Player of the Year and earning All-America honors twice during his playing career, Martinson continued his education at the Bowling Green State University where he served as a graduate assistant for the men's hockey team. In the fall of 2012, David received his masters of education in sport administration.

#### CONCORDIA COACHING STAFF

Concordia coach Chris Howe was hired in the spring of 2008 and became only the third Concordia men's hockey coach in the past 40 years. Before coming to Concordia Howe spent the previous five seasons as the top assistant at St. John's University. Before going to Saint John's, Howe served as a volunteer assistant coach for St. Cloud State University under head coach Craig Dahl. A native of St. Cloud, Minn., Howe received his bachelor's degree in social studies and secondary education from Saint John's University in 1999.

Chris Howe is assisted by Erick Galt (Concordia-Moorhead '12) and Michael Benedict (Concordia-Moorhead '13).

#### AROUND THE GLOBE

Gustavus's 2014-15 roster features 28 players from six different states and one player from Canada. Within the United States, Minnesota (22), Alaska (1), California (1), North Dakota (1), Oklahoma (1), and Vermont (1) are represented by 27 players. Outside the U.S., the Canadian province of British Columbia is home to Sam Smith.

#### PRIOR EXPERIENCE

All 28 players on Gustavus's roster previously played junior hockey before beginning their collegiate careers. Thirteen of this year's Gusties are alums of the North American Hockey League (NAHL), while four played in the Superior International Junior Hockey League (SIJHL). The Eastern Junior Hockey League (EJHL), North American Tier III Hockey League (NA3HL), and Western States



## **GUSTAVUS HOCKEY FACTS**

2013-14 Record:	16-7-4
2013-14 MIAC Record/Finish:	12-3-1/Second
All-Time Record:	851-620-68
All-Time MIAC Record:	563-424-42
MIAC Championships :	14
Lettermen Returning/Lost:	19/8
All-MIAC Honorees Returning/Lost:	3/1

# **GUSTAVUS' RECORD WHEN...**

At home	1-1-0
On the road	1-1-0
Neutral Site	1-1-0
GAC scores 4 or more goals	2-0-0
GAC scores 3 goals	0-0-0
GAC scores 2 or fewer goals	0-2-0
GAC scores first	1-0-0
Opponent scores first	1-2-0
GAC leads after 1st period	0-0-0
Opponent leads after 1st period	1-2-0
Tied after 1st period	1-0-0
GAC leads after 2nd period	1-0-0
Opponent leads after 2nd period	0-2-0
Tied after 2nd period	1-0-0
Games decided by one goal	1-0
Games decided by two goals	0-1
Games decided by three goals	1-1
Games decided by four or more	0-0
GAC scores on the power play	1-2-0
GAC scoreless on the power play	1-0-0
GAC scores two or more PP goals	0-0-0
GAC outshoots opponent	1-2-0
GAC outshot by opponent	1-0-0
Shots equal	0-0-0
Friday	1-1-0
Saturday	0-1-0
Sunday	1-0-0
In October	0-1-0
In November	2-1-0
In December	0-0-0
In January	0-0-0
In February	0-0-0
In March	0-0-0
Following a win	0-1-0
Following a loss	2-0-0
Following a tie	0-0-0

### **GAME NOTES**

Hockey League (WSHL) are each represented by two players. The United States Hockey League (USHL), British Columbia Hockey League (BCHL), Central Canada Hockey League (CCHL), American West Hockey League (AWH L), and Minnesota Junior Hockey League (MNJHL) were all home to one future Gustie.

#### CAPTAIN'S LOG: 2014-15

The 2014-15 Gustavus men's hockey team is led by senior captains Jack Walsh (Mahtomedi, Minn.) and Tyler Lapic (New Prague, Minn.). In the 72-year history of Gustavus men's hockey, Walsh and Lapic are the 87th and 88th student-athletes to earn the right of wearing a "C" on their Gustavus sweater. Jack Walsh is the program's first two-time captain since Ross Ring-Jarvi '12 served during the 2010-11 and 2011-12 seasons.

#### SENIOR LEADERSHIP

110

Eight student-athletes embark on their fourth and final season on the Gustavus men's hockey team. Sam Smith (Vancouver, B.C), Jack Walsh, Tyler Lapic, Schyler Adams (New Prague, Minn.), Nate Paulsen (La Habra, Calif.), Andy Pearson (Burnsville, Minn.), Cory Ellis (St. Paul, Minn.), and Blake Schammel (Red Wing, Minn.) make up this year's Golden Gustie seniors. All eight have been significant contributors to the program since coming to campus in the fall of 2011.

#### LETTERWINNERS AND FRESH FACES

Brett Petersen returned 20 letterwinners from a 2013-14 squad that went 16-7-4 overall (12-3-1 MIAC) and advanced to the MIAC Playoff Championship for the third consecutive season. To go along with his 20 returners, coach Petersen welcomes eight new players to the team. Five of the eight fresh faces are frosh while the other three spent last season on Gustavus's junior varsity team. This season's rookies include Jake McCann (Shoreview, Minn.), Jake Bushey (Duluth, Minn.), Conor Deal (Anchorage, Alaska), Tim Donohue (Bloomington, Minn.), and Isaak Tjaden (Eagan, Minn.), Sophomores Cameron Jackson (Lakeville, Minn.), Matt Petersen (Center City, Minn.), and Mason Wyman (Burnsville, Minn.) moved up to varsity after a season on JV. McCann, Deal, Donohue, and Wyman are forwards, Bushey, Jackson, and Petersen are defenseman, and Tjaden is a goaltender.

#### THE LONG AND WINDING ROAD

To go along with the team's standard 16 Minnesota Intercollegiate Athletic Conference contests, this season's long and winding schedule features nonconference games against teams belonging to the MIAC, WIAC, NCHA, and NESCAC. In addition to non-league games against conference foes Bethel and St. Olaf this weekend at the MIAC Showcase, Gustavus will face UW-Stevens Point (Nov. 7) and UW-Stout (Nov. 8) of the WIAC, Lawrence (Nov. 29), Marian (Nov. 30), Finlandia (Jan. 9), and St. Scholastica (Jan. 10) of the NCHA, and Williams (Jan. 2) of the NESCAC. The Gusties will play 13 of its games at home at Don Roberts Ice Rink including non-conference bouts against Lawrence and Marian in the MIAC/ NCHA Thanksgiving Showdown Nov. 29 and Nov. 30.

#### THE SERIES

This weekend's games will be the 103rd and 104th meetings between Gustavus and Concordia in men's hockey. The Gusties hold the advantage in the all-time series with a record of 81-26-5.

In last year's series on Nov. 15-16 at Don Roberts Ice Rink, Concordia picked up a 3-1 win on Friday night, and Gustavus bounced back with a 3-1 victory on Saturday afternoon.

#### ABOUT LAST WEEKEND

The Gustavus men's hockey team played host to a pair of WIAC opponents last weekend in its final non-conference games before embarking on league play. The Gusties went 1-1 over the weekend with a 4-1 loss to No. 2 UW-Stevens Point on Friday night and a 4-3 overtime victory over UW-Stout on Saturday night.

In Friday night's game, UW-Stevens Point scored three unanswered goals - one in the first period and two in the second - to jump out to a 3-0 lead by the second intermission. Although the Gusties cut the lead to 3-1 with a Jake Bushey goal at the 6:18 mark of the third, the Pointers shut down the home club for the remainder of the game and added an empty net goal with :59 seconds remaining. Erik Johnson suffered the loss in what was his first start at Don Roberts Ice Rink. He allowed three goals and made 23 saves.

The weekend finale against UW-Stout had a little bit of everything. From ejections to short-handed goals, from sprawling saves to an overtime winner, it was all there. The back-and-forth began at the 16:02 mark of the first period when Tyler Lapic scored his first goal of the season on a short-handed breakaway. UW-Stout answered less than two minutes later with a goal to tie the game at 1-1 heading into



## 2014–15 MIAC STANDINGS

SCHOOL	POINTS	MIAC	<b>OVERALL</b>
Augsburg	6	2-0-0	3-1-0
St. Thomas	4	1-0-1	1-1-2
Saint Mary's	2	0-1-1	1-2-1
Saint John's	0	0-0-0	2-0-2
Concordia	0	0-0-0	2-2-0
Gustavus	0	0-0-0	2-2-0
Hamline	0	0-0-0	2-2-0
St. Olaf	0	0-0-0	1-3-0
Bethel	0	0-2-0	2-2-0

## **AROUND THE MIAC**

#### Friday, Nov. 14

St. Thomas at UW-Stevens Point | 7:00 p.m. Gustavus at Concordia | 2:00 p.m. Gustavus at Concordia | 7:00 p.m. UW-River Falls at Bethel | 7:00 p.m. Saint Mary's at Bethel | 7:00 p.m. Saint Mary's at UW-Superior | 7:00 p.m. Hamline at UW-Superior | 7:00 p.m. Hamline at UW-Eau Claire | 7:00 p.m. Augsburg at UW-River Falls | 7:05 p.m. Augsburg at UW-Stout | 7:30 p.m. Saint John's at St. Olaf | 7:30 p.m.

Saturday, Nov. 15

St. Olaf at Saint John's | 7:00 p.m. Bethel at UW-Eau Claire | 7:00 p.m. Saint Mary's at UW-Stevens Point 7:00 p.m. St. Thomas at UW-Stout | 7:30 p.m.

## **USCHO.COM DIII MEN'S POLL**

No.	Team	Record	Points	Last Poll
1	St. Norbert(20)	4-0-0	300	1
2	Oswego	3-0-0	285	3
3	Norwich	2-0-0	248	5
4	Adrian	4-0-0	231	6
5	Plattsburgh	3-0-0	211	7
6	Wisconsin-Stevens Point	2-1-0	202	2
7	Babson	3-0-0	181	8
8	St. Scholastica	4-0-0	139	11
9	Wisconsin-Eau Claire	1-0-1	123	10
10	Trinity	0-0-0	119	9
11	Geneseo	2-2-0	94	4
12	Massachusetts-Boston	4-0-0	76	15
13	Bowdoin	0-0-0	57	13
14	Wisconsin-River Falls	2-0-0	50	NR
15	Saint John's	2-0-2	27	NR

## D3HOCKEY.COM DIII PRESESON POLL

No.	Team	Points	Last Poll
1	St. Norbert (20)	300	1
2	UW-Stevens Point	271	2
2 3	Oswego State	262	3
4	Geneseo State	220	4
4 5	St. Thomas	190	6
6	Adrian	179	5
7	Trinity (Conn.)	167	11
8	Norwich	145	8
9	Plattsburgh State	142	10
10	UW-Eau Claire	129	9
11	Babson	124	7
12	Elmira	43	14
13	Bowdoin	41	12
14	Utica	30	13
15	Hobart	29	NR

### **GAME NOTES**

the first intermission. After Jake Bushey scored to put Gustavus up 2-1 at 4:01 of the second, UW-Stout responded right back with a goal to tie the game at 2-2 at the 7:15 mark. The Gusties got their second short-handed goal of the night from Drew Aspinwall at the 16:07 mark of the second and carried a 3-2 lead into the final period. Although UW-Stout was able to tie the game (3-3) at 7:14 of the third period, Gustavus's Gavin Tufte had the answer in overtime. With just :35 seconds remaining in the overtime session. Tufte accepted a pass from Tyler Lapic in front of the crease and put away a game-winning backhand. Gustavus outshot the Blue Devils 41-35, as Erik Johnson earned the win after making 41 saves.

#### PETEY GETS 200

Gustavus men's hockey coach Brett Peterson earned his 200th career win on Saturday in a 4-3 overtime victory over UW-Stout at Don Robert's Ice Rink. The victory makes Peterson just the sixth coach in the history of the MIAC to reach 200 career wins. He joins a select club made up of Don Roberts (Gustavus, 515-278-25), Terry Krypek (St. Thomas, 418-197-46), Don Olson (Saint Mary's, 377-399-41), Ed Saugestad (Augsburg, 351-275-18) and John Harrington (Saint John's, 241- 142-31). Petersen is now 200-150-32 during his Gustavus tenure and is the 47th coach in Division III history to amass 200 career victories.

#### ABOUT THE COBBERS

The Concordia men's hockey team was also in non-conference action at home against members of the WIAC last weekend in Moorhead. The Cobbers suffered a 4-3 loss to UW-River Falls on Friday night before defeating UW-Superior 2-1 on Saturday afternoon.

Concordia heads into the weekend ranked third in the MIAC in scoring (3.0 gpg) and fourth in defense (2.50 gaa).

Freshman forward Jon Grebosky is off to a fast start in his first season of collegiate hockey with five points off an MIAC-best four goals and one assist. Junior forward Jordie Bancroft (3G, 1A), senior forward Andrew Deters (1G, 3A), sophomore forward Jordan Christianson (1G, 3A), and sophomore forward Garrett Hendrickson (1G, 3A) all sit next in line with four points each.

Although sophomore goaltender Jordyn Kaufer suffered the loss on Friday night after allowing all four goals and making 20 saves, he enters the weekend with three starts under his belt and a record of 1-2-0. Kaufer carries a goals against average of 2.68 and a save percentage of .909. Freshman goalie Alex Reichle earned the win in his first career start on Saturday against UW-Superior after stopping 21-of-22 shots.

#### BUSHEY OFF TO FAST START

Gustavus rookie blueliner Jake Bushey continued his goal-scoring tear last weekend with goals against both UW-Stevens Point and UW-Stout. Currently riding a three-game goal-streak during which he has tallied five points (4G, 1A), Bushey heads into conference play ranked second overall and first amongst defensemen in scoring. He also leads the league in power play goals with twoboth of which came last weekend.

#### THE DAWNING OF LEAGUE PLAY

Both Gustavus and Concordia will begin MIAC play this weekend in Moorhead. Since the turn of the century, Gustavus is 7-6-1 in the opening game of its conference season. There are no trends to be found over opening weekend of conference play as Gustavus is 7-6-1 on Friday and 8-5-1 on Saturday. The Gusties and Cobbers opened their respective league schedules with a split against each other last season.

#### SHORTIES

The Gusties not only killed all six of their opponents power plays (3-3 vs. UW-SP, 3-3 vs. UW-Stout) last weekend, but they also benefitted from a pair of shorthanded goals scored by Tyler Lapic and Drew Aspinwall in Saturday night's win over the Blue Devils. Since the 2000-01 season, Gustavus has scored two shorthanded goals in a single game just four times. The Black and Gold notched two shorties in a 6-6 tie against Lawrence on Nov. 29, 2013, a 5-3 loss against Augsburg on Nov. 1, 2009, and a 7-5 loss against Bethel on Feb. 28, 2006.

#### MOVEMBER MOVEMENT IN FULL SWING

The Gustavus hockey team is currently in the midst of Movember, a global event that helps raise vital awareness and funds for men's health issues, specifically prostate and testicular cancer initiatives. Movember is the global men's health charity encouraging men to grow and women to support the Mo (moustache) for the 30 days of November. Through the power of the moustache, awareness and funds are raised for men's health to combat prostate and testicular cancer.

### **GUSTAVUS ADOLPHUS MEN'S HOCKEY - GAME NOTES - NOVEMBER 14-15**



### HEAD COACH BRETT PETERSEN

#### 15th Season 200-150-32 at Gustavus Office: 507-933-7615 Email: bpeters4@gustavus.edu

Brett Petersen is in his 15th season as the head coach of the Gustavus Adolphus men's hockey team.

The 2013-14 Gustavus men's hockey team posted its best finish in the conference standings since the 2009-10 season and made it back to the MIAC Playoff Championship for the third straight year after what was the team's seventh consecutive winning season. Gustavus finished second in the MIAC with 38 points after going 12-3-1 within conference play. After defeating Saint John's 3-2 in the MIAC Playoff Semifinals at Don Roberts Ice Rink, the Gusties saw their season end with a 2-1 loss to St. Thomas in front of a capacity crowd at the St. Thomas Ice Arena in the MIAC Playoff Championship. Head Coach Brett Petersen's club finished the year 16-7-4 overall, reaching the 15-win mark for the sixth straight season.

Gustavus had a strong showing in the MIAC's postseason awards last season with three players taking home all-conference honors. Gusties featured on the 20-player All-Conference Team included senior forward Corey Leivermann (North Mankato, Minn.), sophomore goaltender John McLean (Eagan, Minn.), and senior forward Adam Smyth (Burnsville, Minn.). Smyth earned all-conference marks for the second straight year, while Leivermann and McLean were both first time recipients. Corey Leivermann shared the MIAC scoring title after scoring 19 points off a league-leading 12 goals and seven assists inside conference play.

In his 15-plus seasons behind the Gustavus bench, Petersen has compiled a 200-150-32 overall record. His 200 wins at Gustavus ranks second behind legendary coach Don Roberts. He has been named MIAC Coach of the Year twice, once in 2001-02 after helping the Gusties make the jump from ninth place the year before to a second place finish in the conference, and again in 2009-10 after leading the Gusties to their first MIAC Title since 1993. While at Gustavus, Petersen has worked with 18 All-Conference players, three MIAC Player of the Year recipients, eight AHCA All-Americans and one National Player of the Year (David Martinson, 2010).

Within MIAC play, Gustavus holds a record 124-79-21 during the Petersen era. The Gusties have earned a trip to the MIAC Playoffs 13 straight seasons and have advanced to the MIAC Playoff Championship a total of six times under Petersen. Since the turn of the century, Gustavus has qualified for the NCAA Division III Tournament three times in 2009, 2010, and 2012. The Gusties advanced all the way to the NCAA Championship in 2009 where they fell to Neumann 4-1 at Herb Brooks Arena in Lake Placid, N.Y.

Petersen, a Roseville, Minnesota native, started his coaching career with the St. Paul Vulcans of the United States Hockey League (USHL) from 1992-1994. He was named assistant coach at St. Cloud State University of the Western Collegiate Hockey Association (WCHA) in the spring of 1994. During his six years at St. Cloud State, he coordinated the recruiting process for head coach Craig Dahl, while also being closely involved with practice planning, player development and bench coaching.

In the classroom, Petersen received his Bachelor of Science degree in business administration from the University of Denver in 1992 and his Master of Science degree in athletic administration in 2000 from St. Cloud State. He was a four-year letter winner in hockey while at Denver and was named to the WCHA All-Academic team for three years. Petersen served as the team's assistant captain during his junior and senior seasons.

Petersen had the opportunity to represent USA Hockey on several difference occasions during his playing career including the U.S. Olympic Festival in Oklahoma City in 1990 and the World University Games in Sapporo, Japan in 1991. He was drafted by the Calgary Flames of the National Hockey League (NHL), but did not play professional hockey.

Along with this coaching duties at Gustavus, Petersen's responsibilities include managing Lund Arena, the College's multi-purpose facility that houses the ice sheet from October through March for team practices and games. The facility is then used for physical education classes, concerts and conventions the rest of the year.

Brett lives in St. Peter with his wife, Linda, and their daughters, Katherine and Natalie.

THE PETERSEN FILE					
Hometown	Coaching	Year	Overall	MIAC	<b>Finish</b>
• Roseville, Minnesota	• 1992-94 - Assistant Coach, St. Paul Vulcans (USHL)	2000-01 2001-02 2002-03	6-16-3 14-9-4 14-12-1	3-11-2 9-4-4 8-7-1	9th 2nd 4th
Education • Bachelor's Degree: Business	• 1994-00 - Assistant Coach, St. Cloud State (WCHA)	2002-05 2003-04 2004-05	12-11-3 10-14-1	9-5-2 7-8-1	3rd T-5th
Administration (Denver `92) • Master's Degree: Sport Administration	Coaching Awards	2005-06 2006-07 2007-08	14-11-1 11-13-2 13-12-1	9-7-0 9-6-1 10-6-0	5th 5th 4th
(St. Cloud State `00)	• MIAC Coach of the Year - 2002, 2010	2008-09 2009-10	19-11-0 20-7-2	10-6-0 12-2-2	T-2nd 1st
Family • Wife, Linda; daughters Katherine and	NCAA Appearances • 2009, 2010, 2012	2010-11 2011-12 2012-13	15-10-2 17-7-5 17-8-3	8-6-2 8-5-3 9-5-2	T-4th 2nd 4th
Natalie.	MIAC Titles	2012-15 2013-14 <u>2014-15</u>	16-7-4 2-2-0	12-3-1 0-0-0	2nd
	• 2010	TOTALS	200-150-32	124-79-21	



## GUSTAVUS ADOLPHUS MEN'S HOCKEY - GAME NOTES - NOVEMBER 14-15



### **GAME 2014-15 GUSTAVUS TEAM SUPERLATIVES**

**Largest Margin of Victory:** 3, 6-3 win vs. St. Olaf (Nov. 2)

**Largest Margin of Defeat:** 3, 4-1 loss to UW-Stevens Poin (Nov. 7)

Most Goals, Game: 6, 6-3 win vs. St. Olaf (Nov. 2)

**Most Goals, 1st Period:** 1 (2x), most recent 4-3 win vs. UW-Stout (Nov. 8)

Most Goals, 2nd Period: 3, 6-3 win vs. St. Olaf (Nov. 2)

Most Goals, 3rd Period: 3, 6-3 win vs. St. Olaf (Nov. 2)

**Most Goals Allowed, 1st Period:** 3, 4-2 loss vs. Bethel (Oct. 31)

**Most Goals Allowed, 2nd Period:** 2 (2x), 4-1 loss vs. UW-Stevens Point (Nov. 7)

**Most Goals Allowed, 3rd Period:** 1 (3x), most recent 4-3 win vs. UW-Stout

Most Shots, Game: 41, 4-3 win vs. UW-Stout (Nov. 8)

Most Shots, 1st Period: 15, 4-2 loss vs. Bethel (Oct. 31)

Most Shots, 2nd Period: 13, 6-3 win vs. St. Olaf (Nov. 2)

**Most Shots, 3rd Period:** 11 (3x), most recent 4-3 win vs. UW-Stout (Nov. 8)

Most Shots, OT: 7, 4-3 win vs. UW-Stout (Nov. 8)

Most Shots Allowed, Game: 35, 4-3 win vs. UW-Stout (Nov. 8) **Most Shots Allowed, 1st Period:** 13, 4-3 win vs. UW-Stout (Nov. 8)

**Most Shots Allowed, 2nd Period:** 14, 4-2 loss vs. Bethel (Oct. 31)

**Most Shots Allowed, 3rd Period:** 12, 4-3 win vs. UW-Stout (Nov. 8)

Most Shots Allowed, OT: 0, 4-3 win vs. UW-Stout (Nov. 8)

Fewest Shots, Game: 25, 6-3 win vs. St. Olaf (Nov. 2)

Fewest Shots, Regulation Period: 4, first period of 6-3 win vs. St. Olaf (Nov. 2)

Fewest Shots, 1st Period: 4, 6-3 win vs. St. Olaf (Nov. 2)

Fewest Shots, 2nd Period: 8, 4-2 loss vs. Bethel (Oct. 31)

**Fewest Shots, 3rd Period:** 8, 4-2 loss vs. Bethel (Oct. 31)

Fewest Shots, OT: N/A

Fewest Shots Allowed, Game: 28, 6-3 win vs. St. Olaf (Nov. 2)

Fewest Shots Allowed, Regulation Period: 7 (3x), most recent second period of 4-1 loss vs. UW-Stevens Point (Nov. 7)

**Fewest Shots Allowed, 1st Period:** 10 (2x), most recent 6-3 win vs. St. Olaf (Nov. 2)

**Fewest Shots Allowed, 2nd Period:** 7 (2x), 4-1 loss vs. UW-Stevens Point

Fewest Shots Allowed, 3rd Period: 7, 4-2 loss vs. Bethel (Oct. 31)

Fewest Shots Allowed, OT: 0, 4-3 win vs. UW-Stout (Nov. 8)

Most PIM, Game: 42, 4-3 win vs. UW-Stout (Nov. 8)

Most Opponent PIM, Game: 55, 4-3 win vs. UW-Stout (Nov. 8)

Most Combined PIM: 76, 4-3 win vs. UW-Stout (Nov. 8)

**Fewest PIM, Game**: 4, 6-3 win vs. St. Olaf (Nov. 2)

**Fewest Opponent PIM, Game:** 6 (2x), most recent 6-3 win vs. St. Olaf (Nov. 2)

Fewest Combined PIM, Game: 10, 6-3 win vs. St. Olaf (Nov. 2)

**Most PPG, Game:** 1 (3x), most recent 4-3 win vs. UW-Stout (Nov. 8)

**Best PP, Game:** 1-3 (2x), most recent 4-3 win vs. UW-Stout

**Most PP Opportunities, Game:** 4, 4-1 loss vs. UW-Stevens Point (Nov. 7)

Best PK: 5-5, 4-2 loss vs. Bethel (Oct. 31)

Most Opponent PPG, Game: N/A

Most Opponent PP Opportunities, Game: 5, 4-2 loss vs. Bethel (Oct. 31)

**Best Opponent PK:** 3-3, 4-1 loss vs. UW-Stevens Point (Nov. 7)



### 2014-15 GUSTAVUS MEN'S HOCKEY ROSTER

<u>NO.</u>	NAME	YR	<u>P0S</u>	<u>HGT</u>	<u>WGT</u>	<b>HOMETOWN</b>	HIGH SCHOOL	LAST TEAM
1	John McLean	Jr.	G	6-8	220	Eagan, Minn.	Minehaha Academy	Wisconsin Wilderness (SIJHL)
2	Sam Smith	Sr.	D	5-11	205	Vancouver, B.C.	Flower Mound	Texas Valley Sr. Warriors (EJHL)
3	Jared Docken	So.	D	5-10	175	Northfield, Minn.	Northfield	Brookings Blizzard (NAHL)
4	Jack Walsh <sup>C</sup>	Sr.	F	6-3	200	Mahtomedi, Minn.	Mill-Murray	Austin Bruins (NAHL)
5	Drew Aspinwall	So.	D	6-1	195	Maple Grove, Minn.	Maple Grove	Fresno Monsters (NAHL)
6	Tyler Lapic <sup>C</sup>	Sr.	F	6-2	200	New Prague, Minn.	New Prague	Wisconsin (WCHA)
7	Schyler Adams	Sr.	F	5-9	185	New Prague, Minn.	New Prague	Owatonna Express (NAHL)
9	Jake McCann	Fr.	F	5-9	165	Shoreview, Minn.	Roseville	Minot Minotauros (NAHL)
10	Gavin Tufte	Jr.	F	6-0	220	Blaine, Minn.	Blaine	UW-Stout (WIAC)
11	Jake Bushey	Fr.	D	6-0	180	Duluth, Minn.	Duluth Marshall	Fairbanks Ice Dogs (NAHL)
12	Conor Deal	Fr.	F	5-11	185	<mark>Anch</mark> orage, Alaska	Polaris K-12 School	Kenai River Brown Bears (NAHL)
13	Cameron Jackson	So.	D	6-1	190	Lakeville, Minn.	Lakeville South	Fort Frances Lakers (SIJHL)
14	Tim Donohue	Fr.	F	5-11	195	Bloomington, Minn.	Jefferson	Minot Minotauros (NAHL)
15	Matt Petersen	So.	D	5-11	180	Center City, Minn.	Chisago Lakes	Granite City Lumberjacks (NA3HL)
16	Darren Lapic	Jr.	F	6-2	210	<mark>New Prague,</mark> Minn.	New Prague	Odessa Jackalopes (NAHL)
17	Sam Akins	So.	F	6-2	205	St <mark>owe, Vt</mark>	Northwood	Dallas Ice Jets (WSHL)
18	Colin Hernon	Fr.	F	5-11	<mark>18</mark> 0	Bloo <mark>mington, Min</mark> n.	Jefferson	Minnesota Magicians (NAHL)
19	Sam Majka	So.	F	6-0	190	Wayz <mark>ata, Minn.</mark>	Wayzata	Coquitlam Express (BCHL)
20	Nate Paulsen	Sr.	D	6 <mark>-2</mark>	195	La Habr <mark>a, Calif.</mark>	La Habra	Wisconsin Wilderness (SIJHL)
21	Mason Wyman	So.	F	6-3	210	Burnsville, Minn.	Burnsville	Minnesota Flying Aces (NA3HL)
22	Andy Pearson	Sr.	F	5-10	180	Burnsville, M <mark>inn.</mark>	Burnsville	Alaska Avalanche (NAHL)
23	Blake Barnes	So.	D	5-11	175	Broken Arrow <mark>, Okla.</mark>	Shattuck-St. Mary's	Texas Valley Sr. Warriors (EJHL)
24	Cory Ellis	Sr.	F	<mark>6</mark> -2	215	St. Paul, Minn.	<mark>St. Pa</mark> ul Johnson	Austin Bruins (NAHL)
25	Ross Kovacs	So.	D	6-3	215	Dickinson, N.D.	Dickinson	Hawkesbury Hawks (CCHL)
26	Blake Schammel	Sr.	F	5-10	190	Red Wing, Minn.	Red Wing	Bismarck Bobcats (NAHL)
27	Joncarlo Westerlund	So.	F	5-11	185	Baudette, Minn.	Lake of the Woods	Dallas Ice Jets (WSHL)
30	Isaak Tjaden	Fr.	G	5-9	155	Eagan, Minn.	Northfield	Billings Bulls (AWHL)
35	Erik Johnson	So.	G	6-1	180	Rice, Minn.	Sauk Rapids-Rice	Rochester Ice Hawks (MNJHL)


### HEAD COACH: Brett Petersen (15th Season)

ASSISTANT COACH: David Martinson

C: Denotes Captain



## 2014-15 GUSTAVUS MEN'S HOCKEY PRONUNCIATION GUIDE



**FRONT ROW (L TO R)** | Erik Johnson, Andy Pearson, Sam Smith, Nate Paulsen, Tyler Lapic, Jack Walsh, Cory Ellis, Blake Schammel, Schyler Adams, John McLean

**SECOND ROW (L TO R) |** Head Coach Brett Petersen, Cameron Jackson, Darren Lapic, Ross Kovacs, Mason Wyman, Sam Akins, Gavin Tufte, Drew Aspinwall, Sam Majka, Isaak Tjaden, Assistant Coach David Martinson

**TOP ROW (L TO R)** Student Manager Andy Regner, Jake McCann, Joncarlo Westerlund, Coin Hernon, Blake Barnes, Jake Bushey, Tim Donohue, Matt Petersen, Conor Deal, Jared Docken

## **PRONUNCIATION GUIDE**

- 7 Schyler Adams (SKY-ler)
- 10 Gavin Tufter (TUFF-tee)
- 11 Jake Bushey (BUSH-ie)
- 14 Tim Donohue (DONNA-hue)
- 17 Sam Akins (A (as in acorn)-kins)
- 25 Ross Kovacs (COE-vacks)
- 19 Sam Majka (MAY-kuh)
- 21 Mason Wyman (WHY-man)
- 25 Ross Kovacs (COE-vacks)
- 26 Blake Schammel (SHAM-el)
- 30 Isaak Tjaden (CHAY-den) (CH as in church)



### 2014-15 INDIVIDUAL GAME HIGHS



No. 1 John McLean Fewest Goals: N/A Most Saves: N/A Most Minutes: N/A Winning-Streak: N/A

No. 2



## <u>No. 5</u>

Drew Aspinwall Goals: 1, Nov. 8 vs. UW-Stout Assists: 2, Nov. 2 vs. St. Olaf Points: 2, Nov. 2 vs. St. Olaf Plus/Minus: +1, 2, Nov. 2 vs. St. Olaf PIM: 2, Oct. 31 vs. Bethel Shots On Goal: 4, Oct. 31 vs. Bethel



Sam Smith Goals: N/A Assists: N/A Points: N/A Plus/Minus: +2, Nov. 8 vs. UW-Stout PIM: 2 (3x), Nov. 8 vs. UW-Stout Shots On Goal: 3, Nov. 8 vs. UW-Stout



No. 6 Tyler Lapic Goals: 1, Nov. 8 vs. UW-Stout Assists: 1, Nov. 2 vs. St. Olaf Points: 2, Nov. 8 vs. UW-Stout Plus/Minus: +1, Nov. 8 vs. UW-Stout PIM: 4, Nov. 7 vs. UW-Stevens Point Shots On Goal: 2 (2x), last Nov. 8 vs. UW-Stout



No. 3 Jared Docken Goals: N/A Assists: 1, Nov. 8 vs. UW-Stout Points: 1, Nov. 8 vs. UW-Stout Plus/Minus: +1 (3x), last Nov. 8 vs. UW-Stout PIM: 2, Nov. 7 vs. UW-Stevens Point Shots On Goal: 4, Nov. 8 vs. UW-Stout



No. 7 Schyler Adams Goals: N/A Assists: N/A Points: N/A Plus/Minus: N/A PIM: N/A Shots On Goal: N/A

No. 9



No. 4 Jack Walsh Goals: N/A Assists: 1, Nov. 8 vs. UW-Stout Points: 1, Nov. 8 vs. UW-Stout Plus/Minus: +1, Nov. 2 vs. St. Olaf PIM: N/A Shots On Goal: 2, Nov. 2 vs. St. Olaf



Jake McCann Goals: N/A Assists: 1, Nov. 2 vs. St. Olaf Points: 1, Nov. 2 vs. St. Olaf Plus/Minus: +1, Nov. 2 vs. St. Olaf Shots On Goal: 1 (2x), last Nov. 8 vs. UW-Stout



### 2014-15 INDIVIDUAL GAME HIGHS



No. 10 Gavin Tufte Goals: 1 (2x), Nov. 8 vs. UW-Stout Assists: 1, Nov. 2 vs. St. Olaf Points: 2, Nov. 2 vs. St. Olaf Plus/Minus: +2, Nov. 2 vs. St. Olaf PIM: 2, Nov. 8 vs. UW-Stout Shots On Goal: 4 (2x), Nov. 8 vs. UW-Stout



### <u>No. 14</u>

Tim Donohue Goals: N/A Assists: 1, Nov. 2 vs. St. Olaf Points: 1, Nov. 2 vs. St. Olaf Plus/Minus: +1, Nov. 2 vs. St. Olaf PIM: 2 (3x), last Nov. 8 vs. UW-Stout Shots On Goal: 3, Oct. 31 vs. Bethel



No. 11 Jake Bushey Goals: 2, Nov. 2 vs. St. Olaf Assists: 1, Nov. 2 vs. St. Olaf Points: 3, Nov. 2 vs. St. Olaf Plus/Minus: 0, Nov. 2 vs. St. Olaf PIM: 15, Nov. 8 vs. UW-Stout Shots On Goal: 5, Nov. 8 vs. UW-Stout



No. 15 Matt Petersen Goals: N/A Assists: N/A Points: N/A Plus/Minus: N/A PIM: N/A Shots On Goal: N/A



No. 12 Conor Deal Goals: 1, Oct. 31 vs. Bethel Assists: 1, Nov. 2 vs. St. Olaf Points: 1 (2x), last Nov. 2 vs. St. Olaf Plus/Minus: +2, Nov. 2 vs. St. Olaf PIM: 2 (2x), Nov. 7 vs. UW-Stevens Point Shots On Goal: 4, Oct. 31 vs. Bethel



No. 16 Darren Lapic Goals: N/A Assists: 1 (2x), last Nov. 7 vs. UW-Stevens Point Points: 1 (2x), last Nov. 7 vs. UW-Stevens Plus/Minus: 0 (2x), last Nov. 8 vs. UW-Stout PIM: 15, Nov. 8 vs. UW-Stout Shots On Goal: 3 (2x), last Nov. 7 vs. UW-Stevens Point



No. 13 Cameron Jackson Goals: 1, Nov. 2 vs. St. Olaf Assists: N/A Points: 1, Nov. 2 vs. St. Olaf Plus/Minus: +3, Nov. 2 vs. St. Olaf PIM: N/A Shots On Goal: 2, Nov. 2 vs. St. Olaf



Sam Akins Goals: N/A Assists: N/A Points: N/A Plus/Minus: +1, Nov. 2 vs. St. Olaf PIM: N/A Shots On Goal: 2, Nov. 2 vs. St. Olaf

No. 17



### 2014-15 INDIVIDUAL GAME HIGHS



No. 18 Colin Hernon Goals: 1, Nov. 2 vs. St. Olaf Assists: N/A Points: 1, Nov. 2 vs. St. Olaf Plus/Minus: +1, Nov. 2 vs. St. Olaf PIM: N/A Shots On Goal: 5, Nov. 2 vs. St. Olaf



## <u>No. 22</u>

Andy Pearson Goals: 1, Nov. 2 vs. St. Olaf Assists: 1 (2x), last Nov. 8 vs. UW-Stout Points: 1 (3x), last Nov. 8 vs. UW-Stout Plus/Minus: +3, Nov. 2 vs. St. Olaf PIM: N/A Shots On Goal: 5, Nov. 7 vs. UW-Stevens Point



No. 19 Sam Majka Goals: N/A Assists: N/A Points: N/A Plus/Minus: +1, Oct. 31 vs. Bethel PIM: N/A Shots On Goal: N/A




No. 23 Blake Barnes Goals: N/A Assists: N/A Points: N/A Plus/Minus: -1, Nov. 8 vs. UW-Stout PIM: 2, Nov. 8 vs. UW-Stout Shots On Goal: 1, Oct. 31 vs. Bethel




No. 20 Nate Paulsen Goals: N/A Assists: N/A Points: N/A Plus/Minus: N/A PIM: N/A Shots On Goal: N/A



No. 24 Cory Ellis Goals: N/A Assists: N/A Points: N/A Plus/Minus: 0 (2x), last Nov. 8 vs. UW-Stout PIM: N/A Shots On Goal: 2, Nov. 8 vs. UW-Stout



Mason Wyman Goals: N/A Assists: N/A Points: N/A Plus/Minus: -1, Nov. 8 vs. UW-Stout PIM: N/A Shots On Goal: 2, Oct. 31 vs. Bethel



Ross Kovacs Goals: N/A Assists: N/A Points: N/A Plus/Minus: +1, last Nov. 2 vs. St. Olaf PIM: 2, Nov. 2 vs. St. Olaf Shots On Goal: 2 (2x), last Nov. 8 vs. UW-Stout

No. 25

### **GUSTAVUS ADOLPHUS MEN'S HOCKEY - GAME NOTES - NOVEMBER 14-15**



## 2014-15 INDIVIDUAL GAME HIGHS



No. 26 Blake Schammel Goals: 1, Oct. 31 vs. Bethel Assists: 1, Nov. 2 vs. St. Olaf Points: 1 (2x), last Nov. 2 vs. St. Olaf Plus/Minus: +1, Nov. 2 vs. St. Olaf PIM: N/A Shots On Goal: 3, Nov. 7 vs. UW-Stevens Point



No. 30 Isaak Tjaden Fewest Goals: N/A Most Saves: N/A Most Minutes: N/A Winning-Streak: N/A



No. 27 Joncarlo Westerlund Goals: N/A Assists: N/A Points: N/A Plus/Minus: N/A PIM: N/A Shots On Goal: N/A



No. 35 Erik Johnson Fewest Goals: 3 (3x), Nov. 8 vs. UW-Stout Most Saves: 32, Nov. 8 vs. UW-Stout Most Minutes: 64:25, Nov. 8 vs. UW-Stout Winning-Streak: 1







### **2014-15 COMBINED STATISTICS**

#### **Gustavus Adolphus Hockey** Gustavus Adolphus Combined Team Statistics (as of Nov 10, 2014) All games

Date	Opponent		Score	Att.
Oct 31	vs Bethel University	L	2-4	300
Nov 02	vs St. Olaf College	W	6-3	100
Nov 07	#2 UW-STEVENS POINT	L	1-4	515
Nov 08	UW-STOUT	Wot	4-3	535
TEAM STAT		GAC		OPP
SHOT STAT	ISTICS			
Goals-Shot	attempts	13-133		14-121
Shot pct.		.098		.116
Goals/Gam		3.2		3.5
Shots/Gam		33.2		30.2
POWER PL	AYS			
Goals-Pow	er Plays	3-12		0-12
Conversion	Percent	.250		.000
Shot Attem		25		12
Shot Perce		.120		.000
GOAL BREA				
Power Play	1	3		0
Short-hand	ed	2		3
Empty net		1		1
Penalty		0		0
Unassisted		1		3
Overtime		1		0
Shootout		0		0
Delayed Pe		0		0
PENALTIES				
Number		24		25
Minutes		70		83
Penalties/G		6.0		6.2
Pen minute		17.5		20.8
SHOOTOUT	S (Made-Att)	0-0		0-0

ALL GAMES         2.2.0         1-1-0         0.0.0         1-1-0         1-1-0           CONFERENCE         0-0         0-0.0         0-0.0         0-0.0         1-1-0           Work         Player         gp         g         a         pts         sh         sh%         pen-min         pp         sh           11         Jake Bushey         4         4         1         5         11         .364         2.15         2         0           10         Gavin Tuffe         4         2         1         3         13         .154         1.2         0         1           2         Andy Pearson         4         1         2         3         14         .071         0-0         0           12         Conor Deal         4         1         2         8         .125         0.0         1         0           12         Conor Deal         4         1         1         2         8         .125         0.0         0           13         Casason         2         1         0         1         3         .33         0.0         0         3         Jaret Docken         4         1 <td< th=""><th>Re</th><th>cord:</th><th>Overall</th><th></th><th>Hom</th><th>ne</th><th></th><th>Away</th><th>N</th><th>Veutra</th><th>I</th></td<>	Re	cord:	Overall		Hom	ne		Away	N	Veutra	I
NON-CONFERENCE         2.2-0         1-1-0         0-0-0         1-1-0           ##         Player         gp         g         a         pts         sh         sh%         pen-min         pp         sh           11         Jake Bushey         4         4         1         5         11         364         2-15         2         0           5         Drew Aspinwall         4         1         2         3         13         154         1-2         0         0           5         Drew Aspinwall         4         1         2         3         14         0.0         0         0           22         Andy Pearson         4         1         2         8         125         2-4         0         0           16         Darren Lapic         4         0         2         7         000         5-21         0         1         0         1         0         0         1         3         333         0-0         0         3         Jace Ackson         2         1         0         1         3         333         0-0         0         3         Jace Ackson         0         1         1											
NON-CONFERENCE         2.2-0         1-1-0         0-0-0         1-1-0           ##         Player         gp         g         a         pts         sh         sh%         pen-min         pp         sh           11         Jake Bushey         4         4         1         5         11         .364         2-15         2         0           10         Gavin Tufte         4         2         1         3         13         .154         1-2         0         0           5         Drew Aspinwall         4         1         2         3         14         .071         0         0         0           22         Andy Pearson         4         1         2         8         .125         0-0         1         0           16         Darren Lapic         4         0         1         14         .071         0         0         0           18         Colin Hernon         3         1         0         1         14         .000         1-2         0         0           14         Tim Donbue         4         0         1         1         5         .000         0         0 <td>CO</td> <td>NFERENCE</td> <td>0-0-0</td> <td></td> <td>0-0-</td> <td>0</td> <td></td> <td>0-0-0</td> <td></td> <td>0-0-0</td> <td></td>	CO	NFERENCE	0-0-0		0-0-	0		0-0-0		0-0-0	
11       Jake Bushey       4       4       1       5       11       .364       2-15       2       0         10       Gavin Tufte       4       2       1       3       13       .154       1-2       0       0         5       Drew Aspinwall       4       1       2       3       10       .100       1-2       0       1         6       Tyler Lapic       4       1       2       3       14       .071       0-0       0       0         12       Conor Deal       4       1       1       2       8       .125       2-4       0       0         16       Darren Lapic       4       0       2       7       .000       5-21       0       0         18       Colin Hernon       3       1       0       1       4       .071       0-0       0       0         14       Tim Donohue       4       0       1       1       5       .000       3-2       0       0       0       0       0       0       0       0       0       0       0       0       0       0       0       0       0       0	NO	N-CONFERENCE	2-2-0		1-1-	0		0-0-0		1-1-0	
11       Jake Bushey       4       4       1       5       11       .364       2-15       2       0         10       Gavin Tufte       4       2       1       3       13       .154       1-2       0       0         5       Drew Aspinwall       4       1       2       3       10       .100       1-2       0       1         6       Tyler Lapic       4       1       2       3       14       .071       0-0       0       0         12       Conor Deal       4       1       1       2       8       .125       2-4       0       0         16       Darren Lapic       4       0       2       7       .000       5-21       0       0         18       Colin Hernon       3       1       0       1       4       .071       0-0       0       0         14       Tim Donohue       4       0       1       1       5       .000       3-2       0       0       0       0       0       0       0       0       0       0       0       0       0       0       0       0       0       0											
10       Gavin Tufte       4       2       1       3       13       .154       1-2       0       0         5       Drew Aspinwall       4       1       2       3       10       .100       1-2       0       1         6       Tyler Lapic       4       1       2       3       14       .071       0-0       0       0         12       Conor Deal       4       1       1       2       8       .125       2-4       0       0         16       Darren Lapic       4       0       2       7       .000       5-21       0       0         16       Darren Lapic       4       0       1       1       7       .000       5-21       0       0         13       Cameron Jackson       2       1       0       1       3       .333       0       0       0       0       1       1       5       .000       1-2       0       0       1       1       5       .000       1-2       0       0       0       0       0       0       0       0       0       0       0       0       0       0       0       0<	##		gp	g	а		sh	sh%	pen-min	рр	sh
5       Drew Aspinwall       4       1       2       3       10       .100       1-2       0       1         6       Tyler Lapic       4       1       2       3       5       .200       3-6       0       1         22       Andy Pearson       4       1       2       3       14       .071       0-0       0       0         12       Conor Deal       4       1       1       2       8       .125       2-4       0       0         16       Darren Lapic       4       0       2       2       7       .000       5-21       0       0         18       Colin Hernon       3       1       0       1       3       .333       0-0       0       0         3       Jared Docken       4       0       1       1       5       .000       1-2       0       0         4       Jack Walsh       4       0       1       1       5       .000       1-2       0       0         14       Tim Donohue       4       0       1       1       5       .000       1-2       0       0       2       .000	11	Jake Bushey									
6       Tyler Lapic       4       1       2       3       5       .200       3-6       0       1         22       Andy Pearson       4       1       2       3       14       .071       0-0       0       0         12       Conor Deal       4       1       1       2       8       .125       2-4       0       0         16       Darren Lapic       4       0       2       7       .000       5-21       0       0         16       Darren Lapic       4       0       2       7       .000       5-21       0       0         18       Colin Hernon       3       1       0       1       3       .333       0-0       0       0         3       Jared Docken       4       0       1       1       6       .000       3-6       0       0         14       Tim Donohue       4       0       1       1       5       .000       0-0       0       0       0       0       0       0       0       0       0       0       0       0       0       0       0       0       0       0       0 <t< td=""><td>10</td><td></td><td>4</td><td>2</td><td></td><td></td><td>13</td><td>.154</td><td>1-2</td><td>0</td><td>0</td></t<>	10		4	2			13	.154	1-2	0	0
22       Andy Pearson       4       1       2       3       14       .071       0-0       0         12       Conor Deal       4       1       1       2       8       .125       2-4       0       0         16       Darren Lapic       4       0       2       2       7       .000       5-21       0       0         16       Darren Lapic       4       0       2       2       7       .000       5-21       0       0         18       Colin Hermon       3       1       0       1       4       0.0       1       4       0.0       0	5	Drew Aspinwall								0	1
12       Conor Deal       4       1       1       2       8       .125       2.4       0       0         26       Blake Schammel       4       1       1       2       8       .125       0.0       1       0         16       Darren Lapic       4       0       2       2       7       0.00       5.21       0       0         18       Colin Hernon       3       1       0       1       4       0.71       0.0       0         13       Cameron Jackson       2       1       0       1       3       .333       0.0       0         14       Tim Donohue       4       0       1       1       7       .000       1.2       0       0         17       Sam Akins       3       0       0       3       .000       0.0       0       0         2       Blake Barnes       2       0       0       1       .000       1.2       0       0         2       Sams Kovacs       4       0       0       5       .000       1.2       0       0         2       Sams Kovacs       4       0       0       5	6						5	.200	3-6	0	1
26       Blake Schammel       4       1       1       2       8       .125       0-0       1       0         16       Darren Lapic       4       0       2       2       7       .000       5-21       0       0         18       Colin Hernon       3       1       0       1       14       .071       0-0       0       0         13       Cameron Jackson       2       1       0       1       3       .333       0-0       0       0         3       Jared Docken       4       0       1       1       6       .000       3-6       0       0         9       Jake McCann       3       0       1       1       5       .000       1-2       0       0         4       Jack Walsh       4       0       1       1       5       .000       1-2       0       0         2       Jack Walsh       4       0       0       0       3       .000       0-0       0       0       0       0       0       0       0       0       0       0       0       0       0       0       0       0       0       <	22	Andy Pearson									
16       Darren Lapic       4       0       2       2       7       .000       5-21       0       0         18       Colin Hernon       3       1       0       1       14       .071       0-0       0       0         13       Cameron Jackson       2       1       0       1       3       .333       0-0       0       0         14       Tim Donohue       4       0       1       1       7       .000       1-2       0       0         9       Jake McCann       3       0       1       1       6       .000       3-6       0       0         9       Jake McCann       3       0       1       1       5       .000       1-2       0       0         14       Jack Walsh       4       0       1       1.000       1-2       0       0       2       0       0       0       0       0       0       2       0 <t< td=""><td>12</td><td></td><td></td><td>-</td><td></td><td></td><td></td><td></td><td></td><td></td><td></td></t<>	12			-							
18       Colin Hernon       3       1       0       1       14       .071       0-0       0       0         13       Cameron Jackson       2       1       0       1       3       .333       0-0       0       0         14       Tim Donohue       4       0       1       1       7       .000       1-2       0       0         14       Tim Donohue       4       0       1       1       6       .000       3-6       0       0         9       Jake McCann       3       0       1       1       5       .000       1-2       0       0         4       Jack Walsh       4       0       1       1       5       .000       0-0       0       0         23       Blake Barnes       2       0       0       1       .000       1-2       0       0       2       0       0       1       0.00       1-2       0       0       2       0       0       1       14       0.00       0       0       0       0       0       0       0       10       12       0       0       12       0       0       12 <td>26</td> <td>Blake Schammel</td> <td></td> <td></td> <td></td> <td></td> <td></td> <td></td> <td></td> <td></td> <td></td>	26	Blake Schammel									
13       Cameron Jackson       2       1       0       1       3       .333       0-0       0       0         3       Jared Docken       4       0       1       1       7       .000       1-2       0       0         14       Tim Donohue       4       0       1       1       6       .000       3-6       0       0         9       Jake McCann       3       0       1       1       5       .000       1-2       0       0         4       Jack Walsh       4       0       1       1       5       .000       0-0       0       0         2       Blake Barnes       2       0       0       1       .000       1-2       0       0         2       Ross Kovacs       4       0       0       0       4       0.00       0	16	Darren Lapic		-		_				0	
3       Jared Docken       4       0       1       1       7       .000       1-2       0       0         14       Tim Donohue       4       0       1       1       6       .000       3-6       0       0         9       Jake McCann       3       0       1       1       2       .000       1-2       0       0         4       Jack Walsh       4       0       1       1       5       .000       0-0       0       0         17       Sam Akins       3       0       0       3       .000       0-0       0       0         23       Blake Barnes       2       0       0       1       .000       1-2       0       0         24       Cory Ellis       4       0       0       0       5       .000       1-2       0       0         25       Ross Kovacs       4       0       0       0       5       .000       1-2       0       0         2       Sam Majka       1       0       0       0       5       .000       0       0       0       0       0       0       0       0											
14       Tim Donohue       4       0       1       1       6       .000       3-6       0       0         9       Jake McCann       3       0       1       1       2       .000       1-2       0       0         4       Jack Walsh       4       0       1       1       5       .000       0-0       0       0         17       Sam Akins       3       0       0       0       3       .000       0-0       0       0         23       Blake Barnes       2       0       0       1       .000       1-2       0       0         24       Cory Ellis       4       0       0       4       .000       0-2       0       0         25       Ross Kovacs       4       0       0       0       5       .000       1-2       0       0         2       0											
9       Jake McCann       3       0       1       1       2       0.00       1-2       0       0         4       Jack Walsh       4       0       1       1       5       0.00       0-0       0       0         17       Sam Akins       3       0       0       0       3       .000       0-0       0       0         23       Blake Barnes       2       0       0       1       .000       1-2       0       0         24       Cory Ellis       4       0       0       4       .000       0-0       0       0         25       Ross Kovacs       4       0       0       0       5       .000       1-2       0       0         19       Sam Majka       1       0       0       0       0       0.00       0											
4       Jack Walsh       4       0       1       1       5       .000       0-0       0       0         17       Sam Akins       3       0       0       0       3       .000       0-0       0       0         23       Blake Barnes       2       0       0       0       1       .000       1-2       0       0         24       Cory Ellis       4       0       0       0       4       .000       0-0       0       0         25       Ross Kovacs       4       0 <t< td=""><td></td><td></td><td></td><td>-</td><td></td><td></td><td></td><td></td><td></td><td>-</td><td>-</td></t<>				-						-	-
17       Sam Akins       3       0       0       3       .000       0-0       0       0         23       Blake Barnes       2       0       0       1       .000       1-2       0       0         24       Cory Ellis       4       0       0       0       4       .000       0-0       0       0         25       Ross Kovacs       4       0       0       0       5       .000       1-2       0       0         19       Sam Kovacs       4       0       0       0       5       .000       1-2       0       0         2       Sam Smith       4       0       0       0       5       .000       3-6       0       0         2       Sam Smith       4       0       0       0       2       .000       0-0       0       0         21       Mason Wyman       2       0       0       2       .000       0-0       0	-			-						-	
23       Blake Barnes       2       0       0       1       .000       1-2       0       0         24       Cory Ellis       4       0       0       0       4       .000       0-0       0       0         25       Ross Kovacs       4       0       0       0       5       .000       1-2       0       0         19       Sam Majka       1       0       0       0       5       .000       3-6       0       0         2       Sam Smith       4       0       0       0       5       .000       3-6       0       0         2       Sam Smith       4       0       0       0       2       .000       0-0       0       0         2       Oponents       4       14       16       30       121       .116       25-83       0       3         ##       Goalie       gp       min <ga< td="">       gaavg       saves       save%       w-I-t         35       Erik Johnson       4       241:09       13       3.23       107       .892       2-2-0         TM       EMPTY NET       2       3:16       1       -</ga<>				-							
24       Cory Ellis       4       0       0       0       4       .000       0-0       0       0         25       Ross Kovacs       4       0       0       0       5       .000       1-2       0       0         19       Sam Majka       1       0       0       0       0       0.00       0-0       0       0         2       Sam Smith       4       0       0       0       5       .000       3-6       0       0         2       Sam Smith       4       0       0       0       2       .000       0-0       0       0         2       Sam Smith       4       13       16       29       133       .098       24-70       3       2         Opponents       4       14       16       30       121       .116       25-83       0       3         ##       Goalie       gp       min <ga gaavg="" save%<="" saves="" td="">       w-I-t       4       13       3.23       107       .892       2-2-0         TM       EMPTY NET       2       3:16       1       -       0       .000       0-0-0         Total       4       &lt;</ga>				-							
25       Ros Kovacs       4       0       0       5       .000       1-2       0       0         19       Sam Majka       1       0       0       0       .000       0-0       0       0         2       Sam Smith       4       0       0       0       5       .000       3-6       0       0         2       Sam Smith       4       0       0       0       5       .000       3-6       0       0         2       Sam Smith       4       0       0       0       2       .000       0-0       0       0         2       Sam Smith       4       13       16       29       133       .098       24-70       3       2         Opponents       4       14       16       30       121       .116       25-83       0       3         ##       Goalie       gp       min <ga< td="">       gaavg       saves       save%       w-I-t         35       Erik Johnson       4       241:09       13       3.23       107       .892       2-2-0         TM       EMPTY NET       2       3:16       1       -       0</ga<>	23	Blake Barnes		-	-	0					
19       Sam Majka       1       0       0       0       0.000       0-0       0       0         2       Sam Smith       4       0       0       0       5       .000       3-6       0       0         21       Mason Wyman       2       0       0       0       2       .000       0-0       0       0         Total       4       13       16       29       133       .098       24-70       3       2         Opponents       4       14       16       30       121       .116       25-83       0       3         ##       Goalie       gp       min       ga       gaavg       saves       save%       w-I-t         35       Erik Johnson       4       241:09       13       3.23       107       .892       2-2-0         TM       EMPTY NET       2       3:16       1       -       0       .000       0-0-0         Total       4       244:25       14       3.44       107       .884       2-2-0         Opponents       4       244:25       13       3.19       120       .902       2-2-0         Attenda	24			-							
2       Sam Smith       4       0       0       0       5       .000       3-6       0       0         21       Mason Wyman       2       0       0       0       2       .000       0-0       0       0         Total       4       13       16       29       133       .098       24-70       3       2         Opponents       4       14       16       30       121       .116       25-83       0       3         ##       Goalie       gp       min       ga       gaavg       saves       save%       w-I-t         35       Erik Johnson       4       241:09       13       3.23       107       .892       2-2-0         TM       EMPTY NET       2       3:16       1       -       0       .000       0-0-0         Total       4       244:25       14       3.44       107       .884       2-2-0         Opponents       4       244:25       13       3.19       120       .902       2-2-0         Attendance Summary       GAC       Opponent       0       0       .00       .00         Dates/Avg Per Date       2/525 <td>25</td> <td></td>	25										
21         Mason Wyman         2         0         0         2         .000         0-0         0											
Total         4         13         16         29         133         .098         24-70         3         2           Opponents         4         14         16         30         121         .116         25-83         0         3           ##         Goalie         gp         min         ga         gaaves         saves         save%         w-I-t           35         Erik Johnson         4         241:09         13         3.23         107         .892         2-2-0           TM         EMPTY NET         2         3:16         1         -         0         .000         0-0-0           Total         4         244:25         14         3.44         107         .884         2-2-0           Opponents         4         244:25         13         3.19         120         .902         2-2-0           Attendance Summary         GAC         Opponent         0         .000         .000         .000         .002         .2-2-0           Attendance Summary         GAC         Opponent         .0050         .0         .0         .0         .0         .0         .0         .0         .0         .0         .0	2	Sam Smith		0	0	0			3-6	0	
Opponents         4         14         16         30         121         .116         25-83         0         3           ##         Goalie         gp         min         ga         gaavg         saves         save%         w-I-t           35         Erik Johnson         4         241:09         13         3.23         107         .892         2-2-0           TM         EMPTY NET         2         3:16         1         -         0         .000         0-0-0           Total         4         244:25         14         3.44         107         .884         2-2-0           Opponents         4         244:25         14         3.44         107         .884         2-2-0           Opponents         4         244:25         13         3.19         120         .902         2-2-0           Attendance Summary         GAC         Opponent         0         .902         2-2-0         .902         2-2-0           Attendance Summary         GAC         Opponent         .902         .902         2-2-0         .902         .902         .902         .902         .902         .902         .902         .902         .902         .90	21										
##         Goalie         gp         min         ga         gaavg         saves         save%         w-I-t           35         Erik Johnson         4         241:09         13         3.23         107         .892         2-2-0           TM         EMPTY NET         2         3:16         1         -         0         .000         0-0-0           Total         4         244:25         14         3.44         107         .884         2-2-0           Opponents         4         244:25         13         3.19         120         .902         2-2-0           Attendance Summary         GAC         Opponent         0         .902         2-2-0           Attendance Summary         GAC         Opponent         .902         2-2-0           Total         1050         0         0		Total	-						- · · •	-	
35         Erik Johnson         4         241:09         13         3.23         107         .892         2-2-0           TM         EMPTY NET         2         3:16         1         -         0         .000         0-0-0           Total         4         244:25         14         3.44         107         .884         2-2-0           Opponents         4         244:25         13         3.19         120         .902         2-2-0           Attendance Summary         GAC         Opponent           Total         1050         0           Dates/Avg Per Date         2/525         0/0           Neutral Site #/Avg         2/200         0/0           Gustavus Adolphus         2         5         5         1         13           Opponents         6         5         3         0         14           Saves by Period         1st         2nd         3rd         OT         Total           Gustavus Adolphus         39         33         35         0         107		Opponents	4	14	16	30	121	.116	25-83	0	3
35         Erik Johnson         4         241:09         13         3.23         107         .892         2-2-0           TM         EMPTY NET         2         3:16         1         -         0         .000         0-0-0           Total         4         244:25         14         3.44         107         .884         2-2-0           Opponents         4         244:25         13         3.19         120         .902         2-2-0           Attendance Summary         GAC         Opponent           Total         1050         0           Dates/Avg Per Date         2/525         0/0           Neutral Site #/Avg         2/200           Goals by Period         1st         2nd         3rd         OT         Total           Gustavus Adolphus         2         5         5         1         13         0           Opponents         6         5         3         0         14         14           Saves by Period         1st         2nd         3rd         OT         Total         14           Gustavus Adolphus         39         33         35         0         107	##	Goalie	qp	min	ga	ga	avg	saves	save%	w-l-t	
Total         4         244:25         14         3.44         107         .884         2-2-0           Opponents         4         244:25         13         3.19         120         .902         2-2-0           Attendance Summary         GAC         Opponent           Total         1050         0           Dates/Avg Per Date         2/525         0/0           Neutral Site #/Avg         2/200           Goals by Period         1st         2nd         3rd         OT         Total           Gustavus Adolphus         2         5         5         1         13           Opponents         6         5         3         0         14           Saves by Period         1st         2nd         3rd         OT         Total           Gustavus Adolphus         39         33         35         0         107	35	Erik Johnson		241:09					.892		
Opponents         4         244:25         13         3.19         120         .902         2-2-0           Attendance Summary         GAC         Opponent           Total         1050         0           Dates/Avg Per Date         2/525         0/0           Neutral Site #/Avg         2/200           Goals by Period         1st         2nd         3rd         OT         Total           Gustavus Adolphus         2         5         5         1         13           Opponents         6         5         3         0         14           Saves by Period         1st         2nd         3rd         OT         Total           Gustavus Adolphus         39         33         35         0         107	ΤМ	EMPTY NET	2	3:16	1		-	0	.000	0-0-0	)
Attendance SummaryGACOpponentTotal10500Dates/Avg Per Date2/5250/0Neutral Site #/Avg2/200Goals by Period1st2nd3rdOTGustavus Adolphus255113Opponents653014Saves by Period1st2nd3rdOTTotalGustavus Adolphus2933350107		Total	4	244:25	14	3	.44	107	.884	2-2-(	)
Total         1050         0           Dates/Avg Per Date         2/525         0/0           Neutral Site #/Avg         2/200         0/0           Goals by Period         1st         2nd         3rd         OT         Total           Gustavus Adolphus         2         5         5         1         13           Opponents         6         5         3         0         14           Saves by Period         1st         2nd         3rd         OT         Total           Gustavus Adolphus         39         33         35         0         107		Opponents	4	244:25	13	3	.19	120	.902	2-2-0	)
Total         1050         0           Dates/Avg Per Date         2/525         0/0           Neutral Site #/Avg         2/200         0/0           Goals by Period         1st         2nd         3rd         OT         Total           Gustavus Adolphus         2         5         5         1         13           Opponents         6         5         3         0         14           Saves by Period         1st         2nd         3rd         OT         Total           Gustavus Adolphus         39         33         35         0         107											
Dates/Avg Per Date2/5250/0Neutral Site #/Avg2/2000/0Goals by Period1st2nd3rdOTTotalGustavus Adolphus255113Opponents653014Saves by Period1st2nd3rdOTTotalGustavus Adolphus3933350107	Att	endance Summary				GAC	;		Opponent		
Neutral Site #/Avg2/200Goals by Period1st2nd3rdOTTotalGustavus Adolphus255113Opponents653014Saves by Period1st2nd3rdOTTotalGustavus Adolphus3933350107						1050	)				
Goals by Period1st2nd3rdOTTotalGustavus Adolphus255113Opponents653014Saves by Period1st2nd3rdOTTotalGustavus Adolphus3933350107	Dates/Avg Per Date					2/525	5		0/0		
Gustavus Adolphus         2         5         5         1         13           Opponents         6         5         3         0         14           Saves by Period         1st         2nd         3rd         OT         Total           Gustavus Adolphus         39         33         35         0         107	Ne	utral Site #/Avg				2/200	)				
Gustavus Adolphus         2         5         5         1         13           Opponents         6         5         3         0         14           Saves by Period         1st         2nd         3rd         OT         Total           Gustavus Adolphus         39         33         35         0         107	Go	als by Period	1st	2nd	3rd	от	Т	otal			
Opponents653014Saves by Period1st2nd3rdOTTotalGustavus Adolphus3933350107		Gustavus Adolphus		5		1		13			
Gustavus Adolphus 39 33 35 0 107			6		3	0		14			
Gustavus Adolphus 39 33 35 0 107	Sav	es by Period	1st	2nd	3rd	от	Т	otal			



### **2014-15 TEAM STATISTICS**

#### Gustavus Adolphus Hockey Gustavus Adolphus Overall Team Statistics (as of Nov 10, 2014) All games

Overall: 2-2-0 Conf: 0-0-0 Home: 1-1-0 Away: 0-0-0 Neut: 1-1-0

TEAM STATISTICS	GAC	OPP
SHOT STATISTICS		
Goals-Shot attempts	13-133	14-121
Shot pct.	.098	.116
Goals/Game	3.2	3.5
Shots/Game	33.2	30.2
Assists	16	16
POWER PLAYS		
Goals-Power Plays	3-12	0-12
Conversion Percent	.250	.000
Shot Attempts	25	12
Shot Percent	.120	.000
GOAL BREAKDOWN		
Total Goals	13	14
Power Play	3	0
Short-handed	2	3
Empty net	1	1
Penalty	0	0
Unassisted	1	3
Overtime	1	0
Shootout	0	0
Delayed Penalty	0	0
PENALTIES		
Number	24	25
Minutes	70	83
Penalties/Game	6.0	6.2
Pen minutes/Game	17.5	20.8
Minor	20	19
Major	2	3
10-minute Misconduct	0	0
Game Misconduct	0	0
Gross Misconduct	0	0
Match	2	3
SHOOTOUTS (Made-Att)	0-0	0-0
ATTENDANCE		
Total	1050	0
Dates/Avg Per Date	2/525	0/0
Neutral Site #/Avg	2/200	
Goals by Period 1st 2nd 3rd O Gustavus Adolphus 2 5 5	<u>r Total</u>	

Opponents	6	5	3	0	13
Saves by Period	1st	2nd	3rd	от	Total
Gustavus Adolphus	39	33	35	0	107
Opponents	41	37	36	6	120



### **2014-15 INDIVIDUAL STATISTICS**

#### Gustavus Adolphus Hockey Gustavus Adolphus Overall Individual Statistics (as of Nov 10, 2014) All games

Overall: 2-2-0 Conf: 0-0-0 Home: 1-1-0 Away: 0-0-0 Neut: 1-1-0

					Shots				Penalties							G	oals				
##	Player	gp	g	а	pts	sh	sh%	+-	pen-min	min	maj	oth	рр	sh	fg	gw	gt	ot	ht	pn	ua
11	Jake Bushey	4	4	1	5	11	.364	-3	2-15	0	1	1	2	0	0	0	0	0	0	0	0
10	Gavin Tufte	4	2	1	3	13	.154	+3	1-2	1	0	0	0	0	0	1	0	1	0	0	0
5	Drew Aspinwall	4	1	2	3	10	.100	-4	1-2	1	0	0	0	1	0	0	0	0	0	0	1
6	Tyler Lapic	4	1	2	3	5	.200	-3	3-6	3	0	0	0	1	1	0	0	0	0	0	0
22	Andy Pearson	4	1	2	3	14	.071	+1	0-0	0	0	0	0	0	0	0	0	0	0	0	0
12	Conor Deal	4	1	1	2	8	.125	0	2-4	2	0	0	0	0	0	0	0	0	0	0	0
26	Blake Schammel	4	1	1	2	8	.125	-1	0-0	0	0	0	1	0	0	0	0	0	0	0	0
16	Darren Lapic	4	0	2	2	7	.000	-2	5-21	3	1	1	0	0	0	0	0	0	0	0	0
18	Colin Hernon	3	1	0	1	14	.071	0	0-0	0	0	0	0	0	0	0	0	0	0	0	0
13	Cameron Jackson	2	1	0	1	3	.333	+1	0-0	0	0	0	0	0	0	1	0	0	0	0	0
3	Jared Docken	4	0	1	1	7	.000	+2	1-2	1	0	0	0	0	0	0	0	0	0	0	0
14	Tim Donohue	4	0	1	1	6	.000	-1	3-6	3	0	0	0	0	0	0	0	0	0	0	0
9	Jake McCann	3	0	1	1	2	.000	-2	1-2	1	0	0	0	0	0	0	0	0	0	0	0
4	Jack Walsh	4	0	1	1	5	.000	-2	0-0	0	0	0	0	0	0	0	0	0	0	0	0
17	Sam Akins	3	0	0	0	3	.000	-1	0-0	0	0	0	0	0	0	0	0	0	0	0	0
23	Blake Barnes	2	0	0	0	1	.000	-5	1-2	1	0	0	0	0	0	0	0	0	0	0	0
24	Cory Ellis	4	0	0	0	4	.000	-3	0-0	0	0	0	0	0	0	0	0	0	0	0	0
25	Ross Kovacs	4	0	0	0	5	.000	-1	1-2	1	0	0	0	0	0	0	0	0	0	0	0
19	Sam Majka	1	0	0	0	0	.000	+1	0-0	0	0	0	0	0	0	0	0	0	0	0	0
2	Sam Smith	4	0	0	0	5	.000	+1	3-6	3	0	0	0	0	0	0	0	0	0	0	0
21	Mason Wyman	2	0	0	0	2	.000	-3	0-0	0	0	0	0	0	0	0	0	0	0	0	0
	Total	4	13	16	29	133	.098	-22	24-70	20	2	2	3	2	1	2	0	1	0	0	1
	Opponents	4	14	16	30	121	.116	-	25-83	19	3	3	0	3	3	2	0	0	0	0	3

			Goal a	Goal average			s	Record				Goals allowed					
##	Goalie	gp-gs	minutes	ga	avg	saves	pct	w	I	t	sho	рр	sh	en	pen	sog	
35	Erik Johnson	4-4	241:09	13	3.23	107	.892	2	2	0	0	0	3	0	0	0	
ТМ	EMPTY NET	2-0	3:16	1	-	0	.000	0	0	0	0	0	0	1	0	0	
	Total	4-0	244:25	14	3.44	107	.884	2	2	0	0	0	3	1	0	0	
	Opponents	4-0	244:25	13	3.19	120	.902	2	2	0	0	3	2	1	0	0	





## **2014-15 CATEGORY LEADERS**

#### Gustavus Adolphus Hockey Gustavus Adolphus Category Leaders (as of Nov 10, 2014) All games

## Points GP G A Pt	s Sh
	5 11
10 Gavin Tufte 4 2 1	3 13 3 10
5 Drew Aspinwall 4 1 2	3 10
6 Tyler Lapic 4 1 2	35 314 28
22 Andy Pearson 4 1 2	3 14
26 Blake Schammel 4 1 1	28 27
	1 14
13 Cameron Jackson 2 1 0	13
##Goals GP G A Pt	s Sh
11 Jake Bushev 4 4 1	5 11
10 Gavin Tufte 4 2 1	3 13 3 10 3 5
5 Drew Aspinwall 4 1 2	3 10
6 Tyler Lapic 4 1 2	35
22 Andy Pearson 4 1 2	3 14 2 8
12 Conor Deal 4 1 1	28
	28
	1 14
13 Cameron Jackson 2 1 0	1 3
## Power-Play Goals GP PPG	
11 Jake Bushey 4 2	
## Short-Handed Goals GP SHG	
5 Drew Aspinwall 4 1	
6 Tyler Lapic 4 1	
##Game-Winning Goals GP GWG	
13 Cameron Jackson 2 1	
10 Gavin Tufte 4 1	
## Plus/Minus GP +/-	
$\frac{10 \text{ Gavin Tufte}}{10 \text{ Gavin Tufte}} \qquad 4 +3$	
3 Jared Docken 4 +2	
2 Sam Smith 4 +1	
13 Cameron Jackson 2 +1	
22 Andy Pearson 4 +1	

## Assists	GP	G	Α	Pts	Sh	
5 Drew Aspinwall	4	1	2	3	10	
6 Tyler Lapic	4	1	2	3	5	
22 Andy Pearson	4	1	2	3	14	
16 Darren Lapic	4	0	2	2	7	
11 Jake Bushey	4	4	1	5	11	
10 Gavin Tufte	4	2	1	3	13	
12 Conor Deal	4	1	1	2	8	
26 Blake Schammel	4	1	1	2	8	
3 Jared Docken	4	0	1	1	7	
14 Tim Donohue	4	0	1	1	6	
## Shots	GP	G	A	Pts	Sh	Sh%
22 Andy Pearson	4	1	2	3	14	.071
18 Colin Hernon	3	1	0	1	14	.071
10 Gavin Tufte	4	2	1	3	13	.154
11 Jake Bushey	4	4	1	5	11	.364
5 Drew Aspinwall	4	1	2	3	10	.100
12 Conor Deal	4	1	1	2	8	.125
26 Blake Schammel	4	1	1	2	8	.125
16 Darren Lapic	4	0	2	2	7	.000
3 Jared Docken	4	0	1	1	7	.000
14 Tim Donohue	4	0	1	1	6	.000
## Shot Pct.	GP	G		Pts	Sh	Sh%
11 Jake Bushey	4	4	<b>A</b> 1	5	11	.364
13 Cameron Jackson	2	1	0	1	3	.333
6 Tyler Lapic	4	1	2	3	5	.200
10 Gavin Tufte	4	2	1	3	13	.154
26 Blake Schammel	4	1	1		8	.125
12 Conor Deal	4	1	1	2 2	8	.125
5 Drew Aspinwall	4	1	2	3	10	.100
18 Colin Hernon	3	1	0	1	14	.071
22 Andy Pearson	4	1	2	3	14	.071
21 Mason Wyman	2	Ō	0	0	2	.000
	_	•	•	Ū	-	
## Penalties	GP	Pe	en	Min		
16 Darren Lapic	4		5	21		
6 Tyler Lapic	4		3	6		
14 Tim Donohue	4		3	6		
2 Sam Smith	4		3	6		
12 Conor Deal	4		2	4		
11 Jake Bushey	4		2	15		
25 Ross Kovacs	4		1	2		
3 Jared Docken	4		1	2		
9 Jake McCann	3		1	2		
10 Gavin Tufte	4		1	2		
## Penalty Minutes	GP	Pe	en	Min		
16 Darren Lapic	4			21		
11 Jake Bushey	4		2	15		
14 Tim Donohue	4		3	6		
6 Tyler Lapic	4		5 2 3 3 3 2	6		
2 Sam Smith	4		3	6		
12 Conor Deal	4		2	4		
5 Drew Aspinwall	4		1	2		
10 Gavin Tufte	4		1	2 2		
9 Jake McCann	3		1	2		
3 Jared Docken	4		1	2		
			_			



## 2014-15 GOALS-ASSISTS-POINTS

#### Gustavus Adolphus Hockey Gustavus Adolphus Game-by-Game Goals-Assists-Points (as of Nov 10, 2014) All games

			2	3	4	5	6	9	10	11	12	13	14
Opponent	Date	Score	SMITH,SAM	DOCKEN, JAR	WALSH, JACK	ASPINWALL,	LAPIC, TYLER	MCCANN, JAK	TUFTE, GAVIN	BUSHEY, JAK	DEAL,CONOR	JACKSON,CA	DONOHUE, TI
vs BU	Oct 31	2-4 L	0 - 0 - 0	0 - 0 - 0	0 - 0 - 0	0 - 0 - 0	0 - 0 - 0	DNP	0 - 0 - 0	0 - 0 - 0	1 - 0 - 1	DNP	0 - 0 - 0
vs STO	Nov 02	6-3 W	0 - 0 - 0	0 - 0 - 0	0 - 0 - 0	0 - 2 - 2	0 - 1 - 1	0 - 1 - 1	1 - 1 - 2	2 - 1 - 3	0 - 1 - 1	1 - 0 - 1	0 - 1 - 1
UWSP	Nov 07	1-4 L	0 - 0 - 0	0 - 0 - 0	0 - 1 - 1	0 - 0 - 0	0 - 0 - 0	0 - 0 - 0	0 - 0 - 0	1 - 0 - 1	0 - 0 - 0	0 - 0 - 0	0 - 0 - 0
STOUT	Nov 08	4-3 W	0 - 0 - 0	0 - 1 - 1	0 - 0 - 0	1 - 0 - 1	1 - 1 - 2	0 - 0 - 0	1 - 0 - 1	1 - 0 - 1	0 - 0 - 0	DNP	0 - 0 - 0
			16	17	18	19	21	22	23	24	25	26	35
Opponent	Date	Score	LAPIC, DARRE	AKINS,SAM	HERNON,COL	MAJKA,SAM	WYMAN,MAS	PEARSON, AN	BARNES, BLA	ELLIS,CORY	KOVACS,ROS	SCHAMMEL,B	JOHNSON,ER
vs BU	Oct 31	2-4 L	0 - 1 - 1	0 - 0 - 0	DNP	0 - 0 - 0	0 - 0 - 0	0 - 1 - 1	0 - 0 - 0	0 - 0 - 0	0 - 0 - 0	1-0-1	0 - 0 - 0
vs STO	Nov 02	6-3 W	0 - 0 - 0	0 - 0 - 0	1 - 0 - 1	DNP	DNP	1 - 0 - 1	DNP	0 - 0 - 0	0 - 0 - 0	0 - 1 - 1	0 - 0 - 0
UWSP	Nov 07	1-4 L	0 - 1 - 1	0 - 0 - 0	0 - 0 - 0	DNP	DNP	0 - 0 - 0	DNP	0 - 0 - 0	0 - 0 - 0	0 - 0 - 0	0 - 0 - 0
STOUT	Nov 08	4-3 W	0 - 0 - 0	DNP	0 - 0 - 0	DNP	0 - 0 - 0	0 - 1 - 1	0 - 0 - 0	0 - 0 - 0	0 - 0 - 0	0 - 0 - 0	0 - 0 - 0