

2014 GUSTAVUS SCHEDULE

DATE	OPPONENT	TIME/RESULT
SEPT	EMBER	
6	CROWN COLLEGE	W 44-7
13	Lake Forest College	W 42-9
20	HAMLINE UNIVERSITY	W 48-19
27	Augsburg College	W 55-31
OCTO	DBER	
4	CARLETON COLLEGE#	W 50-0
11	St. Olaf College	W 37-29
18	SAINT JOHN'S UNIVERSITY%	1:00 p.m.
NOV	EMBER	
1	BETHEL UNIVERSITY*	1:00 p.m.
8	Concordia College	1:00 p.m.
15	University of St. Thomas	1:10 p.m.

HOME GAMES in BOLD FACE CAPS

Homecoming % Senior Day * Hall of Fame Day

Equipment Manager:

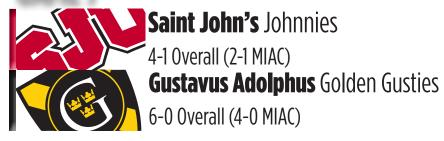
GUSTAVUS FOOTBALL FACTS

2013 Record:	6-4
2013 MIAC Record/Finish:	4-4/Fifth
All-Time Record:	479-339-21
All-Time MIAC Record:	378-244-13
MIAC Championships :	22
Lettermen Returning/Lost:	28/23
Starters Returning/Lost:	11/11
All-MIAC Honorees Returning/Lost-	1/5

GUSTAVUS QUICK FACTS

CODIMITOR	SOIGH INGIO
Location:	St. Peter, Minnesota
Address:	800 West College Ave.
	St. Peter, MN 56082
Founded:	1862
Enrollment:	2,572
Nickname:	Golden Gusties
School Colors:	Black and Gold
Home Field:	Hollingsworth Field
NCAA Affiliation:	NCAA Division III
Conference:	Minnesota Intercollegiate Athletic
NCAA Affiliation:	NCAA Division III
President:	Rebecca M. Bergman
Athletic Director:	Tom Brown
Assistant Athletic Director:	Jared Phillips
Athletic Trainer:	Troy Banse

GAME 7



GAME DAY INFORMATION

DATE: Saturday, October 18

TIME: 1:00 p.m.

STADIUM: Hollingsworth Field PLAYING SURFACE: Field Turf

RADIO: KNUJ AM 860 - New Ulm, Minnesota **WEB AUDIO:** http://portal.stretchinternet.com/gac **WEB VIDEO:** http://portal.stretchinternet.com/gac

LIVE STATS: https://gustavus.edu/athletics/fb/LIVE/xlive.htm

OPENING KICK

The Gustavus football team welcomes the Johnnies of Saint John's University to Lloyd Hollingsworth Field for this Saturday's midseason MIAC showdown. The Gusties look to stay hot after beginning the season with six straight victories for the first time since 1987. Gustavus heads into the weekend with an overall record of 6–0 and an MIAC mark of 4–0 after defeating St. Olaf 37–29 last Saturday in Northfield. Saint John's rolls into St. Peter ranked No. 22 according to the most recent top 25 poll released by D3football.com. After being off last weekend, the Johnnies head back into league play with an overall record of 4–1 and an MIAC mark of 2–1.

GUSTAVUS ATHLETICS ONLINE









Jed Friedrich

FACEBOOK facebook.com/GustieAthletics



FLICKR flickr.com/photos/gogusties



For up-to-date information on all Gustavus athletic teams, visit our website:

https://gustavus.edu/athletics

Football Media Contact

Sports Information Director: Ethan Armstrong
Email: earmstr2@gustavus.edu
Cell: 320-815-2351 Office: 507-933-7647



STATISTICAL COMPARISON

Team Statistics

GAC Offense		SJU Offense
46.0	Scoring Average	29.0
3143	Total Yardage	1849
955	Rushing Yardage	1132
2310	Passing Yardage	717
427	Total Plays	328
200	Rushing Plays	230
227	Passing Plays	98
7.4	Average Per Play	5.6
4.2	Average Per Rush	4.9
10.2	Average Per Pass	7.3
13.1	Average Per Catch	11.8
GAC Defense		SJU Defense

GAC Defense		SJU Defense
17.5	Scoring Average	16.0
1855	Total Yardage	1823
713	Rushing Yardage	860
1142	Passing Yardage	1063
420	Total Plays	344
239	Rushing Plays	196
181	Passing Plays	148
4.4	Average Per Play	5.3
3.0	Average Per Rush	3.9
6.3	Average Per Pass	7.2
11.8	Average Per Catch	13.3

THE SERIES

Gustavus vs. Saint John's

All-Time Record Last Meeting Current Streak	32-45-: W 23-2 W - 1
Head Coach Peter Haugen Overall Record at Gustavus vs. Saint John's	25-31 1-4
Head Coach Gary Fasching Overall Record at Saint John's vs. Gustavus	11-4 0-1
Last 10 Meetings:	1-9

<u>Date</u>	<u>Location</u>	Result
Nov. 2, 2013	St. Peter, Minn.	W 23-20
Oct. 27, 2012	Collegeville, Minn.	L 17-31
Oct. 22, 2011	St. Peter, Minn.	L 16-24
Oct. 23, 2010	Collegeville, Minn.	L 13-33
Sept. 26, 2009	St. Peter, Minn.	L 10-38
Sept. 27, 2008	Collegeville, Minn.	L 17-31
Oct. 13, 2007	St. Peter, Minn.	L 0-40
Oct. 14, 2006	Collegeville, Minn.	L 7-34
Sept. 24, 2005	St. Peter, Minn.	L 14-41
Sept. 25, 2004	Collegeville, Minn.	L 14-42


GAME NOTES

GUSTIES TAKE TO GRIDIRON FOR 98TH SEASON...The Gustavus football team began its 98th season at Lloyd Hollingsworth Field on Saturday, Sept. 6. Over the previous 97 years, the Gusties have compiled a record of 479-339-21, including a record of 221-123-8 in St. Peter. With 22 Minnesota Intercollegiate Athletic Conference (MIAC) championships, Gustavus has claimed the second-most league titles in the 94-year history of the conference. Only Saint John's (31) has claimed more MIAC championships.

FOLLOW THE GUSTIES ON KNUJ...KNUJ

AM 860 out of New Ulm, Minnesota, will once again broadcast all ten Gustavus regular season football games. The voice of the Golden Gusties Tom Wheeler will handle the play-by-play duties for the ninth consecutive season. Wheeler will once again be joined by 1984 Gustavus graduate and former Gustie football player Ken Ericson on the live call of this year's games. Fans can listen to the KNUJ broadcasts on the Internet through the Gustavus Athletics website. New this season. Gustavus will provide a high definition video stream of all home games for viewing on your computer, tablet, or smart phone through GameCentral by Stretch Internet. GameCentral is available at: http://portal. stretchinternet.com/gac.

Calling All Captains... Of over 5,000 student-athletes who have played football for Gustavus in the 98-year history of the program, only 191 have earned the privilege to serve as team captain. Peter Haugen's captains this season include seniors Jake Forcier, Michael Hintze, and Zach Vine.



Head Coach Peter Haugen shown with this season's three captains.

SENIOR LEADERSHIP... In what has become a trend of Head Coach Peter Haugen's tenure, the 2014 Gustavus football roster once again features a great deal of senior leadership. With 21 seniors on this year's squad, the Gustavus roster features the fifth-most seniors on any Gustie football team since the turn of the century. The 2003 (28), 2002 (26), 2011 (23), and 2013 (22) teams are the only four squads during that span to have more or as many seniors wearing Black and Gold. This year's senior class features five defensive backs, six defensive lineman, three kickers, two wide receivers. two linebackers, one offensive lineman, and one tight end.

GUSTIE FOOTBALL AROUND THE

GLOBE... The 2014 Gustavus football team features a total of 111 players from ten different states and, for the third straight year, a second country outside the United States. Of those 111 players, 91 claim Minnesota as their native state. Four players call Illinois home, three hail from Kansas, and one player each from California, Colorado, Florida, Hawaii, lowa, South Dakota, Wisconsin, and Texas represents the Stars and Stripes. Mexico once again makes its presence felt on this year's roster as it is the homeland of five Gusties, all of whom hail from Cancun.

FROM LAST WEEK....



TEAM OFFENSIVE Player of the Week #66 Zach Vine Sr., Lino Lakes, Minnesota Left Guard



TEAM DEFENSIVE Player of the Week #37 Jake ForcierSr., Watkins, Minnesota
Free Safety



TEAM SPECIAL TEAMS
Player of the Week
#1 Harrison Feldkamp
Jr., Sibley, Iowa
Tight End

For more information about last week's game, please see the full recap and statistics on page 24.



MEET THE HEAD COACHES... Gustavus Head Coach Peter Haugen is in his sixth season at the helm of the Gustavus football program. Haugen has a combined record of 25–31 during his tenure at the College. A graduate of Bethel University, Haugen was the head coach at Washburn High School in Minneapolis prior to coming to Gustavus.

A 1981 Saint John's graduate, Gary Fasching became the 16th head coach in history of Saint John's University football following the 2012 season. He replaced John Gagliardi, who announced his retirement following 60 seasons at Saint John's, after serving 17 seasons as an assistant football coach and recruiting coordinator at SJU. In Fasching's first season, Saint John's went 7–3 overall and 5–3 in the MIAC to finish fourth in the conference standings.

THE SERIES... Saturday's game will be the 81st meeting between Gustavus and Saint John's on the gridiron. The Johnnies hold the advantage in the all-time series with a record of 45-32-3. Gustavus suffered 15 consecutive losses to Saint John's before snapping the dry spell in thrilling double-overtime fashion last year at Hollingsworth Field. Thanks to a 37-yard field goal by Thomas Schleusener on Gustavus's offensive possession of the second overtime, the Gusties were able to come away with a 23-20 victory. After both teams converted field goals in the first overtime round, Saint John's failed to convert on its own 37-yard attempt, which opened the door for Schleusener and the Gusties.

SENIOR SENDOFF... As is tradition at Gustavus, 21 seniors will be honored as a part of Senior Day at Hollingsworth Field this afternoon. The Gustavus Adolphus College Department of Intercollegiate Athletics would like to extend a sincere thank you to this group of young men for their leadership both on and off the field the past four years. The seniors honored prior to kickoff include Michael Hintze, Spencer Chinelly, Michael Schnabel, Andrew Lonneman, Matt Keller, Anthony Boyce, Cameron Cropsey, Xavier Fust, Jake Forcier, Jeff Graybill, Zach Burrington, Barret Panning,

Zach Vine, Travis Pepper, Zach Severson, Sam Branstad, Jackson Eliason, Mitch Snare, Thomas Schleusener, Zach Dilger, and Christian Kvalseth. In addition to these 21 players, Seth Doebbeling will be honored for his valuable contribution to the Gustavus football program as student assistant coach.

PICK YOUR POISON... Although St. Olaf's defensive scheme limited Gustavus's leading receiver, Matt Boyce, to just 12 yards on three catches last weekend, it didn't have an answer for the other half of the Boyce connection. With the secondary keyed on Matt, Gabriel was allowed space in the slot and made nine catches for 125 yards to go along with a season-best three touchdown grabs. Through six games, Gabriel has caught 54 passes for 699 yards with eight touchdowns, while Matt has caught 47 passes for 737 yards with 11 touchdowns. The pair has combined for 1,436 yards - 62-percent of the team's total receiving yardage - for an average of 239.3 yards per game. Only two pairs of receivers in all divisions of NCAA Football (FBS, FCS, II, III) have combined for more yards than the Boyce twins including Vince Mayle and River Cracraft of Division I Washington State with 1,457 yards and Keelan Cole and Xavier Mitchell of Division II Kentucky Wesleyan with 1,440 yards. With a combined 19 touchdowns, no receiving duo in the country accounts for more touchdowns than Matt and Gabriel.

CHASING HISTORY... At 6–0 overall and 4–0 in the MIAC, the Gustavus football team is off to its best start since the 1987 season when the "Cardiac Kids" went 10–0 overall and 9–0 in the MIAC en route to the program's most recent MIAC championship. In the history of Gustavus football, a total of seven teams have begun their seasons with six straight victories: 1926, 1937, 1945, 1950, 1958, 1970, and 1987. In those seven seasons combined, the Gusties lost just two conference games, captured six MIAC Championships, and averaged 7.7 wins per season.

THE LONG AND WINDING... Despite being one of 28 unbeaten teams remaining in the country, the road ahead gets no easier for Gustavus as it begins the gauntlet of its regular season schedule this afternoon

GUSTAVUS RECORD WHEN...

At home	3-0
On the road	3-0
On grass	1-0
On field turf	5-0
Start with the ball	3-0
Start on defense	3-0
Leading after 1st quarter	4-0
Trailing after 1st quarter	1-0
Tied after 1st quarter	1-0
Leading at Halftime	6-0
Trailing at halftime Tied at halftime	0-0 0-0
Leading after 3rd quarter	6-0
Trailing after 3rd quarter	0-0
Tied after 3rd quarter	0-0
GAC scores first	4-0
Opponent scores first	2-0
Largest halftime lead	35
Largest halftime deficit	N/A
GAC scores 20 or more points	6-0
Opponent held to 20 points or under	4-0
Games decided by 1–3 points	0-0
Games decided by 4-10 points	0-0
Games decided by 11–20 points	1-0
Games decided by 21 or more points	5-0
GAC passes for 200 yards or less	0-0
GAC passes for 201–300 yards	2-0
GAC passes for 301–400 yards	2-0
GAC passes for 400 or more yards	2-0
Opponent passes for 200 yards or less Opponent passes for 201-300 yards	3-0 2-0
Opponent passes for 301 yards or more	1-0
opponent passes for 501 yards of more	10
GAC runs for 100 yards or less	1-0
GAC runs for 101-150 yards GAC runs for 151-200 yards	2-0 2-0
GAC runs for 201 yards or more	1-0
Opponent runs for 100 yards or less	2-0
Opponent runs for 101-150 yards	2-0
Opponent runs for 151–200 yards	1-0
Opponent runs for 201 yards or more	1-0
GAC totals 400 yards or less	1-0
GAC totals 401 yards or more	5-0
CAC commits mare turnovers	2.0
GAC commits more turnovers Opponent commits more turnovers	2-0 4-0
Turnovers equal	0-0
GAC has more penalties	4-0
Opponent has more penalties	1-0
Penalties equal	1-0
GAC leads in time of possession	2-0
Opponent leads in time of possession	4-0
GAC has more first downs	5-0
Opponent has more first downs	1-0



2014 MIAC STANDINGS

MIAC	OVERALL
4-0	4-1
4-0	6-0
3-1	5-1
2-1	4-1
2-1	4-1
1-2	2-3
0-3	2-3
0-4	1-5
0-4	0-6
	4-0 4-0 3-1 2-1 2-1 1-2 0-3 0-4

AROUND THE LEAGUE (games for 10/11)

Chicago at Bethel	1:00 p.m.
Saint John's at Gustavus Adolphus	1:00 p.m.
St. Olaf at Carleton	1:00 p.m.
Concordia at Augsburg	1:00 p.m.
St. Thomas at Hamline	1:10 p.m.

MIAC WEEKLY AWARD WINNERS

MIAC Offensive Player-of-the-Week

Nick Waldvogel, St. Thomas Mendota Heights, Minn./St. Thomas Academy

The St. Thomas football team scored its secondstraight win Saturday with a 45-27 victory in a metro-area showdown against Augsburg, Running Back Nick Waldvogel (Mendota Heights, Minn./St. Thomas Academy) led the Tommies offensive outburst, as the versatile sophomore racked up more than 200 all-purpose yards and scored three touchdowns.

MIAC Defensive Player-of-the-Week David Morgan, Bethel

Rosemount, Minn. / Rosemount The Bethel defense played a big role in the team's latest MIAC win, a 38-14 victory over Hamline Saturday in St. Paul. Leading the charge was senior

defensive back David Morgan (Rosemount, Minn.), who recorded double-digit tackles and a pair of pass breakups to help limit the Piper offensive attack.

MIAC Special Teams Player-of-the-Week

Nathaniel Van Loon, Bethel Faribault, Minn./Faribault Bethel was good in all three phases of the game Saturday in a 38-14 victory over Hamline. Sophomore Nathaniel Van Loon (Faribault, Minn.) was a major factor in the kicking game, as all of his scoring attempts split the uprights for a total of eight points, and he averaged more than 60 yards on seven kickoffs to help in the field position battle as well.

against the Johnnies. Through six games, Gustavus's strength of schedule ranks 224th out of 241 teams with its previous competition combining for a record of 7-14. Beginning today against No. 22 Saint John's, the Gusties will finish the season against four teams currently ranked inside the top 25 including Bethel (No. 11), Concordia (No. 21), and St. Thomas (No. 23). Gustavus' future opponents are a combined 16-4 for a winning percentage of .800. Only Bethel and Greenville College face opponents with a better combined winning percentage than Gustavus over the final four games of the 2014 regular season.

WHEN IN DOUBT, PUNT... Although the Gusties have punted the third-fewest amount of times in the league, their net average per punt of 39.6 yards leads the conference and ranks 26th in the nation. Punter Thomas Schleusener has punted 17 times for 679 yards (39.9 avg.) with two punts over 50 yards and six downed inside the 20-yard-line. Saint John's punter Griffin Toomey has punted 23 times for an average of 35.9 yards per punt. Of Toomey's 23 punts, a league-leading 13 have been downed inside the 20-yard-line.

TAKEAWAYS... Mitch Hendricks will need to be sound with his decision-making and the Gustavus ball-carriers will need to secure the football as they go up against one of the top turnover-forcing defenses in the country this afternoon. Saint John's has intercepted eight passes and recovered four fumbles for a leagueleading 14 forced turnovers. The Johnnies rank 24th in the nation in total takeaways and 12th in turnover margin per game at +1.80. Both Gustavus and Saint John's have done well taking care of the ball and have limited their turnovers to just one or fewer per game. The Johnnies rank 24th in the country with five turnovers lost (3 fumbles, 2 INTs), while the Gusties rank 30th with six lost (4 fumbles, 2 INTs). Gustavus's defense has picked off a league-best nine passes, yet has just one fumble recovery.

MORE THAN HALFWAY HOME... Oct. 4's win over Carleton marked the halfway point of Gustavus's 2014 campaign. Although the Gusties have struggled after the halfway point of the season during Peter Haguen's tenure, they put together a strong finish at 3-2 in 2013. In 1998, the program's last 5-0 start. Gustavus went 3-2 over the backstretch to place second in the league standings at 8-2 overall and 7-2 in the MIAC.

Year	Before	After
2009	2-3 (.400)	2-3 (.400)
2010	3-2 (.600)	1-4 (.200)
2011	1-4 (.200)	1-4 (.200)
2012	2-3 (.400)	1-4 (.200)
2013	3-2 (.600)	3-2 (.600)
2014	5-0 (1.000)	1-0 (1.000)
Total	16-14 (.533)	9-17 (.346)

TACKLE CANCER... The Gustavus versus Saint John's football game on Saturday will be designated as "Tackle Cancer Day" at Hollingsworth Field. The effort is a part of the Randy Shaver Cancer Research and Community Fund, whose mission is to support the cancer community in Minnesota by funding research, prevention, treatment, and other programs relating to Minnesota's cancer community. The Randy Shaver Cancer Research and Community Fund has challenged every high school and collegiate football team to sponsor at least one "Tackle Cancer" game during the months of September and October. Fans are encouraged to make donations towards funding additional cancer research during the game by giving to members of the Gustavus football volunteer staff, who will be making their way through the stands throughout the afternoon. Less than 10 percent of the monies raised are spent on administrative costs, making it one of the most efficient uses of your charitable donation. More than 300 high schools, colleges, and universities have already joined the initiative this year with more that \$120,000 expected to be raised.



OFFENSE

Left Tackle	67	Scott Newby	Jr.	6-2	260	Lakeville, Minn./Lakeville South
	55	Collin Munoz	Jr.	6-0	250	Jackson, Minn./Jackson County Central
Left Guard	66	Zach Vine	Sr.	5-11	255	Lino Lakes, Minn./Centennial
	74	Zach LaFavor	Fr.	6-1	295	Le Center, Minn./New Prague
Center	62	Marcus Kelly	Jr.	6-1	260	Woodbury, Minn./East Ridge
	72	Patrick Rosvold	Jr.	5-10	240	Inver Grove Heights, Minn./South St. Pau
Right Guard	59	Joe Theiler	So.	6-0	245	Maple Grove, Minn./Totino-Grace
	72	Patrick Rosvold	Jr.	5-10	240	Inver Grove Heights, Minn./South St. Pau
Right Tackle	60	Jake Schmitz	So.	6-4	245	North Branch, Minn./North Branch
	55	Collin Munoz	Jr.	6-0	250	Jackson, Minn./Jackson County Central
Quarterback	3	Mitch Hendricks	Jr.	5-11	160	Laporte, Minn./Bemidji
-	10	Sam Lundberg	Jr.	5-10	195	Ellendale, Minn./NRHEG
Running Back	32	DaiVon Poole	Fr.	5-8	170	San Angelo, Texas/Wiesbaden
	29	Leeland Lauti	Fr.	5-8	190	Ewa Beach, Hawaii/Damien Memorial
Tight End	1	Harrison Feldkamp	Jr.	6-4	240	Sibley, Iowa/Sibley-Ocheyedan
	45	Jake Douglas	Jr.	6-3	220	Montevideo, Minn./Montevideo
Wide Receiver	81	Matt Boyce	Jr.	6-2	175	Excelsior, Minn./Minnetonka
-	14	Drew Fredericksen	Fr.	6-1	170	Forsyth, III./Maroa-Forsyth
Wide Receiver	2	George Buchner	So.	6-0	195	Excelsior, Minn./Minnetonka
	84	Hunter Johnson	Fr.	5-7	165	Cannon Falls, Minn./Cannon Falls
Wide Receiver	4	Gabriel Boyce	Jr.	5-10	175	Excelsior, Minn./Minnetonka
	80	Jordan Sorensen	So.	5-6	145	St. Peter, Minn./St. Peter

DEFENSE

Defensive End	21	Andrew Lonneman	Sr.	6-3	230	Adrian, Minn./Adrian
	50	Barret Panning	Sr.	6-2	220	Hamburg, Minn./Central
Defensive Tackle	69	Travis Pepper	Sr.	6-2	295	Overland Park, Kan./Blue Valley West
	93	Mitch Snare	Sr.	6-0	280	Rosemount, Minn./Rosemount
Defensive Tackle	71	Zach Severson	Sr.	6-0	265	Savage, Minn./Burnsville
	40	Zach Tvedten	Sr.	5-10	215	Elmore, Minn./Blue Earth Area
Defensive End	95	Adam Neubarth	Jr.	6-3	240	Cologne, Minn./Central
	90	Iker Oritz Hidalgo	So.	6-2	205	Cancun, Mexico
Outside Linebacker	11	Zack Martinez	Jr.	6-1	220	Lenexa, Kan./Saint Thomas Aquinas
	7	Kyle Krzmarzick	Jr.	5-10	210	Sleepy Eye, Minn./Sleepy Eye St. Mary's
Middle Linebacker	56	Tyler Jakes	So.	5-11	210	North Mankato, Minn./West
	15	Anders Raarup	Fr.	6-2	215	Eagan, Minn./St. Thomas Academy
Outside Linebacker	25	Anthony Boyce	Sr.	6-1	215	Excelsior, Minn./Minnetonka
	41	Andrew Allen	So.	6-0	200	Richfield, Minn./Richfield
Cornerback	12	Nick Frandsen	Sr.	6-1	185	North Oaks, Minn./Totino-Grace
	31	Jacob Gonzalez	Fr.	5-11	175	Woodbury, Minn./Hill-Murray
Strong Safety	27	Xavier Fust	Sr.	5-10	205	Columbia Heights, Minn./Totino-Grace
	46	Levi Gibbs	Jr.	6-1	190	LaPorte, Colo./Poudre
Free Safety	38	Zach Burrington	Sr.	6-1	195	Plymouth, Minn./Maple Grove
	23	Philip Sun	Jr.	5-10	200	Doral, Fla./International American School
Cornerback	5	Michael Hintze	Sr.	5-10	190	Brooklyn Park, Minn./Park Center
	20	Tanner Jensen	So.	6-1	160	Lewiston, Minn./Lewiston-Altura

SPECIALISTS

Kicker	94	Thomas Schleusener	Sr.	6-4	200	Rapid City, S.D./Stevens
Punter	94	Thomas Schleusener	Sr.	6-4	200	Rapid City, S.D./Stevenss
Long Snapper	10	Sam Lundberg	Jr.	5-10	195	Ellendale, Minn./NRHEG
Short Snapper	18	Schuyler Thompson	Fr.	6-4	180	Millville, Minn./Plainview-Elgin-Millville
Holder	80	Jordan Sorensen	So.	5-6	145	St. Peter, Minn./St. Peter
Kick Returner	4	Gabriel Boyce	Jr.	5-10	175	Excelsior, Minn./Minnetonka
Kick Returner	81	Matt Boyce	Jr.	6-2	175	Excelsior, Minn./Minnetonka
Punt Returner	4	Gabriel Boyce	Jr.	5-10	175	Excelsior, Minn./Minnetonka

GUSTAVUS QUICK FACTS

School: Gustavus Adolphus College **Location:** St. Peter, Minnesota **Address:** 800 West College Ave.

St. Peter, MN 56082
Founded: 1886
Enrollment: 2,500
Nickname: Golden Gusties
Colors: Black and Gold
Stadium: Hollingsworth Field

Surface: Field Turf

Conference: Minnesota Intercollegiate Athletic

Conference (MIAC)

President: Rebecca M. Bergman Athletics Director: Tom Brown AD Office Phone: 507-933-7005 AD Email: brownie@gustavus.edu Head Trainer: Troy Banse

Compliance Coordinator: Jared Phillips Assistant Athletic Director: Jared Phillips Senior Women's Administrator: Kari Eckheart

Equipment Manager: Jed Friedrich National Affiliation: NCAA Division III Athletics Phone: 507-933 7617 Website: www.gustavus.edu/athletics

Sports Information Director: Ethan Armstrong

SID Cell Phone: 320-815-2351 SID Email: earmstr2@gustavus.edu Head Coach: Peter Haugen Phone: 507-933-7600

Email: phaugen2@gustavus.edu Alma Mater/Year: Bethel, 1991

Record/current school: 25-31 (Sixth season)

MIAC Record: 18-26 Assistant Coaches:

Corey Shea, Defensive Coordinator Charlie Cosgrove, Co-Offensive Coordinator Carlin Shoemaker, Co-Offensive Coordinator

Nate Johnson, Defensive Backs Eli Shoemaker, Wide Receivers Marc Bachman, Defensive Line Dennis Baldus, Defensive Line Christian White, Kickers

2013 Overall Record: 6-4 2013 MIAC Record/Place: 4-4 (Fifth) Starters Returning/Lost: 10/12 Offensive Formation: Spread

Base Defensive Formation: 4-3 Captains: Michael Hintze, Jake Forcier,

Zach Vine

First Year of Football: 1902

All-Time NCAA Tournament Record: 0-1 Last Postseason Appearance: 1987 All-Time Football Record: 479-339-21

MIAC Championships: 22

1926, 1927, 1933, 1935, 1936, 1937, 1940, 1945, 1946, 1950, 1951, 1952, 1953, 1954, 1955, 1958, 1957, 1967, 1968, 1971, 1972, 1987







2014 Saint John's University Johnnies Two-Deep at Gustavus, Oct. 18

OFFENSE

WIDE RECEIVER			EVAN CLARK 5-9, 180, So. Phoenix, Ariz./Apollo
			Dan Harrington 6-1, 180, So. Frisco, Texas/Wakeland
WIDE RECEIVER	1	-	JOSH BUNGUM 5-9, 180, Jr. Paynesville, Minn./Paynesville Area
	82	-	Brett Watercott 5-10, 185, Fr. Becker, Minn./Becker
TIGHT END	83	-	J.T. FORD 6-4, 225, Sr. Stevens Point, Wis./Stevens Point Area
	9	-	Alex Kreuser 6-5, 235, Sr. White Bear Lake, Minn./Totino-Grace
LEFT TACKLE	59	-	ALEX JAROSZ 6-4, 295, Sr. White Bear Lake, Minn./Totino-Grace
-	78	-	Zac McFarland 6-2, 250, So. St. Cloud, Minn./Tech
LEFT GUARD	51	-	BEN BROWN 6-1, 275, Jr. Ceylon, Minn./Fairmont
	53	-	Travis Brenny 6-3, 275, Sr. Cedar, Minn./St. Francis
CENTER	60	-	BEN ELI 6-4, 270, Jr. Avon, Minn./Albany
	74	-	Colin Fisher 6-3, 295, So. Eagan, Minn./Eagan
RIGHT GUARD	50	-	ROSS CARLSON 6-3, 300, Sr. Farwell, Minn./Alexandria
	77	-	Matt Kadrlik 6-0, 275, Jr. Inver Grove Heights, Minn./Simley
RIGHT TACKLE	58	-	ANDREW JAROSZ 6-3, 265, Fr. White Bear Lake, Minn./Totino-Grace
	54	-	Ryan Landherr 6-4, 245, So. Prior Lake, Minn./Prior Lake
QUARTERBACK	5	-	NICK MARTIN 6-3, 190, Jr. Plymouth, Minn./Wayzata
			Johnny Benson 5-10, 180, Sr. Becker, Minn./Becker
RUNNING BACK	(3S) 33	-	ZACK SUNDLY 6-0, 200, So. Harris, Minn./North Branch
	28	-	Brice Johnston 5-8, 175, Fr. New Orleans, La./Brother Martin
RUNNING BACK			SAM SURA 5-11, 200, Jr. South St. Paul, Minn./South St. Paul
			Antoine Taylor 5-8, 185, So. Sherman Oaks, Calif./North Hollywood
			DEFENSE
DEFENCIVE END	40		CEAN THIRADILL C. 2. 24F. C. I Castell Adda. (Castell Co. Cracker
DEFENSIVE END			SEAN TILLMAN 6-2, 245, Sr. Sartell, Minn./Sartell-St. Stephen
DEFENCIVE TACKLE			Ryan Michaelis 6-2, 205, Sr. Monticello, Minn./Monticello
DEFENSIVE TACKLE			BEN ROSSINI 6-3, 235, Sr. Inver Grove Heights, Minn./Rosemount
DESCRICIO (E TACIO) E			Brady Tetzloff 6-1, 260, Jr. Nicollet, Minn./Minnesota Valley Lutheran
DEFENSIVE TACKLE			SAM BRYNESTAD 6-5, 230, Jr. Stillwater, Minn./Stillwater Area
DEFENCIVE END			Peyton Thiry 6-2, 240, So. Lester Prairie, Minn./Lester Prairie-Holy Trinity
DEFENSIVE END			MATT WORKMAN 6-3, 225, Sr. Minneapolis, Minn./Holy Angels
LINEDACKED			Jordan Tumilson 6-2, 210, Jr. Apple Valley, Minn./Rosemount
LINEBACKER			CARTER HANSON 5-11, 195, So. Blue Earth, Minn./Blue Earth Area
LINEDACKED			Bruce London 5-9, 215, Sr. Nisswa, Minn./Brainerd
LINEBACKER			REID BJORKLUND 6-1, 195, Jr. South St. Paul, Minn./South St. Paul
LINEDACKED			Jack Pietruszewski 6-1, 220, So. South St. Paul, Minn./South St. Paul
LINEBACKER			ANDREW ROSE 6-2, 205, Sr. Stillwater, Minn./Stillwater Area
CODMEDDACK			Parker Anderson 6-0, 205, So. Prior Lake, Minn./Prior Lake
CORNERBACK			ANDREW NORRI 5-9, 180, Sr. Virginia, Minn./Virginia
CAFETY			Jeremy Piper 5-10, 180, So. La Place, La./East St. John
SAFETY			LUCAS GLOMB 5-10, 185, So. Woodbury, Minn./Hill-Murray
CAFETY			Randy Perez 5-9, 195, Jr. Murrieta, Calif./Vista Murrieta
SAFETY			GARRETT ACKERMAN 6-0, 195, So. Temecula, Calif./Great Oak
			Nick Tschida 6-1, 185, Fr. Watertown, Minn./Watertown-Mayer
CORNERBACK			TREVOR WARNER 6-0, 185, Jr. Murrieta, Calif./Vista Murrieta
	(90) 9	-	Michael Callanan 6-1, 185, Jr. Savage, Minn./Burnsville
			CDECIAL TEARS
			SPECIAL TEAMS
PUNTER	42	-	GRIFFIN TOOMEY 6-0, 195, So. Anchorage, Alaska/South
KICKER	19	-	ALEXI JOHNSON 5-6, 160, So. Shakopee, Minn./Shakopee
PUNT RETURN	1	_	JOSH BUNGUM 5-9, 180, Jr. Paynesville, Minn./Paynesville Area
			Brett Watercott 5-10, 185, Fr. Becker, Minn./Becker
	82	-	
KICK RETURN			
KICK RETURN	(2C) 22	-	EVAN CLARK 5-9, 180, So. Phoenix, Ariz./Apollo
KICK RETURN	(2C) 22	-	
	(2C) 22 82	-	EVAN CLARK 5-9, 180, So. Phoenix, Ariz./Apollo BRETT WATERCOTT 5-10, 185, Fr. Becker, Minn./Becker
LONG SNAPPER	(2C) 22 82 21	-	EVAN CLARK 5-9, 180, So. Phoenix, Ariz./Apollo BRETT WATERCOTT 5-10, 185, Fr. Becker, Minn./Becker LUCAS GLOMB 5-10, 185, So. Woodbury, Minn./Hill-Murray
	(2C) 22 82 21 60	-	EVAN CLARK 5-9, 180, So. Phoenix, Ariz./Apollo BRETT WATERCOTT 5-10, 185, Fr. Becker, Minn./Becker



GUSTAVUS NUMERICAL ROSTER

No.	Name	Yr.	Pos.	Ht.	Wt.	Hometown/ High School	47	Derek Lauermann	Fr.	DB	5-9	185	Eagan, Minn./Eagan
1	Harrison Feldkamp	Jr.	TE	6-4	240	Sibley, lowa/Sibley-Ocheyedan	48		Fr.	LB	6-3	205	Watertown, Minn./Watertown Mayer
2	George Buchner	So.	WR	6-0	195	Excelsior, Minn./Minnetonka	49	Hunter Hoaglund	Fr.	LB	5-10	195	Excelsior, Minn./Minnetonka
3	Mitch Hendricks	Jr.	QB	5-11	160	Bemidji, Minn./Bemidji	50		Sr.	DL	6-2	220	Hamburg, Minn./Central
4	Gabriel Boyce	Jr.	WR	5-10	175	Excelsior, Minn./Minnetonka	51	-	Fr.	LB	5-10	210	New Prague, Minn./New Prague
5	Michael Hintze	Sr.	DB/W		190	Brooklyn Park, Minn./Park Center	52	-	So.	LB	6-0	200	La Crosse, Wis./Aquinas
6	Luke Martinez	Jr.	TE	6-1	210	Lenexa, Kan./Saint Thomas Aquinas	53		So.	LB	6-1	210	Norwood, Minn./Central
7	Kyle Krzmarzick	Jr.	LB	5-10	210	Sleepy Eye, Minn./Sleepy Eye St. Mary's	54		Fr.	DL	5-10	240	Montgomery, Minn./Tri-City United
8	Spencer Chinelly	Sr.	WR	6-0	190	Bloomington, Minn./Jefferson	55	Collin Munoz	Jr.	OL.	6-0	250	Jackson, Minn./Jackson County Central
9	S. Pablos Velez Medina	S0.	WR	6-3	195	Cancun, Mexico/Instituto Cesare	56		So.	LB	5-11	210	North Mankato, Minn./West
10	Sam Lundberg	Jr.	QB	5-10	195	Ellendale, Minn./NRHEG	57	Tristan Schissler-Sjoberg		LB	6-0	200	Blaine, Minn./Blaine
11	Zack Martinez	Jr.	LB	6-1	220	Lenexa, Kan./Saint Thomas Aquinas	58		So.	LB	6-1	200	Richfield, Minn./Richfield
12	Nick Frandsen	Sr.	DB	6-1	185	North Oaks, Minn./Totino-Grace	58		Fr.	OL.	6-5	330	Cambridge, Minn./Cambridge-Isanti
12	Nick Vanek	Fr.	QB	6-4	185	Prior Lake, Minn./Prior Lake	59		So.	OL	6-0	245	Maple Grove, Minn./Totino-Grace
13	Michael Schnabel	Sr.	WR	6-2	185	Champlin, Minn./Champlin Park	60		So.	OL	6-4	245	North Branch, Minn./North Branch
14	Drew Fredericksen	SI. Fr.	WR	6-1	170	Forsyth, III./Maroa-Forsyth	61		Su. Fr.	DL	6-0	200	Virginia, Minn./Virginia
15	Anders Raarup	Fr.	LB	6-2	215	Eagan, Minn./St. Thomas Academy	62	Marcus Kelly	п. Jr.	OL	6-1	260	Woodbury, Minn./East Ridge
16	Tanner Mireault		DB	6-0	170	Mahtomedi, Minn./Mahtomedi			So.	OL OL	6-3	260	Buffalo, Minn./Maple Lake
	Aaron Peterson	Fr. Fr.	RB	6-0	175	Owatonna, Minn./Owatonna	63		50. Fr.	OL OL	0-3 6-2	305	Cannon Falls, Minn./Cannon Falls
17			DB		165		64 cr	-			6-2		Eden Prairie, Minn./Eden Prairie
18				5-11		Cancun, Mexico/La Salle Cancun	65	Ethan Stordahl	Fr.	0L		220	
18	Schuyler Thompson	Fr.	QB	6-4	180	Millville, Minn./Plainview-Elgin-Millville	66		Sr.	0L	5-11	255	Lino Lakes, Minn./Centennial
19	Mitch Feske	So.	WR	6-2	170	St. Paul, Minn./Johnson	67	Scott Newby	Jr.	0L	6-2	260	Lakeville, Minn./Lakeville South
20	Tanner Jensen	So.	DB	6-1	160	Lewiston, Minn./Lewiston-Altura	68	Chris Nelson	Fr.	DL	6-0	210	New London, Minn./New London-Spicer
20	Karim Ortiz Ham Sosa	Fr.	RB	5-11	180	Bahia De Banderas, Mexico/Leonardo Da Vinci	69		Sr.	DL	6-2	295	Overland Park, Kan./Blue Valley West
21	Andrew Lonneman	Sr.	DL	6-3	230	Adrian, Minn./Adrian	70	Jeremy Pastir	Fr.	0L	5-10	275	Plymouth, Minn./Benilde-St. Margaret's
22	Jamari Brooks-Gladden	So.	DB	5-10	205	Chicago, III./Lincoln Park	71		Sr.	DL	6-0	265	Savage, Minn./Burnsville
23	Philip Sun	Jr.	DB	5-10	200	Doral, Fla./International American School	72	Patrick Rosvold	Jr.	0L	5-10	240	Inver Grove Heights, Minn./South St. Paul
23	Jordan Nelson	Fr.	RB	5-10	185	Lake Lillian, Minn./ACGC	73	Brian Franz	Jr.	0L	6-1	285	Edina, Minn./Edina
24	Matt Keller	Sr.	LB	6-0	225	Eagan, Minn./Eagan	74	Zach LaFavor	Fr.	0L	6-1	295	Le Center, Minn./New Prague
25	Anthony Boyce	Sr.	LB	6-1	215	Excelsior, Minn./Minnetonka	75	Joe Schultz	Fr.	0L	6-2	250	Mendota Heights, Minn./St. Thomas Academy
25	Jake Olson	Fr.	RB	5-10	195	Stillwater, Minn./Stillwater Area	77	Brandon Anderson	Jr.	DL	6-0	290	Eden Valley, Minn./Eden Valley-Watkins
26	Cameron Cropsey	Sr.	DL	6-2	225	Eagan, Minn./Eastview	78	•	Fr.	0L	6-5	315	Elk River, Minn./Elk River
27	Xavier Fust	Sr.	DB	5-10	205	Columbia Heights, Minn./Totino-Grace	79	Matt Christianson	Jr.	0L	6-2	300	Inver Grove Heights, Minn./Simley
28	Riley Trnka	So.	DL	6-0	200	Waconia, Minn./Waconia	80		So.	WR	5-6	145	St. Peter, Minn./St. Peter
28	Nathan Hajder	Fr.	DB	5-10	160	Rogers, Minn./Rogers	81	Matt Boyce	Jr.	WR	6-2	175	Excelsior, Minn./Minnetonka
29	Leeland Lauti	Fr.	RB	5-8	188	Ewa Beach, Hawaii/Damien Memorial	82	Casey Decker	Fr.	TE/P	6-1	205	Mapleton, Minn./Maple River
29	Sheldon Knutson	So.	DB	5-8	160	Lewiston, Minn./Lewiston-Altura	83	Jamie Fischer	Jr.	WR	5-9	190	Nicollet, Minn./Nicollet
30	Mason Kaliszewski	So.	LB	5-11	205	Dayton, Minn./Totino-Grace	84	Hunter Johnson	Fr.	WR	5-7	165	Cannon Falls, Minn./Cannon Falls
30	Cam Hufendick	Fr.	WR	5-10	165	Minneapolis, Minn./Edina	85	Ellis Hirman	Fr.	WR	6-3	190	Zumbrota, Minn./Zumbrota-Mazeppa
31	Jacob Gonzalez	Fr.	DB	5-11	175	Woodbury, Minn./Hill-Murray	86	Scott Eischens	Fr.	WR	6-2	175	Victoria, Minn./Chanhassen
32	DaiVon Poole	Fr.	RB	5-8	170	San Angelo, Texas/Wiesbaden	87	Sam Branstad	Sr.	WR	6-2	200	Minneapolis, Minn./Washburn
33	Kyler Trnka	Sr.	TE	6-0	230	Waconia, Minn./Waconia	88	Trevor Maxwell	So.	WR	5-10	190	Prior Lake, Minn./Prior Lake
34	David Cliett	So.	RB	5-9	200	Maplewood, Minn./Hopkins	89	lan Napiorkowski	Fr.	WR	6-3	180	St. Charles, III./Burlington Central
35	Zach Rehnelt	Jr.	DB	5-11	175	Laguna Niguel, Calif./Tesoro	90	Iker Ortiz Hidalgo	So.	DL	6-2	205	Cancun, Mexico/Tec-Milenio
36	Calvin Sanders	Fr.	DB	5-7	160	Blue Earth, Minn./Blue Earth Area	91	Trent Blom	Fr.	DL	6-0	250	Ironton, Minn./Crosby Ironton
36	Bruno Rocha	So.	RB	5-5	140	Cancun, Mexico/Universidad Tec Millenio	92	Jackson Eliason	Sr.	K	5-10	170	Rosemount, Minn./Rosemount
37	Jake Forcier	Sr.	DB	6-1	190	Watkins, Minn./Eden Valley-Watkins	93	Mitch Snare	Sr.	DL	6-0	280	Rosemount, Minn./Rosemount
38	Zach Burrington	Sr.	DB	6-1	195	Plymouth, Minn./Maple Grove	94	Thomas Schleusener	Sr.	K/P	6-4	200	Rapid City, S.D./Stevens
38	Jeff Graybill	Sr.	DB	5-10	175	Minneapolis, Minn./Providence Academy	95	Adam Neubarth	Jr.	DL	6-3	240	Cologne, Minn./Central
39	Bill Rodning	Jr.	DB	5-8	185	Fergus Falls, Minn./Fergus Falls	96	Christian Kvalseth	Sr.	K/P	6-1	185	Savage, Minn./Prior Lake
40	Zach Tvedten	Sr.	DL	5-10	215	Elmore, Minn./Blue Earth Area	97	Sam Kimball	Fr.	DL	5-10	230	Shoreview, Minn./Mounds View
41	Andrew Allen	So.	LB	6-0	200	Richfield, Minn./Richfield	98		Fr.	K	6-5	195	Lakeville, Minn./Lakeville South
42	Parker Gessner	Jr.	DB	5-9	175	Anoka, Minn./St. Francis	99	Levi Folkert	Jr.	DL	6-3	220	Elgin, Minn./Plainview-Elgin-Millville
43	Derek Wilking	Jr.	TE	6-1	195	Nicollet, Minn./Nicollet							
44	Daniel Trentacoste	Fr.	DB	5-9	180	Orland Park, Ill./Carl Sandburg							
45	Jake Douglas	Jr.	WR	6-3	220	Montevideo, Minn./Montevideo							
46	Levi Gibbs	Jr.			190	LaPorte, Colo./Poudre							
						* *							



GUSTAVUS ALPHABETICAL/PRONUNCIATION ROSTER

41	Andrew Allen
77	Brandon Anderson
91	Trent Blom
98	Brendan Boche
4	Gabriel Boyce (BOY-ss)
25	Anthony Boyce (BOY-ss)
81	Matt Boyce (BOY-ss)
87	Sam Branstad
22	Jamari Brooks-Gladden
2	George Buchner
_	
38	Zach Burrington
8	Spencer Chinelly
_	Matt Christianson
	David Cliett (CLEYE-ett)
	Logan Cooper
26	Cameron Cropsey
9	Sergio De Pablos Velez Medina
82	Casey Decker
45	Jake Douglas
41	Scott Eischens (EYE-shens)
92	Jackson Eliason
54	Kyle Ellingsworth
1	Harrison Feldcamp
19	Mitch Feske (FESKEE)
83	Jamie Fischer
99	Levi Folkert
37	Jake Forcier (FORCE-ear)
12	Nick Frandsen (fr-A-ndsen)
	Brian Franz (FRAH-nz)
14	Drew Fredericksen
27	Xavier Fust (ZAVIER)
_	Parker Gessner
	Levi Gibbs
31	Jacob Gonzalez
_	Jeff Graybill
53	
28	Trevor Groschen (GROW-shen)
_	Nathan Hajder
3	Mitch Hendricks
5	Michael Hintze
_	Ellis Hirman
	Hunter Hoaglund
	Cam Hufendick
56	Tyler Jakes
20	Tanner Jensen
58	Alexander Jensen
_	Hunter Johnson
$\overline{}$	Mason Kaliszewski (kali-ZOO-ski)
24	Matt Keller
62	Marcus Kelly
97	Sam Kimball
29	Sheldon Knutson
63	Isaac Kotila (CUT-a-la)
58	Kevin Krohn (KROH-n)
7	Kyle Krzmarzick (kriz-MAR-zick)
96	Christian Kvalseth
74	Zach LaFavor
64	Jake Langevin (LAYNJ-a-vin)
47	Derek Lauermann
35	Leelan Lauti
21	Andrew Lonneman
10	Sam Lundberg
6	Luke Martinez
_	Euro Fiartificz

11	Zack Martinez
88	Trevor Maxwell
51	Alex McHugh
52	Philip Meddaugh
61	Matt Mehrkens (MER-kins)
18	Mauricio Miranda Flores
16	Tanner Mireault
55	Collin Munoz
89	lan Napiorkowski
23	Jordan Nelson
68	Chris Nelson
95	Adam Neubarth (NEW-barth)
67 25	Scott Newby Jake Olson
20	Karim Ortiz Ham Sosa
90	Iker Ortiz Hidalgo (EE-ker)
50	Barret Panning
70	Jeremy Pastir (past-EAR)
69	Travis Pepper
17	Aaron Peterson
32	DaiVon Poole (DAY-von)
15	Anders Raarup
78	Cody Raduenz (RAY-denz)
35	Zach Rehnelt
36	Bruno Rocha (ROCKA)
39	Bill Rodning
72	Patrick Rosvold
36	Calvin Sanders
94	Thomas Scheusener (SHLOOZ-ner)
57	Tristan Schissler-Sjoberg
60	Jake Schmitz
13	Michael Schnabel (SCHNAY-bl)
75	Joe Schultz
71 93	Zach Severson (SEE-ver-sen) Mitch Snare
80	Jordan Sorenson
65	Ethan Stordahl
23	Philip Sun
59	Joe Theiler (THY-ler)
18	Schuvler Thompson
44	Daniel Trentacoste
28	Riley Trnka (TRINKA)
33	Kyler Trnka (TRINKA)
40	Zach Tvedten
12	Nick Vanek
66	Zach Vine
43	Derek Wilking

Head Coach/Tight Ends: Peter Haugen

Defensive Coordinator/Linebackers: Corey Shea

Co-Offensive Coordinator/Quarterbacks: Carlin Shoemaker Co-Offensive Coordinator/Offensive Line: Charlie Cosgrove

Defensive Backs: Nate Johnson Defensive Line: Dennis Baldus Defensive Line: Marc Bachman Wide Receivers: Eli Shoemaker Kickers: Christian White



SAINT JOHN'S NUMERICAL ROSTER

No.	Name	Pos.	Ht	Wt.	Yr.	Hometown/High School	45	Ryan Michaelis	Sr.	LB	6-2	205	Monticello, Minn./Monticello
1	Jeremy Piper	So.	DB	5-10	180	La Place, La./East St. John	46	Connor Flaherty	So.	RB	6-0	215	Duluth, Minn./Marshall
1	Josh Bungum	Jr.	WR	5-9	180	Paynesville, Minn./Paynesville Area	47	Matt Workman	Sr.	DL	6-3	225	Minneapolis, Minn./Holy Angels
2	Trevor Warner	Jr.	DB	6-0	185	Murrieta, Calif./Vista Murrieta	48	Josh Sitarz	Fr.	LB	6-2	210	Maple Grove, Minn./Totino-Grace
2	Mitch Messman	Fr.	QB	5-11	215	Burtrum, Minn./Holdingford	50	Ross Carlson	Sr.	0L	6-3	300	Farwell, Minn./Alexandria
3	Carter Hanson	So.	LB	5-11	195	Blue Earth, Minn./Blue Earth Area	51	Ben Brown	Jr.	0L	6-1	275	Ceylon, Minn./Fairmont
4	Joe Robel	Fr.	DB	6-0	195	Blaine, Minn./Blaine	53	Trevor Dittberner	Fr.	LB	6-0	215	St. Paul, Minn./Mahtomedi
5	Parker Anderson	So.	LB	6-0	205	Prior Lake, Minn./Prior Lake	53	Travis Brenny	Sr.	0L	6-3	275	Cedar, Minn./St. Francis
5	Nick Martin	Jr.	QB	6-3	190	Plymouth, Minn./Wayzata	54	Ryan Landherr	So.	0L	6-4	245	Prior Lake, Minn./Prior Lake
6	Troy Kray	Fr.	LB	6-0	200	Maple Grove, Minn./Osseo	55	Jordan Tumilson	Jr.	LB	6-2	210	Apple Valley, Minn./Rosemount
7	Randy Perez	Jr.	DB	5-9	195	Murrieta, Calif./Vista Murrieta	56	Ben Rossini	Sr.	DL	6-3	235	Inver Grove Heights, Minn./Rosemount
7	Dan Harrington	So.	WR	6-1	180	Frisco, Texas/Wakeland	57	Tony Yost	So.	0L	6-3	255	Eden Prairie, Minn./Eden Prairie
8	Garrett Ackerman	So.	DB	6-0	195	Temecula, Calif./Great Oak	58	Andrew Jarosz	Fr.	0L	6-3	265	White Bear Lake, Minn./Totino-Grace
9	Michael Callanan	Jr.	DB	6-1	185	Savage, Minn./Burnsville	59	Alex Jarosz	Sr.	0L	6-4	295	White Bear Lake, Minn./Totino-Grace
9	Alex Kreuser	Sr.	TE	6-5	235	White Bear Lake, Minn./Totino-Grace	60	Ben Eli	Jr.	0L	6-4	270	Avon, Minn./Albany
10	Nick Tschida	Fr.	DB	6-1	185	Watertown, Minn./Watertown-Mayer	62	Peyton Thiry	So.	DL	6-2	240	Lester Prairie, Minn./Lester Prairie-Holy Trinity
11	David Franta	Fr.	DB	5-11	180	Winnebago, Minn./Blue Earth Area	63	Collin Blenker	Sr.	0L	6-3	275	Albany, Minn./Albany
12	Gunnar Anderson	So.	QB	6-2	215	International Falls, Minn./International Falls	64	Michael Beckmann	So.	0L	6-3	235	Faribault, Minn./Bethlehem Academy
15	Johnny Benson	Sr.	QB	5-10	180	Becker, Minn./Becker	65	Bryce Jeppesen	Sr.	0L	6-2	285	Sauk Rapids, Minn./Sauk Rapids-Rice
16	Billy Brandecker	Fr.	QB	6-2	195	South St. Paul, Minn./South St. Paul	69	Dan Holtkamp	Jr.	0L	6-1	280	Glenwood, Minn./Minnewaska Area
17	Dylan Jackson	So.	DB	6-3	195	Prior Lake, Minn./Prior Lake	74	Colin Fisher	So.	0L	6-3	295	Eagan, Minn./Eagan
18	Joe Sullivan	Sr.	DB	6-0	185	Wheaton, III./Wheaton Warrenville South	76	Michael Pettit	So.	0L	6-3	250	Baxter, Minn./Pillager
19	Alexi Johnson	So.	K/P	5-6	160	Shakopee, Minn./Shakopee	77	Eric Pelant	So.	DL	6-2	240	St. Cloud, Minn./Cathedral
20	Mack Short	Fr.	DB	5-8	175	Inver Grove Heights, Minn./Simley	77	Matt Kadrlik	Jr.	OL.	6-0	275	Inver Grove Heights, Minn./Simley
21	Lucas Glomb	So.	DB	5-10	185	Woodbury, Minn./Hill-Murray	78	Zac McFarland	So.	0L	6-2	250	St. Cloud, Minn./Tech
21	Antoine Taylor	So.	RB	5-8	185	Sherman Oaks, Calif./North Hollywood	80	Malik Mills	So.	WR	5-11	195	Belle Rose, La./Assumption
22	Andrew Norri	Sr.	DB	5-9	180	Virginia, Minn./Virginia	82	Brett Watercott	Fr.	WR	5-10	185	Becker, Minn./Becker
22	Evan Clark	So.	WR	5-9	180	Phoenix, Ariz./Apollo	83	J.T. Ford	Sr.	TE	6-4	225	Stevens Point, Wis./Stevens Point Area
23	Sam Scoblic	Jr.	DB	5-11	190	Lester Prairie, Minn./Lester Prairie-Holy Trinity	86	Bowe Blatz	So.	WR	6-2	185	Shorewood, Minn./Minnetonka
23	Rob Voshell	Sr.	WR	6-1	190	Sartell, Minn./Sartell-St. Stephen	88	Parker Hagen	So.	TE	6-3	225	Sartell, Minn./Sartell-St. Stephen
24	Jack Pietruszewski	S0.	LB	6-1	220	South St. Paul, Minn./South St. Paul	90	Brady Tetzloff	Jr.	DL	6-1	260	Nicollet, Minn./Minnesota Valley Lutheran
25	Reid Bjorklund	Jr.	LB	6-1	195	South St. Paul, Minn./South St. Paul	91	Matt Hobby	Fr.	DL	6-2	240	Temecula, Calif./Great Oak
26	Chase Myhran	Sr.	WR	6-2	175	Orono, Minn./Orono	96	Sam Brynestad	Jr.	DL	6-5	230	Stillwater, Minn./Stillwater Area
27	Billy Gagliardi	Jr.	WR	6-0	190	St. Cloud, Minn./Tech	97	Mitchel Niehaus	So.	DL	6-2	240	Melrose, Minn./Melrose Area
28	Michael Manthey	So.	DB	5-11	180	Rice, Minn./St. Cloud Cathedral	98	Vinny Lamovec	Sr.	K/P	5-9	165	Eden Prairie, Minn./Eden Prairie
28	Brice Johnston	Fr.	RB	5-8	175	New Orleans, La./Brother Martin	30	VIIIIIY LAITIOVEC	31.	N/Γ	J-3	103	Lucii Fidine, Pililii./ Lucii Fidine
29	Jordan Tradewell	Sr.	WR	6-0	175	Cedar, Minn./St. Francis	Hoa	d Coach: Gary Fasching					
30	Ben Beuning	Fr.	RB	5-10	210	New London, Minn./New London-Spicer		ensive Coordinator: Jerr	v Uanao	n			
31	Daerek Wilson	Fr.	LB	6-0	200	San Antonio, Texas/Reagan		ensive Coordinator: Jen					
	Sam Sura		RB	5-11	200	South St. Paul, Minn./South St. Paul		Defensive Coordinator/I	_		• Drande	n Noval	,
31 72	Dusty Krueger	Jr. Er	RB	5-10	185	Lake Elmo, Minn./Hill-Murray		ensive Line/Special Tear					
32 77	Andrew Rose	Fr. Sr		6-2		Stillwater, Minn./Stillwater Area		l e Receivers: Kole Hecke		illiatoi.	Daimen	Dullion	Cedux
33 77		Sr.	LB	6-0	205 200			e nsive Line: Jim Mader	HUUH				
33 74	Zack Sundly	So.	RB			Harris, Minn./North Branch			ch				
34 70	Bryan Bowar	So.	LB	5-10	205	Rice, Minn./St. Cloud Cathedral		ining Backs: Charlie Wel:	211				
35	Nick Adzick	So.	LB	6-0	210	Minnetonka, Minn./Orono		rterbacks: Michael Orts					
35 77	Jake Stuedemann	Fr.	RB	5-9	180	Glencoe, Minn./Glencoe-Silver Lake		ebackers: John Gans					
37 70	Drake Matuska	Jr.	LB	6-3	230	Kasson, Minn./Kasson-Mantorville	Running Backs: Jake Essler						
39	Bruce London	Sr.	LB	5-9	215	Nisswa, Minn./Brainerd							
40	Sean Tillman	Sr.	DL	6-2	245	Sartell, Minn./Sartell-St. Stephen							
42	Griffin Toomey	So.	K/P	6-0	195	Anchorage, Alaska/South							
42	Nick Simon	Jr.	TE	6-4	215	New Ulm, Minn./Cathedral							
44	Reed Dunbar	So.	TE	6-4	230	Waconia, Minn./Glencoe-Silver Lake							





HEAD COACH PETER HAUGEN

YEARS AT GUSTAVUS: Six RECORD AT GUSTAVUS: 25-31 OFFICE PHONE: 507-933-7660 EMAIL: phaugen2@gustavus.edu

THE HAUGEN FILE

HOMETOWN

• Minneapolis, Minnesota

EDUCATION

- Bachelor's Degree: Physical Education (Bethel `91)
- Master's Degree: Educational Leadership (Bethel `98)
- Educational Administrative Licensure K-12 (Saint Mary's `07)

FAMILY

• Wife, Brenda; children Zeke, Zoe, and Zetta

COACHING

- 1992-93 Offensive Line Coach, Bethel University
- 1994-2008 Head Coach, Washburn High School

PROGRAM PRINCIPLES

• Vision: To be a team of Leaders, Scholars, and Servants who live a life of purpose and share a passion to be champions.

PROGRAM OUTCOMES

• Relationships Forged, Growth Challenged, Paths Defined

YEAR-BY-YEAR AT GUSTAVUS

<u>Year</u>	Overall	MIAC	Conf. Finish
2009	4-6	3-5	7th
2010	4-6	3-5	6th
2011	2-8	2-6	7th
2012	3-7	2-6	7th
2013	6-4	4-4	5th
2014	4-0	2-0	
TOTALS	25-31	18-26	

Peter Haugen, a native of Minneapolis and a 1991 graduate of Bethel University, is in his sixth year as head football coach at Gustavus Adolphus College.

The Gustavus football team capped the most successful season during head Coach Peter Haugen's tenure with an overall record of 6-4 and an MIAC mark of 4-4. Gustavus picked up signature wins over St. Olaf 45-19 on Homecoming in late-September and Saint John's in a double-overtime thriller 23-20 in early-November. Of Gustavus's four losses in 2013, three were by eight or fewer points. In the MIAC's post-season honors, first team all-conference recipients included senior running back Jeffrey Dubose (St. Paul, Minn.), senior center David Gschneidner (Edina, Minn.), and senior guard Lyle Opdahl (Norwood Young America, Minn.) on offense, and senior defensive tackle Donte Green (Minneapolis, Minn.), senior linebacker Joe Haas (Mission, Kan.), and junior cornerback Zach Dilger (South St. Paul, Minn.) on defense.

In five-plus seasons at the head of the Gustavus Adolphus football program, Haugen has compiled an overall record of 25-31 and an MIAC record of 18-26.

Haugen, who was the head football coach at Washburn High School for 15 years prior to coming to Gustavus, compiled an overall record of 111-44 during that span, while winning 11 league championships and posting a league record of 76-8. He directed the Millers to the Class AAAA quarterfinals in 2007 finishing with a mark of 9-3. In his last season as the Millers head coach, Haugen's squad posted a mark of 8-2. While building the program at Washburn, Haugen increased player participation from 35 players in 1994 to 110 players. He also implemented academic monitoring and meal programs for student athletes as well as creating and directing the highly successful Washburn Athletic Leadership Academy. He served as the chair of the Minneapolis Football Conference this past year and he is an active clinician working at many local and regional clinics including the NIKE Coach of the Year clinic. Haugen was also a member of the Metro coaching staff for the Minnesota All-Star game in 1998. He started his coaching career at his alma mater serving as the offensive line coach during the 1992 and 1993 seasons.

A three-sport standout at Bethel, Haugen was a starting tight end on the football team, a starting goaltender on the hockey team, and a starting catcher on the baseball team in the late '80s and early 90s. In his senior year, he earned All-Conference honors in football, and was selected Most Valuable Player of the hockey team.

Haugen became the 17th head coach in the 98-year history of Gustavus football. The Golden Gusties have a long and storied football tradition that includes 22 MIAC titles. The program ranks in the top-50 all-time in Division III (out of 235 institutions) with a .580 winning percentage.

Along with great teams, Gustavus has also been blessed with many outstanding individual players, which includes 29 players who have received All-America honors, 13 who have received CoSIDA Academic All-America honors, and five who have received NCAA Postgraduate Scholarships. Most recently in 2014, senior cornerback Torey Asao was named a CoSIDA Academic All-America honoree.

Peter, and his wife, Brenda live in St. Peter with their three children, Zeke (16), Zoe (14), and Zetta (8).



THE LAST TIME IT HAPPENED...

Individual Rushing

100+ Yards: 123 - Leeland Lauti vs. St. Olaf (10/11/14)

200+ Yards: 264 - Jeffrey Dubose vs. Carleton (11/9/13)

3+ Touchdowns: 3 - Jeffrey Dubose vs. Concordia (11/16/13)

4+ Touchdowns: 4 - Jeffrey Dubose vs. Carleton (11/9/13)

Run of 50+ Yards: 61 - Mitch Hendricks vs. Carleton (10/4/14)

30+ Carries: 35 - Jeffrey Dubose vs. Concordia (11/16/13)

Opponent 100+ Yards: 145 - JJ Strnad, St.

Individual Passing

Olaf (10/11/14)

300+ Yards: 383 - Mitch Hendricks vs. Carleton (10/4/14)

400+ Yards: 504 - Mitch Hendricks vs. Augsburg (9/27/14)

500+ Yards: 504 - Mitch Hendricks vs. Augsburg (9/27/14)

30+ Completions: 33 - Mitch Hendricks vs. Augsburg (9/27/14)

50+ Attempts: 65 - Dean Kraus vs. Bethel (11/2/85)

4+ Touchdowns: 4 - Mitch Hendricks vs. Carleton (10/4/14)

5+ Touchdowns: 7 - Mitch Hendricks vs. Augsburg (9/27/14)

6+Touchdowns: 7 - Mitch Hendricks vs. Augsburg (9/27/14)

Opponent 300+ Yards: 346 - Ayrton Scott, Augsburg (9/27/14)

Individual Receiving

100+ Yards: 125 - Gabriel Boyce vs. St. Olaf (10/11/14)

200+ Yards: 252 - Chad Arlt vs. Augsburg (10/27/07)

3+ Touchdowns: 3 - Gabriel Boyce vs. St. Olaf (10/11/14)

Reception of 50+ Yards: 50 - Phillip Butler vs. Augsburg (9/15/12)

10+ Receptions: 12 -Matt Boyce vs. Augsburg (9/27/14)

11 - Gabriel Boyce vs. Augsburg (9/27/14) Opponent 100+ Yards: 128 - Alex Nelson,

St. Olaf (10/11/14)

Individual Special Teams

Punt Return TD: Ethan Armstrong vs. Macalester (10/21/06)

Kickoff Return TD: Greg Lane vs. Concordia (11/14/09)

Blocked Punt Return TD: Dan Opitz vs. St. Olaf (9/24/11)

Field Goal of 40+ Yards: 42 - Tom Huepenbecker vs. Mayville (9/17/11) Field Goal of 50+ Yards: 52 - Ryan Boutwell vs. Macalester (9/20/97)

Punt of 60+ Yards: 62 - Jordan Rudenick vs. Simpson (9/8/12)

Punt of 70+ Yards: 74 - Shane McClinton vs. St. Thomas (10/5/96)

Opponent Punt Return TD: Ross Yeast, Coe (9/13/08)

Opponent Kick Return TD: H. Bourne-McFarlane, Augsburg (9/15/12)

Individual Defense

2+ Interceptions: 2 - Jake Forcier vs. Augsburg (9/27/14)

3+ Interceptions: 3 - Mike Fabel vs. Concordia (11/15/08)

Interception Return TD: Torey Asao vs. Simpson (9/8/12)

Fumble Return TD: Beau Bachman vs. Hamline (10/5/13)

3+ Sacks: 3.0 - Andrew Lonneman vs. Simpson (9/8/12)

Team Rushing

200+ Yards: 204 vs. Carleton (10/4/14) **300+ Yards:** 320 vs. St. Olaf (9/22/12) **Fewer Than 100 Yards:** 93 vs. Augsburg (9/27/14)

Negative Yards: -6 vs. Bethel (10/16/10) Multiple Players w/100+ Yards: Jeffrey Dubose (131) and Muresuk Mena (116) vs. Hamline (9/29/12)

4+ Touchdowns: 4 vs. Carleton (11/9/13) **5+ Touchdowns:** 5 vs. Hamline (10/5/13) **50+ Carries:** 54 vs. St. Thomas (10/11/03) **Opponent 200+ Yards:** 200 vs. Augsburg (9/27/14)

Opponent 300+ Yards: 302 vs. Concordia (11/10/12)

Opponent Fewer than 100 Yards: 30 vs. Carleton (10/4/14)

Opponent Negative Yards: -16 vs. Macalester (9/25/99)

Team Passing

300+ Yards: 397 vs. Carleton (10/4/14) **400+ Yards:** 504 vs. Augsburg (9/20/14) **Fewer Than 100 Yards:** 77 vs. St. Olaf (9/22/12)

30+ Completions: 33 vs. Augsburg (9/20/14)

50+ Attempts: 65 - vs. Bethel (11/2/85) **Multiple Players w/100+ Receiving Yards:** Matt Boyce (166), Gabriel Boyce (107) vs. Carleton (10/4/14)

4+ Touchdowns: 4 vs. Carleton (10/4/14) **5+ Touchdowns:** 7 vs. Augsburg (9/27/14) **6+ Touchdowns:** 7 vs. Augsburg (9/27/14) **Opponent 300+ Yards:** 346 vs. Augsburg (9/27/14)

Opponent Fewer Than 100 Yards: 17 vs. Carleton (11/12/11)

Team Scoring

40+ Points: 50 vs. Carleton (10/4/14) **50+ Points:** 50 vs. Carleton (10/4/14) **60+ Points:** 66 vs. National Polytechnic

Opponent 40+ Points: 41 vs. Bethel (10/26/13)

Opponent 50+ Points: 59 vs. St. Olaf

Was Shut Out: 10/13/12 vs. Valley City State Shut Out Opponent: 10/4/14 vs. Carleton

Team Offense

400+ Total Yards: 453 vs. St. Olaf (10/11/14) **500+ Total Yards:** 601 vs. Carleton

(10/4/14)

(10/4/14)

600+ Total Yards: 601 vs. Carleton

(10/4/14)

Fewer Than 100 Total Yards: 97 vs. Bethel (10/16/10)

Team Defense

Opponent Fewer Than 150 Yards: 58 vs. Carleton (10/4/14)

Opponent More Than 400+ Yards: 418 vs. Bethel (10/26/13)

Opponent More Than 500+ Yards: 546 vs. Augsburg (9/27/14)

Overtime

Win: 23-20 vs. Saint John's 2OT (11/2/13) **Loss**: 20-27 vs. St. Olaf 2OT (11/8/08)



2014 MIAC STATISTICAL LEADERS

TEAM STATISTICS - TOTAL OFFENSE

Rk	Team	GP	Rush	Pass	Tot./Off.	YPG	Pts.	PPG
1	Gustavus	6	833	2310	3143	523.8	276	460
2	St. Thomas	5	1255	1242	2497	499.4	196	39.2
3	Augsburg	5	957	1248	2205	441.0	158	31.6
4	Concordia	6	1320	1277	2597	432.8	196	32.7
5	Hamline	5	956	1066	2022	404.4	121	24.2
6	Bethel	5	998	979	1977	395.4	157	31.4
7	Saint John's	5	1132	717	1849	369.8	145	29.0
8	St. Olaf	6	426	1048	1474	245.7	69	11.5
9	Carleton	6	746	561	1307	217.8	82	13.7

PASSING

Rk	Name	Team	GP	Comp.	Att.	Pct.	Yds.	Y/G	Y/A	TD	Int.	Long
1	M Hendricks	Gustavus	6	169	216	78.2%	2249	374.8	10.4	27	2	49
2	A Scott	Augsburg	5	98	166	59.0%	1248	249.6	7.5	13	6	92
3	T Bona	Hamline	5	99	170	58.2%	1026	205.2	6.0	8	4	53
4	G Neal	Concordia	6	98	158	62.0%	1231	205.2	7.8	8	3	49
5	E Peterson	Bethel	5	77	121	63.6%	944	188.8	7.8	10	3	77
6	N Penz	St. Olaf	6	118	201	58.7%	1037	172.8	5.2	5	4	54
7	M O'Connell	St. Thomas	5	67	106	63.2%	766	153.2	7.2	5	2	32
8	N Martin	Saint John'	's 4	34	52	65.4%	441	110.2	8.5	6	1	49
9	J Gould	St. Thomas	4	30	46	65.2%	400	100.0	8.7	3	2	40
10	Z Creighton	Carleton	6	42	79	53.2%	409	68.2	5.2	2	6	63

RUSHING

Rk	Name	Team	GP	Rush	Yds.	Y/G	Avg.	TD	Long	Fum.	Lost.
1	S Sura	Saint John's	5	129	875	175.0	6.8	- 8	47	2	1
2	A Duncan	Hamline	5	127	745	149.0	5.9	5	51	TM	
3	A Scott	Augsburg	S5)ta	191te	4590	g191.8 A1	5.0	70	nf82en	ice1	0
4	J Washington	Augsburg	5	87	458	91.6	5.3	1	26	2	2
5	M Klitzke	Bethel	5	57	367	73.4	6.4	3	31	- /	-
6	J Kaiser	St. Thomas	5	59	352	70.4	6.0	5	24	1	1
7	B Marquardt	Bethel	5	65	344	68.8	5.3	1	36	7-0	-
8	C Madden	Carleton	6	84	398	66.3	4.7	3	50	1	0
9	L Lauti	Gustavus	5	52	242	48.4	4.7	3	15	1	1
10	M O'Connell	St. Thomas	5	40	239	47.8	6.0	2	30	-	-

RECEIVING

Rk	Name	Team	GP	Rec.	Rec./G	Yds.	Y/G	Avg.	TD	Lg.
1	M Boyce	Gustavus	6	47	7.8	737	122.8	15.7	11	49
2	G Boyce	Gustavus	6	54	9.0	699	116.5	12.9	8	49
3	J Baune	Concordia	6	38	6.3	500	83.3	13.2	6	49
4	J Sonnenfeld	Augsburg	5	28	5.6	413	82.6	14.8	7	74
5	H Friesen	Augsburg	5	29	5.8	412	82.4	14.2	3	92
6	B Marquardt	Bethel	5	26	5.2	373	74.6	14.3	6	77
7	P Sherman	Hamline	5	21	4.2	309	61.8	14.7	3	53
8	J Reinhardt	St. Olaf	6	40	6.7	360	60.0	9.0	3	54
9	G Buchner	Gustavus	6	25	4.2	337	56.2	13.5	0	44
10	A Nelson	St. Olaf	6	26	4.3	299	49.8	11.5	2	40



2014 MIAC STATISTICAL LEADERS

TFAN	M STATISTICS - I	DEFENSE											
Rk	Name	GP	PPG	Pts.	Yd.s/G	Pass/G			ds./G	INT	FR	Sack	TD
1	Bethel	5	13.8	69	263.4	180.2	83.2		57.4	5	5	8	0
2	Concordia	6	14.0	84	272.5	174.2	98.3		58.5	4	5	11	0
3	St. Thomas	5 5	15.0 16.0	75 80	266.8	158.2	108.6		64.6 70.0	4	6 6	9 8	1
4 5	Saint John's Gustavus	5 6	16.0 17.5	105	364.6 309.2	212.6 190.3	152.0 118.8		74.0	8 9	1	18	0 1
6	Hamline	5	30.8	154	395.4	241.8	153.6		58.2	3	4	7	Ö
7	Carleton	5 6	32.5	195	420.0	222.7	197.3		70.7	5	6	6	Ö
8	St. Olaf	6	39.2	235	470.2	238.3	231.8		77.7	3	2	6	1
9	Augsburg	5	39.8	199	431.0	293.6	137.4		58.2	5	4	5	Ö
1/161/	TING.				GT		4 17						
KICK Rk	ING Name	Team	GP	FGM	FGA	Pct.	Lg.	XPM	XPA	A PC	т .	Pts.	
1	T Schleusener	Gustavu		2	5	40%	26	34	39	87		40	
2	B Wagner	Concord		5	6	83%	42	21	22			36	
3	A Johnson	Saint Jol		4		80%	38	19	19	100		31	
4	P Graupner	St. Thor		2	5 7	29%	43	23	23	100		29	
5	N Van Loon	Bethel	5	2	3	67%	30	16	19	84		22	
6	F Coughlin	Hamline	5	3	5	60%	30	12	13	92		21	
7	B Oliver	Augsbur		4	4	100%	39	7	12	58		19	
8	B Davis	Carleton		3 2	4	75%	42	9	9	100		18	
9	E Coughlin	St. Olaf	6	2	4	50%	23	7	9	78	%	13	
PUN'	TING												
Rk	Name	Team	GP	Punt	Yds.	Avg.	Lg.	in20	FC	TB	BI	k.	
1	E Williams	Carleton		34	1242	36.5	59	7	5	1	1	_	
2	G Toomey	Saint Jol	nn's 5	23	825	35.9	49	13	6	2	0		
3	K Johnson	Hamline	5	24	845	35.2	48	3	3	1	1		
4	E Coughlin	St. O <mark>laf</mark>	6	38	1177	31.0	58	7	4	Ö	<u> </u>		
		St. Olaf									5		
RETU	JRNS E		6	38	1177	31.0	58	7	4	0		ı	
	JRNS Name	Team	6 KR	38 Yds.	1177 Avg.	31.0 TD	58 Lg. F	7 PR Yds	4 5. Avg	O J.TM TD		<u>.</u>	
RETU Rk 1 2	JRNS E		6 KR nn's 7	38	1177 Avg.	31.0 TD	Lg. F	7 PR Yds	4 5. Avg	O 3.TM TD		_	
RETU Rk 1	JRNS Name E Clark	Team Saint Jol Carleton Hamline	6 KR nn's 7 13 6	7ds. 1n270 343 129	Avg. Col 38.6 26.4 21.5	31.0 TD ate 1Ath	Lg. F 87 C 62 31	7 PR Yds	4 5. Avg crence 4 32.	0 TD	Lg - 61 -	_	
RETU Rk 1 2 3 4	JRNS Name E Clark C Madden N El-Araby T Peterson	Team Saint Jol Carleton Hamline St. Olaf	6 KR nn's 7 13 6 16	7ds. 1n270 343 129 319	Avg. 38.6 26.4 21.5 19.9	31.0 TD ate 1Ath 0 0 0	Lg. F 87 62 31 37	7 PR Yds 	4 5. Avg erence 1 32.	0 J.M TD 0 0	Lg - 61 -	_	
RETU Rk 1 2 3 4 5	JRNS Name E Clark C Madden N El-Araby T Peterson H Adam	Team Saint Jol Carleton Hamline St. Olaf Hamline	6 KR nn's 7 13 6 16 14	7ds. 1n270 343 129 319 270	Avg. 38.6 26.4 21.5 19.9 19.3	31.0 TD ate 1Ath 0 0 0	Lg. F 87 62 31 37 51	7	4 5. Avg crenc-c 1 32. - 3 8.2	0 3.TM TD 0 0 2 0	Lg - 61 - 16		
RETU Rk 1 2 3 4 5	JRNS Name E Clark C Madden N El-Araby T Peterson H Adam D Saline	Team Saint Jol Carleton Hamline St. Olaf Hamline Carleton	6 KR nn's 7 13 6 16 14 10	Yds. In270 343 129 319 270 188	Avg. 38.6 26.4 21.5 19.9 19.3 18.8	31.0 TD ate 1Ath 0 0 0 0 0 0	Lg. F 87 62 31 37 51 37	7	4 32. 3 8.2 17.0	0 3.1M TD 0 0 2 0 0 0	Lg - 61 - 16 - 17		
RETU Rk 1 2 3 4 5 6 7	JRNS Name E Clark C Madden N El-Araby T Peterson H Adam D Saline G Boyce	Team Saint Jol Carleton Hamline St. Olaf Hamline Carleton Gustavu:	6 KR nn's 7 13 6 16 14 10 s 8	Yds. 1n270 343 129 319 270 188 146	Avg. 38.6 26.4 21.5 19.9 19.3 18.8 18.2	31.0 TD ate 1Ath 0 0 0 0 0 0 0	Lg. F 87 62 31 37 51 37 32	7 PR Yds	4 5. Ave 5. Ave 6. Ave 7. 32. 6. 3. 8.2 7. 17.0 7. 12.	0 3.1M TD 0 0 2 0 0 0	Lg - 61 - 16 - 17 52		
RETURE 1 2 3 4 5 6 7 8	JRNS Name E Clark C Madden N El-Araby T Peterson H Adam D Saline G Boyce J Gilliland	Team Saint Jol Carleton Hamline St. Olaf Hamline Carleton Gustavus St. Thom	6 Nn's 7 13 6 16 14 10 s 8 nas 6	38 Yds. 10270 343 129 319 270 188 146 104	Avg. 38.6 26.4 21.5 19.9 19.3 18.8 18.2 17.3	31.0 TD ate 1 th 0 0 0 0 0 0 0 0	Lg. F 87 62 31 37 51 37 32 34	7 PR Yds	4 32. 3 8.2 17.0	0 3.1M TD 0 0 2 0 0 0	Lg - 61 - 16 - 17		
RETURE 1 2 3 4 5 6 7 8 9	JRNS Name E Clark C Madden N El-Araby T Peterson H Adam D Saline G Boyce J Gilliland A Nelson	Team Saint Jol Carleton Hamline St. Olaf Hamline Carleton Gustavus St. Thom St. Olaf	6 KR nn's 7 13 6 16 14 10 s 8 nas 6 20	38 Yds. 10270 343 129 319 270 188 146 104 323	Avg. 38.6 26.4 21.5 19.9 19.3 18.8 18.2 17.3 16.2	31.0 TD ate 1 th 0 0 0 0 0 0 0 0 0 0	Lg. F 87 62 31 37 51 37 32 34 30	7 PR Yds	4 5. Ave 5. Ave 6. Ave 7. 32. 6. 3. 8.2 7. 17.0 7. 12.	0 3.1M TD 0 0 2 0 0 0	Lg - 61 - 16 - 17 52		
RETURE 1 2 3 4 5 6 7 8	JRNS Name E Clark C Madden N El-Araby T Peterson H Adam D Saline G Boyce J Gilliland	Team Saint Jol Carleton Hamline St. Olaf Hamline Carleton Gustavus St. Thom	6 KR nn's 7 13 6 16 14 10 s 8 nas 6 20	38 Yds. 10270 343 129 319 270 188 146 104	Avg. 38.6 26.4 21.5 19.9 19.3 18.8 18.2 17.3	31.0 TD ate 1 th 0 0 0 0 0 0 0 0	Lg. F 87 62 31 37 51 37 32 34	7 PR Yds	4 5. Ave 5. Ave 6. Ave 7. 32. 6. 3. 8.2 7. 17.0 7. 12.	0 3.1M TD 0 0 2 0 0 0	Lg - 61 - 16 - 17 52		
RETURK 1 2 3 4 5 6 7 8 9 10	JRNS Name E Clark C Madden N El-Araby T Peterson H Adam D Saline G Boyce J Gilliland A Nelson I Malone	Team Saint Jol Carleton Hamline St. Olaf Hamline Carleton Gustavus St. Thom St. Olaf Augsbur	6 KR nn's 7 13 6 16 14 10 s 8 nas 6 20 rg 11	38 Yds. 1n270 343 129 319 270 188 146 104 323 163	Avg. 26.4 21.5 19.9 19.3 18.8 18.2 17.3 16.2 14.8	31.0 TD ate 14th 0 0 0 0 0 0 0 0 0 0 0	Lg. F 87 62 31 37 51 37 32 34 30 24	7 PR Yds 4 33 1 1 17 8 97	4 5. Ave 5. Ave 6. Ave 7 17.0 7 12.	0 0 0 0 0 0 0 0 0 0 0 0	Lg - 61 - 16 - 17 52 - -		
RETURK 1 2 3 4 5 6 7 8 9 10 DEFERK	JRNS Name E Clark C Madden N El-Araby T Peterson H Adam D Saline G Boyce J Gilliland A Nelson I Malone ENSE Name	Team Saint Jol Carleton Hamline St. Olaf Hamline Carleton Gustavus St. Thom St. Olaf Augsbur Team	6 KR nn's 7 13 6 16 14 10 s 8 nas 6 20 g 11	7ds. 1n270 343 129 319 270 188 146 104 323 163	Avg. 26.4 21.5 19.9 19.3 18.8 18.2 17.3 16.2 14.8	31.0 TD ate 14th 0 0 0 0 0 0 0 0 0 kl./G Sck	Lg. F 87 62 31 37 51 37 32 34 30 24	7 PR Yds	4 5. Avg erence 1 32. 3 8.2 7 17.0 7 12. 5. FF	0 0 0 0 0 0 0 0 0 0 0 0	Lg - 61 - 16 - 17 52 - -	ds. Bru	ı <u>p</u> Blk.
RETURK 1 2 3 4 5 6 7 8 9 10 DEFE Rk 1	JRNS Name E Clark C Madden N El-Araby T Peterson H Adam D Saline G Boyce J Gilliland A Nelson I Malone ENSE Name Z Heinrich	Team Saint Jol Carleton Hamline St. Olaf Hamline Carleton Gustavus St. Thom St. Olaf Augsbur Team Carleton	6 KR nn's 7 13 6 16 14 10 s 8 nas 6 20 g 11	7ds. 1n270 343 129 319 270 188 146 104 323 163 Tkl. As	Avg. 26.4 21.5 19.9 19.3 18.8 18.2 17.3 16.2 14.8	31.0 TD ate 14th 0 0 0 0 0 0 0 0 0 0 0 0 0 0 0 10.4	Lg. F 87 62 31 37 51 37 32 34 30 24	7 PR Yds	4 5. Avg crence 1 32. 3 8.2 7 17.0 7 12. 5. FF 1	0 0 0 0 0 0 0 0 0 0 0 0	Lg - 61 - 16 - 17 52 - - - -	<u>'ds. Bru</u> 5	1 -
RETURK 1 2 3 4 5 6 7 8 9 10 DEFE Rk 1 2	JRNS Name E Clark C Madden N El-Araby T Peterson H Adam D Saline G Boyce J Gilliland A Nelson I Malone ENSE Name Z Heinrich M Heflin	Team Saint Jol Carleton Hamline St. Olaf Hamline Carleton Gustavus St. Thom St. Olaf Augsbur Team Carleton Carleton	6 KR nn's 7 13 6 16 14 10 s 8 nas 6 20 g 11	38 Yds. 1n270 343 129 319 270 188 146 104 323 163 Tkl. As 22 30 25 25	Avg. 26.4 21.5 19.9 19.3 18.8 18.2 17.3 16.2 14.8	31.0 TD ate 14th 0 0 0 0 0 0 0 0 0 0 kl./G Sck 10.4 8.3 1.5	Lg. F 87 62 31 37 51 37 32 34 30 24	7 PR Yds	4 5. Avg crence 1 32. 5. 17.0 7 12. 5. FF 1 2 4 2	0 0 0 0 0 0 0 0 0 0 0 0	Lg - 61 - 16 - 17 52 - -	ds. Bru	1 - 1 1
RETURK 1 2 3 4 5 6 7 8 9 10 DEFERK 1 2 2	JRNS Name E Clark C Madden N El-Araby T Peterson H Adam D Saline G Boyce J Gilliland A Nelson I Malone ENSE Name Z Heinrich M Heflin A Hill	Team Saint Jol Carleton Hamline St. Olaf Hamline Carleton Gustavus St. Thom St. Olaf Augsbur Team Carleton Carleton Hamline	6 KR nn's 7 13 6 16 14 10 s 8 nas 6 20 rg 11	38 Yds. 1n270 343 129 319 270 188 146 104 323 163 Tkl. As 22 30 25 25 28 22	Avg. 26.4 21.5 19.9 19.3 18.8 18.2 17.3 16.2 14.8	31.0 TD ate 14th 0 0 0 0 0 0 0 0 0 0 0 0 0 0 0 10.4 8.3 1.5 10.0	Lg. F 87 62 31 37 51 37 32 34 30 24	7 PR Yds	4 5. Avg 6. Avg 7 17.0 7 12. 7 2 4 2	O O O O O O O O O O O O O O O O O O O	Lg - 61 - 16 - 17 52 - - - -	<u>'ds. Bru</u> 5	1 - 1 1 4 -
RETURK 1 2 3 4 5 6 7 8 9 10 DEFE Rk 1 2 2 4	JRNS Name E Clark C Madden N El-Araby T Peterson H Adam D Saline G Boyce J Gilliland A Nelson I Malone ENSE Name Z Heinrich M Heflin A Hill D Cook	Team Saint Jol Carleton Hamline St. Olaf Hamline Carleton Gustavus St. Thom St. Olaf Augsbur Team Carleton Carleton Hamline Carleton	6 KR nn's 7 13 6 16 14 10 s 8 nas 6 20 g 11 FP	38 Yds. In270 343 129 319 270 188 146 104 323 163 Tkl. As 22 30 25 25 28 22 22 25	Avg. 26.4 21.5 19.9 19.3 18.8 18.2 17.3 16.2 14.8 t. Tot. T 50 50 47	31.0 TD ate 14t 0 0 0 0 0 0 0 0 0 0 0 0 0 0 0 10.4 - 8.3 1.5 10.0 - 7.8 0.9	Lg. F 87 62 31 37 51 37 32 34 30 24	7 PR Yds	4 5. Avg crence 4 32. 5. 17.0 7 12. 7 12. 8. FF 1 2 4 2	0 0 0 0 0 0 0 0 0 0 0 0	Lg - 61 - 16 - 17 52 - - - -	<u>'ds. Bru</u> 5	1 - 1 1
RETURK 1 2 3 4 5 6 7 8 9 10 DEFE Rk 1 2 4 4 4	JRNS Name E Clark C Madden N El-Araby T Peterson H Adam D Saline G Boyce J Gilliland A Nelson I Malone ENSE Name Z Heinrich M Heflin A Hill D Cook Z Martinez	Team Saint Jol Carleton Hamline St. Olaf Hamline Carleton Gustavus St. Thom St. Olaf Augsbur Team Carleton Carleton Hamline Carleton Gustavus	6 KR nn's 7 13 6 16 14 10 8 8 13 6 17 18 19 10 10 10 10 10 10 10 10 10 10 10 10 10	38 Yds. In270 343 129 319 270 188 146 104 323 163 Tkl. As 22 30 25 25 28 22 22 25 22 25	Avg. 26.4 21.5 19.9 19.3 18.8 18.2 17.3 16.2 14.8 t. Tot. T 50 50 47 64 47	31.0 TD ate 14t 0 0 0 0 0 0 0 0 0 0 0 0 0 0 0 10.4 - 8.3 1.5 10.0 - 7.8 0.9 7.8 1	Lg. F 87 62 31 37 51 37 32 34 30 24	7 PR Yds	4 5. Avg 6. Avg 7 17.0 7 12. 7 12. 8. FF 1 2 4 2	O O O O O O O O O O O O O O O O O O O	Lg - 61 - 16 - 17 52 - - - -	<u>'ds. Bru</u> 5	1 - 1 1 4 - 2 - 1 -
RETURK 1 2 3 4 5 6 7 8 9 10 DEFE Rk 1 2 2 4	JRNS Name E Clark C Madden N El-Araby T Peterson H Adam D Saline G Boyce J Gilliland A Nelson I Malone ENSE Name Z Heinrich M Heflin A Hill D Cook	Team Saint Jol Carleton Hamline St. Olaf Hamline Carleton Gustavus St. Thom St. Olaf Augsbur Team Carleton Carleton Hamline Carleton	6 KR nn's 7 13 6 16 14 10 8 8 13 6 15 16 15 6 6 6 6 6	38 Yds. In270 343 129 319 270 188 146 104 323 163 Tkl. As 22 30 25 25 28 22 22 25	Avg. 26.4 21.5 19.9 19.3 18.8 18.2 17.3 16.2 14.8 t. Tot. T 0 52 50 47 47 45	31.0 TD ate 14t 0 0 0 0 0 0 0 0 0 0 0 0 0 0 0 10.4 - 8.3 1.5 10.0 - 7.8 0.9	Lg. F 87 62 31 37 51 37 32 34 30 24	7 PR Yds	4 5. Avg crence 4 32. 5. 17.0 7 12. 7 12. 8. FF 1 2 4 2 - 1 - 1 - 5 1 -	O O O O O O O O O O O O O O O O O O O	Lg - 61 - 16 - 17 52 - - - - 1 1 1 -	'ds. Bru 5 11 - -	1 - 1 1 4 - 2 - 1 -
RETURK 1 2 3 4 5 6 7 8 9 10 DEFE Rk 1 2 4 4 6 7 8	JRNS Name E Clark C Madden N El-Araby T Peterson H Adam D Saline G Boyce J Gilliland A Nelson I Malone ENSE Name Z Heinrich M Heflin A Hill D Cook Z Martinez C Foley D Saline S Walsh	Team Saint Jol Carleton Hamline St. Olaf Hamline Carleton Gustavus St. Thom St. Olaf Augsbur Team Carleton Carleton Carleton Gustavus St. Olaf Carleton Gustavus St. Olaf Carleton St. Olaf Carleton St. Olaf Carleton St. Olaf	6 KR nn's 7 13 6 16 14 10 8 6 20 11 FP 1 5 6 6 6 6 6	38 Yds. 1n270 343 129 319 270 188 146 104 323 163 Tkl. As 22 30 25 25 28 22 22 25 26 19 24 20 22 21	Avg. 26.4 21.5 19.9 19.3 18.8 18.2 17.3 16.2 14.8 t. Tot. T 0 52 50 6 47 6 47 45 0 44 43	31.0 TD ate 1 tt 0 0 0 0 0 0 0 0 0 0 0 0 0 0 0 10.4 - 8.3 10.0 - 7.8 0.5 7.8 1 7.5 2 7.3 - 7.2	Lg. F 87 62 31 37 51 37 32 34 30 24	7 PR Yds	4 5. Avg crence 4 32. 5. 17.0 7 12. 7 12. 7 12. 1 - 1 - 1 - 1 - 1	O O O O O O O O O O O O O O O O O O O	Lg - 61 - 16 - 17 52 - - - - 1	'ds. Bru 5 11 - - - 4	1 - 1 1 4 - 2 - 1 - 2 1
RETURK 1 2 3 4 5 6 7 8 9 10 DEFE Rk 1 2 2 4 4 6 7 8 9	JRNS Name E Clark C Madden N El-Araby T Peterson H Adam D Saline G Boyce J Gilliland A Nelson I Malone ENSE Name Z Heinrich M Heflin A Hill D Cook Z Martinez C Foley D Saline S Walsh B Nelson	Team Saint Jol Carleton Hamline St. Olaf Hamline Carleton Gustavus St. Thom St. Olaf Augsbur Team Carleton Carleton Carleton Gustavus St. Olaf Carleton Hamline Carleton Gustavu St. Olaf Carleton St. Olaf Carleton St. Olaf Augsbur	6 KR nn's 7 13 6 16 14 10 8 6 20 11 FP 1 5 6 6 6 6 6 7 9	38 Yds. 1n270 343 129 319 270 188 146 104 323 163 Tkl. As 22 30 25 25 28 22 22 25 26 19 24 20 22 21 21 20	Avg. 26.4 21.5 19.9 19.3 18.8 18.2 17.3 16.2 14.8 t. Tot. T 0 52 50 6 47 6 47 6 47 6 43 0 41	31.0 TD ate 1 to 0 0 0 0 0 0 0 0 0 0 0 0 0 0 0 0 0 0 1.5 1.5 1.5 1.5 1.5 1.5 1.5 1.5 1.5 1.5	Lg. F 87 62 31 37 51 37 32 34 30 24	7 PR Yd9	4 5. Avg crence 4 32. 5. 17.0 7 12. 5. FF 1 2 4 2 - 1 - 1 - 1 - 1 -	O O O O O O O O O O O O O O O O O O O	Lg - 61 - 16 - 17 52 - - - - 1	'ds. Bru 5 11 - - - 4	1 - 1 1 4 - 2 - 1 - 2 1
RETURK 1 2 3 4 5 6 7 8 9 10 DEFE Rk 1 2 4 4 6 7 8	JRNS Name E Clark C Madden N El-Araby T Peterson H Adam D Saline G Boyce J Gilliland A Nelson I Malone ENSE Name Z Heinrich M Heflin A Hill D Cook Z Martinez C Foley D Saline S Walsh	Team Saint Jol Carleton Hamline St. Olaf Hamline Carleton Gustavus St. Thom St. Olaf Augsbur Team Carleton Carleton Carleton Gustavus St. Olaf Carleton Gustavus St. Olaf Carleton St. Olaf Carleton St. Olaf Carleton St. Olaf	6 KR nn's 7 13 6 16 14 10 8 6 20 11 FP 1 5 6 6 6 6 6 7 9	38 Yds. 1n270 343 129 319 270 188 146 104 323 163 Tkl. As 22 30 25 25 28 22 22 25 26 19 24 20 22 21	Avg. 26.4 21.5 19.9 19.3 18.8 18.2 17.3 16.2 14.8 1. Tot. T 0. 52 50 2. 50 2. 50 47 47 45 0. 44 43 0. 41 39	31.0 TD ate 1 tt 0 0 0 0 0 0 0 0 0 0 0 0 0 0 0 10.4 - 8.3 10.0 - 7.8 0.5 7.8 1 7.5 2 7.3 - 7.2	Lg. F 87 62 31 37 51 37 32 34 30 24	7 PR Yds	4 5. Avg crence 4 32. 7 17.0 7 12. 5. FF 1 2 4 2 7 1 7 1 7 1 7 1 7 1 7 1 7 1 7 1 7 1 7 1	O O O O O O O O O O O O O O O O O O O	Lg - 61 - 16 - 17 52 - - - - 1	'ds. Bru 5 11 - - - 4	1 - 1 1 4 - 2 - 1 - 2 1



Golden Gustie Football Gustavus Adolphus Combined Team Statistics (as of Oct 16, 2014) All games

9/13/2014 at L * Sep 20, 2014 HA * 09/27/14 at A	ponent OWN COLLEGE Lake Forest College MLINE UNIVERSITY Augsburg College RLETON COLLEGE	Score W 44-17 W 42-9 W 48-19 W 55-31 W 50-0	Att. 2417 1050 2273 2257 3196	Record: All games Conference Non-Conference Team Statistics	Overall 6-0 4-0 2-0	Home 3-0 2-0 1-0	Away 3-0 2-0 1-0	Neutral 0-0 0-0 0-0 0-0
	St. Olaf College	W 37-29	312	FIRST DOWNS			165	106
	· ·			Rushing			48	43
Rushing Leeland Lauti	gp att gain loss 5 52 259 17		lg avg/g 15 48.4	Passing			107	52
DaiVon Poole	6 61 232 14		36 36.3	Penalty			10	11
Luke Martinez	3 30 175 4	171 5.7 2 2	21 57.0	RUSHING YARDA	_		833	713
Mitch Hendricks	6 28 186 55		31 21.8	Rushing Attempts			200	239
Sam Lundberg	4 5 31 5 3 10 25 1		27 6.5	Average Per Rush			4.2	3.0
David Cliett Aaron Peterson	3 10 25 1 1 4 22 0		5 8.0 8 22.0	Average Per Gam TDs Rushing	ie		138.8	118.8
Drew Fredericksen	4 2 21 0		18 5.2	PASSING YARDA	3F		2310	1142
Sabriel Boyce	6 2 4 0		2 0.7	Comp-Att-Int	JL .	177	-227-2	97-181-9
EAM	5 6 0 26		0 -5.2	Average Per Pass	3		10.2	6.3
otal Opponents	6 200 955 122 6 239 921 208		61 138.8 42 118.8	Average Per Catc			13.1	11.8
pponents	0 239 921 200	713 3.0 7 4	+2 110.0	Average Per Gam			385.0	190.3
assing	gp effic comp-att-i			TDs Passing			27	1
litch Hendricks	6 205.10 169-216-		49 374.8	TOTAL OFFENSE			3143	185
Sam Lundberg Total	4 119.31 8-11-0 6 200.94 177-227-	72.7 61 0 2 78.0 2310 27		Average Per Play			7.4	4.4
otai Ipponents	6 109.41 97-181-9			Average Per Gam			523.8	309.2
PF 31101110	0 100.71 07 101-0	. 00.0 1172 1	7 1 100.0	KICK RETURNS: #			20-384	33-75
eceiving	gp no. yds avg			PUNT RETURNS:			16-119	4-
abriel Boyce	6 54 699 12.9 6 47 737 15.7			INT RETURNS: #-1	rarus		9-200	2-
att Boyce eorge Buchner	6 47 737 15.7 6 25 337 13.5			FUMBLES-LOST PENALTIES-Yards			10-4 42-459	5- 32-25
arrison Feldcamp	6 12 123 10.2			PUNTS-AVG			8-39.6	40-34.
aiVon Poole .	6 11 143 13.0			TIME OF POSSES	SION/Game		28:23	31:3
uke Martinez	3 7 56 8.0 6 5 32 6.4			3RD-DOWN Conve			37/71	40/9
ake Douglas Fredericksen	6 5 32 6.4 4 4 80 20.0			4TH-DOWN Conve			5/8	6/1
Hunter Johnson	5 4 37 9.2							
lordan Sorensen	6 4 37 9.2			Interceptions	no.	yds avg	td Ig	
eeland Lauti	5 3 21 7.0			Jake Forcier	3		0 9	
Spencer Chinelly Total	2 1 8 8.0 6 177 2310 13.1	0 8 4.0 27 49 385.0		Xavier Fust	2		0 78	
Opponents	6 97 1142 11.8			Anthony Boyce	1	12 12.0	0 12	
				Michael Hintze	1	5 5.0	0 5	
ield Goals		0-29 30-39 40-49	50-99 lg blk	Zooh Durrington			0 22	
hamaa Cablanaar			0 0 0	Zach Burrington	1	33 33.0	0 33	
homas Schleusener	fg pct. 01-19 2 2-5 40.0 0-0	2-2 0-1 0-2	0-0 26 0	Zach Burrington Nick Frandsen			0 33 0 54	
homas Schleusener	2-5 40.0 0-0	2 <mark>-2 0-1</mark> 0-2 PAT		•	1	33 33.0	0 54	i20 50+ blk
coring	2-5 40.0 0-0 2 td fg kick	2 <mark>-2 0-1</mark> 0-2 PAT	xp saf pts	Nick Frandsen	no.	33 33.0 54 54.0 yds avg lg 679 39.9 51	0 54 g tb fc 1 3 1	i 20 50+ blk 6 2 0
coring fatt Boyce	2-5 40.0 0-0 2 td fg kick 11	2 <mark>-2 0-1</mark> 0-2 PAT	xp saf pts 66	Nick Frandsen Punting	no.	33 33.0 54 54.0 yds avg lg	0 54 g tb fc 1 3 1	
coring latt Boyce abriel Boyce	2-5 40.0 0-0 2 td fg kick 11 -	2 <mark>-2 0-1</mark> 0-2 PAT	xp saf pts	Nick Frandsen Punting Thomas Schleusen Mitch Hendricks	no. er 17	33 33.0 54 54.0 yds avg lg 679 39.9 51 33 33.0 33	0 54 g tb fc 1 3 1 3 0 0	6 2 0
coring Matt Boyce Sabriel Boyce homas Schleusener JaiVon Poole	2-5 40.0 0-0 2 td fg kick 11 - 8 - - 2-5 34-39 4 -	2 <mark>-2 0-1</mark> 0-2 PAT	xp saf pts 66 48 40 24	Nick Frandsen Punting Thomas Schleusen Mitch Hendricks Punt Returns	no. er 17 1	33 33.0 54 54.0 yds avg lg 679 39.9 51 33 33.0 33 yds avg	0 54 g tb fc 1 3 1 3 0 0 td lg	6 2 0
coring latt Boyce abriel Boyce homas Schleusener aiVon Poole eeland Lauti	2-5 40.0 0-0 2 td fg kick 11 - 8 - - 2-5 4 - 3 -	2 <mark>-2 0-1</mark> 0-2 PAT	xp saf pts 66 48 24 18	Nick Frandsen Punting Thomas Schleusen Mitch Hendricks Punt Returns Gabriel Boyce	no. er 17 1	33 33.0 54 54.0 yds avg lg 679 39.9 51 33 33.0 33 yds avg 97 12.1	0 54 g tb fc 1 3 1 3 0 0 td lg 0 52	6 2 0
coring att Boyce abriel Boyce homas Schleusener aivon Poole eeland Lauti uke Martinez	2-5 40.0 0-0 2 td fg kick 11 - 8 - - 2-5 4 - 3 -	PAT rcv pass do	xp saf pts 66 48 40 24 18 12	Punting Thomas Schleusen Mitch Hendricks Punt Returns Gabriel Boyce George Buchner	no. er 17 1 no. 8	33 33.0 54 54.0 yds avg lg 679 39.9 57 33 33.0 33 yds avg 97 12.1 -5 -1.7	0 54 g tb fc 1 3 1 3 0 0 td lg 0 52 0 1	6 2 0
att Boyce att Boyce abriel Boyce nomas Schleusener aiVon Poole eeland Lauti uke Martinez arrison Feldcamp	2-5 40.0 0-0 1 td fg kick 11 - 8 - 3 4-39 4 - 3 - 2 - 2 - 2 - 3 - 2 - 3 - 3 - 3 - 3	2 <mark>-2 0-1</mark> 0-2 PAT	xp saf pts 66 48 40 24 18 12 12	Punting Thomas Schleusen Mitch Hendricks Punt Returns Gabriel Boyce George Buchner Jordan Sorensen	no. er 17 1 no. 8 3	33 33.0 54 54.0 yds avg lç 679 39.9 57 33 33.0 33 yds avg 97 12.1 -5 -1.7 13 6.5	0 54 g tb fc 1 3 1 3 0 0 td lg 0 52 0 1 0 19	6 2 0
att Boyce abriel Boyce nomas Schleusener aivon Poole seland Lauti uke Martinez arrison Feldcamp itch Hendricks ew Fredericksen	2-5 40.0 0-0 1 td fg kick 11	PAT rush rcv pass do	xp saf pts 66 48 40 24 18 12	Punting Thomas Schleusen Mitch Hendricks Punt Returns Gabriel Boyce George Buchner Jordan Sorensen Michael Hintze	no. er 17 1 no. 8 3 2 2	33 33.0 54 54.0 yds avg lg 679 39.9 5 33 33.0 33 yds avg 97 12.1 -5 -1.7 13 6.5 16 8.0	0 54 g tb fc 1 3 1 3 0 0 td lg 0 52 0 1 0 19 0 16	6 2 0
att Boyce abriel Boyce abriel Boyce nomas Schleusener ailVon Poole seland Lauti ike Martinez arrison Feldcamp itch Hendricks rew Fredericksen am Lundberg	2-5 40.0 0-0 2 td fg kick 11 - 8 2-5 34-39 4 - 3 - 2 - 2 - 2 - 2 -	PAT rush rcv pass do	xp saf pts 66 48 40 24 18 12 12 12 6 6	Nick Frandsen Punting Thomas Schleusen Mitch Hendricks Punt Returns Gabriel Boyce George Buchner Jordan Sorensen Michael Hintze TEAM	no. er 17 1 no. 8 3 2 2 2	33 33.0 54 54.0 yds avg lg 679 39.9 5 33 33.0 33 yds avg 97 12.1 -5 -1.7 13 6.5 16 8.0 -2 -2.0	0 54 g tb fc 1 3 1 3 0 0 td lg 0 52 0 1 0 19 0 16 0 0	6 2 0
att Boyce abriel Boyce nomas Schleusener aiVon Poole eeland Lauti uke Martinez arrison Feldcamp itch Hendricks rew Fredericksen am Lundberg avid Cliett	2-5 40.0 0-0 1 td fg kick 11	PAT rush rcv pass do	xp saf pts 66 48 40 24 18 12 12 12 6 6	Punting Thomas Schleusen Mitch Hendricks Punt Returns Gabriel Boyce George Buchner Jordan Sorensen Michael Hintze TEAM Total	no. er 17 1 no. 8 3 2 2 2 1 16	33 33.0 54 54.0 yds avg lç 679 39.9 57 33 33.0 33 yds avg 97 12.1 -5 -1.7 13 6.5 16 8.0 -2 -2.0 119 7.4	0 54 g tb fc 1 3 1 3 0 0 td lg 0 52 0 1 0 19 0 16 0 0 52	6 2 0
att Boyce abriel Boyce nomas Schleusener aiVon Poole deland Lauti ike Martinez arrison Feldcamp ttch Hendricks rew Fredericksen am Lundberg avid Cliett ichael Hintze	2-5 40.0 0-0 2 td fg kick	PAT rush rcv pass do	xp saf pts 66 48 24 18 12 12 12 6 6 6	Nick Frandsen Punting Thomas Schleusen Mitch Hendricks Punt Returns Gabriel Boyce George Buchner Jordan Sorensen Michael Hintze TEAM	no. er 17 1 no. 8 3 2 2 2	33 33.0 54 54.0 yds avg lg 679 39.9 57 33 33.0 33 yds avg 97 12.1 -5 -1.7 13 6.5 16 8.0 -2 -2.0 119 7.4	0 54 g tb fc 1 3 1 3 0 0 td lg 0 52 0 1 0 19 0 16 0 0	6 2 0
att Boyce abriel Boyce nomas Schleusener aivon Poole seland Lauti uke Martinez arrison Feldcamp itch Hendricks rew Fredericksen am Lundberg avid Cliett ichael Hintze uke Douglas	2-5 40.0 0-0 1 td fg kick 11 - 8 2-5 34-39 4 3 2 - 2 - 2 - 2 - 1 - 1 - 1 - 1 - 1 -	PAT rush rcv pass do	xp saf pts 66 48 40 24 18 12 12 12 6 6	Punting Thomas Schleusen Mitch Hendricks Punt Returns Gabriel Boyce George Buchner Jordan Sorensen Michael Hintze TEAM Total	no. er 17 1 no. 8 3 2 2 2 1 16	33 33.0 54 54.0 yds avg lg 679 39.9 57 33 33.0 33 yds avg 97 12.1 -5 -1.7 13 6.5 16 8.0 -2 -2.0 119 7.4 8 2.0	0 54 g tb fc 1 3 1 3 0 0 td lg 0 52 0 1 0 19 0 16 0 0 0 52 0 8	6 2 0
att Boyce abriel Boyce abriel Boyce on as Schleusener aivon Poole eeland Lauti uke Martinez arrison Feldcamp itch Hendricks rew Fredericksen am Lundberg avid Cliett ichael Hintze ike Douglas ordan Sorensen unter Johnson	2-5 40.0 0-0 2 td fg kick 11	PAT rush rcv pass do	xp saf pts 66 48 24 18 12 12 6 6 6 6 6 6 6	Punting Thomas Schleusen Mitch Hendricks Punt Returns Gabriel Boyce George Buchner Jordan Sorensen Michael Hintze TEAM Total Opponents	no. 17 1 no. 8 3 3 2 2 2 1 1 166 4	33 33.0 54 54.0 yds avg lg 679 39.9 5 33 33.0 33 yds avg 97 12.1 -5 -1.7 13 6.5 16 8.0 -2 -2.0 119 7.4 8 2.0 yds avg	0 54 g tb fc 1 3 1 3 0 0 td lg 0 52 0 1 0 19 0 16 0 0 0 52 0 8	6 2 0
att Boyce abriel Boyce nomas Schleusener aivon Poole seland Lauti uke Martinez arrison Feldcamp itch Hendricks rew Fredericksen am Lundberg avid Cliett ichael Hintze ske Douglas ordan Sorensen unter Johnson ck Frandsen	2-5 40.0 0-0 2 td fg kick 11	PAT rush rcv pass do	xp saf pts 66 48 24 18 12 12 6 6 6 6 6 6 6 1 2	Punting Thomas Schleusen Mitch Hendricks Punt Returns Gabriel Boyce George Buchner Jordan Sorensen Michael Hintze TEAM Total Opponents Kick Returns	no. 8 3 2 2 1 1 6 4 no. 8 5	33 33.0 54 54.0 yds avg lg (679 39.9 57 33 33.0 33 yds avg 97 12.1 -5 -1.7 13 6.5 16 8.0 -2 -2.0 119 7.4 8 2.0 yds avg 146 18.2 141 28.2	0 54 g tb fc 1 3 1 3 0 0 td lg 0 52 0 1 0 19 0 16 0 0 0 52 0 8 td lg	6 2 0
att Boyce abriel Boyce nomas Schleusener aivon Poole beland Lauti uke Martinez arrison Feldcamp itch Hendricks rew Fredericksen am Lundberg avid Cliett ichael Hintze ike Douglas ordan Sorensen unter Johnson ck Frandsen otal	2-5 40.0 0-0 2 td fg kick 11	PAT rush rcv pass do	xp saf pts 66 48 24 18 12 12 6 6 6 6 6 6 6 6 6 6 6 6 6 1 2 - 1 276	Punting Thomas Schleusen Mitch Hendricks Punt Returns Gabriel Boyce George Buchner Jordan Sorensen Michael Hintze TEAM Total Opponents Kick Returns Gabriel Boyce	no. 17 1 1 no. 88 33 22 21 166 4 4 no. 88 53 3	33 33.0 54 54.0 yds avg lg 679 39.9 57 33 33.0 33 yds avg 97 12.1 -5 -1.7 13 6.5 16 8.0 -2 -2.0 119 7.4 8 2.0 yds avg 146 18.2 141 28.2 42 14.0	0 54 g tb fc 1 3 1 3 0 0 td lg 0 52 0 1 0 19 0 16 0 0 52 0 8 td lg 0 32	6 2 0
att Boyce abriel Boyce abriel Boyce nomas Schleusener ailvon Poole seland Lauti uke Martinez arrison Feldcamp itch Hendricks rew Fredericksen am Lundberg avid Cliett ichael Hintze ake Douglas ordan Sorensen unter Johnson ick Frandsen	2-5 40.0 0-0 2 td fg kick 11	PAT rush rcv pass do	xp saf pts 66 48 24 18 12 12 6 6 6 6 6 6 6 1 2	Punting Thomas Schleusen Mitch Hendricks Punt Returns Gabriel Boyce George Buchner Jordan Sorensen Michael Hintze TEAM Total Opponents Kick Returns Gabriel Boyce Zach Burrington Matt Boyce Hunter Johnson	no. 17 1 no. 88 32 2 2 1 16 4 no. 88 5 3 2 2	33 33.0 54 54.0 yds avg lç 679 39.9 57 12.1 -5 -1.7 13 6.5 16 8.0 -2 -2.0 119 7.4 8 2.0 yds avg 146 18.2 141 28.2 42 14.0 22 11.0	0 54 g tb fc 1 3 1 3 0 0 td lg 0 52 0 1 0 19 0 16 0 0 0 52 0 8 td lg 0 32 0 57 0 19 0 15	6 2 0
coring latt Boyce labriel Boyc	2-5 40.0 0-0 2 td fg kick 11	PAT rush rcv pass do	xp saf pts 66 48 24 18 12 12 6 6 6 6 6 6 6 6 6 6 6 6 - 1 2 - 1 276 1 - 105	Punting Thomas Schleusen Mitch Hendricks Punt Returns Gabriel Boyce George Buchner Jordan Sorensen Michael Hintze TEAM Total Opponents Kick Returns Gabriel Boyce Zach Burrington Matt Boyce Hunter Johnson Nick Frandsen	no. 17 1 no. 8 3 3 2 2 2 1 1 1 1 1 1 1 1 1 1 1 1 1 1 1	33 33.0 54 54.0 yds avg lg 679 39.9 5 33 33.0 33 yds avg 97 12.1 -5 -1.7 13 6.5 16 8.0 -2 -2.0 119 7.4 8 2.0 yds avg 146 18.2 141 28.2 42 14.0 22 11.0 21 21.0 21 21.0	0 54 g tb fc 1 3 1 3 0 0 td lg 0 52 0 1 0 19 0 16 0 0 0 52 0 8 td lg 0 32 0 57 0 19 0 15 0 21	6 2 0
coring latt Boyce labriel Boyc	2-5 40.0 0-0 2 td fg kick 11	PAT rush rcv pass do	xp saf pts - 66 - 48 - 40 - 24 - 18 - 12 - 12 - 12 - 6 - 6 - 6 - 6 - 6 - 6 - 1 2 - 1 276 1 - 105	Punting Thomas Schleusen Mitch Hendricks Punt Returns Gabriel Boyce George Buchner Jordan Sorensen Michael Hintze TEAM Total Opponents Kick Returns Gabriel Boyce Zach Burrington Matt Boyce Hunter Johnson Nick Frandsen Jake Douglas	no. 8 3 2 2 1 16 4 no. 8 5 3 2 1 1 1 1 1 1 1 1 1 1 1 1 1 1 1 1 1 1	33 33.0 54 54.0 yds avg lg 679 39.9 5 33 33.0 33 yds avg 97 12.1 -5 -1.7 13 6.5 16 8.0 -2 -2.0 119 7.4 8 2.0 yds avg 146 18.2 141 28.2 42 14.0 22 11.0 12 12.0 12 12.0	0 54 g tb fc 1 3 1 3 0 0 td lg 0 52 0 1 0 19 0 16 0 0 0 52 0 8 td lg 0 32 0 57 0 19 0 15 0 21 0 12	6 2 0
att Boyce abriel Boyce abriel Boyce nomas Schleusener ailVon Poole seland Lauti uke Martinez arrison Feldcamp itch Hendricks rew Fredericksen am Lundberg avid Cliett ichael Hintze ake Douglas ordan Sorensen unter Johnson ick Frandsen otal pponents	2-5 40.0 0-0 2 td fg kick 11	PAT rush rcv pass do	xp saf pts - 66 - 48 - 40 - 24 - 18 - 12 - 12 - 12 - 6 - 6 - 6 - 6 - 6 - 6 - 1 2 - 1 276 1 - 105	Punting Thomas Schleusen Mitch Hendricks Punt Returns Gabriel Boyce George Buchner Jordan Sorensen Michael Hintze TEAM Total Opponents Kick Returns Gabriel Boyce Zach Burrington Matt Boyce Hunter Johnson Nick Frandsen Jake Douglas Total	no. 8 3 2 2 1 16 4 no. 8 5 3 2 1 1 20	33 33.0 54 54.0 yds avg lg 679 39.9 5 533 33.0 33 yds avg 97 12.1 -5 -1.7 13 6.5 16 8.0 -2 -2.0 119 7.4 8 2.0 yds avg 146 18.2 141 28.2 42 14.0 22 11.0 21 21.0 384 19.2	0 54 g tb fc 1 3 1 3 0 0 td lg 0 52 0 1 0 19 0 19 0 0 52 0 8 td lg 0 32 0 57 0 19 0 15 0 21 0 12 0 57	6 2 0
att Boyce abriel Boyce arison Feldcamp arisch Hendricks are Fredericksen am Lundberg avid Cliett ichael Hintze ike Douglas ardan Sorensen anter Johnson ack Frandsen atal apponents abriel Boyce arisch abriel Boyce abriel Boy	2-5 40.0 0-0 1 td fg kick 11	PAT rush rcv pass do	xp saf pts - 66 - 48 - 40 - 24 - 18 - 12 - 12 - 12 - 6 - 6 - 6 - 6 - 6 - 6 - 1 2 - 1 276 1 - 105	Punting Thomas Schleusen Mitch Hendricks Punt Returns Gabriel Boyce George Buchner Jordan Sorensen Michael Hintze TEAM Total Opponents Kick Returns Gabriel Boyce Zach Burrington Matt Boyce Hunter Johnson Nick Frandsen Jake Douglas	no. 8 3 2 2 1 16 4 no. 8 5 3 2 1 1 1 1 1 1 1 1 1 1 1 1 1 1 1 1 1 1	33 33.0 54 54.0 yds avg lg 679 39.9 5 533 33.0 33 yds avg 97 12.1 -5 -1.7 13 6.5 16 8.0 -2 -2.0 119 7.4 8 2.0 yds avg 146 18.2 141 28.2 42 14.0 22 11.0 21 21.0 384 19.2	0 54 g tb fc 1 3 1 3 0 0 td lg 0 52 0 1 0 19 0 16 0 0 0 52 0 8 td lg 0 32 0 57 0 19 0 15 0 21 0 12	6 2 0
att Boyce abriel Boyce abriel Boyce nomas Schleusener ailvon Poole seland Lauti uke Martinez arrison Feldcamp itch Hendricks rew Fredericksen am Lundberg avid Cliett ichael Hintze ike Douglas ordan Sorensen unter Johnson ck Frandsen otal pponents	2-5 40.0 0-0 1 td fg kick 11	PAT rush rcv pass do	xp saf pts - 66 - 48 - 40 - 24 - 18 - 12 - 12 - 12 - 6 - 6 - 6 - 6 - 6 - 6 - 1 2 - 1 276 1 - 105	Punting Thomas Schleusen Mitch Hendricks Punt Returns Gabriel Boyce George Buchner Jordan Sorensen Michael Hintze TEAM Total Opponents Kick Returns Gabriel Boyce Zach Burrington Matt Boyce Hunter Johnson Nick Frandsen Jake Douglas Total Opponents	no. 8 3 2 2 1 16 4 no. 33 2 1 10 33	33 33.0 54 54.0 yds avg lg (679 39.9 57 33 33.0 33 yds avg 97 12.1 -5 -1.7 13 6.5 16 8.0 -2 -2.0 119 7.4 8 2.0 yds avg 146 18.2 141 28.2 42 14.0 22 11.0 12 12.0 384 19.2 755 22.9	0 54 g tb fc 1 3 1 3 0 0 td lg 0 52 0 1 0 19 0 16 0 0 0 52 0 8 td lg 0 57 0 19 0 15 0 21 0 12 0 57	6 2 0
att Boyce abriel Boyce abriel Boyce abriel Boyce nomas Schleusener ailvon Poole eeland Lauti uke Martinez arrison Feldcamp itch Hendricks rew Fredericksen am Lundberg avid Cliett iichael Hintze ake Douglas ordan Sorensen unter Johnson ick Frandsen otal pponents core by Quarters ustavus Adolphus	2-5 40.0 0-0 1 td fg kick 11	PAT rush rcv pass do	xp saf pts - 66 - 48 - 40 - 24 - 18 - 12 - 12 - 12 - 6 - 6 - 6 - 6 - 6 - 6 - 1 2 - 1 276 1 - 105	Punting Thomas Schleusen Mitch Hendricks Punt Returns Gabriel Boyce George Buchner Jordan Sorensen Michael Hintze TEAM Total Opponents Kick Returns Gabriel Boyce Zach Burrington Matt Boyce Hunter Johnson Nick Frandsen Jake Douglas Total Opponents All Purpose	no. 17 1 1 no. 8 3 3 2 2 2 1 1 16 4 4 no. 8 5 3 3 2 2 1 1 1 2 2 3 3 3 g rush	33 33.0 54 54.0 yds avg lg 679 39.9 57 33 33.0 33 yds avg 97 12.1 -5 -1.7 13 6.5 16 8.0 -2 -2.0 119 7.4 8 2.0 yds avg 146 18.2 141 28.2 42 14.0 22 11.0 21 21.0 12 12.0 384 19.2 755 22.9 rcv pr	0 54 g tb fc 1 3 1 3 0 0 td lg 0 52 0 1 0 19 0 16 0 0 0 52 0 8 td lg 0 32 0 57 0 19 0 15 0 21 0 12 0 57 0 51 kr ir	6 2 0 1 0 0
att Boyce abriel Boyce abriel Boyce abriel Boyce nomas Schleusener ailvon Poole eeland Lauti uke Martinez arrison Feldcamp itch Hendricks rew Fredericksen am Lundberg avid Cliett iichael Hintze ake Douglas ordan Sorensen unter Johnson ick Frandsen otal pponents core by Quarters ustavus Adolphus	2-5 40.0 0-0 1 td fg kick 11	PAT rush rcv pass do	xp saf pts - 66 - 48 - 40 - 24 - 18 - 12 - 12 - 12 - 6 - 6 - 6 - 6 - 6 - 6 - 1 2 - 1 276 1 - 105	Punting Thomas Schleusen Mitch Hendricks Punt Returns Gabriel Boyce George Buchner Jordan Sorensen Michael Hintze TEAM Total Opponents Kick Returns Gabriel Boyce Zach Burrington Matt Boyce Hunter Johnson Nick Frandsen Jake Douglas Total Opponents All Purpose Gabriel Boyce	no. 8 33 22 11 16 4 no. 8 5 32 1 1 20 33 g rush 6 4	33 33.0 54 54.0 yds avg lg 679 39.9 57 33 33.0 33 yds avg 97 12.1 -5 -1.7 13 6.5 16 8.0 -2 -2.0 119 7.4 8 2.0 yds avg 146 18.2 141 28.2 42 14.0 22 11.0 12 12.0 384 19.2 755 22.9 rcv pr 699 97	0 54 g tb fc 1 3 1 3 0 0 td lg 0 52 0 1 0 19 0 16 0 0 0 52 0 8 td lg 0 32 0 57 0 19 0 15 0 21 0 12 0 57 0 51 kr ir 146 0	total avg. 946 157.
att Boyce abriel Boyce abriel Boyce abriel Boyce nomas Schleusener ailvon Poole eeland Lauti uke Martinez arrison Feldcamp itch Hendricks rew Fredericksen am Lundberg avid Cliett iichael Hintze ake Douglas ordan Sorensen unter Johnson ick Frandsen otal pponents core by Quarters ustavus Adolphus	2-5 40.0 0-0 1 td fg kick 11	PAT rush rcv pass do	xp saf pts - 66 - 48 - 40 - 24 - 18 - 12 - 12 - 12 - 6 - 6 - 6 - 6 - 6 - 6 - 1 2 - 1 276 1 - 105	Punting Thomas Schleusen Mitch Hendricks Punt Returns Gabriel Boyce George Buchner Jordan Sorensen Michael Hintze TEAM Total Opponents Kick Returns Gabriel Boyce Zach Burrington Matt Boyce Hunter Johnson Nick Frandsen Jake Douglas Total Opponents All Purpose Gabriel Boyce Matt Boyce	no. 8 3 2 2 1 16 4 no. 8 5 3 2 1 16 4 0 0 33	33 33.0 54 54.0 yds avg lg 679 39.9 5 33 33.0 33 yds avg 97 12.1 -5 -1.7 13 6.5 16 8.0 -2 -2.0 119 7.4 8 2.0 yds avg 146 18.2 141 28.2 42 14.0 22 11.0 21 21.0 384 19.2 755 22.9 rcv pr 699 97 737 0	0 54 g tb fc 1 3 1 3 0 0 td lg 0 52 0 1 0 19 0 16 0 0 0 52 0 8 td lg 0 32 0 57 0 19 0 15 0 21 0 12 0 57 0 51 kr ir	total avg/ 946 157.
coring latt Boyce sabriel Boyce homas Schleusener ailVon Poole eeland Lauti uke Martinez arrison Feldcamp litich Hendricks rew Fredericksen am Lundberg avid Cliett lichael Hintze ake Douglas ordan Sorensen unter Johnson ick Frandsen otal pponents core by Quarters	2-5 40.0 0-0 1 td fg kick 11	PAT rush rcv pass do	xp saf pts - 66 - 48 - 40 - 24 - 18 - 12 - 12 - 12 - 6 - 6 - 6 - 6 - 6 - 6 - 1 2 - 1 276 1 - 105	Punting Thomas Schleusen Mitch Hendricks Punt Returns Gabriel Boyce George Buchner Jordan Sorensen Michael Hintze TEAM Total Opponents Kick Returns Gabriel Boyce Zach Burrington Matt Boyce Hunter Johnson Nick Frandsen Jake Douglas Total Opponents All Purpose Gabriel Boyce	no. 8 33 22 11 16 4 no. 8 5 32 1 1 20 33 g rush 6 4	33 33.0 54 54.0 yds avg lg 679 39.9 57 33 33.0 33 yds avg 97 12.1 -5 -1.7 13 6.5 16 8.0 -2 -2.0 119 7.4 8 2.0 yds avg 146 18.2 141 28.2 42 14.0 22 11.0 12 12.0 384 19.2 755 22.9 rcv pr 699 97	0 54 g tb fc 1 3 1 3 0 0 td lg 0 52 0 1 0 19 0 19 0 52 0 8 td lg 0 52 0 1 0 19 0 15 0 21 0 15 0 21 0 57 0 51 kr ir 146 0 42 0	6 2 0 1 0 0



Golden Gustie Football Gustavus Adolphus Overall Team Statistics (as of Oct 16, 2014) All games

Points Per Game 46.0 17 FIRST DOWNS 165 10 Rushing 48 48 Passing 107 ! Penalty 10 . RUSHING YARDAGE 833 7. Yards gained rushing 955 9. Yards post rushing 122 22 Rushing Attempts 200 2: Average Per Rush 4.2 3 Average Per Game 138.8 118 TDS Rushing 11 11 PASSING YARDAGE 2310 11 Comp-Att-Int 177-227-2 97-181 Average Per Pass 10.2 6 Average Per Game 385.0 190 TDS Passing 27 10.2 TOTAL OFFENSE 3143 18 Total Plays 427 4.4 Average Per Game 385.0 190 VICK RETURNS: #-Yards 20-384 33-7 PUNT RETURNS: #-Yards 16-119 4	Team Statistics	GAC	OPP
FIRST DOWNS Rushing Rushing Passing Passing 107 Penalty 10 RUSHING YARDAGE RUSHING YARDAGE RUSHING YARDAGE Rushing P55 S9: Yards gained rushing P55 S9: Yards lost rushing P67 Rushing P7 Rushing P7 Rushing P7 Rushing P7 Rushing P7 Rushing P88 Rushing P7 Rushing P88 Rushing P88 Rushing P7 Rushing P7 Rushing P88 Rushing P88 Rushing P7 Rushing P88 Rushing P7 Rushing P88 Rushing Rushing Rs Rushin	SCORING	276	105
Rushing 48 Passing 107 Penalty 10 RUSHING YARDAGE 833 Yards gained rushing 955 Yards lost rushing 122 Rushing Attempts 200 Average Per Rush 4.2 Average Per Game 138.8 TDS Rushing 11 PASSING YARDAGE 2310 Comp-Att-Int 177-227-2 Average Per Pass 10.2 Average Per Game 385.0 Average Per Game 385.0 TDS Passing 27 TOTAL OFFENSE 3143 Total Plays 427 Average Per Play 7.4 Average Per Game 523.8 MICK RETURNS: #-Yards 16-119 PUNT RETURNS: #-Yards 16-119 PUNT RETURNS: #-Yards 16-119 PUNT RETURN AVERAGE 19.2 PUNT RETURN AVERAGE 7.4 PUNTS-Yards 42-459 Average Per Game 76.5 Average Per Game 76.5 Average Per Game 76.5	Points Per Game	46.0	17.5
Passing	FIRST DOWNS	165	106
Passing Penalty 10 10 RUSHING YARDAGE 833 7. Yards gained rushing 955 92 Yards lost rushing 122 20 Rushing Attempts 200 2. Average Per Rush 4.2 3 Average Per Game 138.8 118 TDS Rushing 11 11 PASSING YARDAGE 2310 11- Comp-Att-Int 177-227-2 97-181 Average Per Pass 10.2 4 Average Per Game 385.0 190 TDS Passing 27 10-2 TOTAL OFFENSE 3143 181 Total Plays 427 4. Average Per Game 523.8 309 KICK RETURNS: #-Yards 20-384 33-7. PUNT RETURNS: #-Yards 16-119 4 NT RETURNS: #-Yards 9-200 2 KICK RETURN AVERAGE 19.2 22 PUNT RETURN AVERAGE 19.2 22 PUNT RETURN AVERA	Rushing	48	43
Penalty 10 RUSHING YARDAGE 833 7. Yards gained rushing 955 99. Yards lost rushing 122 20 Rushing Attempts 200 2. Average Per Rush 4.2 3 Average Per Game 138.8 118 TDS Rushing 11 PASSING YARDAGE 2310 112 Comp-Att-Int 177-227-2 97-181 Average Per Pass 10.2 6 Average Per Pass 10.2 6 6 4 Average Per Game 385.0 190 190 190 TDS Passing 27 7 7 7 7 7 4			52
RUSHING YARDAGE 833 7: Yards gained rushing 955 9: Yards lost rushing 122 20 Rushing Attempts 200 2: Average Per Rush 4.2 3 Average Per Game 138.8 118 TDS Rushing 11 11 PASSING YARDAGE 2310 11 Comp-Att-Int 177-227-2 97-181 Average Per Pass 10.2 6 Average Per Gatch 13.1 11 Average Per Game 385.0 190 TDS Passing 27 7 TOTAL OFFENSE 3143 18! Total Plays 427 42 Average Per Play 7.4 44 Average Per Game 523.8 309 KICK RETURNS: #-Yards 20-384 33-7! TUNT RETURNS: #-Yards 16-119 4 INT RETURNS: #-Yards 9-200 2 KICK RETURN AVERAGE 19.2 22 FUNT RETURN AVERAGE 19.2 22 FUNTA ETTURN AVERAGE 19.2	Penalty		11
Yards gained rushing 955 92 Yards lost rushing 122 20 Rushing Attempts 200 2 Average Per Rush 4.2 3 Average Per Game 138.8 118 TDS Rushing 11 PASSING YARDAGE 2310 114 Comp-Att-Int 177-227-2 97-181 4 4 2 6 Average Per Pass 10.2 6 13.1 11 1 1 Average Per Game 385.0 190 <td></td> <td></td> <td>713</td>			713
Yards lost rushing 122 20 Rushing Attempts 200 23 Average Per Rush 4.2 3 Average Per Game 138.8 118 TDs Rushing 11 1 PASSING YARDAGE 2310 114 Comp-Att-Int 177-227-2 97-181 Average Per Pass 10.2 6 Average Per Catch 13.1 11 Average Per Game 385.0 190 TDs Passing 27 190 TOTAL OFFENSE 3143 18! Total Plays 427 44 Average Per Game 523.8 309 KICK RETURNS: #-Yards 16-119 4 VINT RETURNS: #-Yards 16-119 4 VINT RETURN AVERAGE 19.2 22 PUNT RETURN AVERAGE 19.2 22 PUNT RETURN AVERAGE 19.2 22 FUMBLES-LOST 10-4 5 FENALTIES-Yards 42-459 32-2! Average Per Game			921
Rushing Attempts 200 22 Average Per Rush 4.2 3 Average Per Game 138.8 118 TDS Rushing 11 PASSING YARDAGE 2310 112 Comp-Att-Int 177-227-2 97-181 Average Per Pass 10.2 6 Average Per Game 385.0 190 TDS Passing 27 TOTAL OFFENSE 3143 181 Total Plays 427 4 Average Per Game 523.8 309 KICK RETURNS: #-Yards 18-119 4 VIT RETURNS: #-Yards 16-119 4 VIT RETURNS: #-Yards 16-119 4 VIT RETURNS: #-Yards 19-2 22 PUNT RETURN AVERAGE 19.2 22 PUMBLES-LOST 10-4 5 FUMBLES-LOST 10-4 5 PENALTIES-Yards 42-459 32-25 Average Per Game 76.5 43 PUNTS-Yards 45-2733 24-114 Average Per Kick 60.7 47 N			208
Average Per Rush Average Per Game 138.8 118 TDS Rushing 11 PASSING YARDAGE 2310 114 Comp-Att-Int 177-227-2 97-181 Average Per Pass 10.2 6 Average Per Catch 13.1 11 Average Per Catch 13.1 11 Average Per Game 1385.0 190 TDS Passing 27 TOTAL OFFENSE 3143 183 Total Plays 427 44 Average Per Game 523.8 309 KICK RETURNS: #-Yards 16-119 VINT RETURNS: #-Yards 18-119 AVERAGE 19.2 PUNT RETURNS: #-Yards 19-200 22 KICK RETURN AVERAGE 19.2 PUNT RETURN AVERAGE 19.2 PUNT RETURN AVERAGE 19.2 PUNT RETURN AVERAGE 19.2 PUNT RETURN AVERAGE 10-4 STRUBLES-LOST 1			239
Average Per Game TDs Rushing TDs Rushing 11 PASSING YARDAGE 2310 114 Comp-Att-Int 177-227-2 97-181 Average Per Pass 10.2 6 Average Per Catch 13.1 11 Average Per Game TDs Passing TOTAL OFFENSE 3143 Total Plays Average Per Play Average Per Game Total Plays Average Per Game S23.8 30.9 KICK RETURNS: #-Yards PUNT RETURNS: #-Yards SITCH RETURN AVERAGE PUNT RETURN AVERAGE PUNT RETURN AVERAGE TOTAL OFFENSE TOTAL			3.0
TDS Rushing PASSING YARDAGE 2310 114 Comp-Att-Int 177-227-2 97-181 Average Per Pass 10.2 6 Average Per Catch 13.1 11 Average Per Game 185.0 190 TDS Passing TOTAL OFFENSE 3143 188 Total Plays 427 427 Average Per Play Average Per Play Average Per Game 523.8 30.9 KICK RETURNS: #-Yards 20-384 33-7* PUNT RETURNS: #-Yards 16-119 4 INT RETURNS: #-Yards 9-200 2 KICK RETURN AVERAGE 19.2 22 PUNT RETURN AVERAGE 20-384 INT RETURN AVERAGE 20-384 INT RETURN AVERAGE 19.2 22 INT RETURN AVERAGE 22.2 22 INT RETURN AVERAGE 22.2 24 INT RETURN AVERAGE 22.2 25 INT RETURN AVERAGE 26-2 36-6 36-6 36-6 36-6 36-6 36-6 36-6			118.8
PASSING YARDAGE 2310 114 Comp-Att-Int 177-227-2 97-181 Average Per Pass 10.2 6 Average Per Catch 13.1 11 Average Per Game 385.0 190 TDS Passing 27 17 TOTAL OFFENSE 3143 185 Total Plays 427 44 Average Per Play 7.4 4 Average Per Game 523.8 309 KICK RETURNS: #-Yards 20-384 33-75 PUNT RETURNS: #-Yards 16-119 4 INT RETURNS: #-Yards 9-200 2 KICK RETURN AVERAGE 19.2 22 PUNT RETURN AVERAGE 7.4 2 INT RETURN AVERAGE 22.2 2 PENALTIES-Yards 42-459 32-25 Average Per Game 76.5 43 PUNTS-Yards 18-712 40-136 Average Per Punt 39.6 34 Net punt average 35.8 30 KICKOF			7
Comp-Att-Int 177-227-2 97-181 Average Per Pass 10.2 6 Average Per Catch 13.1 11 Average Per Game 385.0 190 TDs Passing 27 TOTAL OFFENSE 3143 18! Total Plays 427 42 Average Per Play 7.4 4 Average Per Game 523.8 309 KICK RETURNS: #-Yards 20-384 33-75 PUNT RETURNS: #-Yards 16-119 4 INT RETURNS: #-Yards 9-200 2 KICK RETURN AVERAGE 19.2 22 PUNT RETURN AVERAGE 7.4 2 INT RETURN AVERAGE 7.4 2 INT RETURN AVERAGE 7.4 2 FUMBLES-LOST 10-4 5 FENALTIES-Yards 42-459 32-2! Average Per Game 76.5 43 PUNTS-Yards 18-712 40-136 Average Per Kick 60.7 47 Net kick average <t< td=""><td></td><td></td><td>1142</td></t<>			1142
Average Per Pass Average Per Catch Average Per Game TDs Passing TOTAL OFFENSE TOTAL OF			
Average Per Catch Average Per Game TDs Passing TOTAL OFFENSE TOTAL OFFEN			6.3
Average Per Game TDS Passing TOTAL OFFENSE TOTAL OFFENSE TOTAL Plays Average Per Play Average Per Play Average Per Play Average Per Game KICK RETURNS: #-Yards PUNT RETURNS: #-Yards FITURNS: #-Yards FITURN AVERAGE		-	11.8
TDS Passing 27 TOTAL OFFENSE 3143 188 Total Plays 427 4 Average Per Play 7.4 4 Average Per Game 523.8 309 KICK RETURNS: #-Yards 20-384 33-75 PUNT RETURNS: #-Yards 16-119 4 INT RETURNS: #-Yards 9-200 2 KICK RETURN AVERAGE 19.2 22 PUNT RETURN AVERAGE 7.4 2 INT RETURN AVERAGE 22.2 2 FUMBLES-LOST 10-4 5 PENALTIES-Yards 42-459 32-25 Average Per Game 76.5 43 PUNTS-Yards 18-712 40-136 Average Per Punt 39.6 34 Net punt average 35.8 30 KICKOFFS-Yards 45-2733 24-11 Average Per Kick 60.7 47 Net kick average 53.9 31 TIME OF POSSESSION/Game 28:23 31:3 3RD-DOWN Conversions			
TOTAL OFFENSE 3143 185 Total Plays 427 42 Average Per Play 7.4 4 Average Per Game 523.8 309 KICK RETURNS: #-Yards 20-384 33-75 PUNT RETURNS: #-Yards 16-119 4 INT RETURNS: #-Yards 9-200 2 KICK RETURN AVERAGE 19.2 22 PUNT RETURN AVERAGE 7.4 2 INT RETURN AVERAGE 22.2 2 FUMBLES-LOST 10-4 5 PENALTIES-Yards 42-459 32-25 Average Per Game 76.5 43 PUNTS-Yards 18-712 40-136 Average Per Game 39.6 34 Net punt average 35.8 30 KICKOFFS-Yards 45-2733 24-114 Average Per Kick 60.7 47 Net kick average 53.9 31 TIME OF POSSESSION/Game 28:23 31:3 3RD-DOWN Conversions 37/71 40/9			7
Total Plays 427 427 Average Per Play 7.4 4 Average Per Game 523.8 309 KICK RETURNS: #-Yards 20-384 33-75 PUNT RETURNS: #-Yards 16-119 4 INT RETURNS: #-Yards 9-200 2 KICK RETURN AVERAGE 19.2 22 PUNT RETURN AVERAGE 7.4 2 INT RETURN AVERAGE 22.2 2 FUMBLES-LOST 10-4 5 PENALTIES-Yards 42-459 32-25 Average Per Game 76.5 43 PUNTS-Yards 18-712 40-136 Average Per Punt 39.6 34 Net punt average 35.8 30 KICKOFFS-Yards 45-2733 24-114 Average Per Kick 60.7 47 Net kick average 53.9 31 TIME OF POSSESSION/Game 28:23 31:3 3RD-DOWN Conversions 37/71 40/9 3rd-Down Pct 52% 40 4th-Down Pct 62% 46 SACKS BY-Yards			1855
Average Per Play 7.4 4 Average Per Game 523.8 309 KICK RETURNS: #-Yards 20-384 33-75 PUNT RETURNS: #-Yards 16-119 4 INT RETURNS: #-Yards 9-200 2 KICK RETURN AVERAGE 19.2 22 PUNT RETURN AVERAGE 7.4 2 INT RETURN AVERAGE 22.2 2 FUMBLES-LOST 10-4 5 PENALTIES-Yards 42-459 32-25 Average Per Game 76.5 43 PUNTS-Yards 18-712 40-136 Average Per Punt 39.6 34 Net punt average 35.8 30 KICKOFFS-Yards 45-2733 24-114 Average Per Kick 60.7 47 Net kick average 53.9 31 TIME OF POSSESSION/Game 28:23 31:3 3RD-DOWN Conversions 37/71 40/9 3rd-Down Pct 52% 40 4th-Down Pct 52% 40 4th-Down Pct 62% 46 SACKS BY-Yards			420
Average Per Game 523.8 309 KICK RETURNS: #-Yards 20-384 33-75 PUNT RETURNS: #-Yards 16-119 4 INT RETURNS: #-Yards 9-200 2 KICK RETURN AVERAGE 19.2 22 PUNT RETURN AVERAGE 7.4 2 INT RETURN AVERAGE 22.2 2 FUMBLES-LOST 10-4 5 PENALTIES-Yards 42-459 32-25 Average Per Game 76.5 43 PUNTS-Yards 18-712 40-136 Average Per Punt 39.6 34 Net punt average 35.8 30 KICKOFFS-Yards 45-2733 24-114 Average Per Kick 60.7 47 Net kick average 53.9 31 TIME OF POSSESSION/Game 28:23 31:3 3RD-DOWN Conversions 37/71 40/5 3rd-Down Pct 52% 40 4th-Down Pct 62% 46 5ACKS BY-Yards 18-131 7-4 MISC YARDS 0			4.4
KICK RETURNS: #-Yards 20-384 33-75 PUNT RETURNS: #-Yards 16-119 4 INT RETURNS: #-Yards 9-200 2 KICK RETURN AVERAGE 19.2 22 PUNT RETURN AVERAGE 7.4 2 INT RETURN AVERAGE 22.2 2 FUMBLES-LOST 10-4 5 PENALTIES-Yards 42-459 32-25 Average Per Game 76.5 43 PUNTS-Yards 18-712 40-136 Average Per Punt 39.6 34 Net punt average 35.8 30 KICKOFFS-Yards 45-2733 24-114 Average Per Kick 60.7 47 Net kick average 53.9 31 TIME OF POSSESSION/Game 28:23 31:3 3RD-DOWN Conversions 37/71 40/9 3rd-Down Pct 52% 40 4th-Down Pct 62% 46 SACKS BY-Yards 18-131 7-4 MISC YARDS 7 7			
PUNT RETURNS: #-Yards 16-119 4 INT RETURNS: #-Yards 9-200 2 KICK RETURN AVERAGE 19.2 22 PUNT RETURN AVERAGE 7.4 2 INT RETURN AVERAGE 22.2 2 FUMBLES-LOST 10-4 5 PENALTIES-Yards 42-459 32-29 Average Per Game 76.5 43 PUNTS-Yards 18-712 40-136 Average Per Punt 39.6 34 Net punt average 35.8 30 KICKOFFS-Yards 45-2733 24-114 Average Per Kick 60.7 47 Net kick average 53.9 31 TIME OF POSSESSION/Game 28:23 31:3 3rd-Down Pct 52% 40 4TH-DOWN Conversions 5/8 6/3 4th-Down Pct 62% 46 SACKS BY-Yards 18-131 7-4 MISC YARDS 0			
INT RETURNS: #-Yards 9-200 2 KICK RETURN AVERAGE 19.2 22 PUNT RETURN AVERAGE 7.4 2 INT RETURN AVERAGE 22.2 2 FUMBLES-LOST 10-4 5 PENALTIES-Yards 42-459 32-25 Average Per Game 76.5 43 PUNTS-Yards 18-712 40-136 Average Per Punt 39.6 34 Net punt average 35.8 30 KICKOFFS-Yards 45-2733 24-114 Average Per Kick 60.7 47 Net kick average 53.9 31 TIME OF POSSESSION/Game 28:23 31:3 3RD-DOWN Conversions 37/71 40/9 3rd-Down Pct 52% 40 4TH-DOWN Conversions 5/8 6/3 4th-Down Pct 62% 46 SACKS BY-Yards 18-131 7-4 MISC YARDS 0			
KICK RETURN AVERAGE 19.2 22 PUNT RETURN AVERAGE 7.4 2 INT RETURN AVERAGE 22.2 2 FUMBLES-LOST 10-4 5 PENALTIES-Yards 42-459 32-25 Average Per Game 76.5 43 PUNTS-Yards 18-712 40-136 Average Per Punt 39.6 34 Net punt average 35.8 30 KICKOFFS-Yards 45-2733 24-114 Average Per Kick 60.7 47 Net kick average 53.9 31 TIME OF POSSESSION/Game 28:23 31:3 3RD-DOWN Conversions 37/71 40/9 3rd-Down Pct 52% 40 4TH-DOWN Conversions 5/8 6/3 4th-Down Pct 62% 46 SACKS BY-Yards 18-131 7-4 MISC YARDS 0 18-131 7-4			4-8
PUNT RETURN AVERAGE 7.4 2 INT RETURN AVERAGE 22.2 2 FUMBLES-LOST 10-4 5 PENALTIES-Yards 42-459 32-25 Average Per Game 76.5 43 PUNTS-Yards 18-712 40-136 Average Per Punt 39.6 34 Net punt average 35.8 30 KICKOFFS-Yards 45-2733 24-114 Average Per Kick 60.7 47 Net kick average 53.9 31 TIME OF POSSESSION/Game 28:23 31:3 3RD-DOWN Conversions 37/71 40/9 3rd-Down Pct 52% 40 4TH-DOWN Conversions 5/8 6/3 4th-Down Pct 62% 46 SACKS BY-Yards 18-131 7-4 MISC YARDS 0			2-4
INT RETURN AVERAGE 22.2 2 FUMBLES-LOST 10-4 5 PENALTIES-Yards 42-459 32-25 Average Per Game 76.5 43 PUNTS-Yards 18-712 40-136 Average Per Punt 39.6 34 Net punt average 35.8 30 KICKOFFS-Yards 45-2733 24-114 Average Per Kick 60.7 47 Net kick average 53.9 31 TIME OF POSSESSION/Game 28:23 31:3 3rd-DoWN Conversions 37/71 40/9 3rd-Down Pct 52% 40 4TH-DOWN Conversions 5/8 6/3 4th-Down Pct 62% 46 SACKS BY-Yards 18-131 7-4 MISC YARDS 0			22.9
FUMBLES-LOST 10-4 5 PENALTIES-Yards 42-459 32-25 Average Per Game 76.5 43 PUNTS-Yards 18-712 40-136 Average Per Punt 39.6 34 Net punt average 35.8 30 KICKOFFS-Yards 45-2733 24-114 Average Per Kick 60.7 47 Net kick average 53.9 31 TIME OF POSSESSION/Game 28:23 31:3 3RD-DOWN Conversions 37/71 40/9 3rd-Down Pct 52% 40 4TH-DOWN Conversions 5/8 6/3 4th-Down Pct 62% 46 SACKS BY-Yards 18-131 7-4 MISC YARDS 0 7-4			2.0
PENALTIES-Yards 42-459 32-25 Average Per Game 76.5 43 PUNTS-Yards 18-712 40-136 Average Per Punt 39.6 34 Net punt average 35.8 30 KICKOFFS-Yards 45-2733 24-114 Average Per Kick 60.7 47 Net kick average 53.9 31 TIME OF POSSESSION/Game 28:23 31:3 3RD-DOWN Conversions 37/71 40/9 3rd-Down Pct 52% 40 4TH-DOWN Conversions 5/8 6/3 4th-Down Pct 62% 46 SACKS BY-Yards 18-131 7-4 MISC YARDS 0			2.0
Average Per Game 76.5 43 PUNTS-Yards 18-712 40-136 Average Per Punt 39.6 34 Net punt average 35.8 30 KICKOFFS-Yards 45-2733 24-114 Average Per Kick 60.7 47 Net kick average 53.9 31 TIME OF POSSESSION/Game 28:23 31:3 3RD-DOWN Conversions 37/71 40/9 3rd-Down Pct 52% 40 4TH-DOWN Conversions 5/8 6/3 4th-Down Pct 62% 46 SACKS BY-Yards 18-131 7-4 MISC YARDS 0 0			5-1
PUNTS-Yards 18-712 40-136 Average Per Punt 39.6 34 Net punt average 35.8 30 KICKOFFS-Yards 45-2733 24-114 Average Per Kick 60.7 47 Net kick average 53.9 31 TIME OF POSSESSION/Game 28:23 31:3 3RD-DOWN Conversions 37/71 40/9 3rd-Down Pct 52% 40 4TH-DOWN Conversions 5/8 6/3 4th-Down Pct 62% 46 SACKS BY-Yards 18-131 7-4 MISC YARDS 0			
Average Per Punt 39.6 34 Net punt average 35.8 30 KICKOFFS-Yards 45-2733 24-114 Average Per Kick 60.7 47 Net kick average 53.9 31 TIME OF POSSESSION/Game 28:23 31:3 3RD-DOWN Conversions 37/71 40/9 3rd-Down Pct 52% 40 4TH-DOWN Conversions 5/8 6/3 4th-Down Pct 62% 46 SACKS BY-Yards 18-131 7-4 MISC YARDS 0			43.0
Net punt average 35.8 30 KICKOFFS-Yards 45-2733 24-114 Average Per Kick 60.7 47 Net kick average 53.9 31 TIME OF POSSESSION/Game 28:23 31:3 3RD-DOWN Conversions 37/71 40/9 3rd-Down Pct 52% 40 4TH-DOWN Conversions 5/8 6/3 4th-Down Pct 62% 46 SACKS BY-Yards 18-131 7-4 MISC YARDS 0			
KICKÖFFS-Yards 45-2733 24-114 Average Per Kick 60.7 47 Net kick average 53.9 31 TIME OF POSSESSION/Game 28:23 31:3 3RD-DOWN Conversions 37/71 40/9 3rd-Down Pct 52% 40 4TH-DOWN Conversions 5/8 6/3 4th-Down Pct 62% 46 SACKS BY-Yards 18-131 7-4 MISC YARDS 0			34.2
Average Per Kick 60.7 47 Net kick average 53.9 31 TIME OF POSSESSION/Game 28:23 31:3 3RD-DOWN Conversions 37/71 40/9 3rd-Down Pct 52% 40 4TH-DOWN Conversions 5/8 6/3 4th-Down Pct 62% 46 SACKS BY-Yards 18-131 7-4 MISC YARDS 0			30.7
Net kick average 53.9 31 TIME OF POSSESSION/Game 28:23 31:3 3RD-DOWN Conversions 37/71 40/9 3rd-Down Pct 52% 40 4TH-DOWN Conversions 5/8 6/3 4th-Down Pct 62% 46 SACKS BY-Yards 18-131 7-4 MISC YARDS 0			24-1148
TIME OF POSSESSION/Game 28:23 31:3 3RD-DOWN Conversions 37/71 40/9 3rd-Down Pct 52% 40 4TH-DOWN Conversions 5/8 6/3 4th-Down Pct 62% 46 SACKS BY-Yards 18-131 7-4 MISC YARDS 0			47.8
3RD-DOWN Conversions 37/71 40/9 3rd-Down Pct 52% 40 4TH-DOWN Conversions 5/8 6/3 4th-Down Pct 62% 46 SACKS BY-Yards 18-131 7-4 MISC YARDS 0			31.8
3rd-Down Pct 52% 40 4TH-DOWN Conversions 5/8 6/3 4th-Down Pct 62% 46 SACKS BY-Yards 18-131 7-4 MISC YARDS 0			31:38
4TH-DOWN Conversions 5/8 6/3 4th-Down Pct 62% 46 SACKS BY-Yards 18-131 7-4 MISC YARDS 0			40/99
4th-Down Pct 62% 46 SACKS BY-Yards 18-131 7-4 MISC YARDS 0			40%
SACKS BY-Yards 18-131 7-4 MISC YARDS 0			6/13
MISC YARDS 0			46%
	SACKS BY-Yards	18-131	7-43
TOUCHDOWNS SCORED 39	MISC YARDS	0	0
100CHDOWNS SCORED	TOUCHDOWNS SCORED	39	14
FIELD GOALS-ATTEMPTS 2-5 3	FIELD GOALS-ATTEMPTS	2-5	3-3
ON-SIDE KICKS 0-0 1	ON-SIDE KICKS	0-0	1-1
	RED-ZONE SCORES		(13-16) 81%
RED-ZONE TOUCHDOWNS (25-29) 86% (11-16) 69	RED-ZONE TOUCHDOWNS	(25-29) 86%	(11-16) 69%
		(34-39) 87%	(8-11) 73%
			3619
			3/1206
		-,	0/0

Score by Quarters	1st	2nd	3rd	4th	ОТ	Total
Gustavus Adolphus	69	91	64	52	0	276
Opponents	20	38	19	28	0	105



Golden Gustie Football Gustavus Adolphus Overall Individual Statistics (as of Oct 16, 2014) All games

Rushing	gp	att	gain	loss	net	avg	td	lg	avg	
Leeland Lauti	5	52	259	17	242	4.7	3	15	48	
DaiVon Poole	6	61	232	14	218	3.6	2	36	36	
Luke Martinez	3	30	175	4	171	5.7	2	21	57	
Mitch Hendricks		28	186	55	131	4.7	2	61	21	.8
Sam Lundberg	4	5	31	5	26	5.2	1	27		.5
David Cliett	3	10	25	1	24	2.4	1	5		.0
Aaron Peterson		4	22	0	22	5.5	0	8	22	
Drew Fredericks		2	21	0	21	10.5	0	18		.2
Gabriel Boyce	6	2	4	0	4	2.0	0	2	0	.7
TEAM	5	6	0	26	-26	-4.3	0	0	-5	.2
Total	6	200	955	122	833	4.2	11	61	138	.8
Opponents	6	239	921	208	713	3.0	7	42	118	.8
Passing	gp			p-att-in			yds	td	lg	avg/g
Mitch Hendricks		205.		9-216-2			249	27	49	374.8
Sam Lundberg	4	119.		-11-0	72		61	0	14	15.2
Total	6	200.		7-227-2	78		310	27	49	385.0
Opponents	6	109.	41 97	-181-9	53	.6 1	142	7	74	190.3
Receiving	gp	no.	yds	avg	td	lg	avg			
Gabriel Boyce	6	54	699	12.9	8	49	116			
Matt Boyce	6	47	737	15.7	11	49	122			
George Buchne		25	337	13.5	0	44	56			
Harrison Feldca		12	123	10.2	2	21	20			
DaiVon Poole	6	11	143	13.0	2	49	23			
Luke Martinez	3	7	56	8.0	0	15	18			
Jake Douglas	6	5	32	6.4	1	15		.3		
Drew Fredericks		4	80	20.0	1	35	20			
Hunter Johnson		4	37	9.2	1	14		.4		
Jordan Sorense		4	37	9.2	1	15		.2		
Leeland Lauti	5	3	21	7.0	0	12		.2		
Spencer Chinell	y 2	1	8	8.0	0	8		.0		
Total	6	177	2310	13.1	27	49	385			
Opponents	6	97	1142	11.8	7	74	190	.3		

Punt Returns	no.	yds	avg	td	lg
Gabriel Boyce	8	97	12.1	0	52
George Buchner	3	-5	-1.7	0	1
Michael Hintze	2	16	8.0	0	16
Jordan Sorensen	2	13	6.5	0	19
TEAM	1	-2	-2.0	0	0
Total	16	119	7.4	0	52
Opponents	4	8	2.0	0	8
Interceptions	no.	yds	avg	td	lg
Jake Forcier	3	14	4.7	0	9
Xavier Fust	2	82	41.0	0	78
Anthony Boyce	1	12	12.0	0	12
Nick Frandsen	1	54	54.0	0	54
Michael Hintze	1	5	5.0	0	5
Zach Burrington	1	33	33.0	0	33
Total	9	200	22.2	0	78
Opponents	2	4	2.0	0	4
Kick Returns	no.	yds	avg	td	lg
Gabriel Boyce	8	146	18.2	0	32
Zach Burrington	5	141	28.2	0	57
Matt Boyce	3	42	14.0	0	19
Hunter Johnson	2	22	11.0	0	15
Jake Douglas	1	12	12.0	0	12
Nick Frandsen	1	21	21.0	0	21
Total	20	384	19.2	0	57
Opponents	33	755	22.9	0	51
Fumble Returns	no.	yds	avg	td	lg
Michael Hintze	0	0	0.0	1	0
Total	0	0	0.0	1	0
Opponents	1	13	13.0	0	13



Golden Gustie Football Gustavus Adolphus Overall Defensive Statistics (as of Oct 16, 2014) All games

			Ta	ackles		Sacks	Pass o	lefense	Fumbles	;	blkd	
# Defensive Leaders	gр	ua	а	tot	tfl/yds	no-yds	int-yds	brup qbł	rcv-yds	ff	kick	saf
11 Zack Martinez	6	22	25	47	8-14	1.0-7		1 1				
37 Jake Forcier	6	18	12	30			3-14	6				
56 Tyler Jakes	6	22	7	29	3-14	2.0-11		2				
27 Xavier Fust	6	16	12	28	1-1		2-82	5	. .			
7 Kyle Krzmarzick	5	16	10	26	4-10			2		2		
25 Anthony Boyce	6	9	16	25	6-12	1.0-8	1-12	3				
12 Nick Frandsen	6	16	6	22	2-5		1-54	5		1		1
38 Zach Burrington	6	13	8	21			1-33					
24 Matt Keller	4	8	13	21	3-4	0.5-2		1				
21 Andrew Lonneman	6	9	10	19	2-6	1.0-5						
71 Zach Severson	6	9	8	17	4-9	1.0-6						
69 Travis Pepper	6	4	12	16	3-14	1.5-13						
5 Michael Hintze	6	12	4	16	1-2		1-5	1				
93 Mitch Snare	6	8	8	16	3-11	1.5-10						
30 Mason Kaliszewski	6	6	7	13	1-1							
90 Iker Ortiz Hidalgo	5	4	7	11	3-6				1-0			
50 Barret Panning	4	6	2	8	4-35	3.0-34				1		
40 Zach Tvedten	5	5	2	7	5-17	2.5-14						
23 Philip Sun	5	6	1	7								
20 Tanner Jensen	6	4	3	7								
15 Anders Raarup	4	4	3	7	1-1							
95 Adam Neubarth	5	2	5	7	2-8	1.0-8				i		į
26 Cameron Cropsey	2	3	2	5	4-16	2.0-13		·		i		
46 Levi Gibbs	5	3	2	5	1 10	2.0 10						i
82 Casey Decker	3	1	4	5						i		-
41 Andrew Allen	4	1	2	3	1-2							i
77 B. Anderson	4	2	1	3						·		
TM TEAM	5	3		3	1-1		·					•
31 Jacob Gonzalez	3	3	7	3	1-2			· ·		·		
14 Drew Fredericksen	4	1	1	2		•	•	•		•		
3 Mitch Hendricks	6	2		2	1	•	`			•	•	•
68 Chris Nelson	2	1	1	2	1-1	•	•			i		
63 Isaac Kotila	4	2	7	2	1-2	•				•	•	•
57 T. Schissler-Sjoberg	1	_	1	1		•	•			i		
16 Tanner Mireault	3	•	1	1			·	•		•		•
48 Logan Cooper	1	1		1				•		•		•
91 Trent Blom	2	1	•	1	•	•		•		•		•
45 Jake Douglas	6		1	1	•	•		•		•		
58 Kevin Krohn	2	•	1	1	•	•	•	•		•	•	
35 Zach Rehnelt	1	•	1	1	•	•	•	•		•		
		•	1	1		•	•	•		•	•	•
2 George Buchner4 Gabriel Boyce	6	1	Т.	1	•			•				
Total	6	244	200	444	65-194	18-131	9-200	26 1	1-0	4		1
	6							19 2		8		1
Opponents	اه	2/4	TOS	442	36-113	7-43	2-4	19 2	4-13	ŏ	1	



Golden Gustie Football Gustavus Adolphus Team Game-by-Game Comparison (as of Oct 16, 2014) All games

	First Downs Rushing Passing		First Downs		First Downs Rushing Passing				First Downs			Total Offense	Return	Turn-
Opponent	Score	Total	Rush	Pass	Pen	Number-Yards	Comp-Att-Int	Yards	Plays-Yards	Yards	Overs			
CROWN COLLEGE	44 - 17	25 / 17	6 / 13	18 / 3	1 / 1	26-105 / 47-189	25-30-0 / 11-25-1	291 / 71	56-396 / 72-260	171 / 95	2 / 1			
Lake Forest College	42 - 9	29 / 10	6 / 2	23 / 8	0 / 0	32-108 / 29-34	36-45-0 / 15-29-2	385 / 179	77-493 / 58-213	132 / 157	0 / 2			
HAMLINE UNIVERSITY	48 - 19	33 / 21	10 / 6	21 / 10	2 / 5	36-152 / 41-116	32-45-0 / 20-36-1	451 / 222	81-603 / 77-338	116 / 202	0 / 1			
Augsburg College	55 - 31	26 / 29	7 / 11	18 / 17	1 / 1	26-93 / 42-200	33-39-1 / 27-42-3	504 / 346	65-597 / 84-546	76 / 84	1 / 3			
CARLETON COLLEGE	50 - 0	26 / 7	8 / 3	16 / 1	2/3	39-204 / 39-30	25-31-0 / 4-8-0	397 / 28	70-601 / 47-58	60 / 82	2 / 1			
St. Olaf College	37 - 29	26 / 22	11 / 8	11 / 13	4 / 1	41-171 / 41-144	26-37-1 / 20-41-2	282 / 296	78-453 / 82-440	148 / 160	1 / 2			
Totals	276 - 105	165 / 106	48 / 43	107 / 52	10 / 11	200-833 / 239-713	177-227-2 / 97-181-9	2310 / 1142	427-3143 / 420-1855	703 / 780	6 / 10			

	3rd Down	4th Down	Time of	ТОР	Avg	Avg	Avg	Punting	Penalties	
Opponent	Conversions	Conversions	Possession	Margin	Yds/Rush	Yds/Pass	Yds/Play	Number-Avg	Number-Yards	Sacks
CROWN COLLEGE	5-8 / 7-18	0-0 / 1-2	21:34 / 38:26	-16:52	4.0 / 4.0	9.7 / 2.8	7.1 / 3.6	2-48.5 / 7-33.9	7-117 / 3-15	1 / 1
Lake Forest College	7-12 / 7-16	0-1 / 0-0	31:23 / 28:37	2:46	3.4 / 1.2	8.6 / 6.2	6.4 / 3.7	4-39.8 / 8-41.1	6-53 / 5-38	2 / 2
HAMLINE UNIVERSITY	7-14 / 4-18	1-1 / 3-6	29:59 / 30:01	-0:02	4.2 / 2.8	10.0 / 6.2	7.4 / 4.4	5-36.0 / 6-32.5	10-136 / 5-49	2 / 2
Augsburg College	4-9 / 9-16	1-1 / 1-2	26:49 / 33:11	-6:22	3.6 / 4.8	12.9 / 8.2	9.2 / 6.5	3-44.7 / 4-23.2	7-51 / 6-42	4 / 1
CARLETON COLLEGE	8-13 / 2-11	0-1 / 0-0	31:44 / 28:16	3:28	5.2 / 0.8	12.8 / 3.5	8.6 / 1.2	2-38.0 / 9-36.9	6-46 / 7-60	6 / 0
St. Olaf College	6-15 / 11-20	3-4 / 1-3	28:46 / 31:14	-2:28	4.2 / 3.5	7.6 / 7.2	5.8 / 5.4	2-33.0 / 6-30.2	6-56 / 6-54	3 / 1
Totals	37-71 / 40-99	5-8 / 6-13	170:15 / 189:45	-19: <mark>30</mark>	4.2 / 3.0	10.2 / 6.3	7.4 / 4.4	18-39.6 / 40-34.2	42-459 / 32-258	18 / 7

Note: Game totals are displayed in the format TEAM/OPPONENT for each category





CAME 1 - SEPT. 6

17 CROWN **GUSTAVUS** 44

St. Peter, Minn. (2,417) **Hollingsworth Field** 72°, Sunny

St. Peter. Minn. - The Gustavus Adolphus football team ran away with a 44-17 victory over Crown College in its 2014 season-opener on Saturday afternoon at Hollingsworth Field. The Gusties jumped out to a 30-7 halftime lead and never looked back as their aerial attack proved to be too much for the Crown secondary. Quarterback Mitch Hendricks (Jr., Laporte, Minn.) was efficient throughout the afternoon, going 23-for-28 for 260 yards with five touchdowns. His top target was Matt Boyce (Jr., Excelsior, Minn.) who made nine catches for 146 yards and three touchdowns.

"The offense as a whole was clicking today," said Hendricks. "The offensive line did a great job of keeping their defenders off me, the running backs ran the ball well after a bit of a slow start, and the receivers made plays. Matt made some big catches and Gabe and George were making guys miss all over the field. It's a receiving corps that is young but explosive and that's what we want to take advantage of. We executed what we needed to today and that was enough to put points on the board and pick up a win."

After forcing Crown to punt on the opening possession of the game, Gustavus went to work on it's first offensive drive of the season. Hendricks completed all five of his passes on a drive that totaled 60 yards on nine plays in 2:51. The series was capped off by a 12-yard touchdown pass from Hendricks to Harrison Feldkamp (Jr., Sibley, Iowa.) that put Gustavus on top 6-0. Mitch Hendricks threw for five touchdowns and 260 yards in efficient fashion.

Following another defensive stop, Hendricks continued to stay hot in the passing game. On third down and six from the Crown 28-yard-line, Hendricks connected with Matt Boyce for a 28-yard catchand-run touchdown that put Gustavus on top 13-0 following the extra point with 4:44 remaining in the first quarter.

Crown got back into the game and generated some momentum at the end of the first quarter when DaiVon Poole (Fr., San Angelo, Texas) coughed up a fumble that was recovered by the Storm at the Gustavus 31-yard-line. Later at the 13:34 mark of the second quarter, Crown quarterback Brandon McMormick hit Ben Olson on a three-vard touchdown pass, cutting the lead to 13-7 after the extra

Gustavus responded to Crown's score with a 26-yard field goal by Thomas Scheusener (Sr., Rapid City, S.D) on its next possession, extending its lead to 16-7 with 11:09 left in the half.

Taking advantage of a short field less than three minutes later, Hendricks once again went up top to Matt Boyce for the second of their three touchdowns together. This time, the junior quarterback hit Boyce from 37 yards out to bring the score to 23-7.

Gustavus's defense – which took away Crown's passing game all afternoon – was rewarded with an interception with less than two minutes left in the opening half. On third and nine from the Crown 40-yard-line, Nick Frandsen (Sr., North Oaks, Minn.) picked off McCormick at the Gustavus 20 and returned the pick 54 yards to the Crown 26.

Sticking to the trend. Hendricks hit Matt Boyce on an 18-yard touchdown two plays later. The pair's third touchdown put the Gusties on top 30-7 after the extra point.

The Storm drove down to the Gustavus 20-yard-line on their next drive and capped the first half with a 37-yard field goal by Chad Anenson.

At halftime, Gustavus was on top 30-10 and Mitch Hendricks was clicking. He was 16-for-20 for 194 yards with four touchdowns. Matt Boyce had made seven of his nine catches for 120 yards with three touchdowns.

The Gusties opened up with the ball in the second half and put together an eight-play, 68-vard scoring drive that lasted just 2:32. Hendricks capped the drive with a 13-vard touchdown pass to Gabriel Boyce (Jr., Excelsior, Minn.) that extended the lead to 37-10 after Scheusener's extra point. Gabriel finished behind his twin brother with 66 yards on six catches.

After a bend-don't-break defensive stand, Gustavus got the ball back at the 4:16 mark of the third. Running back Leeland Lauti (Fr., Ewa Beach, Hawaii) carried much of the load during the Gusties' 11-play, 70-yard scoring drive. Of the 70 yards of field covered, Lauti ran for 60 yards of it and eventually capped the drive with an eight-yard touchdown at 14:14 of the fourth quarter. His score brought an end to Gustavus's scoring for the afternoon and extended its lead to 44-10.

Overall, running back Luke Martinez (Jr., Lenexa, Kan.) led the Gusties on the ground with 62 yards on 11 carries (5.6 ypc). Lauti finished with a net of 59 yards after nine rushes (6.6 ypc).

Crown brought the score to a final (44-17) with :34 seconds to go in the game when Matt Michaud plunged across the goal line from two yards out.

To go along with Gustavus's stellar passing display, its pass defense was just as impressive. Crown quarterback Brandon McCormick finished with just 72 yards through the air after going 11-for-25 with one interception and one touchdown.

Crown rushed for 167 yards for a total of 239 yards in the game. To go along with 270 vards through the air. Gustavus tallied 119 vards on the ground for a total of 389. The Gusties were 5-for-5 in red-zone scoring and picked up 24 first downs compared to Crown's 16.

Leading a balanced defense was linebacker Zack Martinez (Jr., Lenexa, Kan.) who recorded a team-best eight tackles (four solo). Tyler Jakes (So., North Mankato, Minn.) finished behind him with seven (six solo).

Quickie Statistics (Final) Crown College vs Gustavus Adolphus (Sep 06, 2014 at St. Peter, Minn.)

	CROWN	GAC
Score	17	44
FIRST DOWNS	17	25
RUSHES-YARDS (NET)	47-189	26-105
PASSING YDS (NET)	71	291
Passes Att-Comp-Int	25-11-1	30-25-0
TOTAL OFFENSE PLAYS-YARDS	72-260	56-396
Fumble Returns-Yards	1-13	0-0
Punt Returns-Yards	0-0	5-66
Kickoff Returns-Yards	5-82	2-51
Interception Returns-Yards	0-0	1-54
Punts (Number-Avg)	7-33.9	2-48.5
Fumbles-Lost	0-0	2-2
Penalties-Yards	3-15	7-117
Possession Time	38:26	21:34
Third-Down Conversions	7 of 18	5 of 8
Fourth-Down Conversions	1 of 2	0 of 0
Red-Zone Scores-Chances	3-4	5-5

	Red-Zone Scores-Chances	3-4 5-5	
Crown College		Gustavus Adolphus	
Rushing	No. Gain Loss Net TD Lg Avg	Rushing No. Gain Loss	Net TD Lg Avg
losh Edlund	18 81 9 72 0 31 4.0	Leeland Lauti 9 62 3	59 0 15 6.6
Jacob Pardee	10 40 0 40 0 10 4.0	Luke Martinez 10 41 2	39 0 12 3.9
Kena Xiona	5 31 2 29 0 13 5.8	DaiVon Poole 4 11 5	6 0 4 1.5
Matt Michaud	8 29 4 25 1 9 3.1	Mitch Hendricks 2 8 5	3 1 8 1.5
ridic riiciladd	0 29 4 23 1 9 3.1	Filteri Heridricks 2 0 5	5 1 0 1.5
Passing	C-A-I Yds TD Long Sack		s TD Long Sack
Brandon McCorm	11-25-1 71 1 18 1	Mitch Hendricks 23-28-0 28:	
		Sam Lundberg 2-2-0 10	0 0 6 1
Receiving	No. Yards TD Long	Receiving No. Yards T	D Long
Brody Egeberg	5 24 0 17	Matt Boyce 9 151	3 37
Josh Edlund	2 17 0 14	Gabriel Boyce 6 65	1 17
Trev Peace	1 18 0 18	George Buchner 4 30	0 13
Ethan Keller	1 5 0 5	Jake Douglas 2 15	0 15
Punting	No. Yds Avg Long In20 TB	Punting No. Yds Avo	Long In20 TB
Chad Anenson	7 237 33.9 41 0 0	Thomas Schleusener 2 97 48.5	
Punt Returns	No. Yards TD Long	Punt Returns No. Yards T	
			0 52
		George Buchner 1 1	0 1
Kick Returns	No. Yards TD Long	Kick Returns No. Yards T	
Elijah Bryant	4 61 0 20	Nick Frandsen 1 21	0 21
Keng Xiong	1 21 0 21	Gabriel Boyce 1 30	0 30
Tackles	UA-A Total Sacks TFL	Tackles UA-A Total	Sacks TFL
Talen Phoenix	7-1 8 0.0 0	Zack Martinez 4-4 8	0.0 1
loel Silva	4-1 5 0.0 0	Tyler Jakes 6-1 7	0.0 1
Thomas Andrews	4-1 5 0.0 0	Kyle Krzmarzick 5-1 6	0.0 1
Zach Jusczak	4-1 5 0.0 2	Mitch Snare 3-3 6	0.0 0
Qtr Time	Scoring Play		V-H
1st 08:04	GAC - Harrison Feldcamp 12 yd pass from Mitch Hend		0 - 6
04:44	GAC - Matt Boyce 28 yd pass from Mitch Hendricks (Ti	homas Schleusener kick), 4-16 1:51	0 - 13
2nd 13:34	CROWN - Ben Olson 3 yd pass from Brandon McCorm	ii (Chad Anenson kick), 9-44 3:46	7 - 13
11:09	GAC - Thomas Schleusener 26 yd field	goal, 9-51 1:36	7 - 16
09:12	GAC - Matt Boyce 37 yd pass from Mitch Hendricks (Ti	homas Schleusener kick), 1-37 0:05	7 - 23
01:05	GAC - Matt Boyce 18 yd pass from Mitch Hendricks (Ti		7 - 30
00:10	CROWN - Chad Anenson 37 vd field go		10 - 30
3rd 12:28	GAC - Gabriel Boyce 13 yd pass from Mitch Hendricks		10 - 37
4th 14:14	GAC - Mitch Hendricks 8 vd run (Thoma		10 - 44
00:34	CROWN - Matt Michaud 2 vd run (Chad		17 - 44
00.51	yaran (chaa	,, / 3 0.30	27 11





GUSTAVUS 42 **LAKE FOREST** 9

Lake Forest, III. (1,050) **Farwell Field** 53°, Partly Cloudy

Lake Forest, III. - The Gustavus Adolphus football team completed the non-conference portion of its regular season schedule with a 42-9 victory over Lake Forest College on Saturday afternoon at Farwell Field. With just a 14-9 cushion at halftime, Gustavus's offense found its rhythm and its defense went into lock-down mode over the course of the final 30 minutes. The Gusties scored 28 points and allowed just three first downs and a total of 58 yards in a second half dominated by the Black and Gold.

Gustavus heads into Minnesota Intercollegiate Athletic Conference play with an overall record of 2-0. The Foresters suffer their first loss at Farwell Field since 2011 and are now 1-1.

"It's a big win and I'm proud of the guys and their effort against an unfamiliar opponent," said Head Coach Peter Haugen. "We improved as the game went on and I'm pleased with the steps we made."

On the opening possession of the afternoon, Lake Forest put together a six-play, 68-yard drive that was capped off by a Anthoney Prestly touchdown run from six yards out. Following a failed extra point attempt, the Foresters found themselves on top 6-0 by the 12:21 mark.

"Lake Forest came out strong at the beginning and we started to get things going as the game progressed," Haugen said about the start of the game. "I'm extremely proud of our defense for holding its own as our offense slowly found rhythm. With the exception of their first drive, the defense did an outstanding job and was flying around the field. We got a tremendous effort by our defensive front and linebackers shutting down the run throughout the game."

Gustavus's offense struggled to get into a groove for much of the opening portion of the game. It wasn't until after being forced to punt three straight times and turning over the ball on downs on the next drive that Gustavus was able to generate some offense. With possession of the ball halfway through the second quarter, quarterback Mitch Hendricks (Jr., Laporte, Minn.) completed three straight passes that covered 60 yards and led to the squad's first touchdown of the day. The third of his consecutive completions was a 36-yard touchdown pass to Gabriel Boyce (Jr., Excelsior, Minn.). With Thomas Schleusener's (Sr., Rapid City, S.D.) extra point, the first of his six, Gustavus had its first lead of the afternoon up 7-6 with 8:59 left in the opening half.

The Gustie offense got the ball back quickly thanks to an interception by cornerback Michael Hintze (Sr., Brooklyn Park, Minn.) on the first play of the Lake Forest's next possession.

Following Hintze's pick, it once again took Hendricks just three pass completions to get the ball into the end zone. This time he covered 45 yards and capped the drive 11-yard touchdown strike to Hunter Johnson (Fr., Cannon Falls, Minn.) at the 7:59 mark of the quarter. The touchdown was Johnson's first of his career as he finished the game with two catches for 17 yards.

Lake Forest brought the second quarter's scoring to a close with a 42-yard field goal by Jon Gurchak that cut the lead to 14-9 with :06 seconds on the clock.

At halftime, Gustavus had totaled 172 yards of total offense compared to Lake Forest's 155 yards.

It didn't take long for the Gustie offense come alive in the second half. On their first possession of the third quarter, the Gusties marched 78 yards for a touchdown that gave them a 21-9 advantage and took only 2:44. Hendricks completed 7-of-8 passes on a drive that ended with a 25-yard touchdown reception by Matt Boyce (Jr., Excelsior, Minn.).

From that point on, Gustavus scored on its next two offensive possessions. Hendricks found Gabriel Boyce from 11-yards out to give the Gusties a 28-9 advantage at 6:26 of the third quarter, and Luke Martinez (Jr., Lenexa, Kan.) then put the finishes touches on a 12-play, 98-yard drive with a three-yard touchdown run at 12:47 of the fourth quarter.

Gabriel Boyce paced all receivers with nine catches for 105 yards to go along with his two touchdowns. Matt Boyce finished next in line with 74 yards on six catches with one touchdown grab.

Luke Martinez led the way on the ground with 56 yards on 11 carries for an average of 5.1 yards per rush. He

also made his presence felt in the passing game with six catches for 48 yards.

After Martinez's touchdown run. Gustavus's defense got into the scoring mix with a touchdown of its own halfway through the fourth quarter. Strong safety Xavier Fust (Sr., Columbia Heights, Minn.) picked off Prestly at the Gustavus 21-yard-line and returned it 78 yards to the Lake Forest one-yard-line. It was at the one that Fust was stripped of the ball by Mike Rantis. Fortunately for Gustavus, Michael Hinzte was on the scene and was able to recover the fumble in the end zone for a touchdown, which gave Gustavus a 42-9 lead with 9:23 remaining. Hintze's touchdown signified the end of the afternoon's scoring.

Mitch Hendricks completed a pass to ten different receivers throughout the day and finished 32-for-41 for a career-high 356 yards with four touchdowns. His 356-yard passing total ranks sixth in Gustavus history and is the second time in his career that he has eclipsed the 300-yard

"Mitch is playing so well and commanding this offense with such great confidence and authority," commented Haugen about his junior quarterback. "He has a supporting cast around him that is playing at the top of its game. From his receivers getting open to his young offensive line providing solid protection, it was complete team effort. He threw to ten different guys today – when you have that many targets you believe in, it makes your job a lot easier." Gabriel Boyce led Gustavus's receiving corps with a pair of touchdowns to go with 105 yards on

As a team, Gustavus finished with 108 yards rushing and 385 yards passing for a total 493 vards. The Gusties picked up 29 first downs compared to Lake Forest's 10, went 3-for-3 in the red zone with three touchdowns, and won the time of possession battle 31:23-to-28:37.

The Foresters were limited to a total of 213 yards (34 rush, 179 pass). It is the lowest rushing total allowed by a Gustavus defense since 2012 when the Gusties gave up 27 yards to Simpson in the season-opener. Defensive coordinator Corey Shea's until also allowed the fewest amount of total yards since 2011 when it gave up 141 yards to Carleton's offense.

Leading the defense was Zach Martinez (Jr., Lenexa, Kan.) who posted nine tackles (four solo) and one tackle for loss. Nick Frandsen (Sr., North Oaks, Minn.) finished next in line with seven tackles (6 solo), and Zach Burrington (Sr., Plymouth, Minn.) recorded six (four solo).

"It's still a learning process but this is another step in the right direction," Haugen concluded. "We are encouraged by the effort today and are looking forward to getting into conference play next weekend. Our league is one of the most challenging in the country, so we're going to have to stay true to the process and get back to work on Monday."

Quickie Statistics (Final) Gustavus Adolphus vs Lake Forest College (9/13/2014 at Lake Forest, Ill.)

	GAC	LFC
Score	42	9
FIRST DOWNS	29	10
RUSHES-YARDS (NET)	32-108	29-34
PASSING YDS (NET)	385	179
Passes Att-Comp-Int	45-36-0	29-15-2
TOTAL OFFENSE PLAYS-YARDS	77-493	58-213
Fumble Returns-Yards	0-0	0-0
Punt Returns-Yards	2-15	3-8
Kickoff Returns-Yards	3-38	6-149
Interception Returns-Yards	2-79	0-0
Punts (Number-Avg)	4-39.8	8-41.1
Fumbles-Lost	2-0	1-0
Penalties-Yards	6-53	5-38
Possession Time	31:23	28:37
Third-Down Conversions	7 of 12	7 of 16
Fourth-Down Conversions	0 of 1	0 of 0
Red-Zone Scores-Chances	3-3	1-1

Rushing	No. G	iain L	oss	Net	ıυ	Lg	Avg
Luke Martinez	11	56	0	56	1	14	5.1
Mitch Hendricks	5	40	12	28	0	25	5.6
Leeland Lauti	9	29	7	22	0	10	2.4
DaiVon Poole	3	5	0	5	0	2	1.7
Passing	C-A	A-I	Yd		Lo	ng	Sack
Mitch Hendricks	32-4	11-0	35	6 4		36	1
Sam Lundberg	4-4	1-0	2	9 0		11	1
Receiving	No.	Yard	s 1	TD I	Long		
Gabriel Boyce	9	10	5	2	36	5	
Matt Boyce	6	7	4	1	25		
Luke Martinez	6	4	8	0	15	5	
Harrison Feldcamp	5	4	7	0	16	5	
Punting	No.	Yds		g Lo	na .		тв
Punting							

Gustavus Adolphus

Sam Lundberg	4-4	1-0	29	0 1	1 1
Receiving	No.	Yards	TD	Long	
Gabriel Boyce	9	105	2	36	
Matt Boyce	6	74	1	25	
Luke Martinez	6	48	0	15	
Harrison Feldcamp	5	47	0	16	
Punting	No.	Yds		ona In	20 TD
					20 TB
Thomas Schleusener	4		39.8	46	1 0
	4				
Punt Returns George Buchner	4 No.	159 3 Yards -1	39.8	46 Long	
Thomas Schleusener Punt Returns	4	159 3 Yards	39.8 TD	46	
Punt Returns George Buchner	4 No.	159 3 Yards -1	39.8 TD	46 Long	

Punt Returns	No.	Yards	TD	Long	
George Buchner	1	-1	0	- 0	
Gabriel Boyce	1	16	0	16	
Kick Returns	No.	Yards	TD	Long	
Gabriel Boyce	3	38	0	23	
Tackles	UA-A	Total	Sa	cks	TFL
Zack Martinez	4-5	9		0.0	1
Nick Frandsen	6-1	7		0.0	0
Zach Burrington	4-2	6		0.0	0
Xavier Fust	3-2	5		0.0	1

Scoring Play

Sam Mulford	7	17	3	14	0	7	2.0
Nick Cole	5 2	10	0	10	0	5	2.0
Willie McIntyre	2	9	0	9	0	7	4.5
Charlie Quinn	4	8	0	8	0	4	2.0
Passing	C-/	A-I	Yds	TD	Lon	a S	ack
AnthoneyPrestly	15-2	29-2	179	0	4	0	2
Receiving	No	Yards	т		ng		
Max Sorby	5	59			26		
Alex Pasiewicz		19)	-8		
Mike Rantis	3 2	67)	40		
Luke Capone	2	16	0)	10		
Punting	No.	Yds	Avg	Lon	g I	120	тв
Jon Gurchak	8	329	41.1	5	8	2	1
Punt Returns		Yards	TD	Lo	ng		
Joey Kropp	3	8	0		8		
Kick Returns	No	Yards	TD		ng		
Joey Kropp	4	111	0		34		
Socy Riopp							

Kick Returns	No.	Yards	TD	Long	
Joey Kropp	4	111	0	34	
Chase Slagboom	2	38	0	25	
Tackles	UA-A	Total	Sa	cks	TFL
Joey Kropp	6-5	11		0.0	0
Mitch Coha	7-3	10		0.0	0
John Preston	3-7	10		0.0	1
Pat Clark	3-5	8		0.0	0

1st	12:21	LFC - AnthoneyPrestly 6 yd run (Jon Gurchak kick failed), 6-68 2:39	0 - 6
2nd	08:59	GAC - Gabriel Boyce 36 yd pass from Mitch Hendricks (Thomas Schleusener kick), 4-60 0:43	7 - 6
	07:59	GAC - Hunter Johnson 11 yd pass from Mitch Hendricks (Thomas Schleusener kick), 3-45 0:44	14 - 6
	00:06	LFC - Jon Gurchak 42 yd field goal, 13-44 4:32	14 - 9
3rd	12:14	GAC - Matt Boyce 25 yd pass from Mitch Hendricks (Thomas Schleusener kick), 9-78 2:38	21 - 9
	06:26	GAC - Gabriel Boyce 11 yd pass from Mitch Hendricks (Thomas Schleusener kick), 11-88 3:30	28 - 9
4th	12:47	GAC - Luke Martinez 3 yd run (Thomas Schleusener kick), 12-98 4:44	35 - 9
	09:23	GAC - Michael Hintze 0 yd fumble recovery (Thomas Schleusener kick)	42 - 9





CAME 3 - SEPT 20

CROWN 19 GUSTAVUS 48

St. Peter, Minn. (2,273) Hollingsworth Field 68°, Sunny

St. Peter, Minn. - The Gustavus Adolphus football team's early-season air raid led by junior quarterback Mitch Hendricks (Jr., Laporte, Minn.) continued terrorize opposing secondaries in a 48-19 victory over Hamline University on Saturday afternoon at Hollingsworth Field. Hendricks threw four touchdown passes for the second straight weekend and completed 31-of-43 passes on his way to setting a new school-record for passing yards in a game with 443. With a victory in their opening Minnesota Intercollegiate Athletic Conference game of the year, the Gusties improve to 3-0 for the first time since 2007. Hamline suffers its first loss and is now 2-1 overall and 0-1 in the MIAC.

Not since Dean Kraus '89 lit up Bethel for 403 yards in 1985 has a Gustavus quarterback broke the 400-yard passing mark in a game. With 281 yards and five touchdowns in week one, and 356 yards and four touchdowns last weekend, Hendricks solidified himself as one of the hottest quarterbacks in the country with today's record-breaking performance. He finished the day just two completions shy of Gustavus's single-game record, and now has reached the 1000-yards passing mark with a total of 1,080 on the year. Hendricks has yet to throw an interception and now has 13 total touchdown passes.

Gustavus's big first half began almost immediately. After the defense forced on three-and-out on Hamline's opening possession, the offense took over and scored the opening touchdown of the game on a drive that took just 3:37. On the possession, Hendricks connected with Gabriel Boyce (Jr., Excelsior, Minn.) on a 40-yard skinny post that gave Gustavus 1st-and-goal on Hamline one-yard-line. Two plays later, David Cliett (So., Maplewood, Minn.) plunged over the goal line for the first touchdown of his collegiate career. After the extra point by Thomas Schleusener (Sr., Rapid City, S.D.), Gustavus was on top 7-0 with 9:20 on the clock.

With fourth-and-inches deep in Gustavus territory later in the quarter, the defense once again came up with a big stand on a quarterback sneak to force the Pipers to turn the ball back over on downs. Six plays and 61 yards later, the Gusties were into the end zone for the second time. Matt Boyce (Jr., Excelsior, Minn.) got over the top of the Piper defensive backs on a play-action stutter-and-go for a 35-yard touchdown. Schleusener converted the extra point to give the Gusties a 14-0 lead :10 seconds remaining in the first quarter.

On Hamline's opening drive of the second quarter, safety Jake Forcier (Sr., Watkins, Minn.) picked off quarterback Tim Bona at the Piper 30-yard-line and returned in nine yards to the Hamline 21.

Following Forcier's interception, his first of the season, and a personal foul on Hamline, Gustavus was set up with 1st-and-10 on the 11-yard-line. On the first offensive play, running back Luke Martinez (Jr., Lenexa, Kan.) took a handoff on a draw, spun away from a tackle, and dove into the end zone for the score. Schleusener's converted extra point gave Gustavus a 21-0 lead with 14:35 left in the second quarter.

Hamline was able to stop the bleeding and cut the lead to 21-7 at the 9:51 mark of the second quarter when Austin Duncan scored on a 12-yard run. Duncan finished the game with 99 yards on 20 carries with another touchdown, which came with :25 left to go in the third quarter.

After Duncan's score, the Gusties responded two drives later with a 15-yard touchdown connection between Hendricks and Matt Boyce. Hendricks put a back shoulder throw in a place where only his intended target could get it, and Boyce did the rest – catching the pass outside his body and touching one foot down in-bounds for the touchdown. With Schleusener's extra point, Gustavus led 28-7 with 4:57 left to go in the half.

Hamline cut the lead to 28-13 with 1:06 left in the half on a Tim Bona touchdown pass to Hoyfal Adam from 18 yards out. Bona finished the game 20-for-36 for 222 yards with one touchdown and an interception. He was sacked twice – once by Travis Pepper (Sr., Overland Park, Kan.) and again by Barret Panning (Sr., Ham Lake, Minn.).

With the ball back in the possession of Gustavus and 1:00 remaining in the opening half, Hendricks went to work. He orchestrated a three-play, 69-yard drive that was capped off with a 15-yard touchdown pass

to running back DaiVon Poole (San Angelo, Texas). Pool caught a drop-off screen out of the backfield and had nothing but daylight in front of him as he ran in for the score. Schleusener missed the extra point, as Gustavus went into the locker room with a 34-13 halftime advantage

After trading possessions to start the third quarter, the Gustie offense got back into rhythm with a 15-play, 89-yard scoring drive. A 23-yard pass to Gabriel Boyce set up a three-yard touchdown run for running back Leeland Lauti (Fr., Ewa Beach, Hawaii) with 2:52 left in the frame. The touchdown was also Lauti's first of his college career. Schleusener tacked on the extra point to up give Gustavus its largest lead at 41-13.

Travis Pepper celebrates his first sack of the season.

Hendricks made the most of his last offensive series of the day early in the fourth quarter. On 2nd-and-6 from the Hamline 49-yard line, the junior from Laporte, Minnesota broke Gustavus's single-game passing mark on a 40-yard completion to Matt Boyce who once again got open on a seam route. In a fitting end to the drive, Hendricks completed a one-yard, play-action pass to Jake Douglas (Jr., Montevideo, Minn.) for the touchdown. Schleusener added the extra point to bring the score to a final at 48-19 with 12:55 left to play.

By the end of the day, the Gusties racked up 603 total yards of offense (451 passing, 152 rushing). It is the first time that a Gustavus offense has totaled more than 600 yards since a 650-yard performance against Concordia on Oct. 24, 1998.

Hendricks connected with seven different receivers throughout the course of the afternoon. His top targets included Matt and Gabriel Boyce who combined for 18 catches and 299 yards. Matt made two touchdown grabs and finished with 156 yards on a eight receptions, while Gabriel tallied 143 yards on 10 receptions. George Buchner (So., Excelsior, Minn.) was next in line with five catches for 66 yards.

Gustavus's ground game was headed up by Luke Martinez and DaiVon Poole. Martinez ran for 76 yards on nine carries with his one touchdown, while Pool collected 56 yards on 12 carries.

Defensively, Gustavus allowed 338 total yards (222 passing, 116 rushing). Matt Keller (Sr., Eagan, Minn.) led the way with nine tackles (5 solo), while Zack Martinez (Jr., Lenexa, Minn.) finished with eight (5 solo). The Gustie defense registered nine tackles for loss and broke up a total of seven passes.

Quickie Statistics (Final) Hamline University vs Gustavus Adolphus (Sep 20, 2014 at St. Peter, Minn.)

	HU	GAC
Score	19	48
FIRST DOWNS	21	33
RUSHES-YARDS (NET)	41-116	36-152
PASSING YDS (NET)	222	451
Passes Att-Comp-Int	36-20-1	45-32-0
TOTAL OFFENSE PLAYS-YARDS	77-338	81-603
Fumble Returns-Yards	0-0	0-0
Punt Returns-Yards	0-0	2-19
Kickoff Returns-Yards	6-202	4-88
Interception Returns-Yards	0-0	1-9
Punts (Number-Avg)	6-32.5	5-36.0
Fumbles-Lost	1-0	0-0
Penalties-Yards	5-49	10-136
Possession Time	30:01	29:59
Third-Down Conversions	4 of 18	7 of 14
Fourth-Down Conversions	3 of 6	1 of 1
Red-Zone Scores-Chances	3-4	6-6

	Red Zone Sedies chances 5.1															
Hamline Univer	sity								Gustavus Adolp	hus						
Rushing	No. 0	ain I	Loss	Net	TD	Lg	Avg		Rushing	No.	Gain Lo	oss I	Net	TD	Lg	Avg
Austin Duncan	20	99	0	99	2	18	4.9		Luke Martinez	9	78	2	76	1	21	8.4
Josiah Harris	2	13	0	13	0	8	6.5		DaiVon Poole	12	56	0	56	0	12	4.7
Brendan Nachtrieb	5	14	3	11	0	5	2.2		David Cliett	4	12	0	12	1	5	3.0
Ryan Ferkinhoff	4	10	0	10	0	4	2.5		Leeland Lauti	5	9	3	6	1	4	1.2
Passing	C-	4-I	Yd	e TD		na '	Sack		Passing	C-	A-I	Vde	TD	Lor		ack
Tim Bona		35-1	22			25	2		Mitch Hendricks		43-0	443			10	2
Nati El-Araby		1-0		o d		0	ñ		Sam Lundberg		2-0	8	0		8	ñ
reagn En Friday						•			Julii Lundberg	-					•	
Receiving	No.	Yan	ds 1	TD I	Long				Receiving	No.	Yard:	s TI	D L	ong		
Phillip Sherman	6		63	0	16				Gabriel Boyce	10	14	3	0	40		
Naji El-Araby	4		40	0	13				Matt Boyce	8	150		2	40		
Nick Kampa	3		39	0	25				George Buchner	5	6		0	18		
Hoyfal Adam	2		24	1	18	3			DaiVon Poole	3	31	3	1	18		
D		v	•						D		V-1-	•			20	
Punting	No.	Yds		<u>g Lo</u>		LNZU	TB	2	Punting	No.	180	36.0	Lor		<u>nzų</u>	TB
Kyle Johnson	6	195	32.	5	39	3	. 0	J	Thomas Schleusener	5	180	36.0	-	16	1	1
Punt Returns	No.	Yard	is 1	D I	ong				Punt Returns	No.	Yards	т	L	ong		
									Michael Hintze	1	16)	16		
									Gabriel Boyce	1	3	3 ()	3		
Kick Returns	No.	Yard	is 1	D I	ona				Kick Returns	No.	Yards	: т	L	ona		

Valj EI-Araby 3 75 0 31 Gabriel Boyce 3 69 0 32 Horpfal Adam 3 127 0 51 Matt Boyce 1 90 19 19 Tackles UA-A Total Sacks TFL Tackles UA-A Total Sacks TFL Anthony Hill 9-1 10 0.0 0 Matt Keller 5-4 9 0.0 0 Cach Schwalbach 7-3 10 0.0 0 Zack Martinez 5-3 8 0.0 1 Donny Nguyen 4-2 6 0.0 1 Jake Forcler 5-0 5 0.0 0 Qtr Time Scoring Play V-H V-H V-H V-H											
Hoyfai Adam 3 127 0 51 Matt Boyce 1 19 0 19	Kick Returns	No.	Yards	TD L	ong	Kick Returns	No.	Yards	TD	Long	
Tackles	Naji El-Araby	3	75	0	31	Gabriel Boyce	3	69	0	32	
Anthony Hill 9-1 10 0.0 0 Matt Keller 5-4 9 0.0 0 Cach Schwalbedh 7-3 10 0.0 0 Zack Martinez 5-3 8 0.0 1 Darrian Smith 6-4 10 0.0 0 Kyle Krzmarzick 5-1 6 0.0 2 Donny Nguyen 4-2 6 0.0 1 Jake Forcier 5-0 5 0.0 0 Qury Martinez 5-1 6 0.0 2 Vert Time Scoring Play	Hoyfal Adam	3	127	0	51	Matt Boyce	1	19	0	19	
Zach Schwalbach 7-3 10 0.0 0 Zack Martinez 5-3 8 0.0 1 Johnny Nguyen 4-2 6 0.0 1 Jake Forcier 5-0 5 0.0 0 Qtr Time Scoring Play V-H V-H	Tackles	UA-A	Total	Sack	s TFL	Tackles	UA-A	Total	Sacl	ks	TFL
Darrian Smith 6-4 10 0.0 0 Kyle Krzmarzick 5-1 6 0.0 2 Jonny Nguyen 4-2 6 0.0 1 Jake Forcier 5-0 5 0.0 0 Qtr Time Scoring Play V-H	Anthony Hill	9-1	10	0.1	0 0	Matt Keller	5-4	9	0	.0	0
Jonny Nguyen 4-2 6 0.0 1 Jake Forcier 5-0 5 0.0 0 Qtr Time Scoring Play V-H	Zach Schwalbach	7-3	10	0.0	0 0	Zack Martinez	5-3	8	0	.0	1
Qtr Time Scoring Play V-H	Darrian Smith	6-4	10	0.0	0 0	Kyle Krzmarzick	5-1	6	0	.0	2
	Jonny Nguyen	4-2	6	0.0	0 1	Jake Forcier	5-0	5	0	.0	0
1st 09:20 GAC - David Cliett 3 vd run (Thomas Schleusener kick), 10-80 3:27 0 - 1	Qtr Time										V-H
	1st 09:20	GAC - D	avid Cli	ett 3 yo	run (Thom	nas Schleusener kick), 10	-80 3:27	,			0 - 3

1st	09:20	GAC - David Cliett 3 yd run (Thomas Schleusener kick), 10-80 3:27	0 - 7
	00:10	GAC - Matt Boyce 35 yd pass from Mitch Hendricks (Thomas Schleusener kick), 6-61 1:59	0 - 14
2nd	14:35	GAC - Luke Martinez 11 yd run (Thomas Schleusener kick), 1-21 0:06	0 - 21
	09:51	HU - Austin Duncan 12 yd run (Forrest Coughlin kick), 8-70 2:18	7 - 21
	04:57	GAC - Matt Boyce 15 yd pass from Mitch Hendricks (Thomas Schleusener kick), 7-45 1:59	7 - 28
	01:06	HU - Hoyfal Adam 18 yd pass from Tim Bona (Forrest Coughlin kick failed), 4-69 0:40	13 - 28
	00:33	GAC - DaiVon Poole 15 yd pass from Mitch Hendricks (Thomas Schleusener kick failed), 3-69 0:27	13 - 34
3rd	02:54	GAC - Leeland Lauti 3 yd run (Thomas Schleusener kick), 15-89 6:03	13 - 41
	00:25	HU - Austin Duncan 9 yd run (Tim Bona pass failed), 6-53 2:21	19 - 41
4th	12:55	GAC - Jake Douglas 1 yd pass from Mitch Hendricks (Thomas Schleusener kick), 6-64 2:26	19 - 48





GAME 4 - SEPT. 27

GUSTAVUS 55 **AUGSBURG** 31

Minneapolis, Minn. (2,257) **Edor Nelson Field** 78°, Sunny and Warm

St. Peter, Minn. - Prior to kickoff between the Gustavus and Augsburg football teams on Saturday, Sept. 27, only two quarterbacks in the history of Gustavus football had eclipsed 400 yards passing in a single game. With 403 yards against Bethel in 1985, Dean Kraus was the sole member of the club for nearly 30 years. Although there still exists just two names on the exclusive list, one of those names now appears twice. By 3:51 p.m. this afternoon, junior Mitch Hendricks (Laporte, Minn.) accounted for 504 passing yards – shattering his own school-record, which he set last weekend with 443 yards against Hamline.

Before this season, only three quarterbacks had ever thrown for five touchdowns in a single game. Jordan Stolp '08 threw five in 2005 against Augsburg, and Jordan Becker '10 threw five in 2009 against Pacific Lutheran. In 1998 against Hamline, the other of those quarterbacks, Bob Southworth '99, threw for a school-record six touchdowns. In the 2014 season-opener against Crown, Mitch Hendricks joined the above predecessors with five touchdown strikes. By 3:51 p.m. today, Hendricks left them all behind with a school-record seven touchdown passes to four different receivers.

Through the opening three weeks of the season, the Hendricks-led Gustie air raid has been billed dynamic, surgical, and most often, efficient. It was just that in more against the Auggies this afternoon. By the final tick of the game clock at 3:51 p.m., Hendricks had completed 33 of his 39 passes for a completion percentage of 84.6. To add his name to the program's record book one more time, Hendricks tied the record for completions in a single game – matching Dean Kraus and Jordan Stolp's marks set in 1985 against Bethel and 2007 against St. Thomas, respectively. Matt Boyce caught three TDs and a total of 12 passes for a career-best 178 yards.

Thanks in large part to the single best game ever had by a Gustavus quarterback, the Gusties came away with 55-31 victory over Augsburg College in what was their first MIAC road test of the season. Gustavus improves to 4-0 overall and 2-0 in the MIAC with the win, while Augsburg drops to 2-2 overall and 1-1 in the MIAC with the loss. The Gusties begin their campaign with four straight wins for the first time since 1998.

For a second-straight week, both Matt Boyce (Jr., Excelsior, Minn.) and Gabriel Boyce (Jr., Excelsior, Minn.) finished the game with more than 100 yards receiving. Matt caught 12 passes for 178 yards and made three touchdown grabs, while Gabriel caught 11 passes for 154 yards with two touchdown receptions. Matt's 178 yards rank fifth in Gustavus history.

Hendricks spread the ball around to seven different receivers over the course of the afternoon. Outside the five touchdowns the Boyce twins accounted for, Harrison Feldcamp (Jr., Sibley, Iowa) caught one and Drew Frederickson (Fr., Forsyth, III.) caught the other, Frederickson's touchdown was the first of his collegiate career.

Featured in Gustavus's ground game was rookie DaiVon Poole (San Angelo, Texas) who became the first Gustie running back this season to rack up more than 100 yards rushing in a game. Poole finished with 101 yards on 21 carries (4.8 ypc) to go along with a three-yard touchdown plunge for the first score of the game.

Gustavus totaled 597 yards of total offense and scored over 50 points for the first time this season and the first time since putting up 52 against Hamline in 2013.

Despite Gustavus's offensive explosion, Augsburg's offense followed suit for much of the afternoon. Led by quarterback Ayrton Scott, the Auggies totaled 546 yards (200 rush, 346 pass). Through the air, Scott was 27-for-41 for 346 yards and three touchdowns. He also carried the ball 20 times or 94 yards with one rushing touchdown. Scott's favorite target was Joey Sonnenfeld who caught two touchdown passes and made eight catches for 140 yards. Gabriel Boyce made 11 catches for 154 to go along with two touchdown grabs.

In the end, turnovers and big plays by the Gustavus defense made the difference. The Gusties sacked Scott a total of four times and picked him off thrice. Zach Tvedten (Sr., Elmore, Minn.) had a pair of sacks, while Jake Forcier (Jr., Watkins, Minn.) came up with two interceptions, and Anthony Boyce (Sr., Excelsior, Minn.) recorded another. Anthony Boyce led the team with a game/season-high 11 tackles (5 solo). Zack Martinez (Jr., Lenexa, Kan.) finished next in line with nine (2 solo), and Xavier Fust (Sr., Columbia Heights, Minn.) recorded eight (2 solo).

When the scoring began halfway through the opening quarter, it came masses. Gustavus got on the scoreboard first when DaiVon Pool ran in from three yards out to put the Gusties on top 7-0 following Thomas Schleuesener's (Sr., Rapid City, S.D.) extra point.

Augsburg answered with a touchdown to tie the game at 7-7 on the next drive and the race was on. At the 1:47 mark of the first guarter, Mitch Hendricks found Matt Boyce on 20-yard strike for the first of their three touchdown connections. Schleuesener added the extra point to put Gustavus up 14-7.

Following a defensive stop, Gustavus got the ball back and guickly went to the air. Hendricks found Matt Boyce on a 25-passs and then connected with Drew Frederickson from 35 yards out for the score. Schleuesener missed the extra point and Gustavus was up 20-7 with 12:25 left in the second quarter.

After an over eight-minute Augsburg drive stalled at the Gustavus 31-yard-line, the Gusties took over with :40 seconds

remaining in the half. Disaster stuck on the opening play of the ensuing drive when Hendricks threw his first interception of the season. Despite the sudden momentum swing. Gustavus's defense held strong and allowed the Auggies just a field goal, which cut the lead to 20-10 at the half.

It took Hendricks and the Gustavus offense little time to get back on track in the third quarter. The Gusties marched 61 yards in just over two minutes, capping the drive with a 17-yard touchdown pass to Gabriel Boyce. Schleuesener's extra point pushed the score to 27-10.

The Gusties forced a punt on Augsburg's next possession and once again put together a touchdownscoring drive. This time, Hendricks finished what was an 82-yard drive with a six-yard pass to Harrison Feldcamp. With the extra point by Schleuesener, Gustavus led 34-10 with 4:45 left in the third. Anthony Boyce's interception set up Gustavus's victory-sealing score late in the fourth quarter.

Anthony Boyce's interception set up Gustavus's victory-sealing score late in the fourth quarter.

Facing their largest deficit of the game, the Auggies got their offense back on track with a 75-yard scoring drive that took just :53 seconds. Ayrton Scott broke free and went 42 yards for the touchdown, cutting the lead to 34-17 with 3:52 left in the third.

Gustavus responded to Augsburg's quick strike with one of its own. Following a 12-yard pass to Gabriel, and a 15-yard run by Poole, Hendricks went deep to Matt Boyce for a 49-yard touchdown – the team's longest pass play of the season. After the extra point, the Gusties were back up 14 points at 41-17 with 2:57 to go in the third.

Despite a 41-17 deficit after three quarters, Augsburg would not go away quietly. Ayrton Scott connected with Scott Bossard on an 11-yard touchdown pass, and then hit Joey Sonnenfeld from 74 yards out. The two scores came three minutes apart from one another, as Gustavus found itself clinging to a 41-31 lead with 111:14 remaining in the game.

Refusing to succumb to the same fate of recent Gustavus teams against Augsburg, the offense responded with 14 unanswered points and the defense came up with back-to-back interceptions. Anthony Boyce came up with the first pick with just under eight minutes remaining, and Forcier picked off his second pass of the day with four minutes to go.

Hendricks first orchestrated a seven-play. 76-yard drive that came to a quick conclusion when Gabriel Boyce caught a 49-yard touchdown pass – matching his brother's team/season-long. The junior quarterback then capitalized on the Bovce interception with a touchdown-scoring drive that but the nail in the coffin. With a two-vard pass to Matt Boyce with 4:24 on the clock, the game's scoring came to and end. Schleuesener tacked on an extra point to both scores to bring the score to a final at 55-31.

Peter Haugen earns his first win over Augsburg with today's victory and snaps the Auggies' five-year run along with it.


Quickie Statistics (Final) Gustavus Adolphus vs Augsburg College (09/27/14 at Minneapolis, Minn.)


	GAC	AUG
Score	55	31
FIRST DOWNS	26	29
RUSHES-YARDS (NET)	26-93	42-200
PASSING YDS (NET)	504	346
Passes Att-Comp-Int	39-33-1	42-27-3
TOTAL OFFENSE PLAYS-YARDS	65-597	84-546
Fumble Returns-Yards	0-0	0-0
Punt Returns-Yards	0-0	0-0
Kickoff Returns-Yards	5-54	4-84
Interception Returns-Yards	3-22	1-0
Punts (Number-Avg)	3-44.7	4-23.2
Fumbles-Lost	1-0	0-0
Penalties-Yards	7-51	6-42
Possession Time	26:49	33:11
Third-Down Conversions	4 of 9	9 of 16
Fourth-Down Conversions	1 of 1	1 of 2
Red-Zone Scores-Chances	5-6	3-3

Rushing	No.	Gain I	Loss	Net	TD	Lg	Avg
DaiVon Poole	21	110	9	101	1	36	4.8
David Cliett	1	3	0	3	0	3	3.0
TEAM	1	0	3	-3	0	0	-3.0
Mitch Hendricks	3	6	14	-8	0	5	-2.7
Passing	c-	A-I	Yd	s TD	Lo	ng	Sack
Mitch Hendricks	33-	39-1	50	4 7	'	49	1
Daniel de la constante de la c		V					

Gustavus Adolphus

Mitch Hendricks	3	6	14	-8	0 5	-2.7
Passing	C-/	A-I	Yds	TD	Long	Sack
Mitch Hendricks	33-3	39-1	504	7	49	1
Receiving	No.	Yard	s TE) L	ong	
Matt Boyce	12	178	в :	3	49	





Augsburg Colle	ye						
Rushing	No.	Gain	Loss	Net	TD	Lg	Av
J.Washington	18	101	2	99	0	12	5.
Ayrton Scott	20	117	23	94	1	42	
Dantavian Sears	3	8	0	8	0	4	2.
Hunter Friesen	1	0	1	-1	0	0	-1.0
Passing		A-I	Yd	s TD	Lo	ng	Sac
Ayrton Scott	27-	41-3	34	6 3		74	_
TEAM	0-	1-0		0 0		0	-



No.	Yards	TD	Long	
3				
			24	
1	22	0	22	
UA-A	Total	Sa	cks	TFL
7-4	11		0.0	1
		UA-A Total 7-4 11	UA-A Total Sa 7-4 11	UA-A Total Sacks 7-4 11 0.0

ack Ma	rtinez	2-7	9	0.0	1	Felix Coleman	6-3	9	0.0	0			
Qtr	Time	Scoring P	lay							V-H			
1st	06:43	GAC - Da	iVon Poo	ole 3 yd ru	in (Thoma	s Schleusener kick), 9	-62 3:24			7 - 0			
	03:29	AUG - Joey S	Sonnenfeld	12 yd pass fro	m Ayrton Sco	ott (Brandyn Oliver kick), 11-74	3:14			7 - 7			
	01:47	GAC - Matt B	GAC - Matt Boyce 20 yd pass from Mitch Hendricks (Thomas Schleusener kick), 5-71 1:42										
2nd	12:25	GAC - Drew I	Frederickse	n 35 yd pass	from Mitch He	endricks (Thomas Schleusener	kick failed), 2-6	0 0:20		20 - 7			
	00:08	AUG - Bra	andyn O	liver 33 yo	field goa	1, 5-37 0:27				20 - 10			
3rd	12:48	GAC - Gabrie	el Boyce 17	yd pass from	Mitch Hendric	cks (Thomas Schleusener kick	, 6-61 2:12			27 - 10			
	04:45	GAC - Harrisi	on Feldcarr	p 6 yd pass fr	om Mitch Her	ndricks (Thomas Schleusener I	ick), 9-82 3:46			34 - 10			
	03:52	AUG - Ayı	rton Sco	tt 42 yd ri	un (Brand	yn Oliver kick), 3-75 (1:53			34 - 17			
	02:57	GAC - Matt B	loyce 49 yd	pass from Mi	tch Hendricks	(Thomas Schleusener kick), 3	-76 0:55			41 - 17			
4th	14:19	AUG - Scott B	Bossard 11	yd pass from	Ayrton Scott (J.Washington pass from Ayrto	n Scott), 11-76	3:38		41 - 25			
	11:14	AUG - Joey S	Sonnenfeld	74 yd pass fro	m Ayrton Sco	ott (Ayrton Scott pass failed), 3	85 0:56			41 - 31			
	08:10	GAC - Gabrie	el Boyce 49	vd pass from	Mitch Hendrig	cks (Thomas Schleusener kick	. 7-76 3:04			48 - 31			
	04.24	GAC Matt D	CAC Matt Rouge 2 ud nace from Mitch Handricke (Thomas Schlausoner kick), 7-70-3.04										





CAME 5 - OCT. 4

CARLETON 0 GUSTAVUS 50

St. Peter, Minn. (3,196) Hollingsworth Field 48°, Sunny and Windy

St. Peter, Minn. – The Gustavus Adolphus football team thrilled the Homecoming crowd with 50-0 victory over Carleton College on Saturday afternoon at Hollingsworth Field. Gustavus improves to 5-0 overall and 3-0 in the MIAC, while Carleton drops to 1-4 overall and 0-3 in the MIAC. The Gusties are 5-0 for the first time since 1998.

The Mitch Hendricks (Sr., Bemidji, Minn.) led air raid continued, while the defense turned in its best performance of the season. Through the air, Hendricks threw four touchdown passes and finished 24-for-28 for 383 yards. He also added 69 yards on the ground, which included a 61-yard touchdown run. His top targets were the Boyce twins, who combined for 18 catches and 273 yards. Matt (Jr., Excelsior, Minn.) caught nine passes for 166 yards with two touchdowns, while Gabriel (Jr., Excelsior, Minn.) caught nine passes for 107 yards. As a whole, Gustavus totaled 607 yards (204 rush, 397 pass).

Gustavus's defense was as relentless as its offense. The Gusties held Carleton to just 58 net yards of total offense, which included 30 yards on the ground and 28 yards through the air. The Black and Gold registered a season-best six sacks, tallied 15 tackles for loss, and allowed the Knights just seven first downs all afternoon.

Even before a large number of the more than 3,100 fans had settled into their seats, Gustavus was taking to the air. On the first play from scrimmage, Mitch Hendricks went up top to Matt Boyce and connected on 42-yard fly that gave the Gusties 1st-and-10 on the Carleton 20-yard line. Two plays later Hendricks found Jordan Sorensen (So., St. Peter, Minn.) in the back of the end zone from 15 yards out with 13:31 on the clock. Thomas Schleusener (Rapid City, S.D.) added the extra point to put the Gusties on top 7-0.

Gustavus's defense forced its first of six total three-and-outs on Carleton's next possession, and Hendricks went back to work through the air. He completed five straight passes, took a break by handing the ball off to Leeland Lauti (Fr., Ewa Beach, Hawaii), and then capped the drive with a 30-yard strike to Matt Boyce on a skinny post for the touchdown. With Schleusener's extra point, Gustavus led 14-0 with 8:41 left in the first.

After establishing the passing game, Hendricks showed off his ability in the running game. On 1st-and-10 from the his own 39-yard-line, Hendricks found a hole on a quarterback draw and scampered 61 yards into the end zone for what was the team's longest offensive play from scrimmage this season. Schleusener tacked on the extra point to complete the first quarter's scoring and give the Black and Gold a 21-0 advantage.

On Gustavus's next offensive possession, Hendricks got his running backs involved in the passing game by finding DaiVon Poole (Fr., San Antonio, Texas) on a wheel route up the left sideline. Poole caught the pass and proceeded to outrun the defense 49 yards for the score. Schleusener's point after put the home team on top 28-0 with 13:37 left in the second quarter.

Although the offense was stopped on its next two possessions, Gustavus's defense got the ball back in the its hands with :38 seconds left in the half. All it took was :06 seconds for the Gusties to find the end zone, as Hendricks aired out a deep post to Boyce who tracked it down, secured the catch, and took it into the end zone for the touchdown. Schleusener's kick extended Gustavus's lead to 35-0, which it remained for the remaining minutes of the half.

By halftime, Hendricks was 17-or-20 for 275 yards with four passing touchdowns and one rushing. Gustavus allowed a net of just 46 yards despite Carleton controlling the clock for 18:17 of the half.

Although the Gusties drove nearly the entire length of the field in just under five minutes to start the second half, a Hendricks fumble inside the Carleton 10-yard-line gave the ball to the Knights with 10:15 on the clock.

Less than one minute after the fumble, the Gusties came up with a safety to push the lead to 37-0 with 9:17 left in the third. After his initial hole closed up, Carleton running back Chris Madden attempted to bounce the play outside where he was met by a triggering Nick Frandsen (Sr., North Oaks, Minn.) who came up and made the tackle in the end zone.

After Iker Ortiz Hidalgo (So., Cancun, Mexico) recovered a fumble that was stripped by Kyle Krzmarzick (Jr., Sleepy Eye, Minn.), Hendricks completed his final pass of the game to George Buchner (So., Excelsior, Minn.) for 29 yards to give Gustavus 1st-and-goal from the three-yard-line. Dailvon Poole plunged in from two yards for his second touchdown of the game. Poole finished the game with 46 yards on 17 carries and 46 yards on two catches. Schleusener missed the extra point and Gustavus led 43-0 with 3:45 to go in the third.

The game's final score came at the 2:34 mark of the fourth quarter when backup quarterback Sam Lundberg (Jr., Ellendale, Minn.) ran in from four yards out to cap a nine-play, 66-yard drive.

Leading Gustavus's stifling defensive effort in tackles was Jake Forcier (Sr., Watkins, Minn.) with seven (three solo). Barret Panning (Sr., Hamburg, Minn.) was unyielding at the line of scrimmage, finishing with two sacks and two tackles for loss.

Carleton quarterbacks Zach Creighton and Ethan Trujillo went a combined 4-for-8 for 14 yards through the air. Chriss Madden led the Knights on the ground with 30 yards on 15 carries.

Quickie Statistics (Final) Carleton College vs Gustavus Adolphus (Oct 04, 2014 at St. Peter, MN)

	CAR	GAC
Score	0	50
FIRST DOWNS	7	26
RUSHES-YARDS (NET)	39-30	39-204
PASSING YDS (NET)	28	397
Passes Att-Comp-Int	8-4-0	31-25-0
TOTAL OFFENSE PLAYS-YARDS	47-58	70-601
Fumble Returns-Yards	0-0	0-0
Punt Returns-Yards	0-0	4-6
Kickoff Returns-Yards	5-82	2-54
Interception Returns-Yards	0-0	0-0
Punts (Number-Avg)	9-36.9	2-38.0
Fumbles-Lost	2-1	4-2
Penalties-Yards	7-60	6-46
Possession Time	28:16	31:44
Third-Down Conversions	2 of 11	8 of 13
Fourth-Down Conversions	0 of 0	0 of 1
Red-Zone Scores-Chances	0-0	3-4

	Red-2	Zone Scores-0	Chances	0-0		3-4		
Carleton College	e			Gustavus Adolj	phus			
Rushing	No. Gain Lo	ss Net TD	La Ava	Rushing	No. G	ain Loss	Net T	D Lg Avg
Chris Madden	15 43	13 30 0	12 2.0	Mitch Hendricks	4	76 7	7 69	1 61 17.2
Tyler O'Keefe	7 19	2 17 0	9 2.4	DaiVon Poole	17	46 0		1 6 2.7
Zach Creighton		48 -5 0	21 -0.4	Leeland Lauti	8	32 0		0 6 4.0
Ethan Trujillo	3 1	13 -12 0	1 -4.0	Sam Lundberg	3	31 1	30	1 27 10.0
Passing	C-A-I	Yds TD Lo	ng Sack	Passing				Long Sack
Zach Creighton	2-6-0	14 0	7 4	Mitch Hendricks	24-2		83 4	49 0
Ethan Trujillo	2-2-0	14 0	14 2	Sam Lundberg	1-3	3-0	14 0	14 0
Receiving	No. Yards	TD Lone		Receiving	No.	Yards	TD Lo	ng
Zach Creighton	2 14	0 14	Ī	Matt Boyce	9	166	2	47
Dane Birkeland	1 9	0 7	7	Gabriel Boyce	9	107	0	27
Matt Mensinger	1 5	0 5	5	DaiVon Poole	2	46	1	49
				George Buchner	2	46	0	29
Punting		Avg Long	In20 TB	Punting	No.			In20 TB
Eric Williams	9 332	36.9 52	1 0	Thomas Schleusener	2	76 38	3.0 40	0 0 1
Punt Returns	No. Yards	TD Long	L	Punt Returns				ng
				Gabriel Boyce	2	13		15
				George Buchner	1	-5	0	0
Kick Returns	No. Yards			Kick Returns	No.	Yards	TD Lo	ng
Chris Madden	2 41	0 26		Zach Burrington	2	54	0	34
Zach Creighton	2 37	0 20)					
Tackles	UA-A Tota	l Sacks	TFL	Tackles		Total	Sacks	TFL
Dylan Saline	8-3 1		1	Jake Forcier	3-4	7	0.0	0
Alexander Polk		7 0.0	0	Kyle Krzmarzick	5-0	5	0.0	0
Zach Heinrich		7 0.0	0	Tyler Jakes	4-1	5	1.0	1
Pat Dale	6-0	6 0.0	1	Anders Raarup	3-1	4	0.0	1

Qtr	Time	Scoring Play	V-H
1st	13:31	GAC - Jordan Sorensen 15 yd pass from Mitch Hendricks (Thomas Schleusener kick), 4-62 1:29	0 - 7
	08:41	GAC - Matt Boyce 30 yd pass from Mitch Hendricks (Thomas Schleusener kick), 6-53 2:26	0 - 14
	05:07	GAC - Mitch Hendricks 61 yd run (Thomas Schleusener kick), 3-92 0:29	0 - 21
2nd	13:37	GAC - DailVon Poole 49 yd pass from Mitch Hendricks (Thomas Schleusener kick), 6-74 2:23	0 - 28
	00:32	GAC - Matt Boyce 47 yd pass from Mitch Hendricks (Thomas Schleusener kick), 2-47 0:06	0 - 35
3rd	09:17	GAC - Nick Frandsen safety	0 - 37
	03:45	GAC - DaiVon Poole 2 yd run (Thomas Schleusener kick failed), 3-32 0:42	0 - 43
4th	02:34	GAC - Sam Lundberg 4 yd run (Thomas Schleusener kick), 9-66 4:57	0 - 50





GAME 6 - OCT. 111

GUSTAVUS 37 ST. OLAF 29

Northfield, Minn. (312) Manitou Field 54°, Clear and Calm

Northfield, Minn. – The Gustavus Adolphus football team was able to hold off St. Olaf College in a 37-29 victory on Saturday afternoon at Manitou Field. Gustavus improves to 6-0 overall and 4-0 in the MIAC, while St. Olaf drops to 0-6 overall and 0-4 in the MIAC. The Gusties are now 6-0 for the first time since 1987.

Clinging to a 37-29 lead with less than five minutes remaining in the game, Gustavus was able to shut down St. Olaf's potentially game-tying drive and seal the victory with an interception by Xavier Fust (Sr., Columbia Heights, Minn.) with less than one minute on the clock.

Although Gustavus led 37-22 by the 8:41 in the fourth quarter, the Oles refused to go down quietly. Penz completed an 11-yard touchdown pass to Joel Reinhardt at the 4:08 mark to bring the game within one score down 37-29. St. Olaf recovered an onside kick and then drove the ball to the Gustavus 17-yard-line before being stopped thanks to Fust's interception.

After St. Olaf took a 7-0 lead in the first quarter, Gustavus responded with a touchdown on its following offensive possession. Running back Leeland Lauti (Fr., Ewa Beach, Hawaii) ran in the first of his two touchdowns from two yards out to tie the game at 7-7 at the 1:41 mark.

Lauti added his second touchdown on a one-yard plunge at the 7:16 mark of the second quarter to give Gustavus its first lead up 14-7. The rookie tailback totaled a season-best 123 yards on 21 carries in the game.

The back-and-forth continued throughout the second quarter. St. Olaf tied the game at 14-14 with a JJ Strnad touchdown run with 4:26 left in the half, and Gustavus answered with a seven-yard touchdown pass from Mitch Hendricks (Jr., Bemidji, Minn.) to Gabriel Boyce (Jr., Excelsior, Minn.) with 1:26 on the clock. Gustavus's extra point try was blocked and taken into the end zone, bringing the score to 20-14.

The Gusties forced a three-and-out and went to the air with under 1:30 to go in the half. Hendricks connected with Gabriel Boyce on a 25-yard strike to bring the score to 27-16 after Thomas Schleusener's (Sr., Rapid City, S.D.) extra point.

After forcing a punt on the first drive of the third quarter, Gustavus took over and put together an 11-play, 88-yard touchdown scoring drive. Once again, Hendricks went to Gabriel Boyce who brought in an 11-yard grab to give the Gusties their largest lead of the afternoon up 34-16 after Schleusener's kick.

St. Olaf cut the lead to 34-22 at the 2:23 mark of the third quarter, and Gustavus added a 21-yard field goal by Schleusener at the 8:41 mark to bring the score to 37-22.

Gabriel Boyce Gustavus's receiving corps with 125 yards on nine catches to go along with three touchdowns. George Buchner (So., Excelsior, Minn.) finished next in line with 75 yards on eight catches.

Mitch Hendricks was 26-for-37 for 282 yards with three touchdowns and one interception. He connected with seven different receivers and added 37 yards rushing on eight carries.

Gustavus tallied 171 yards rushing and 282 yards passing for a total of 453 yards. St. Olaf totaled 440 yards on 144 yards rushing and 296 yards passing.

Quickie Statistics (Final) Gustavus Adolphus vs St. Olaf College (Oct 11, 2014 at Northfield, Minn.)

	GAC	STO
Score	37	29
FIRST DOWNS	26	22
RUSHES-YARDS (NET)	41-171	41-144
PASSING YDS (NET)	282	296
Passes Att-Comp-Int	37-26-1	41-20-2
TOTAL OFFENSE PLAYS-YARDS	78-453	82-440
Fumble Returns-Yards	0-0	0-0
Punt Returns-Yards	3-13	1-0
Kickoff Returns-Yards	4-99	7-156
Interception Returns-Yards	2-36	1-4
Punts (Number-Avg)	2-33.0	6-30.2
Fumbles-Lost	1-0	1-0
Penalties-Yards	6-56	6-54
Possession Time	28:46	31:14
Third-Down Conversions	6 of 15	11 of 20
Fourth-Down Conversions	3 of 4	1 of 3
Red-Zone Scores-Chances	5-5	3-4

			Fourth-	-Down	Conve	ersion	s	3 of 4	1	of 3				
			Red-Zo	ne Sc	ores-C	hance	es.	5-5		3-4				
Gustavu	ıs Adolı	hus						St. Olaf College	•					
Rushina		No. G	ain Los	s Ne	t TD	La /	Ava	Rushing	No. G	ain Loss	Net	: TD	La A	va
Leeland La	auti			4 123	3 2		5.9	J.J. Strnad	35	150 5	145			1.1
Mitch Hen	dricks	8	43	6 37	7 0	24	4.6	Mat. Livingston	1	2 () 2	0	2 2	0.5
David Clie	ett	5	10	1 9	9 0	5	1.8	Nate Penz	5	26 29	-3	3 0	26 -0	0.6
DaiVon Po	oole	4	4	0 4	4 0	3	1.0							
Passing		C-A	1-I	/ds T	D Lo	na S	ack	Passing	C-/	1-T Y	ds T	D Lor	ng Sa	ck
Mitch Hen	idricks	26-3	37-1	282		32	1	Nate Penz	20-4				54	3
Receiving			Yards	TD	Long			Receiving		Yards	TD	Long		
Gabriel Bo	oyce	9	125	3	31			Alex Nelson	8	128	0	40		
George Bu		8	75	0	32			Joel Reinhardt	6	105	2	54		
Matt Boyc		3	12	0	5			J.J. Strnad	3	32	0	13		
Drew Fred	dericksen	2	35	0	29			Connor Yahn	1	15	0	15		
Punting		No.			ong 1	[n20	ТВ	Punting	No.			ong I	n20	тв
Thomas Schle		1		3.0	33	1	0	Ezra Coughlin	6	181 3	0.2	45	2	0
Mitch Hen	idricks	1	33 3	3.0	33	1	0							
Punt Ret			Yards		Long			Punt Returns	No.	Yards		Long		
Jordan Sc		2	13	0	19			Troy Peterson	1	0	0	0		
Michael H	lintze	1	0	0	0									
Kick Ret			Yards		Long			Kick Returns		Yards	TD	Long		
Zach Burr		3	87	0	57			Troy Peterson	4	89	0	28		
Jake Doug	glas	1	12	0	12			Alex Nelson	3	67	0	25		
Tackles			Total	Sac		TFL		Tackles		Total	Sac		TFL	
Zack Marl		5-6	11		0.0	2		John Bennett	5-2	7		0.0	0	
Xavier Fu:		6-3	9		0.0	0		Coleman Foley	4-3	7		0.0	0	
Tyler Jake	es	5-3	8	1	1.0	1		Riley Hedstrom	5-1	6	C	0.0	0	
	Time	Scoring											V-H	_
	04:37							late Penz (Ezra Couq			3:29		0 - 7	
	01:41							Schleusener kick), 7-					7 - 7	
	07:16							Schleusener kick), 16	5-89 5:	13			14 - 7	
	04:26							lin kick), 8-68 2:39					14 - 14	
	01:56						ndricks (Thomas Schleusener kick blo	ockd), 8-7	2:19			20 - 14	
	01:56	STO - Tyler Vajdic PAT return 20								20 - 16	5			