

### **2014 GUSTAVUS SCHEDULE**

DATE	OPPONENT	TIME/RESULT						
SEPT	SEPTEMBER							
6	CROWN COLLEGE	W 44-7						
13	Lake Forest College	W 42-9						
20	HAMLINE UNIVERSITY	W 48-19						
27	Augsburg College	W 55-31						
OCTO	DBER							
4	CARLETON COLLEGE#	W 50-0						
11	St. Olaf College	1:00 p.m.						
18	SAINT JOHN'S UNIVERSITY%	1:00 p.m.						
NOV	EMBER							
1	BETHEL UNIVERSITY*	1:00 p.m.						
8	Concordia College	1:00 p.m.						
15	University of St. Thomas	1:10 p.m.						

#### HOME GAMES in BOLD FACE CAPS

# Homecoming % Senior Day \* Hall of Fame Day

Athletic Trainer:

**Equipment Manager:** 

## **GUSTAVUS FOOTBALL FACTS**

2013 Record:	6-4
2013 MIAC Record/Finish:	4-4/Fifth
All-Time Record:	478-339-21
All-Time MIAC Record:	377-244-13
MIAC Championships :	22
Lettermen Returning/Lost:	28/23
Starters Returning/Lost:	11/11
All-MIAC Honorees Returning/Lost:	1/5

### **GUSTAVUS QUICK FACTS**

Location: St. Peter, Minnesota Address: 800 West College Ave. St. Peter. MN 56082 Founded: 1862 **Enrollment**: 2,572 Nickname: **Golden Gusties** Black and Gold **School Colors: Home Field:** Hollingsworth Field **NCAA Affiliation:** NCAA Division III **Conference:** Minnesota Intercollegiate Athletic **NCAA Affiliation:** NCAA Division III **President:** Rebecca M. Bergman Athletic Director: Tom Brown **Assistant Athletic Director:** Jared Phillips

# **GAME 6**



# St. Olaf Oles

0-5 Overall (0-3 MIAC)

# **Gustavus Adolphus** Golden Gusties

5-0 Overall (3-0 MIAC)

# **GAME DAY INFORMATION**

DATE: Saturday, October 11

TIME: 1:00 p.m.

**SITE:** Northfield, Minnesota **STADIUM:** Manitou Field

**PLAYING SURFACE: Natural Grass** 

**RADIO:** KNUJ AM 860 - New Ulm, Minnesota **WEB AUDIO:** http://www.knuj.net/listen-live-knuj/ **WEB VIDEO:** https://portal.stretchinternet.com/stolaf/ **LIVE STATS:** https://portal.stretchinternet.com/stolaf/

## **OPENING KICK**

The Gustavus Adolphus football team will travel to Northfield, Minnesota for a Minnesota Intercollegiate Athletic Conference test against the Oles of St. Olaf College on Saturday, Oct. 11 at 1:00 p.m. on Manitou Field. The Gusties head into the weekend with an unblemished record of 5-0 overall and 3-0 in the MIAC after defeating Carleton 50-0 on Homecoming last Saturday in St. Peter. The Oles are seeking their first win at 0-5 overall and 0-3 in the MIAC following a 69-7 loss to St. Thomas last weekend in Northfield.

# **GUSTAVUS ATHLETICS ONLINE**







YOUTUBE
youtube.com/gustavusathletics



Trov Banse

Jed Friedrich

**FACEBOOK** facebook.com/GustieAthletics



FLICKR flickr.com/photos/gogusties



For up-to-date information on all Gustavus athletic teams, visit our website:

https://gustavus.edu/athletics

#### **Football Media Contact**

Sports Information Director: Ethan Armstrong Email: earmstr2@gustavus.edu Cell: 320-815-2351 Office: 507-933-7647



### STATISTICAL COMPARISON

#### **Team Statistics**

GAC Offense		STO Offense
47.8	Scoring Average	8.0
2690	Total Yardage	1034
662	Rushing Yardage	282
2028	Passing Yardage	752
349	Total Plays	280
159	Rushing Plays	115
190	Passing Plays	165
7.7	Average Per Play	3.7
4.2	Average Per Rush	2.5
10.7	Average Per Pass	4.6
13.4	Average Per Catch	7.5
GAC Defense		STO Defense

GAC Defense		STO Defense
15.2	Scoring Average	39.6
1415	Total Yardage	2368
569	Rushing Yardage	1220
846	Passing Yardage	1148
338	Total Plays	353
198	Rushing Plays	228
140	Passing Plays	125
4.2	Average Per Play	6.7
2.9	Average Per Rush	5.4
6.0	Average Per Pass	9.2
11.0	Average Per Catch	13.0

### **THE SERIES**

#### Gustavus vs. St. Olaf

All-Time Record Last Meeting Current Streak	35-25 W 45-19 W - 1	
<b>Head Coach Peter Haugen</b> Overall Record at Gustavus vs. St. Olaf	24-31 1-4	
<b>Head Coach Craig Stern</b> Overall Record at St. Olaf vs. Gustavus	0-15 0-1	
Last 10 Meetings:	1-9	

<u>Date</u>	<u>Location</u>	Result
Sept. 28, 2013	St. Peter, Minn.	W 45-19
Sept. 22, 2012	Northfield, Minn.	L 14-17
Sept. 24, 2011	Northfield, Minn.	L 26-44
Sept. 25, 2010	St. Peter, Minn.	L 14-19
Nov. 7, 2009	St. Peter, Minn.	L 7-20
Nov. 8, 2008	Northfield, Minn.	L 20-27 (20T)
Sept. 29, 2007	Northfield, Minn.	L 19-59
Sept. 30, 2006	St. Peter, Minn.	L 13-41
Oct. 15, 2005	Northfield, Minn.	L 17-34
Oct. 16 2004	St. Peter, Minn.	L 18-23


# **GAME NOTES**

**GUSTIES TAKE TO GRIDIRON FOR 98TH SEASON...**The Gustavus football team began its 98th season at Lloyd Hollingsworth Field on Saturday, Sept. 6. Over the previous 97 years, the Gusties have compiled a record of 478-339-21, including a record of 221-123-8 in St. Peter. With 22 Minnesota Intercollegiate Athletic Conference (MIAC) championships, Gustavus has claimed the second-most league titles in the 94-year history of the conference. Only Saint John's (31) has claimed more MIAC championships.

#### FOLLOW THE GUSTIES ON KNUJ...KNUJ

AM 860 out of New Ulm, Minnesota, will once again broadcast all ten Gustavus regular season football games. The voice of the Golden Gusties Tom Wheeler will handle the play-by-play duties for the ninth consecutive season. Wheeler will once again be joined by 1984 Gustavus graduate and former Gustie football player Ken Ericson on the live call of this year's games. Fans can listen to the KNUJ broadcasts on the Internet through the Gustavus Athletics website. New this season. Gustavus will provide a high definition video stream of all home games for viewing on your computer, tablet, or smart phone through GameCentral by Stretch Internet. GameCentral is available at: http://portal. stretchinternet.com/gac.

Calling All Captains... Of over 5,000 student-athletes who have played football for Gustavus in the 98-year history of the program, only 191 have earned the privilege to serve as team captain. Peter Haugen's captains this season include seniors Jake Forcier, Michael Hintze, and Zach Vine.



Head Coach Peter Haugen shown with this season's three captains.

SENIOR LEADERSHIP... In what has become a trend of Head Coach Peter Haugen's tenure, the 2014 Gustavus football roster once again features a great deal of senior leadership. With 21 seniors on this year's squad, the Gustavus roster features the fifth-most seniors on any Gustie football team since the turn of the century. The 2003 (28), 2002 (26), 2011 (23), and 2013 (22) teams are the only four squads during that span to have more or as many seniors wearing Black and Gold. This year's senior class features five defensive backs, six defensive lineman, three kickers, two wide receivers. two linebackers, one offensive lineman, and one tight end.

#### **GUSTIE FOOTBALL AROUND THE**

**GLOBE...** The 2014 Gustavus football team features a total of 111 players from ten different states and, for the third straight year, a second country outside the United States. Of those 111 players, 91 claim Minnesota as their native state. Four players call Illinois home, three hail from Kansas, and one player each from California, Colorado, Florida, Hawaii, lowa, South Dakota, Wisconsin, and Texas represents the Stars and Stripes. Mexico once again makes its presence felt on this year's roster as it is the homeland of five Gusties, all of whom hail from Cancun.

#### FROM LAST WEEK...



TEAM OFFENSIVE Player of the Week #81 Matt Boyce Jr., Excelsior, Minnesota Wide Receiver



TEAM DEFENSIVE Player of the Week #21 Andrew Lonneman Sr., Adrian, Minnesota Defensive End



TEAM SPECIAL TEAMS
Player of the Week
#30 Mason Kaliszewski
So., Dayton, Minnesota
Totino-Grace

For more information about last week's game, please see the full recap and statistics on page 23.



MEET THE HEAD COACHES... Head Coach Peter Haugen is at the beginning of his sixth season at the helm of the Gustavus football program. Haugen has a combined record of 24–31 in his first five-plus seasons. A graduate of Bethel University, Haugen was the head coach at Washburn High School in Minneapolis prior to coming to Gustavus.

Coach Craig Stern was named head coach at St. Olaf on February 8, 2013. The 2014 season will be Stern's 11th at St. Olaf. He joined the staff as the recruiting coordinator and defensive backs coach and was promoted to assistant head coach in 2010. Much of the Oles' recruiting success over the past eight-plus years is due to Stern's efforts - which have boasted the largest rosters in school history. Stern will coordinate the defense as head coach. A graduate of St. Cloud State University, Stern came to St. Olaf after a five-year stint at Concordia-St. Paul.

THE SERIES... Saturday's game will be the 61st meeting between Gustavus and St. Olaf in football. The Gusties hold the upper hand in the all-time series with a record of 35-25. After a ten year dry spell that saw the Gusties lose ten straight games to St. Olaf, Gustavus was finally able to snap the streak in last season's matchup on Sept. 28 at Hollingsworth Field. On what was Homecoming on campus, the Gusties rattled off 38 unanswered points to capture a 45-19 victory. Gustavus racked up over 400 yards of total offense and came up with four interceptions of St. Olaf quarterback Nate Penz on their way to the 26-point win. Jeffrey Dubose '14 totaled 99 yards rushing on 23 carries (4.3 ypc) and ran in three touchdowns, while Mitch Hendricks was 29-for-38 for 301 yards with two touchdowns through the air.

HENDRICKS EARNS MIAC WEEKLY HONOR FOR FOURTH TIME THIS SEASON... For the fourth time in the past five weeks. Gustavus Adolphus quarterback Mitch Hendricks (Jr., Bemidji, Minn.) has been named the MIAC Offensive Player-of-the-Week. On Saturday against Carleton, Hendricks treated the Homecoming crowd of more than 3,100 spectators to a 50-0 win and another superb passing display. With a 42-yard pass to Matt Boyce (Jr., Excelsior, Minn.) on the first offensive play from scrimmage, and then a 15-yard touchdown pass to Jordan Sorensen (So., St. Peter, Minn.) - Sorensen's first career touchdown - three plays later, the Bemidji product set the tone for what was another efficient and surgical aerial attack.

Throughout the course of the afternoon, Hendricks connected with six different receivers, completed 24 of his 28 passes (85.7%) for a total of 383 yards, and threw four touchdown passes.

To go along with his prowess in the passing game, Hendricks also showed off his ability as a runner with a team-high 69 yards on four carries. Of those 69 yards, 61 of which came on a designed draw that saw the junior break through Carleton's second level and outrun its

secondary into the end zone for what was the team's longest play from scrimmage this season.

So far this season, Hendricks has thrown four or more touchdown passes in all five games and has eclipsed 350 yards passing four straight weeks. He leads NCAA Division III in passing touchdowns (24), passing yards (1,967), completion percentage (79.9%), and points responsible for (156), ranks second in passing yards per game (393.4) and passing efficiency (215.3), and third in total offense (412.2).

Thanks to Hendricks' arm, Gustavus boasts the second-ranked passing offense in the nation, averaging 405.6 yards per game. The Gusties rank ninth in both total offense with a 538 yards per game average and scoring offense with a 47.8 points per game average.

#### **BOYCES SHINE ON NATIONAL STAGE...**

Coinciding with video game numbers put up by quarterback Mitch Hendricks are the statistics of his top two targets, juniors Matt and Gabriel Boyce. Over the past three games, Matt and Gabriel have both totaled over 100 yards receiving – a feat not accomplished since Chad Arlt '09 and John Retka '09 tallied 142 and 109 yards, respectively, against St. Thomas on Sept. 15, 2007. On Saturday against Carleton, Matt caught nine passes for 166 yards with two touchdowns, while Gabriel caught nine passes for 107 yards.

Of the 179 passes that Mitch Hendricks has thrown this year, 89 have been caught by the Boyce twins. Gabriel has 45 grabs for 574 yards (114.8 ypg) with five touchdowns, and Matt has 44 grabs for 725 yards (145 ypg) with 11 touchdowns for a combined yardage of 1,299 and 16 touchdowns. Matt currently ranks first in NCAA Division III in both receiving yards and receiving touchdowns. No receiving pair in all divisions of NCAA Football (FBS, FCS, II, III) have more combined yards than the Boyce brothers. Tyler Slavin and Kirt Terry-Springs of Division II N.M. Highlands have 1,284 yards, while Vince Mayle and River Cracraft of Division I Washington State have 1,279 yards.

**DEFENSE HAS A DAY...** The Gustavus defense turned in its best performance of the season in Saturday's 50-0 shutout of Carleton. In what was the team's first shutout since a 37-0 win over Hamline on Sept. 29, 2012, Gustavus allowed just seven first downs, 30 yards rushing, and 28 yards passing for a total net of 58 yards. It has been nearly 20 yards since Gustavus last held an opponent to under 100 total yards of offense. The occurrence happened on Sept. 20, 1997 when the Gusties allowed Macalester 94 yards (-1 pass, 95 rush) in a 34-3 victory.

To go along with the 15 tackles for loss, the Gusties also posted six sacks - the most since Sept. 8, 2012 when Gustavus tallied six in a 35-26 win over Simpson.

**SCORING SPREE, CONTINUED...** Through the first five games of the season, the 2014 Gustavus football team boasts the second-best scoring

### **GUSTAVUS RECORD WHEN...**

At home	3-0
On the road	2-0
On grass	0-0
On field turf	5-0
Start with the ball	2-0
Start on defense	3-0
Start on defense	3-0
Leading after 1st quarter	4-0
Trailing after 1st quarter	1-0
Tied after 1st quarter	0-0
Leading at Halftime	5-0
Trailing at halftime	0-0
Tied at halftime	0-0
Leading after 3rd quarter	5-0
Trailing after 3rd quarter	0-0
Tied after 3rd quarter	0-0
GAC scores first	4-0
Opponent scores first	1-0
Largest halftime lead	35
Largest halftime deficit	N/A
GAC scores 20 or more points	5-0
Opponent held to 20 points or under	4-0
Games decided by 1-3 points	0-0
Games decided by 4-10 points	0-0
Games decided by 11-20 points	0-0
Games decided by 21 or more points	5-0
GAC passes for 200 yards or less	0-0
GAC passes for 201-300 yards	1-0
GAC passes for 301-400 yards	2-0
GAC passes for 400 or more yards	2-0
Opponent passes for 200 yards or less	2-0 3-0
Opponent passes for 201-300 yards	3-0 1-0
Opponent passes for 301 yards or more	1-0
Obbonient basses for 201 Agras of more	1-0
GAC runs for 100 yards or less	1-0
GAC runs for 101-150 yards	2-0
GAC runs for 151–200 yards	1-0
GAC runs for 201 yards or more	1-0
Opponent runs for 100 yards or less	2-0
Opponent runs for 101–150 yards	1-0
Opponent runs for 151–200 yards	1-0
Opponent runs for 201 yards or more	1-0
GAC totals 400 yards or less	1-0
GAC totals 401 yards or more	4-0
GAC commits more turnovers	2-0
Opponent commits more turnovers	3-0
Turnovers equal	0-0
GAC has more penalties	4-0
Opponent has more penalties	1-0
Penalties equal	0-0
GAC leads in time of possession	2-0
Opponent leads in time of possession	3-0
GAC has more first downs	4-0
Opponent has more first downs	1-0



### **2014 MIAC STANDINGS**

SCHOOL	MIAC	OVERALL
Bethel	3-0	3-1
Gustavus	3-0	5-0
Concordia	2-1	4-1
Saint John's	2-1	4-1
Augsburg	1-1	2-2
St. Thomas	1-1	3-1
Hamline	0-2	2-2
Carleton	0-3	1-4
St. Olaf	0-3	0-5

#### AROUND THE LEAGUE (games for 10/11)

Bethel at Hamline	1:00 p.m.
Gustavus Adolphus at St. Olaf	1:00 p.m.
Carleton at Concordia	1:00 p.m.
Augsburg at St. Thomas	1:00 p.m.

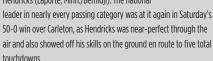
# MIAC WEEKLY **AWARD WINNERS**

#### MIAC Co-Offensive Players-of-the-Week

Mitch Hendricks, Gustavus

Laporte, Minn./Bemidji

Another week, another amazing performance and another conference honor for Gustavus QB Mitch Hendricks (Laporte, Minn./Bemidji). The national



#### MIAC Defensive Player-of-the-Week Josh Treimer, Bethel

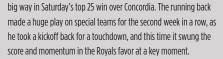
Burnsville, Minn./Burnsville

Saturday's top 25 showdown between No. 12/19 Bethel and No. 15/22 Concordia was a defensive slugfest that saw the Royals emerge with a

tremendous 27-17 victory. Senior defensive back Josh Treimer (Burnsville, Minn.) led an impressive Bethel defensive effort that held the Cobbers well below their offensive averages, and he had a clutch interception that kept Concordia out of the end zone.

#### MIAC Special Teams Player-of-the-Week **Brandon Marguardt, Bethel**

Champlin, Minn./Champlin Park Bethel senior RB Brandon Marquardt (Champlin, Minn./Champlin Park) is a big-play threat any time he touches the ball, and he proved that again in a



average in program history. So far, the Gusties have scored a total of 239 points for an average of 47.8 points per game, which ranks ninth in the nation. The 1979 team holds the record with 205 points for an average of 51.3 points per game thanks to wins over Augustana (45-27). Hamline (35-13), St. Thomas (56-32), National Polytechnic (69-12), and Saint John's (45-17). However, this season's Gusties are the first in program history to score more than 40 points in each of their first four contests.

SEEING RED... When the Gustavus offense reaches the opposition's 20-yard line, it scores. In fact, the Gusties have failed to come away with points on only two red zone tries this season. Gustavus has scored in 22 of its 24 trips to the red zone for a conversion rate of 92-percent. which ranks third in the MIAC and 17th in the country. Of those 22 red-zone scores. 21 have been touchdowns. The MIAC team with the second-most red-zone touchdowns is St. Thomas with 17. To further reflect Gustavus's efficiency in this category, look no further than the stat line of its quarterback. So far, Hendricks is a blistering 19-for-20 with 12 touchdown passes and one rushing touchdown when his offense moves the ball to the opposition's 20-yard-line.

HALFWAY HOME... Saturday's win over Carleton marked the halfway point of Gustavus's 2014 campaign. Although the Gusties have struggled after the halfway point of the season during Peter Haguen's tenure, they put together a strong finish at 3-2 in 2013. In 1998, the program's last 5-0 start, Gustavus went 3-2 over the backstretch to place second in the league standings at 8-2 overall and 7-2 in the MIAC.

Year	Before	After
2009	2-3 (.400)	2-3 (.400)
2010	3-2 (.600)	1-4 (.200)
2011	1-4 (.200)	1-4 (.200)
2012	2-3 (.400)	1-4 (.200)
2013	3-2 (.600)	3-2 (.600)
2014	5-0 (1.000)	
Total	16-14 (.533)	8-17 (.320)

GRASS STAINS... With the evolution of field turf and other multi-purpose surfaces, it is becoming more and more difficult to find natural grass fields throughout all divisions of NCAA football. St. Olaf is one of three MIAC teams - Bethel and Carleton being the other two - that host such fields, while the other six teams have all made the transition to turf. Saturday afternoon's contest at Manitou Field will be the first and only game played on a natural grass surface for the Gusties this season. Last season, Gustavus lost its one and only game played on natural grass by the score of 41-17 to Bethel on Oct. 26 in Arden Hills. Over the past six-plus seasons, the Gusties have racked up a record of 5-4 on grass, compared to a record of 30-26 on turf

SCOUTING THE OLES... The St. Olaf football team enters the weekend looking for a turnaround at the halfway point of the 2014 season. Last Saturday in Northfield, the Oles suffered their worst loss of the season at the hands of St. Thomas by the score of 69-7. St. Olaf is averaging eight points per game offensively and giving up

an average of 39.6 points per game defensively.

Ranking eighth in the league in total offense at 206.8 yards per game, the Oles are averaging 56.4 yards on the ground (9th/MIAC) and 150.4 yards through the air (7th/MIAC).

Junior quarterback Nate Penz has completed 61.3-percent of his passes (98-160) for a total of 741 yards (5th/MIAC) and an average of 148.2 yards per game (7th/MIAC). Penz has thrown three touchdowns compared to two interceptions and has been sacked seven times.

- St. Olaf's top target in the passing game has been Joel Reinhardt who has 34 receptions for a total of 255 yards (51 ypg) with one touchdown. Alex Nelson is next in line with 18 receptions for 171 yards (34.2 ypg) with two touchdowns.
- J.J. Strnad has seen the majority of carries in the Ole backfield. He has totaled 126 yards on 42 carries for an average of 25.2 yards per game and three yards per carry.

Defensively, St. Olaf is allowing an average of 229.6 yards passing (8th/MIAC) and 244 yards rushing (9th/MIAC) for a total of 473.6 yards per game (9th/MIAC). Defensive leaders for St. Olaf include linebacker Coleman Foley and defensive back Seamus Walsh. Foley has tallied 38 tackles (22 solo), five and a half tackles for loss, and two sacks, while Walsh has recorded 37 tackles (19 solo) and three and a half tackles for loss.

#### By The Numbers...

- 4 Where Gustavus's scoring performance last Saturday ranks all-time in Homecoming games. The win over Carleton was the fourth largest on Homecoming, sitting behind a 53-0 win over St. Olaf in 1950, a 67-7 win over Saint Mary's in 1938 and a 61-0 win over Hamline in 1935.
- 55.4 Gustavus's third down conversion percentage this season. The Gusties lead the league and rank fourth in the country in third down conversion.
- 18 The number of NCAA Division III teams in the country, including Gustavus, that have had only one pass intercepted this season. There are still ten teams in the country yet to throw a pick.
- 10 The combined number of pass breakups between safeties Jake Forcier and Xavier Fust. Forcier, Fust, Carleton's Pat Dale, and St. Thomas's Mozus Ikuenobe rank second in the league with five breakups each. Gustavus has broken up a total of 22 passes this season for an average of 4.4 breakups per game.
- **164.2 -** The all-purpose yards per game average of Gabriel Boyce. He ranks second in the league behind running back Sam Sura who averages 191.2
- 40.4 The league-leading punting average of Thomas Schleusener. He has totaled 646 punting yards on 16 punts with five downed inside the 20-yard-line.



### **OFFENSE**

Left Tackle	67	Scott Newby	Jr.	6-2	260	Lakeville, Minn./Lakeville South
	55	Collin Munoz	Jr.	6-0	250	Jackson, Minn./Jackson County Central
Left Guard	66	Zach Vine	Sr.	5-11	255	Lino Lakes, Minn./Centennial
	74	Zach LaFavor	Fr.	6-1	295	Le Center, Minn./New Prague
Center	62	Marcus Kelly	Jr.	6-1	260	Woodbury, Minn./East Ridge
	72	Patrick Rosvold	Jr.	5-10	240	Inver Grove Heights, Minn./South St. Pau
Right Guard	59	Joe Theiler	So.	6-0	245	Maple Grove, Minn./Totino-Grace
	72	Patrick Rosvold	Jr.	5-10	240	Inver Grove Heights, Minn./South St. Pau
Right Tackle	60	Jake Schmitz	So.	6-4	245	North Branch, Minn./North Branch
	55	Collin Munoz	Jr.	6-0	250	Jackson, Minn./Jackson County Central
Quarterback	3	Mitch Hendricks	Jr.	5-11	160	Laporte, Minn./Bemidji
	10	Sam Lundberg	Jr.	5-10	195	Ellendale, Minn./NRHEG
Running Back	32	DaiVon Poole	Fr.	5-8	170	San Angelo, Texas/Wiesbaden
	29	Leeland Lauti	Fr.	5-8	190	Ewa Beach, Hawaii/Damien Memorial
Tight End	1	Harrison Feldkamp	Jr.	6-4	240	Sibley, Iowa/Sibley-Ocheyedan
	45	Jake Douglas	Jr.	6-3	220	Montevideo, Minn./Montevideo
Wide Receiver	81	Matt Boyce	Jr.	6-2	175	Excelsior, Minn./Minnetonka
	14	Drew Fredericksen	Fr.	6-1	170	Forsyth, III./Maroa-Forsyth
Wide Receiver	2	George Buchner	So.	6-0	195	Excelsior, Minn./Minnetonka
	84	Hunter Johnson	Fr.	5-7	165	Cannon Falls, Minn./Cannon Falls
Wide Receiver	4	Gabriel Boyce	Jr.	5-10	175	Excelsior, Minn./Minnetonka
	80	Jordan Sorensen	So.	5-6	145	St. Peter, Minn./St. Peter

#### **DEFENSE**

Defensive End	21	Andrew Lonneman	Sr.	6-3	230	Adrian, Minn./Adrian
	50	Barret Panning	Sr.	6-2	220	Hamburg, Minn./Central
Defensive Tackle	69	Travis Pepper	Sr.	6-2	295	Overland Park, Kan./Blue Valley West
	93	Mitch Snare	Sr.	6-0	280	Rosemount, Minn./Rosemount
Defensive Tackle	71	Zach Severson	Sr.	6-0	265	Savage, Minn./Burnsville
	40	Zach Tvedten	Sr.	5-10	215	Elmore, Minn./Blue Earth Area
Defensive End	95	Adam Neubarth	Jr.	6-3	240	Cologne, Minn./Central
	90	Iker Oritz Hidalgo	So.	6-2	205	Cancun, Mexico
Outside Linebacker	11	Zack Martinez	Jr.	6-1	220	Lenexa, Kan./Saint Thomas Aquinas
	7	Kyle Krzmarzick	Jr.	5-10	210	Sleepy Eye, Minn./Sleepy Eye St. Mary's
Middle Linebacker	56	Tyler Jakes	So.	5-11	210	North Mankato, Minn./West
	15	Anders Raarup	Fr.	6-2	215	Eagan, Minn./St. Thomas Academy
Outside Linebacker	25	Anthony Boyce	Sr.	6-1	215	Excelsior, Minn./Minnetonka
	41	Andrew Allen	So.	6-0	200	Richfield, Minn./Richfield
Cornerback	12	Nick Frandsen	Sr.	6-1	185	North Oaks, Minn./Totino-Grace
	31	Jacob Gonzalez	Fr.	5-11	175	Woodbury, Minn./Hill-Murray
Strong Safety	27	Xavier Fust	Sr.	5-10	205	Columbia Heights, Minn./Totino-Grace
	46	Levi Gibbs	Jr.	6-1	190	LaPorte, Colo./Poudre
Free Safety	37	Jake Forcier	Sr.	6-1	190	Watkins, Minn./Eden Valley-Watkins
	38	Zach Burrington	Sr.	6-1	195	Plymouth, Minn./Maple Grove
Cornerback	5	Michael Hintze	Sr.	5-10	190	Brooklyn Park, Minn./Park Center
	20	Tanner Jensen	So.	6-1	160	Lewiston, Minn./Lewiston-Altura

### **SPECIALISTS**

Kicker	94	Thomas Schleusener	Sr.	6-4	200	Rapid City, S.D./Stevens
Punter	94	Thomas Schleusener	Sr.	6-4	200	Rapid City, S.D./Stevenss
Long Snapper	42	Parker Gessner	Jr.	5-9	175	Anoka, Minn./St. Francis
Short Snapper	18	Schuyler Thompson	Fr.	6-4	180	Millville, Minn./Plainview-Elgin-Millville
Holder	80	Jordan Sorensen	So.	5-6	145	St. Peter, Minn./St. Peter
Kick Returner	4	Gabriel Boyce	Jr.	5-10	175	Excelsior, Minn./Minnetonka
Kick Returner	81	Matt Boyce	Jr.	6-2	175	Excelsior, Minn./Minnetonka
Punt Returner	4	Gabriel Boyce	Jr.	5-10	175	Excelsior, Minn./Minnetonka

#### **GUSTAVUS QUICK FACTS**

**School:** Gustavus Adolphus College **Location:** St. Peter, Minnesota **Address:** 800 West College Ave.

St. Peter, MN 56082
Founded: 1886
Enrollment: 2,500
Nickname: Golden Gusties
Colors: Black and Gold
Stadium: Hollingsworth Field

Surface: Field Turf

Conference: Minnesota Intercollegiate Athletic

Conference (MIAC)

President: Rebecca M. Bergman Athletics Director: Tom Brown AD Office Phone: 507-933-7005 AD Email: brownie@gustavus.edu Head Trainer: Troy Banse

Compliance Coordinator: Jared Phillips Assistant Athletic Director: Jared Phillips Senior Women's Administrator: Kari Eckheart

Equipment Manager: Jed Friedrich National Affiliation: NCAA Division III Athletics Phone: 507-933 7617 Website: www.gustavus.edu/athletics

Sports Information Director: Ethan Armstrong

SID Cell Phone: 320-815-2351 SID Email: earmstr2@gustavus.edu Head Coach: Peter Haugen

Phone: 507-933-7600 Email: phaugen2@gustavus.edu Alma Mater/Year: Bethel, 1991

**Record/current school:** 24-31 (Sixth season)

MIAC Record: 17-26 Assistant Coaches:

Corey Shea, Defensive Coordinator Charlie Cosgrove, Co-Offensive Coordinator Carlin Shoemaker, Co-Offensive Coordinator

Nate Johnson, Defensive Backs Eli Shoemaker, Wide Receivers Marc Bachman, Defensive Line Dennis Baldus, Defensive Line Christian White, Kickers 2013 Overall Record: 6-4

2013 MIAC Record/Place: 4-4 (Fifth)
Starters Returning/Lost: 10/12
Offensive Formation: Spread
Base Defensive Formation: 4-3

Captains: Michael Hintze, Jake Forcier,

Zach Vine

First Year of Football: 1902

All-Time NCAA Tournament Record: 0-1 Last Postseason Appearance: 1987 All-Time Football Record: 478-339-21

MIAC Championships: 22

1926, 1927, 1933, 1935, 1936, 1937, 1940, 1945, 1946, 1950, 1951, 1952, 1953, 1954, 1955, 1958, 1957, 1967, 1968, 1971, 1972, 1987







### ST. OLAF TWO-DEEP

# Oct. 11, 2014 - St. Olaf (0-5, 0-1 MIAC) vs. Gustavus Adolphus (5-0, 3-0 MIAC)

#### OFFENSE

<u>Left Tackle</u> LT - #79 Jaylen Jones (Jr., 6-7, 330, Blaine, Minn.) LT - #74 Alex Musard (Fy., 6-4, 270, North Providence, R.I. / North Providence)

<u>Left Guard</u> LG - #72 Griffin Baumeister (Jr., 6-4, 290, Chicago / Loyola Academy) LG - #77 Franz Harris, (Fy., 6-1, 295, Red Wing, Minn.)

Center C - #67 Nate Carlson, (Sr., 6-0, 258, Shakopee, Minn.) C - #78 Justin Schmid (Jr., 6-2, 258, Eden Prairie, Minn.)

Right Guard RG – #75 Laish Boyd (Sr., 6-4, 308, Nassau, Bahamas / United World) RG – #55 Kjell Bakken (Fy., 6-2, 285, Black River Falls, Wis. / Black River Falls)

Right Tackle RT- #59 Ted Dietz (Soph., 6-4, 241, Alexandria, Minn.) RT - #74 Alex Musard (Fy., 6-4, 270, North Providence, R.I./ North Providence)

<u>Tight End</u>
TE – #37 Keenan Glad-Brown (Jr., 5-10, 235, Las Vegas, Nev./Windermere Prepatory School)

Quarterback QB – #9 Nate Penz (Jr., 6-2, 205, Rochester, Minn. / Rochester Mayo) QB – #4 Jack Goldstein (Fy., 6-1, 175, MPlymouth, Minn. / Benilde St. Margaret's)

Running Back RB - #28 J.J. Strnad (Jr. 6-1, 235, Palo Alto, Calif. / Gunn) RB - #5 Bryan Avilas (Soph., 6-1, 185, Clermont, Fla. / Foundation Academy)

Wide Receivers WR - #84 Alex Nelson (Sr., 6-1, 188, Golden Valley, Minn. / Edina) WR - #80 Jorgen Salveson (Fy., 6-1, 175, Wayzata, Minn. / Breck School)

WR – #17 Joel Reinhardt (Sr., 6-0, 197, Eagan, Minn. / Minnehaha Academy) WR – #18 Troy Peterson (Fy., 6-0, 175, Edina, Minn.)

WR - #2 Matt Livingston (Jr., 6-0, 207, Glenview, Ill. / Notre Dame College Prep)

WR - #12 Connor Yahn (Soph., 6-0, 182, Longwood, Fla. / Bishop Moore)

#### DEFENSE

<u>Defensive Line</u> DL – #90 Chad Wagner (Sr., 6-1, 241, Oak Grove, Minn. / St. Francis) DL - #34 Sam Kuss (Jr., 6-3, 210, Cold Spring, Minn. / Rocori)

DL – #93 Sung-Min Kang (Soph., 6-3, 284, Whitewater, Wis.) DL – #57 John Bennett (Jr., 6-3, 293, Orlando, Fla.)

DL - #3 Colin Brown (Sr., 6-0, 207, Orlando, Fla. / Timber Creek) DL - #92 Damone Coachman (Fy., 6-2, 304, South Holland, Ill. / De La Salle Institute)

Outside Linebacker OLB – #47 Ethan Lunning (Jr., 6-2, 207, Zimmerman, Minn.) OLB– #45 Nick Golberg (Soph., 6-4, 218, Mendota Heights, Minn./Henry Sibley)

Middle Linebacker

MLB - #56 Dylan McDonough (Sr., 5-11, 211, St. Paul, Minn. / Johnson) MLB - #23 David Jean (Jr., 6-3, 230, Orlando, Fla. / Lake Highland Prep)

Outside Linebacker OLB – #22 Colten Yahn (Soph., 5-9, 212, Longwood, Fla. / Bishop Moore) OLB - #20 Daniel Opitz (Soph., 5-11, 231, Richfield, Minn.)

Cornerback CB- #7 Tyler Vajdic (Jr., 5-9, 185, Deerfield, Ill.) CB - #24Spencer Malick (Jr. 5-11, 189, Augusta, W.V. / Hampshire)

CB - #11 Kyle Keenan (Soph., 6-2, 199, Bloomington, Minn. / Chaska) CB - #13 Riley Hedstrom (Fy., 6-2, 185, Blaine, Minn.)

Strong Safety
SS-#21 Seamus Walsh (Jr., 6-0, 207, St. Paul, Minn. / St. Paul Central)
SS - #43 Colin McCloskey (Soph., 6-0, 208, Winter Springs, Fla.)

Strong Safety
SS - #26 Coleman Foley (Soph., 6-1, 202, Edina, Minn.)
SS - #29 Connor McKeen (Fy., 6-0, 183, Los Gatos, Calif.)

Free Safety FS - #33 Brice Peterson (Jr., 6-0, 202, Northfield, Minn.) FS - #35 Oliver West (Soph., 6-0, 174, Minneapolis / Southwest)

### **SPECIALISTS**

K – #83 Ezra Coughlin (Sr., 6-3, 185, Hibbing, Minn.)

K – #16 David Skandera (Sr., 5-11, 191, Appleton Wis. / Xavier)

Long Snapper LS - #17 Joel Reinhardt (Sr, 6-0, 197, Eagan, Minn. / Minnehaha Academy)

LS - #11 Kyle Keenan (Soph., 6-0, 199, Bloomington, Minn. / Chaska)

P - #83 Ezra Coughlin (Sr., 6-3, 185, Hibbing, Minn.))

P - #16 David Skandera (Sr., 5-11, 191, Appleton Wis. / Xavier)

SS - #17 Joel Reinhardt (Sr, 6-0, 197, Eagan, Minn. / Minnehaha Academy)

SS - #11 Kyle Keenan (Soph., 6-0, 199, Bloomington, Minn. / Chaska)

PK - #83 Ezra Coughlin (Sr., 6-3, 185, Hibbing, Minn.))

PK - #16 David Skandera (Sr., 5-11, 191, Appleton Wis. / Xavier)

KR – #18Troy Peterson (Fy., 6-0, 175, Edina, Minn.) KR - #7Tyler Vajdic (Jr., 5-9, 185, Deerfield, Ill.)

Punt Returners

PR - #18 Troy Peterson (Fy., 6-0, 175, Edina, Minn.)

PR - #7 Tyler Vajdic (Jr., 5-9, 185, Deerfield, Ill.)

#### ST. OLAF SCHEDULE

Sep. 6	@ University of Northwestern	L 17-16
Sep. 13	vs. Luther College	L 20-3
Sep. 20	@ No. 15 Bethel University	L 40-0
Sep. 27	@ No. 25 Concordia-Moorhead	L 52-14
Oct. 4	vs. No. 24 Univ. of St. Thomas	L69-7
Oct. 11	vs. Gustavus Adolphus College	1 p.m.
Oct. 18	@ Carleton College	1 p.m.
Oct. 25	vs. Augsburg College	1 p.m.
Nov. 1	@ Hamline University	1 p.m.
Nov. 15	vs. Saint John's University	1 p.m.

#### PRONUNCIATION GUIDE CB #7 Tyler Vajdic VAH - dick

RB #28 J.J. Strnad STER - nad RG #55 Kjell Bakken SHELL bah - ken LT #74 Alex Musard moo - sard RG #75 Laish Boyd LAYSH WR #80 Jorgen Salveson SAL - veh - son DE #92 Damone Coachman DA - moan NG #93 Sung-Min Kang Sung MEEN KONG



# **GUSTAVUS NUMERICAL ROSTER**

No.	Name	Yr.	Pos.	Ht.	Wt.	Hometown/ High School	47	Derek Lauermann	Fr.	DB	5-9	185	Eagan, Minn./Eagan
1	Harrison Feldkamp	Jr.	TE	6-4	240	Sibley, Iowa/Sibley-Ocheyedan	48	Logan Cooper	Fr.	LB	6-3	205	Watertown, Minn./Watertown Mayer
2	George Buchner	So.	WR	6-0	195	Excelsior, Minn./Minnetonka	49	Hunter Hoaglund	Fr.	LB	5-10	195	Excelsior, Minn./Minnetonka
3	Mitch Hendricks	Jr.	QB	5-11	160	Bemidji, Minn./Bemidji	50	Barret Panning	Sr.	DL	6-2	220	Hamburg, Minn./Central
4	Gabriel Boyce	Jr.	WR	5-10	175	Excelsior, Minn./Minnetonka	51	Alex McHugh	Fr.	LB	5-10	210	New Prague, Minn./New Prague
5	Michael Hintze	Sr.	DB/W		190	Brooklyn Park, Minn./Park Center	52	Philip Meddaugh	So.	LB	6-0	200	La Crosse, Wis./Aquinas
6	Luke Martinez	Jr.	TE	6-1	210	Lenexa, Kan./Saint Thomas Aquinas	53		So.	LB	6-1	210	Norwood, Minn./Central
7	Kyle Krzmarzick	Jr.	LB	5-10	210	Sleepy Eye, Minn./Sleepy Eye St. Mary's	54	Kyle Ellingsworth	Fr.	DL	5-10	240	Montgomery, Minn./Tri-City United
8	Spencer Chinelly	Sr.	WR	6-0	190	Bloomington, Minn./Jefferson	55		Jr.	0L	6-0	250	Jackson, Minn./Jackson County Central
9	S. Pablos Velez Medina	So.	WR	6-3	195	Cancun, Mexico/Instituto Cesare	56		So.	LB	5-11	210	North Mankato, Minn./West
10	Sam Lundberg	Jr.	QB	5-10	195	Ellendale, Minn./NRHEG	57	Tristan Schissler-Sjoberg		LB	6-0	200	Blaine, Minn./Blaine
11	Zack Martinez	Jr.	LB	6-1	220	Lenexa, Kan./Saint Thomas Aquinas	58		So.	LB	6-1	200	Richfield, Minn./Richfield
12	Nick Frandsen	Sr.	DB	6-1	185	North Oaks, Minn./Totino-Grace	58	Alexander Jensen	Fr.	OL.	6-5	330	Cambridge, Minn./Cambridge-Isanti
12	Nick Vanek	Fr.	QB	6-4	185	Prior Lake, Minn./Prior Lake	59		So.	0L	6-0	245	Maple Grove, Minn./Totino-Grace
13	Michael Schnabel	Sr.	WR	6-2	185	Champlin, Minn./Champlin Park	60		So.	0L	6-4	245	North Branch, Minn./North Branch
14	Drew Fredericksen	Fr.	WR	6-1	170	Forsyth, III./Maroa-Forsyth	61	Matt Mehrkens	Fr.	DL	6-0	200	Virginia, Minn./Virginia
15	Anders Raarup	Fr.	LB	6-2	215	Eagan, Minn./St. Thomas Academy	62	Marcus Kelly	Jr.	OL.	6-1	260	Woodbury, Minn./East Ridge
16	Tanner Mireault	Fr.	DB	6-0	170	Mahtomedi, Minn./Mahtomedi	63	'	So.	0L	6-3	260	Buffalo, Minn./Maple Lake
17	Aaron Peterson	Fr.	RB	6-0	175	Owatonna, Minn./Owatonna	64	Jake Langevin	Fr.	OL	6-2	305	Cannon Falls, Minn./Cannon Falls
18	Mauricio Miranda Flores	So.	DB	5-11	165	Cancun, Mexico/La Salle Cancun	65	Ethan Stordahl	Fr.	OL	6-2	220	Eden Prairie, Minn./Eden Prairie
18	Schuyler Thompson	Fr.	QB	6-4	180	Millville, Minn./Plainview-Elgin-Millville	66	Zach Vine	Sr.	OL OL	5-11	255	Lino Lakes, Minn./Centennial
19	Mitch Feske	So.	WR	6-2	170	St. Paul, Minn./Johnson	67		Jr.	OL OL	6-2	260	Lakeville, Minn./Lakeville South
20	Tanner Jensen	50. So.	DB	6-1	160	Lewiston, Minn./Lewiston-Altura	68	Chris Nelson	Fr.	DL	6-0	210	New London, Minn./New London-Spicer
20	Karim Ortiz Ham Sosa	Su. Fr.	RB	5-11	180		69	Travis Pepper	Sr.	DL	6-2	295	Overland Park, Kan./Blue Valley West
		rı. Sr.	DL	6-3	230	Bahia De Banderas, Mexico/Leonardo Da Vinci Adrian, Minn./Adrian	70	Jeremy Pastir	SI. Fr.	OL	5-10	275	Plymouth, Minn./Benilde-St. Margaret's
21	Andrew Lonneman Jamari Brooks-Gladden		DB DB	0-5 5-10	205	Chicago, III./Lincoln Park	70 71	Zach Severson	rı. Sr.	DL	5-10 6-0	265	
22										OL			Savage, Minn./Burnsville
23	Philip Sun	Jr.	DB	5-10	200	Doral, Fla./International American School	72 77		Jr.		5-10	240	Inver Grove Heights, Minn./South St. Paul
23	Jordan Nelson	Fr.	RB LB	5-10 6-0	185	Lake Lillian, Minn./ACGC	73 74		Jr.	OL	6-1 6-1	285 295	Edina, Minn./Edina
24	Matt Keller	Sr.			225 215	Eagan, Minn./Eagan	74	Zach LaFavor Joe Schultz	Fr.	OL OL			Le Center, Minn./New Prague
25	Anthony Boyce	Sr.	LB	6-1		Excelsior, Minn./Minnetonka	75 77		Fr.		6-2	250	Mendota Heights, Minn./St. Thomas Academy
25	Jake Olson	Fr.	RB	5-10	195	Stillwater, Minn./Stillwater Area	77 70	Brandon Anderson	Jr.	DL	6-0 6-5	290 315	Eden Valley, Minn./Eden Valley-Watkins
26	Cameron Cropsey	Sr.	DL	6-2	225	Eagan, Minn./Eastview	78 70	Cody Raduenz	Fr.	OL			Elk River, Minn./Elk River
27	Xavier Fust	Sr.	DB	5-10	205	Columbia Heights, Minn./Totino-Grace	79		Jr.	OL WD	6-2	300	Inver Grove Heights, Minn./Simley
28	Riley Trnka	So.	DL	6-0	200	Waconia, Minn./Waconia	80		So.	WR	5-6	145	St. Peter, Minn./St. Peter
28	Nathan Hajder	Fr.	DB	5-10	160	Rogers, Minn./Rogers	81	Matt Boyce	Jr.	WR	6-2	175	Excelsior, Minn./Minnetonka
29	Leeland Lauti	Fr.	RB	5-8	188	Ewa Beach, Hawaii/Damien Memorial	82	Casey Decker	Fr.	TE/P	6-1	205	Mapleton, Minn./Maple River
29	Sheldon Knutson	So.	DB	5-8	160	Lewiston, Minn./Lewiston-Altura	83		Jr.	WR	5-9	190	Nicollet, Minn./Nicollet
30	Mason Kaliszewski	So.	LB	5-11	205	Dayton, Minn./Totino-Grace	84	Hunter Johnson	Fr.	WR	5-7	165	Cannon Falls, Minn./Cannon Falls
30	Cam Hufendick	Fr.	WR	5-10	165	Minneapolis, Minn./Edina	85	Ellis Hirman	Fr.	WR	6-3	190	Zumbrota, Minn./Zumbrota-Mazeppa
31	Jacob Gonzalez	Fr.	DB	5-11	175	Woodbury, Minn./Hill-Murray	86	Scott Eischens	Fr.	WR	6-2	175	Victoria, Minn./Chanhassen
32	DaiVon Poole	Fr.	RB	5-8	170	San Angelo, Texas/Wiesbaden	87		Sr.	WR	6-2	200	Minneapolis, Minn./Washburn
33	Kyler Trnka	Sr.	TE	6-0	230	Waconia, Minn./Waconia	88		So.	WR	5-10	190	Prior Lake, Minn./Prior Lake
34	David Cliett	So.	RB	5-9	200	Maplewood, Minn./Hopkins	89	lan Napiorkowski	Fr.	WR	6-3	180	St. Charles, III./Burlington Central
35	Zach Rehnelt	Jr.	DB	5-11	175	Laguna Niguel, Calif./Tesoro	90		So.	DL	6-2	205	Cancun, Mexico/Tec-Milenio
36	Calvin Sanders	Fr.	DB	5-7	160	Blue Earth, Minn./Blue Earth Area	91		Fr.	DL	6-0	250	Ironton, Minn./Crosby Ironton
36	Bruno Rocha	So.	RB	5-5	140	Cancun, Mexico/Universidad Tec Millenio	92		Sr.	K	5-10	170	Rosemount, Minn./Rosemount
37	Jake Forcier	Sr.	DB	6-1	190	Watkins, Minn./Eden Valley-Watkins	93		Sr.	DL	6-0	280	Rosemount, Minn./Rosemount
38	Zach Burrington	Sr.	DB	6-1	195	Plymouth, Minn./Maple Grove	94		Sr.	K/P	6-4	200	Rapid City, S.D./Stevens
38	Jeff Graybill	Sr.	DB	5-10	175	Minneapolis, Minn./Providence Academy	95		Jr.	DL	6-3	240	Cologne, Minn./Central
39	Bill Rodning	Jr.	DB	5-8	185	Fergus Falls, Minn./Fergus Falls	96		Sr.	K/P	6-1	185	Savage, Minn./Prior Lake
40	Zach Tvedten	Sr.	DL	5-10	215	Elmore, Minn./Blue Earth Area	97	Sam Kimball	Fr.	DL	5-10	230	Shoreview, Minn./Mounds View
41	Andrew Allen	So.	LB	6-0	200	Richfield, Minn./Richfield	98	Brendan Boche	Fr.	K	6-5	195	Lakeville, Minn./Lakeville South
42	Parker Gessner	Jr.	DB	5-9	175	Anoka, Minn./St. Francis	99	Levi Folkert	Jr.	DL	6-3	220	Elgin, Minn./Plainview-Elgin-Millville
43	Derek Wilking	Jr.	TE	6-1	195	Nicollet, Minn./Nicollet							
44	Daniel Trentacoste	Fr.	DB	5-9	180	Orland Park, III./Carl Sandburg							
45	Jake Douglas	Jr.	WR	6-3	220	Montevideo, Minn./Montevideo							
46	Levi Gibbs	Jr.	DB/P	6-1	190	LaPorte, Colo./Poudre							



# **GUSTAVUS ALPHABETICAL/PRONUNCIATION ROSTER**

41	Andrew Allen
77	Brandon Anderson
91	Trent Blom
98	Brendan Boche
4	Gabriel Boyce (BOY-ss)
25	Anthony Boyce (BOY-ss)
81	Matt Boyce (BOY-ss)
87	Sam Branstad
22	Jamari Brooks-Gladden
2	George Buchner
38	Zach Burrington
8	Spencer Chinelly
_	Matt Christianson
34	David Cliett (CLEYE-ett)
55	Logan Cooper
26	Cameron Cropsey
9	Sergio De Pablos Velez Medina
	Casey Decker
45	Jake Douglas
41	Scott Eischens (EYE-shens)
92 54	Jackson Eliason  Kyle Ellingsworth
1	
19	Harrison Feldcamp Mitch Feske (FESKEE)
83	Jamie Fischer
99	
37	Jake Forcier (FORCE-ear)
12	Nick Frandsen (fr-A-ndsen)
73	Brian Franz (FRAH-nz)
14	Drew Fredericksen
27	Xavier Fust (ZAVIER)
42	Parker Gessner
	Levi Gibbs
31	Jacob Gonzalez
38	Jeff Graybill
53	Trevor Groschen (GROW-shen)
28	Nathan Hajder
3	Mitch Hendricks
5	Michael Hintze
85	
49	Ellis Hirman
30	-
30 56	Hunter Hoaglund
	Hunter Hoaglund Cam Hufendick
56	Hunter Hoaglund Cam Hufendick Tyler Jakes Tanner Jensen Alexander Jensen
56 20 58 84	Hunter Hoaglund Cam Hufendick Tyler Jakes Tanner Jensen Alexander Jensen Hunter Johnson
56 20 58 84 30	Hunter Hoaglund Cam Hufendick Tyler Jakes Tanner Jensen Alexander Jensen Hunter Johnson Mason Kaliszewski (kali-ZOO-ski)
56 20 58 84 30 24	Hunter Hoaglund Cam Hufendick Tyler Jakes Tanner Jensen Alexander Jensen Hunter Johnson Mason Kaliszewski (kali-ZOO-ski) Matt Keller
56 20 58 84 30 24 62	Hunter Hoaglund Cam Hufendick Tyler Jakes Tanner Jensen Alexander Jensen Hunter Johnson Mason Kaliszewski (kali-ZOO-ski) Matt Keller Marcus Kelly
56 20 58 84 30 24 62 97	Hunter Hoaglund Cam Hufendick Tyler Jakes Tanner Jensen Alexander Jensen Hunter Johnson Mason Kaliszewski (kali-ZOO-ski) Matt Keller Marcus Kelly Sam Kimball
56 20 58 84 30 24 62 97 29	Hunter Hoaglund Cam Hufendick Tyler Jakes Tanner Jensen Alexander Jensen Hunter Johnson Mason Kaliszewski (kali-ZOO-ski) Matt Keller Marcus Kelly Sam Kimball Sheldon Knutson
56 20 58 84 30 24 62 97 29 63	Hunter Hoaglund Cam Hufendick Tyler Jakes Tanner Jensen Alexander Jensen Hunter Johnson Mason Kaliszewski (kali-ZOO-ski) Matt Keller Marcus Kelly Sam Kimball Sheldon Knutson Isaac Kotila (CUT-a-la)
56 20 58 84 30 24 62 97 29 63 58	Hunter Hoaglund Cam Hufendick Tyler Jakes Tanner Jensen Alexander Jensen Hunter Johnson Mason Kaliszewski (kali-ZOO-ski) Matt Keller Marcus Kelly Sam Kimball Sheldon Knutson Isaac Kotila (CUT-a-la) Kevin Krohn (KROH-n)
56 20 58 84 30 24 62 97 29 63 58	Hunter Hoaglund Cam Hufendick Tyler Jakes Tanner Jensen Alexander Jensen Hunter Johnson Mason Kaliszewski (kali-ZOO-ski) Matt Keller Marcus Kelly Sam Kimball Sheldon Knutson Isaac Kotila (CUT-a-la) Kevin Krohn (KROH-n) Kyle Krzmarzick (kriz-MAR-zick)
56 20 58 84 30 24 62 97 29 63 58 7	Hunter Hoaglund Cam Hufendick Tyler Jakes Tanner Jensen Alexander Jensen Hunter Johnson Mason Kaliszewski (kali-ZOO-ski) Matt Keller Marcus Kelly Sam Kimball Sheldon Knutson Isaac Kotila (CUT-a-la) Kevin Krohn (KROH-n) Kyle Krzmarzick (kriz-MAR-zick) Christian Kvalseth
56 20 58 84 30 24 62 97 29 63 58 7 96 74	Hunter Hoaglund Cam Hufendick Tyler Jakes Tanner Jensen Alexander Jensen Hunter Johnson Mason Kaliszewski (kali-ZOO-ski) Matt Keller Marcus Kelly Sam Kimball Sheldon Knutson Isaac Kotila (CUT-a-la) Kevin Krohn (KROH-n) Kyle Krzmarzick (kriz-MAR-zick) Christian Kvalseth Zach LaFavor
56 20 58 84 30 24 62 97 29 63 58 7 96 74 64	Hunter Hoaglund Cam Hufendick Tyler Jakes Tanner Jensen Alexander Jensen Hunter Johnson Mason Kaliszewski (kali-ZOO-ski) Matt Keller Marcus Kelly Sam Kimball Sheldon Knutson Isaac Kotila (CUT-a-la) Kevin Krohn (KROH-n) Kyle Krzmarzick (kriz-MAR-zick) Christian Kvalseth Zach LaFavor Jake Langevin (LAYNJ-a-vin)
56 20 58 84 30 24 62 97 29 63 58 7 96 74 64 47	Hunter Hoaglund Cam Hufendick Tyler Jakes Tanner Jensen Alexander Jensen Hunter Johnson Mason Kaliszewski (kali-ZOO-ski) Matt Keller Marcus Kelly Sam Kimball Sheldon Knutson Isaac Kotila (CUT-a-la) Kevin Krohn (KROH-n) Kyle Krzmarzick (kriz-MAR-zick) Christian Kvalseth Zach LaFavor Jake Langevin (LAYNJ-a-vin) Derek Lauermann
56 20 58 84 30 24 62 97 29 63 58 7 96 74 64 47 35	Hunter Hoaglund Cam Hufendick Tyler Jakes Tanner Jensen Alexander Jensen Hunter Johnson Mason Kaliszewski (kali-ZOO-ski) Matt Keller Marcus Kelly Sam Kimball Sheldon Knutson Isaac Kotila (CUT-a-la) Kevin Krohn (KROH-n) Kyle Krzmarzick (kriz-MAR-zick) Christian Kvalseth Zach LaFavor Jake Lauermann Leelan Lauti
56 20 58 84 30 24 62 97 29 63 58 7 96 74 64 47 35 21	Hunter Hoaglund Cam Hufendick Tyler Jakes Tanner Jensen Alexander Jensen Hunter Johnson Mason Kaliszewski (kali-ZOO-ski) Matt Keller Marcus Kelly Sam Kimball Sheldon Knutson Isaac Kotila (CUT-a-la) Kevin Krohn (KROH-n) Kyle Krzmarzick (kriz-MAR-zick) Christian Kvalseth Zach LaFavor Jake Langevin (LAYNJ-a-vin) Derek Lauermann Leelan Lauti Andrew Lonneman
56 20 58 84 30 24 62 97 29 63 58 7 96 74 64 47 35	Hunter Hoaglund Cam Hufendick Tyler Jakes Tanner Jensen Alexander Jensen Hunter Johnson Mason Kaliszewski (kali-ZOO-ski) Matt Keller Marcus Kelly Sam Kimball Sheldon Knutson Isaac Kotila (CUT-a-la) Kevin Krohn (KROH-n) Kyle Krzmarzick (kriz-MAR-zick) Christian Kvalseth Zach LaFavor Jake Lauermann Leelan Lauti

11	Zack Martinez
88	Trevor Maxwell
51	Alex McHugh
52	Philip Meddaugh
61	Matt Mehrkens (MER-kins)
18	Mauricio Miranda Flores
16	Tanner Mireault
55	Collin Munoz
89 23	lan Napiorkowski  Jordan Nelson
68	Chris Nelson
95	Adam Neubarth (NEW-barth)
67	Scott Newby
25	Jake Olson
20	Karim Ortiz Ham Sosa
90	Iker Ortiz Hidalgo (EE-ker)
50	Barret Panning
70	Jeremy Pastir (past-EAR)
69	Travis Pepper
17	Aaron Peterson
32	DaiVon Poole (DAY-von)
15	Anders Raarup
78 35	Cody Raduenz (RAY-denz)
36	Zach Rehnelt Bruno Rocha (ROCKA)
39	Bill Rodning
72	Patrick Rosvold
36	Calvin Sanders
94	Thomas Scheusener (SHLOOZ-ner)
57	Tristan Schissler-Sjoberg
60	Jake Schmitz
13	Michael Schnabel (SCHNAY-bl)
75	Joe Schultz
71	Zach Severson (SEE-ver-sen)
93	Mitch Snare
80	
65	Ethan Stordahl
23 59	Philip Sun
18	Joe Theiler (THY-ler) Schuyler Thompson
44	Daniel Trentacoste
28	Riley Trnka (TRINKA)
33	Kyler Trnka (TRINKA)
40	Zach Tvedten
12	Nick Vanek
66	Zach Vine
43	Derek Wilking

Head Coach/Tight Ends: Peter Haugen

Defensive Coordinator/Linebackers: Corey Shea

Co-Offensive Coordinator/Quarterbacks: Carlin Shoemaker Co-Offensive Coordinator/Offensive Line: Charlie Cosgrove

Defensive Backs: Nate Johnson Defensive Line: Dennis Baldus Defensive Line: Marc Bachman Wide Receivers: Eli Shoemaker Kickers: Christian White



# ST. OLAF NUMERICAL ROSTER

No.	Name	Pos.	Ht	Wt.	Yr.	Hometown/High School
2	Matthew Livingston	Jr.	WR	6-0	207	Glenview, III. / Notre Dame College Prep
3	Colin Brown	Sr.	DL	6-1	270	Orlando, Fla. / Timber Creek
4	Jack Goldstein	Fy.	QB	6-1	175	Plymouth, Minn. / Benilde St. Margaret's
5	Bryan Aviles	So.	RB	5-10	191	Clermont, Fla. / Foundation Academy
7	Tyler Vajdic	Jr.	DB	5-9	185	Deerfield, III. / Deerfield
9	Nate Penz	Jr.	QB	6-2	205	Rochester, Minn. / Rochester Mayo
11	Keegan Kelly	So.	DB	6-2	199	Bloomington, Minn. / Chaska
12	Connor Yahn	So.	WR	6-0	182	Longwood, Fla. / Bishop Moore
13	Riley Hedstrom	Fy.	DB	6-2	185	Blaine, Minn. / Blaine
16	David Skandera	Sr.	QB	5-11	191	Appleton Wis. / Xavier
17	Joel Reinhardt	Sr.	WR	6-0	197	Eagan, Minn. / Minnehaha Academy
18	Troy Peterson	Fy.	QB	5-11	170	Edina, Minn. / Edina
19	Connor Henderson	Fy.	QB	6-1	162	Rogers, Minn. / Rogers
20	Danny Opitz	So.	LB	5-11	221	Richfield, Minn. / Richfield
21	Seamus Walsh	Jr.	DB	6-0	207	St. Paul, Minn. / St. Paul Central
22	Colten Yahn	So.	LB	5-9	212	Longwood, Fla. / Bishop Moore
23	David Jean	Jr.	LB	6-3	230	Orlando, Fla. / Lake Highland Prep
24	Spencer Malick	Jr.	DB	5-11	189	Augusta, W.V. / Hampshire
26	Coleman Foley	So.	LB	6-1	202	Edina, Minn. / Edina
27	Kyle Keenan	Jr.	DB	6-0	180	Minnetonka, Minn. / Minnetonka
28	J.J. Strnad	Jr.	RB	6-1	235	Palo Alto, Calif. / Gunn
29	Connor McKeen	Fy.	DB	6-0	183	Los Gatos, Calif. / Los Gatos
30	Noah Anderson	Fy.	DB	6-0	195	Edina, Minn. / Edina
31	Tim Klustner	Jr.	DB	5-10	184	Redmond, Wash. / Bear Creek
32	Deandre Bauswell	Fy.	LB	6-0	185	Columbia Heights, Minn. / Columbia Heights
33	Brice Peterson	Jr.	LB	6-0	202	Northfield, Minn. / Northfield
34	Sam Kuss	Jr.	LB	6-3	210	Cold Spring, Minn. / Rocori
35	Oliver West	So.	DB	6-0	174	Minneapolis / Southwest
36	Olivier Mabiala	Fy.	RB	6-1	182	Congo, Africa / UW Maastricht (Netherlands)
37	Keenan Gladd-Brown	Jr.	RB	5-10	235	Las Vegas, Nev. / Windermere Prepatory
38	Connor McCormick	Jr.	RB	6-0	198	Caledonia, Minn. / Caledonia
39	Nayar Valente	Sr.	RB	5-6	185	Eagan, Minn. / Academy of Holy Angels
41	Andrew Thao	Fy.	WR	5-8	150	St. Paul, Minn. / St. Paul Academy
43	Colin McCloskey	So.	LB	6-0	208	Winter Springs, Fla. / Winter Springs
44	Gabe Johnson	Fy.	LB	5-9	188	Edina, Minn. / Edina
45	Nick Golberg	So.	LB	6-4	218	Mendota Heights, Minn. / Henry Sibley
47	Ethan Lunning	Jr.	LB	6-2	207	Zimmerman, Minn. / Zimmerman
55	Kjell Bakken	Fy.	0L	6-2	285	Black River Falls, Wis. / Black River Falls
56	Dylan McDonough	Sr.	LB	5-11	211	St. Paul, Minn. / Johnson
57	John Bennett	Jr.	DL	6-3	293	Orlando, Fla.
59	Ted Deitz	So.	0L	6-4	241	Alexandria, Minn. / Alexandria
61	Kyle Foster	Sr.	DL	6-0	263	Blaine, Minn. / Blaine
67	Nate Carlson	Sr.	0L	6-0	258	Shakopee, Minn. / Shakopee
72	Griffin Baumeister	Jr.	0L	6-4	290	Chicago / Loyola Academy
74	Alexander Musard	Fy.	0L	6-4	270	North Providence, R.I. / North Providence
75	Laish Boyd	Sr.	DL	6-4	308	Nassau, Bahamas / United World
77	Franz Harris	Fy.	DL	6-1	295	Red Wing, Minn. / Red Wing
78	Justin Schmid	Jr.	0L	6-2	258	Eden Prairie, Minn. / Eden Prairie
79	Jaylen Jones	Jr.	0L	6-7	330	Blaine, Minn. / Blaine
80	Jorgen Salveson	Fy.	WR	6-1	185	Wayzata, Minn. / Breck School
83	Ezra Coughlin	Sr.	K			Hibbing, Minn. / Hibbing

84	Alex Nelson	Sr.	WR	6-1	188	Golden Valley, Minn. / Edina
87	John Stone	So.	WR	6-5	200	Cedar Falls, Iowa / Valley Lutheran
90	Chad Wagner	Sr.	DL	6-1	241	Oak Grove, Minn. / St. Francis
92	Damone Coachman	Fy.	DL	6-2	304	South Holland, III. / De La Salle Institute
93	Sung-Min Kang	So.	DL	6-3	284	Whitewater, Wis. / Whitewater

**Head Coach:** Craig Stern

**Offensive Coordinator, Running Backs:** Vince Varpness **Recruiting Coordinator, Offensive Line:** Eric Yuen **Defensive Coordinator, Linebackers:** Justin Lerfald

**Defensive Line:** Roger Velasquez

Special Teams Coordinator / Defensive Backs: Pat Haynes Tackles / Tight Ends / Video Specialist: Ryan Conrad Wide Receivers / Kickers / Punters: Tony Barnack

Cornerbacks: Justin Lanman
Defensive Quality Control: Mike Schulz
Quarterbacks: Aaron Peterson

Offensive Quality Control: Doug Johnson





# **HEAD COACH PETER HAUGEN**

YEARS AT GUSTAVUS: Six RECORD AT GUSTAVUS: 24-31 OFFICE PHONE: 507-933-7660 EMAIL: phaugen2@gustavus.edu

THE HAUGEN FILE

#### **HOMETOWN**

• Minneapolis, Minnesota

#### **EDUCATION**

- Bachelor's Degree: Physical Education (Bethel `91)
- Master's Degree: Educational Leadership (Bethel `98)
- Educational Administrative Licensure K-12 (Saint Mary's `07)

#### **FAMILY**

• Wife, Brenda; children Zeke, Zoe, and Zetta

#### **COACHING**

- 1992-93 Offensive Line Coach, Bethel University
- 1994-2008 Head Coach, Washburn High School

#### **PROGRAM PRINCIPLES**

• Vision: To be a team of Leaders, Scholars, and Servants who live a life of purpose and share a passion to be champions.

#### **PROGRAM OUTCOMES**

• Relationships Forged, Growth Challenged, Paths Defined

#### YEAR-BY-YEAR AT GUSTAVUS

<u>Year</u>	Overall	MIAC	Conf. Finish
2009	4-6	3-5	7th
2010	4-6	3-5	6th
2011	2-8	2-6	7th
2012	3-7	2-6	7th
2013	6-4	4-4	5th
2014	4-0	2-0	
TOTALS	24-31	17-26	

Peter Haugen, a native of Minneapolis and a 1991 graduate of Bethel University, is in his sixth year as head football coach at Gustavus Adolphus College.

The Gustavus football team capped the most successful season during head Coach Peter Haugen's tenure with an overall record of 6-4 and an MIAC mark of 4-4. Gustavus picked up signature wins over St. Olaf 45-19 on Homecoming in late-September and Saint John's in a double-overtime thriller 23-20 in early-November. Of Gustavus's four losses in 2013, three were by eight or fewer points. In the MIAC's post-season honors, first team all-conference recipients included senior running back Jeffrey Dubose (St. Paul, Minn.), senior center David Gschneidner (Edina, Minn.), and senior guard Lyle Opdahl (Norwood Young America, Minn.) on offense, and senior defensive tackle Donte Green (Minneapolis, Minn.), senior linebacker Joe Haas (Mission, Kan.), and junior cornerback Zach Dilger (South St. Paul, Minn.) on defense.

In five-plus seasons at the head of the Gustavus Adolphus football program, Haugen has compiled an overall record of 24-31 and an MIAC record of 17-26.

Haugen, who was the head football coach at Washburn High School for 15 years prior to coming to Gustavus, compiled an overall record of 111-44 during that span, while winning 11 league championships and posting a league record of 76-8. He directed the Millers to the Class AAAA quarterfinals in 2007 finishing with a mark of 9-3. In his last season as the Millers head coach, Haugen's squad posted a mark of 8-2. While building the program at Washburn, Haugen increased player participation from 35 players in 1994 to 110 players. He also implemented academic monitoring and meal programs for student athletes as well as creating and directing the highly successful Washburn Athletic Leadership Academy. He served as the chair of the Minneapolis Football Conference this past year and he is an active clinician working at many local and regional clinics including the NIKE Coach of the Year clinic. Haugen was also a member of the Metro coaching staff for the Minnesota All-Star game in 1998. He started his coaching career at his alma mater serving as the offensive line coach during the 1992 and 1993 seasons.

A three-sport standout at Bethel, Haugen was a starting tight end on the football team, a starting goaltender on the hockey team, and a starting catcher on the baseball team in the late '80s and early 90s. In his senior year, he earned All-Conference honors in football, and was selected Most Valuable Player of the hockey team.

Haugen became the 17th head coach in the 95-year history of Gustavus football. The Golden Gusties have a long and storied football tradition that includes 22 MIAC titles. The program ranks in the top-50 all-time in Division III (out of 235 institutions) with a .580 winning percentage.

Along with great teams, Gustavus has also been blessed with many outstanding individual players, which includes 29 players who have received All-America honors, 13 who have received CoSIDA Academic All-America honors, and five who have received NCAA Postgraduate Scholarships. Most recently in 2014, senior cornerback Torey Asao was named a CoSIDA Academic All-America honoree.

Peter, and his wife, Brenda live in St. Peter with their three children, Zeke (16), Zoe (14), and Zetta (8).



# THE LAST TIME IT HAPPENED...

#### **Individual Rushing**

100+ Yards: 198 - Jeffrey Dubose vs. Concordia (11/16/13)

200+ Yards: 264 - Jeffrey Dubose vs.

Carleton (11/9/13) 3+ Touchdowns: 3 - Jeffrey Dubose vs.

Concordia (11/16/13) 4+ Touchdowns: 4 - Jeffrey Dubose vs.

Carleton (11/9/13)

Run of 50+ Yards: 59 - Jeffrey Dubose vs. Carleton (11/9/13)

30+ Carries: 35 - Jeffrey Dubose vs.

Concordia (11/16/13)

Opponent 100+ Yards: 107 - Nick Martin,

Saint John's (11/2/13)

#### **Individual Passing**

300+ Yards: 383 - Mitch Hendricks vs. Carleton (10/4/14)

400+ Yards: 504 - Mitch Hendricks vs. Augsburg (9/27/14)

500+ Yards: 504 - Mitch Hendricks vs. Augsburg (9/27/14)

30+ Completions: 33 - Mitch Hendricks vs. Augsburg (9/27/14)

50+ Attempts: 65 - Dean Kraus vs. Bethel (11/2/85)

4+ Touchdowns: 4 - Mitch Hendricks vs. Carleton (10/4/14)

5+ Touchdowns: 7 - Mitch Hendricks vs. Augsburg (9/27/14)

6+Touchdowns: 7 - Mitch Hendricks vs. Augsburg (9/27/14)

Opponent 300+ Yards: 346 - Ayrton Scott, Augsburg (9/27/14)

#### **Individual Receiving**

100+ Yards: 166 - Matt Boyce vs. Carleton (10/4/14)

107 - Gabriel Boyce vs. Carleton (10/4/14) 200+ Yards: 252 - Chad Arlt vs. Augsburg (10/27/07)

**3+ Touchdowns:** 3 - Matt Boyce vs. Augsburg (9/27/14)

Reception of 50+ Yards: 50 - Phillip Butler vs. Augsburg (9/15/12)

10+ Receptions: 12 -Matt Boyce vs. Augsburg (9/27/14)

11 - Gabriel Boyce vs. Augsburg (9/27/14)

Opponent 100+ Yards: 140 - Joey Sonnenfeld, Augsburg (9/27/14)

#### **Individual Special Teams**

Punt Return TD: Ethan Armstrong vs. Macalester (10/21/06)

Kickoff Return TD: Greg Lane vs. Concordia (11/14/09)

Blocked Punt Return TD: Dan Opitz vs. St. Olaf (9/24/11)

Field Goal of 40+ Yards: 42 - Tom Huepenbecker vs. Mayville (9/17/11) Field Goal of 50+ Yards: 52 - Ryan Boutwell vs. Macalester (9/20/97)

Punt of 60+ Yards: 62 - Jordan Rudenick vs. Simpson (9/8/12)

Punt of 70+ Yards: 74 - Shane McClinton vs. St. Thomas (10/5/96)

Opponent Punt Return TD: Ross Yeast, Coe (9/13/08)

Opponent Kick Return TD: H. Bourne-McFarlane, Augsburg (9/15/12)

#### **Individual Defense**

2+ Interceptions: 2 - Jake Forcier vs. Augsburg (9/27/14)

**3+ Interceptions:** 3 - Mike Fabel vs. Concordia (11/15/08)

Interception Return TD: Torey Asao vs. Simpson (9/8/12)

Fumble Return TD: Beau Bachman vs. Hamline (10/5/13)

**3+ Sacks:** 3.0 - Andrew Lonneman vs. Simpson (9/8/12)

#### **Team Rushing**

**200+ Yards:** 204 vs. Carleton (10/4/14) **300+ Yards:** 320 vs. St. Olaf (9/22/12) Fewer Than 100 Yards: 93 vs. Augsburg (9/27/14)

Negative Yards: -6 vs. Bethel (10/16/10) Multiple Players w/100+ Yards: Jeffrey Dubose (131) and Muresuk Mena (116) vs. Hamline (9/29/12)

**4+ Touchdowns:** 4 vs. Carleton (11/9/13) **5+ Touchdowns:** 5 vs. Hamline (10/5/13) **50+ Carries:** 54 vs. St. Thomas (10/11/03) Opponent 200+ Yards: 200 vs. Augsburg (9/27/14)

Opponent 300+ Yards: 302 vs. Concordia (11/10/12)

Opponent Fewer than 100 Yards: 30 vs. Carleton (10/4/14)

Opponent Negative Yards: -16 vs.

Macalester (9/25/99)

#### **Team Passing**

**300+ Yards:** 397 vs. Carleton (10/4/14) **400+ Yards:** 504 vs. Augsburg (9/20/14) Fewer Than 100 Yards: 77 vs. St. Olaf (9/22/12)

30+ Completions: 33 vs. Augsburg (9/20/14)

**50+ Attempts:** 65 - vs. Bethel (11/2/85) Multiple Players w/100+ Receiving Yards: Matt Boyce (166), Gabriel Boyce (107) vs. Carleton (10/4/14)

**4+ Touchdowns:** 4 vs. Carleton (10/4/14) **5+ Touchdowns:** 7 vs. Augsburg (9/27/14) **6+ Touchdowns:** 7 vs. Augsburg (9/27/14) Opponent 300+ Yards: 346 7 vs. Augsburg (9/27/14)

Opponent Fewer Than 100 Yards: 17 vs. Carleton (11/12/11)

#### **Team Scoring**

**40+ Points:** 50 vs. Carleton (10/4/14) **50+ Points:** 50 vs. Carleton (10/4/14) 60+ Points: 66 vs. National Polytechnic

Opponent 40+ Points: 41 vs. Bethel (10/26/13)

Opponent 50+ Points: 59 vs. St. Olaf

Was Shut Out: 10/13/12 vs. Valley City State

**Shut Out Opponent:** 10/4/14 vs. Carleton

#### **Team Offense**

400+ Total Yards: 601 vs. Carleton (10/4/14)

500+ Total Yards: 601 vs. Carleton (10/4/14)

600+ Total Yards: 601 vs. Carleton

(10/4/14)

Fewer Than 100 Total Yards: 97 vs. Bethel (10/16/10)

#### **Team Defense**

Opponent Fewer Than 150 Yards: 58 vs. Carleton (10/4/14)

Opponent More Than 400+ Yards: 418 vs. Bethel (10/26/13)

Opponent More Than 500+ Yards: 546 vs. Augsburg (9/27/14)

#### **Overtime**

Win: 23-20 vs. Saint John's 20T (11/2/13) Loss: 20-27 vs. St. Olaf 2OT (11/8/08)



# **2014 MIAC STATISTICAL LEADERS**

#### **TEAM STATISTICS - TOTAL OFFENSE**

Team	GP	Rush	Pass	Tot./Off.	YPG	Pts.	PPG
Gustavus	5	662	2028	2690	538.0	239	47.8
St. Thomas	4	972	1048	2020	505.0	151	37.8
Augsburg	4	808	1067	1875	468.8	131	32.8
Concordia	5	1078	1074	2152	430.4	162	32.4
Hamline	4	828	849	1677	419.2	119	29.8
Saint John's	5	1132	717	1849	369.8	145	29.0
Bethel	4	695	688	1383	345.8	107	26.8
St. Olaf	5	282	752	1034	206.8	75	15.0
Carleton	5	473	518	991	198.2	40	8.0
	Gustavus St. Thomas Augsburg Concordia Hamline Saint John's Bethel St. Olaf	Gustavus5St. Thomas4Augsburg4Concordia5Hamline4Saint John's5Bethel4St. Olaf5	Gustavus     5     662       St. Thomas     4     972       Augsburg     4     808       Concordia     5     1078       Hamline     4     828       Saint John's     5     1132       Bethel     4     695       St. Olaf     5     282	Gustavus56622028St. Thomas49721048Augsburg48081067Concordia510781074Hamline4828849Saint John's51132717Bethel4695688St. Olaf5282752	Gustavus566220282690St. Thomas497210482020Augsburg480810671875Concordia5107810742152Hamline48288491677Saint John's511327171849Bethel46956881383St. Olaf52827521034	Gustavus566220282690538.0St. Thomas497210482020505.0Augsburg480810671875468.8Concordia5107810742152430.4Hamline48288491677419.2Saint John's511327171849369.8Bethel46956881383345.8St. Olaf52827521034206.8	Gustavus         5         662         2028         2690         538.0         239           St. Thomas         4         972         1048         2020         505.0         151           Augsburg         4         808         1067         1875         468.8         131           Concordia         5         1078         1074         2152         430.4         162           Hamline         4         828         849         1677         419.2         119           Saint John's         5         1132         717         1849         369.8         145           Bethel         4         695         688         1383         345.8         107           St. Olaf         5         282         752         1034         206.8         75

#### **PASSING**

Rk	Name	Team	GP	Comp.	Att.	Pct.	Yds.	Y/G	Y/A	TD	Int.	Long
1	M Hendrick	sGustavus	5	143	179	79.9%	1967	393.4	11.0	24	1	49
2	A Scott	Augsburg	4	82	135	60.7%	1067	266.8	7.9	10	5	92
3	G Neal	Concordia	5	84	134	62.7%	1028	205.6	7.7	6	2	49
4	T Bona	Hamline	4	77	132	58.3%	809	202.2	6.1	7	3	53
5	E Peterson	Bethel	4	54	89	60.7%	653	163.2	7.3	8	2	61
6	M O'Connel	l St. Thomas	4	51	80	63.7%	616	154.0	7.7	4	1	32
7	N Penz	St. Olaf	5	98	160	61.3%	741	148.2	4.6	3	2	39
8	J Gould	St. Thomas	3	29	43	67.4%	394	131.3	9.2	3	2	40
9	N Martin	Saint John's	4	34	52	65.4%	441	110.2	8.5	6	1	49
10	Z Creighton	Carleton	5	35	64	54.7%	366	73.2	5.7	1	4	63

#### RUSHING

Rk	Name	Team	GP	Rush	Yds.	Y/G	Avg.	TD	Long	Fum.	Lost.
1	S Sura	Saint J <mark>ohn'</mark> s	5	129	875	175.0	6.8	8	47	2	1
2	A Duncan	Hamline	4	101	624	156.0	6.2	4	51	TM	
3	A Scott	Augsburg	s4ta	174te	386eg	3196.5 A	15.2tic	60	nf82en	ice1	0
4	J Washington	Augsburg	4	68	368	92.0	5.4	1	26	32-13	5
5	B Marquardt	Bethel	4	55	306	76.5	5.6	1	36	- /	-
6	J Kaiser	St. Thomas	4	44	267	66.8	6.1	5	22	1	1
7	M Klitzke	Bethel	4	42	233	58.2	5.5	3	31	7-0	-
8	C Madden	Carleton	5	65	280	56.0	4.3	3	50	1	0
9	M O'Connell	St. Thomas	4	36	216	54.0	6.0	1	30	-	-
10	B Braddock	St. Thomas	4	38	200	50.0	5.3	3	20	-	-

#### **RECEIVING**

Rk	Name	Team	GP	Rec.	Rec./G	Yds.	Y/G	Avg.	TD	Lg.
1	M Boyce	Gustavus	5	44	8.8	725	145.0	16.5	11	49
2	G Boyce	Gustavus	5	45	9.0	574	114.8	12.8	5	49
3	H Friesen	Augsburg	4	26	6.5	385	96.2	14.8	3	92
4	J Baune	Concordia	5	33	6.6	428	85.6	13.0	5	49
5	J Sonnenfeld	Augsburg	4	22	5.5	308	77.0	14.0	4	74
6	B Marquardt	Bethel	4	18	4.5	242	60.5	13.4	4	61
7	C Dowdle	St. Thomas	4	15	3.8	217	54.2	14.5	3	27
8	P Sherman	Hamline	4	17	4.2	214	53.5	12.6	2	53
9	G Buchner	Gustavus	5	17	3.4	262	52.4	15.4	0	44
10	J Reinhardt	St. Olaf	5	34	6.8	255	51.0	7.5	1	26

**TEAM STATISTICS - DEFENSE** 



# **2014 MIAC STATISTICAL LEADERS**

	Name GP		Pts.	Yds./G	Dace	V/G E	Rush Y/G	Tkl./G	INT	Eum E	Rec Sack	TD
1	Concordia GP	4	12.5	50	262.2	208.5	53.8	56.0	2	4	8	0
2	Bethel	3	12.5	38	241.0	175.3	65.7	62.3	3	3	7	0
3	Saint John's	4	13.0	52	337.5	189.8	147.8	65.0	6	4	6	0
4	St. Thomas	3	13.7	41	301.7	175.3	126.3	71.3	2	2	5	1
		<b>4</b>	19.0	<b>76</b>	339.2	204.5	126.3 134.8	71.3 <b>78.2</b>	∠ 7	0	9	1
5	Gustavus	<b>4</b>								4	<b>9</b> 7	
6	Hamline	3	22.3	67	333.3	237.3	96.0	63.7	2			0
7	Carleton	4	27.8		368.5	184.0	184.5	69.8	4	3	6	0
8	St. Olaf	4	32.2		420.8	187.5	233.2	79.0	2	1	4	0
9	Augsburg	4	38.5	154	419.5	318.5	101.0	69.0	4	3	5	0
KICK	ING						1377					
Rk	Name	Team	GP	FGM	FGA	Pct.	Lg.	XPM	XPA	PCT	Pts.	
1	T Schleusener	Gustavus	5	1	4	25%	26	30	34	88%		
2	B Wagner	Concordia		5	6	83%	42	17	18	94%		
3	A Johnson	Saint John		4	5	80%	38	19	19	100%		
4	P Graupner	St. Thoma		1	4	25%	36	17	17	100%		
5	F Coughlin	Hamline	4	3	5	60%	30	10	11	91%		
5 5	B Oliver	Augsburg		4	4	100%	39	7	12	58%		
7	B Davis	Carleton	5	3	4	75%	42	8	8	100%		
8	N Van Loon	Bethel	4	1	2	50%	30	11	14	79%		
9	E Coughlin	St. Olaf	5	2	4	50%	23	4	5	80%		
10	A O'Reilly	Bethel	1	Ó	1	0%	0	3	3	100%		
10	A O Rellly	Detriei	1	O	'	0 70	O	3	3	100%	5	
PUNT	ING											
Rk	Name	Team	GP	Punt	Yds.	Avg.	Lg.	in20	FC	TB	Blk.	
1	E Williams	Carleton	5	28	1070	38.2	59	7	4	1	1	
2	G Toomey	Saint John		23	825	35.9	49	13	6	2	0	
3	P Peterson	Bethel	4					3				
3	P Peterson K Johnson	Beth <mark>el</mark> Hamline	4	15	529	35.3	46	3	5	0	2	
3 4	K Johnson	Ham <mark>line</mark>	4	15 20	529 685	35.3 34.2	46 48	3		0 1 0	2 1 1	
3		Ham <mark>line</mark> St. Olaf	4 5	15 20 32	529 685 996	35.3 34.2 31.1	46 48 58	3 3 5	5 3 4	0	2 1 1	
3 4 5 <b>RETU</b>	K Johnson E Coughlin	Ham <mark>line</mark> St. Olaf Minne	4 5	15 20 32 Interd	529 685 996	35.3 34.2 31.1 ate A	46 48 58 bletic	3 3 5 Confer	5 3 04 ence	0 1 0	2 1 1	
3 4 5 <b>RETU</b> <b>Rk</b>	K Johnson E Coughlin JRNS Name	Ham <mark>line</mark> St. Olaf Minne Team	4 5 SOTA KR	15 20 32 Interd Yds.	529 685 996 collegi Avg.	35.3 34.2 31.1 ate A	46 48 58 thletic ( Lg. 1	3 3 5 Confer PR Yds.	5 3 4	0 1 0	2 1 1	
3 4 5 <b>RETU</b> <u>Rk</u> 1	K Johnson E Coughlin JRNS Name E Clark	Ham <mark>line</mark> St. Olaf  Team Saint John	4 5 <b>KR</b> n's 7	15 20 32 Interest Yds. 270	529 685 996 collegi Avg. 38.6	35.3 34.2 31.1 ate Ate TD	46 48 58 58 6 Lg. 1	Sonfer PR Yds.	5 3 04 ence Avg.	0 1 0 M	2 1 1 Lg.	
3 4 5 <b>RETU</b> <b>Rk</b> 1 2	K Johnson E Coughlin JRNS Name E Clark C Madden	Hamline St. Olaf  Team Saint John Carleton	4 5 <b>KR</b> n's 7 11	15 20 32 Interc Yds. 270 310	529 685 996 <b>Collegi</b> <b>Avg.</b> 38.6 28.2	35.3 34.2 31.1 ate A TD	46 48 58 58 62	3 3 5 Confer PR Yds.	5 3 04 ence	0 1 0	2 1 1	
3 4 5 <b>RETU</b> <b>Rk</b> 1 2 3	K Johnson E Coughlin URNS Name E Clark C Madden H Adam	Hamline St. Olaf  Team Saint John Carleton Hamline	4 5 <b>KR</b> n's 7 11 11	15 20 32 Interoved 270 310 236	529 685 996 <b>Collegi</b> <b>Avg.</b> 38.6 28.2 21.5	35.3 34.2 31.1 ate A TD	46 48 58 Metric ( Lg. 1 87 62 51	3 3 5 Confer PR Yds.  2 64 	5 3 4 ence Avg. - 32.0	0 1 0 M	2 1 1 Lg. - 61	
3 4 5 <b>RETU</b> <b>Rk</b> 1 2 3 4	K Johnson E Coughlin  IRNS Name E Clark C Madden H Adam D Saline	Hamline St. Olaf  Team Saint John Carleton Hamline Carleton	4 5 <b>KR</b> n's 7 11 11 9	15 20 32 Interoved	529 685 996 collegi Avg. 38.6 28.2 21.5 19.6	35.3 34.2 31.1 ate A TD 1 0 0	46 48 58 10 10 10 10 10 10 10 10 10 10 10 10 10	3 3 5 Confer PR Yds.  2 64 1	5 3 4 ence Avg. - 32.0 - 17.0	0 1 0 M TD	2 1 1 <b>Lg.</b> - 61 - 17	
3 4 5 <b>RETU</b> <b>Rk</b> 1 2 3 4 5	K Johnson E Coughlin  IRNS Name E Clark C Madden H Adam D Saline T Peterson	Team Saint John Carleton Hamline Carleton St. Olaf	4 5 <b>KR</b> n's 7 11 11 9	15 20 32 Interc Yds. 270 310 236 176 230	529 685 996 collegi Avg. 38.6 28.2 21.5 19.6 19.2	35.3 34.2 31.1 ate A TD 1 0 0 0	46 48 58 58 <b>Lg.</b> 87 62 51 37 37	3 3 5 Confer PR Yds.  2 64  1 17 3 33	5 3 4 ence Avg. - 32.0 - 17.0 11.0	0 1 0 TD - 0 0	2 1 1 <b>Lg.</b> - 61 - 17 16	
3 4 5 <b>RETU</b> <b>Rk</b> 1 2 3 4 5 6	K Johnson E Coughlin  IRNS Name E Clark C Madden H Adam D Saline T Peterson G Boyce	Team Saint John Carleton Hamline Carleton St. Olaf Gustavus	4 5 <b>KR</b> n's 7 11 11 9 12 8	15 20 32 Interc Yds. 270 310 236 176 230 146	529 685 996 collegi Avg. 38.6 28.2 21.5 19.6 19.2 18.2	35.3 34.2 31.1 <b>TD</b> 1 0 0 0	46 48 58 <b>Lg.</b> 87 62 51 37 37 37 32	3 3 5 Confer PR Yds.  2 64 1	5 3 4 ence Avg. - 32.0 - 17.0	0 1 0 M TD	2 1 1 <b>Lg.</b> - 61 - 17	
3 4 5 <b>RETU</b> <b>Rk</b> 1 2 3 4 5 6 7	K Johnson E Coughlin  IRNS Name E Clark C Madden H Adam D Saline T Peterson G Boyce B Marquardt	Team Saint John Carleton Hamline Carleton St. Olaf Gustavus Bethel	4 5 KR n's 7 11 11 9 12 8 5	15 20 32 Interce Yds. 270 310 236 176 230 146 89	529 685 996 collegi Avg. 38.6 28.2 21.5 19.6 19.2 18.2 17.8	35.3 34.2 31.1 <b>TD</b> 1 0 0 0 0 0 0	46 48 58 62 51 37 37 32 31	3 3 5 Confer PR Yds.  2 64  1 17 3 33	5 3 4 ence Avg. - 32.0 - 17.0 11.0	0 1 0 TD - 0 0	2 1 1 <b>Lg.</b> - 61 - 17 16	
3 4 5 <b>RETU</b> <b>Rk</b> 1 2 3 4 5 6 7 8	K Johnson E Coughlin  JRNS Name E Clark C Madden H Adam D Saline T Peterson G Boyce B Marquardt J Gilliland	Team Saint John Carleton Hamline Carleton St. Olaf Gustavus Bethel St. Thoma	4 5 KR n's 7 11 11 9 12 8 5	15 20 32 Interce Yds. 270 310 236 176 230 146 89 104	529 685 996 <b>Avg.</b> 38.6 28.2 21.5 19.6 19.2 17.8 17.3	35.3 34.2 31.1 TD 1 0 0 0 0 0	46 48 58 62 51 37 37 32 31 34	3 3 5 Confer PR Yds.  2 64  1 17 3 33 8 97	5 3 4 ence Avg. - 32.0 - 17.0 11.0	0 1 0 TD - 0 0	2 1 1 <b>Lg.</b> - 61 - 17 16	
3 4 5 <b>RETU</b> <b>Rk</b> 1 2 3 4 5 6 7 8 9	K Johnson E Coughlin  PRNS Name E Clark C Madden H Adam D Saline T Peterson G Boyce B Marquardt J Gilliland A Nelson	Team Saint John Carleton Hamline Carleton St. Olaf Gustavus Bethel St. Thoma St. Olaf	4 5 KR n's 7 11 11 9 12 8 5 as 6 17	15 20 32 Intercy Yds. 270 310 236 176 230 146 89 104 256	529 685 996 <b>Avg.</b> 38.6 28.2 21.5 19.6 19.2 17.8 17.3 15.1	35.3 34.2 31.1 TD 1 0 0 0 0 0	87 62 51 37 37 32 31 34 30	3 3 5 Confer PR Yds.  2 64  1 17 3 33 8 97	5 3 4 ence Avg. - 32.0 - 17.0 11.0	0 1 0 TD - 0 0	2 1 1 <b>Lg.</b> - 61 - 17 16	
3 4 5 <b>RETU</b> <b>Rk</b> 1 2 3 4 5 6 7 8	K Johnson E Coughlin  JRNS Name E Clark C Madden H Adam D Saline T Peterson G Boyce B Marquardt J Gilliland	Team Saint John Carleton Hamline Carleton St. Olaf Gustavus Bethel St. Thoma	4 5 KR n's 7 11 11 9 12 8 5 as 6 17	15 20 32 Interce Yds. 270 310 236 176 230 146 89 104	529 685 996 <b>Avg.</b> 38.6 28.2 21.5 19.6 19.2 17.8 17.3	35.3 34.2 31.1 TD 1 0 0 0 0 0	46 48 58 62 51 37 37 32 31 34	3 3 5 Confer PR Yds.  2 64  1 17 3 33 8 97	5 3 4 ence Avg. - 32.0 - 17.0 11.0	0 1 0 TD - 0 0	2 1 1 <b>Lg.</b> - 61 - 17 16	
3 4 5 <b>RETU</b> <b>Rk</b> 1 2 3 4 5 6 7 8 9 10	K Johnson E Coughlin  PRNS Name  E Clark C Madden H Adam D Saline T Peterson G Boyce B Marquardt J Gilliland A Nelson I Malone	Team Saint John Carleton Hamline Carleton St. Olaf Gustavus Bethel St. Thoma St. Olaf	4 5 KR n's 7 11 11 9 12 8 5 as 6 17	15 20 32 Intercy Yds. 270 310 236 176 230 146 89 104 256	529 685 996 <b>Avg.</b> 38.6 28.2 21.5 19.6 19.2 17.8 17.3 15.1	35.3 34.2 31.1 TD 1 0 0 0 0 0	87 62 51 37 37 32 31 34 30	3 3 5 Confer PR Yds.  2 64  1 17 3 33 8 97	5 3 4 ence Avg. - 32.0 - 17.0 11.0	0 1 0 TD - 0 0	2 1 1 <b>Lg.</b> - 61 - 17 16	
3 4 5 <b>RETU</b> <b>Rk</b> 1 2 3 4 5 6 7 8 9 10 <b>DEFE</b>	K Johnson E Coughlin  JRNS Name E Clark C Madden H Adam D Saline T Peterson G Boyce B Marquardt J Gilliland A Nelson I Malone	Team Saint John Carleton Hamline Carleton St. Olaf Gustavus Bethel St. Thoma St. Olaf Augsburg	4 5 KR n's 7 11 11 9 12 8 5 is 6 17 11	15 20 32 Interest Yds. 270 310 236 176 230 146 89 104 256 163	529 685 996 20llegi Avg. 38.6 28.2 21.5 19.6 19.2 17.8 17.3 15.1 14.8	35.3 34.2 31.1 ate A TD 1 0 0 0 0 0 0	87 62 51 37 37 32 31 34 30 24	3 3 5 Confer PR Yds.  2 64  1 17 3 33 8 97 	5 3 4 - 32.0 - 17.0 11.0 12.1	O 1 O O O O O O O O O O O O O O O O O O	2 1 1 1 Lg. - 61 - 17 16 52 - - -	Davin Dile
3 4 5 <b>RETU</b> <b>Rk</b> 1 2 3 4 5 6 7 8 9 10 <b>DEFE</b> <b>Rk</b>	K Johnson E Coughlin  JRNS Name E Clark C Madden H Adam D Saline T Peterson G Boyce B Marquardt J Gilliland A Nelson I Malone  ENSE Name	Team Saint John Carleton Hamline Carleton St. Olaf Gustavus Bethel St. Thoma St. Olaf Augsburg Team	4 5 KR n's 7 11 11 9 12 8 5 18 6 17 11	15 20 32 Interce Yds. 270 310 236 176 230 146 89 104 256 163	529 685 996 collegi Avg. 38.6 28.2 21.5 19.6 19.2 18.2 17.8 17.3 15.1 14.8	35.3 34.2 31.1 ate A TD 0 0 0 0 0 0	46 48 58 62 51 37 37 32 31 34 30 24	3 3 5 Confer PR Yds. 2 64 1 1 17 3 33 8 97 	5 3 4 - 32.0 - 17.0 11.0 12.1	O 1 O O O O O O O O O O O O O O O O O O	2 1 1 <b>Lg.</b> - 61 - 17 16	Brup Blk.
3 4 5 <b>RETU Rk</b> 1 2 3 4 5 6 7 8 9 10 <b>DEFE Rk</b>	K Johnson E Coughlin  JRNS Name E Clark C Madden H Adam D Saline T Peterson G Boyce B Marquardt J Gilliland A Nelson I Malone  ENSE Name C Hanson	Team Saint John Carleton Hamline Carleton St. Olaf Gustavus Bethel St. Thoma St. Olaf Augsburg  Team Saint John	4 5 KR n's 7 11 11 9 12 8 5 17 11 11	15 20 32 Interv Yds. 270 310 236 176 230 146 89 104 256 163 Tkl. Ast 22 17	529 685 996 <b>Collegi</b> <b>Avg.</b> 38.6 28.2 21.5 19.6 19.2 17.8 17.3 15.1 14.8	35.3 34.2 31.1 ate A TD 0 0 0 0 0 0 0 0 0 0 0 0 0	46 48 58 58 62 51 37 37 32 31 34 30 24	3 3 5 Confer PR Yds. 2 64 1 1 17 3 33 8 97 	5 3 4 - 32.0 - 17.0 11.0 12.1	TD - 0 0 0 0	2 1 1 1 Lg. - 61 - 17 16 52 - - -	
3 4 5 <b>RETU</b> <b>Rk</b> 1 2 3 4 5 6 7 8 9 10 <b>DEFE</b> <b>Rk</b> 1 2	K Johnson E Coughlin  JRNS Name E Clark C Madden H Adam D Saline T Peterson G Boyce B Marquardt J Gilliland A Nelson I Malone  ENSE Name C Hanson D Cook	Team Saint John Carleton Hamline Carleton St. Olaf Gustavus Bethel St. Thoma St. Olaf Augsburg  Team Saint Joh Carleton	4 5 KR n's 7 11 11 9 12 8 5 17 11 11 FP n's 5 5	15 20 32 Interv Yds. 270 310 236 176 230 146 89 104 256 163 Tkl. Ast 22 17 17 21	529 685 996 collegi Avg. 38.6 28.2 21.5 19.6 19.2 17.8 17.3 15.1 14.8	35.3 34.2 31.1 ate A TD 1 0 0 0 0 0 0 0 0	46 48 58 58 62 51 37 37 32 31 34 30 24 6ck. Yds.	3 3 5 Confer PR Yds. 2 64 1 1 17 3 33 8 97 	5 3 4 ence Avg. - 32.0 17.0 11.0 12.1 - - - - - - - - 17.0 11.0 12.1	O 1 O O O O O O O O O O O O O O O O O O	2 1 1 1 Lg. - 61 - 17 16 52 - - -	 2 -
3 4 5 <b>RETU</b> <b>Rk</b> 1 2 3 4 5 6 7 8 9 10 <b>DEFE</b> <b>Rk</b> 1 2	K Johnson E Coughlin  JRNS Name E Clark C Madden H Adam D Saline T Peterson G Boyce B Marquardt J Gilliland A Nelson I Malone  ENSE Name C Hanson D Cook C Foley	Team Saint John Carleton Hamline Carleton St. Olaf Gustavus Bethel St. Thoma St. Olaf Augsburg  Team Saint John Carleton St. Olaf	4 5 KR n's 7 11 11 9 12 8 5 17 11 11 <b>FP</b> n's 5 5	15 20 32 Interest Yds. 270 310 236 176 230 146 89 104 256 163 Tkl. Ast 22 17 17 21 22 16	529 685 996 38.6 28.2 21.5 19.6 19.2 18.2 17.8 17.3 15.1 14.8	35.3 34.2 31.1 ate A TD 0 0 0 0 0 0 0 0 0 0 0 0 0	46 48 58 87 62 51 37 37 32 31 34 30 24 6ck. Yds.	3 3 5 Confer PR Yds. 	5 3 4 - 32.0 - 17.0 11.0 12.1 - - - - - 17.0 11.0 12.1 - - - - - - - - - - - - - - - - - - -	TD - 0 0 0 0	2 1 1 1 Lg. - 61 - 17 16 52 - - - - -	 2 - 1 1
3 4 5 <b>RETU</b> <b>Rk</b> 1 2 3 4 5 6 7 8 9 10 <b>DEFE</b> <b>Rk</b> 1 2 2 2	K Johnson E Coughlin  JRNS Name E Clark C Madden H Adam D Saline T Peterson G Boyce B Marquardt J Gilliland A Nelson I Malone  ENSE Name C Hanson D Cook C Foley M Heflin	Team Saint John Carleton Hamline Carleton St. Olaf Gustavus Bethel St. Thoma St. Olaf Augsburg  Team Saint Joh Carleton St. Olaf Carleton St. Olaf Carleton	4 5 KR N's 7 11 11 9 12 8 5 6 17 11 FP n's 5 5 5 5 5 5	15 20 32 Interest Yds. 270 310 236 176 230 146 89 104 256 163 Tkl. Ast 22 17 17 21 22 16 18 20	529 685 996 38.6 28.2 21.5 19.6 19.2 18.2 17.3 15.1 14.8 <b>Tot. T</b>	35.3 34.2 31.1 ate A TD 0 0 0 0 0 0 0 0 0 0 0 0 0	46 48 58 87 62 51 37 32 31 34 30 24 6ck. Yds.	3 3 5 PR Yds. 2 64 1 1 17 3 33 8 97 	5 3 4 ence Avg. - 32.0 17.0 11.0 12.1 - - - - - - - 1 - - - - - - - - - - -	TD - 0 0 0 0	2 1 1 1 Lg. - 61 - 17 16 52 - - - - - - 1	 2 -
3 4 5 <b>RETU</b> <b>Rk</b> 1 2 3 4 5 6 7 8 9 10 <b>DEFE</b> <b>Rk</b> 1 2 2 2 5	K Johnson E Coughlin  JRNS Name E Clark C Madden H Adam D Saline T Peterson G Boyce B Marquardt J Gilliland A Nelson I Malone  ENSE Name C Hanson D Cook C Foley M Heflin Z Heinrich	Team Saint John Carleton Hamline Carleton St. Olaf Gustavus Bethel St. Thoma St. Olaf Augsburg  Team Saint Joh Carleton St. Olaf Carleton Carleton Carleton	4 5 KR N's 7 11 11 9 12 8 5 6 17 11 FP n's 5 5 5 5 4	15 20 32 Interest Yds. 270 310 236 176 230 146 89 104 256 163 Tkl. Ast 22 17 17 21 22 16 18 20 19 18	529 685 996 38.6 28.2 21.5 19.6 19.2 18.2 17.3 15.1 14.8 <b>Tot. T</b> 39 38 38 38 38	35.3 34.2 31.1 ate A TD 1 0 0 0 0 0 0 0 0 0 0 0 0 0 0 0 0 0 0	46 48 58 87 62 51 37 37 32 31 34 30 24 6ck. Yds.  0.5 4 2 8 1.5 11	3 3 5 Confer PR Yds. 	5 3 4 - 32.0 - 17.0 11.0 12.1 - - - - - 1 - 1 - 1 - 2 -	TD - 0 0 0 0	2 1 1 1 Lg. - 61 - 17 16 52 - - - - -	2 - 1 1 1 1 1 -
3 4 5 <b>RETU</b> <b>Rk</b> 1 2 3 4 5 6 7 8 9 10 <b>DEFE</b> <b>Rk</b> 1 2 2 2 5 5	K Johnson E Coughlin  JRNS Name E Clark C Madden H Adam D Saline T Peterson G Boyce B Marquardt J Gilliland A Nelson I Malone  ENSE Name C Hanson D Cook C Foley M Heflin Z Heinrich A Hill	Team Saint John Carleton Hamline Carleton St. Olaf Gustavus Bethel St. Thoma St. Olaf Augsburg  Team Saint Joh Carleton St. Olaf Carleton Hamline	4 5 KR n's 7 11 11 9 12 8 5 6 17 11 FP n's 5 5 5 4 4	15 20 32 <b>Interest</b> <b>Yds.</b> 270 310 236 176 230 146 89 104 256 163 <b>Tkl. Ast</b> 22 17 17 21 22 16 18 20 19 18 21 16	529 685 996 38.6 28.2 21.5 19.6 19.2 17.8 17.3 15.1 14.8 <b>Tot. T</b> 39 38 38 38 37 37	35.3 34.2 31.1 ate A TD 0 0 0 0 0 0 0 0 0 0 0 0 0 0 0 0 0 0	46 48 58 87 62 51 37 32 31 34 30 24 6ck. Yds.	3 3 5 PR Yds. 	5 3 4 - 32.0 - 17.0 11.0 12.1 - - - - - 1 - 1 - 1 - 2 - -	TD - 0 0 0 0	2 1 1 1 Lg. - 61 - 17 16 52 - - - - - - 1	 2 - 1 1 1 1 1 - 3 -
3 4 5 5 <b>RETU Rk</b> 1 2 3 4 5 6 7 8 9 10 <b>DEFE Rk</b> 1 2 2 2 5 5 5 5	K Johnson E Coughlin  PRNS Name E Clark C Madden H Adam D Saline T Peterson G Boyce B Marquardt J Gilliland A Nelson I Malone  ENSE Name C Hanson D Cook C Foley M Heflin Z Heinrich A Hill A Polk	Team Saint John Carleton Hamline Carleton St. Olaf Gustavus Bethel St. Thoma St. Olaf Augsburg  Team Saint Joh Carleton St. Olaf Carleton Carleton Carleton Hamline Carleton	4 5 KR N's 7 11 11 9 12 8 5 6 17 11 FP n's 5 5 5 4 4 5	15 20 32 Interest Yds. 270 310 236 176 230 146 89 104 256 163 Tkl. Ast 22 17 17 21 22 16 18 20 19 18 21 16 23 14	529 685 996 38.6 28.2 21.5 19.6 19.2 18.2 17.8 17.3 15.1 14.8 39 38 38 38 37 37 37	35.3 34.2 31.1 ate A TD 0 0 0 0 0 0 0 0 0 0 0 0 0 0 0 0 0 0	46 48 58 87 62 51 37 37 32 31 34 30 24 6ck. Yds.  0.5 4 2 8 1.5 11	7 3 3 3 5 5 5 6 6 6 7 7 7 7 7 1.5 2 6 7 7 7 7 7 7 7 7 7 7 7 7 1.5 2 7 7 7 7 7 7 7 7 7 7 7 7 7 7 7 7 7 7	5 3 4 - 32.0 - 17.0 11.0 12.1 - - - - 1 - 1 - 1 - 2 - -	TD - 0 0 0 0	2 1 1 1 Lg. - 61 - 17 16 52 - - - - - - 1	2 - 1 1 1 1 1 -
3 4 5 5 <b>RETU Rk</b> 1 2 3 4 5 6 7 8 9 10 <b>DEFE Rk</b> 1 2 2 2 5 5 5 5 5 5	K Johnson E Coughlin  PRNS Name E Clark C Madden H Adam D Saline T Peterson G Boyce B Marquardt J Gilliland A Nelson I Malone  ENSE Name C Hanson D Cook C Foley M Heflin Z Heinrich A Hill A Polk S Walsh	Team Saint John Carleton Hamline Carleton St. Olaf Gustavus Bethel St. Thoma St. Olaf Augsburg  Team Saint Joh Carleton St. Olaf Carleton Carleton Carleton Hamline Carleton St. Olaf	4 5 KR N's 7 11 11 9 12 8 5 6 17 11 FP n's 5 5 5 4 4 5 5	15 20 32 Interest Yds. 270 310 236 176 230 146 89 104 256 163 Tkl. Ast 22 17 17 21 22 16 18 20 19 18 21 16 23 14 19 18	529 685 996 38.6 28.2 21.5 19.6 19.2 17.8 17.3 15.1 14.8 39 38 38 38 37 37 37	35.3 34.2 31.1 ate A TD 0 0 0 0 0 0 0 0 0 0 0 0 0 0 0 0 0 0	46 48 58 87 62 51 37 37 32 31 34 30 24 5ck. Yds.	3 3 5 Confer PR Yds. 2 2 64 1 1 17 3 33 8 97 	5 3 4 - 32.0 - 17.0 11.0 12.1 - - - - - 1 - 1 - 1 - 2 - -	TD - 0 0 0 0	2 1 1 1 Lg. - 61 - 17 16 52 - - - - - - 1	 2 - 1 1 1 1 1 - 3 -
3 4 5 5 <b>RETU Rk</b> 1 2 3 4 5 6 7 8 9 10 <b>DEFE Rk</b> 1 2 2 2 5 5 5 5	K Johnson E Coughlin  PRNS Name E Clark C Madden H Adam D Saline T Peterson G Boyce B Marquardt J Gilliland A Nelson I Malone  ENSE Name C Hanson D Cook C Foley M Heflin Z Heinrich A Hill A Polk	Team Saint John Carleton Hamline Carleton St. Olaf Gustavus Bethel St. Thoma St. Olaf Augsburg  Team Saint Joh Carleton St. Olaf Carleton Carleton Carleton Hamline Carleton	4 5 KR N's 7 11 11 9 12 8 5 6 17 11 FP n's 5 5 5 4 4 5	15 20 32 Interest Yds. 270 310 236 176 230 146 89 104 256 163 Tkl. Ast 22 17 17 21 22 16 18 20 19 18 21 16 23 14	529 685 996 38.6 28.2 21.5 19.6 19.2 18.2 17.8 17.3 15.1 14.8 39 38 38 38 37 37 37	35.3 34.2 31.1 ate A TD 0 0 0 0 0 0 0 0 0 0 0 0 0 0 0 0 0 0	46 48 58 87 62 51 37 37 32 31 34 30 24 6ck. Yds.  0.5 4 2 8 1.5 11	7 3 3 3 5 5 5 6 6 6 7 7 7 7 7 1.5 2 6 7 7 7 7 7 7 7 7 7 7 7 7 1.5 2 7 7 7 7 7 7 7 7 7 7 7 7 7 7 7 7 7 7	5 3 4 - 32.0 - 17.0 11.0 12.1 - - - - 1 - 1 - 1 - 2 - -	TD - 0 0 0 0	2 1 1 1 Lg. - 61 - 17 16 52 - - - - - - 1	 2 - 1 1 1 1 1 - 3 -



# Golden Gustie Football Gustavus Adolphus Combined Team Statistics (as of Oct 07, 2014) All games

			All galli	<b>C</b> 3				
9/13/2014 at Lake * Sep 20, 2014 HAMLIN * 09/27/14 at Augs	ent N COLLEGE Forest College NE UNIVERSITY burg College TON COLLEGE	Score W 44-17 W 42-9 W 48-19 W 55-31 W 50-0	Att. 2417 1050 2273 2257 3196	Record: All games Conference Non-Conference Team Statistics	Overall 5-0 3-0 2-0	Home 3-0 2-0 1-0	Away 2-0 1-0 1-0	Neutral 0-0 0-0 0-0 0-0
Leeland Lauti Mitch Hendricks Sam Lundberg Aaron Peterson Drew Fredericksen David Cliett Gabriel Boyce TEAM Total Opponents  Passing Mitch Hendricks Sam Lundberg Total	5 57 228 14 2 3 30 175 4 1 4 31 132 13 1 5 20 143 49 4 5 31 5 1 1 4 22 0 2 21 0 2 2 1 0 2 2 1 0 2 2 5 15 0 5 2 4 0 4 3 0 24 5 5 198 743 174 5 9 effic comp-att-int 5 193 1 8-11-0 5 209.76 151-190-1	net avg td lg 214 3.8 2 36 71 5.7 2 21 19 3.8 1 15 26 5.2 1 27 22 5.5 0 8 21 10.5 0 18 15 3.0 1 20 24 4.0 0 0 62 4.2 9 61 669 2.9 5 42  pct yds td 79.9 1967 24 72.7 61 0 79.5 2028 24	42.8 57.0 529.8 18.8 6.5 22.0 6.7.5 6.8 6.0 132.4 113.8 19 avg/g 49 393.4 14 15.2 49 405.6	FIRST DOWNS Rushing Passing Penalty RUSHING YARDAGI Rushing Attempts Average Per Rush Average Per Game TDs Rushing PASSING YARDAGE Comp-Att-Int Average Per Pass Average Per Catch Average Per Came TDs Passing TOTAL OFFENSE Average Per Play		151-1	139 37 96 6 662 159 4.2 132.4 9 2028 90-1 10.7 13.4 105.6 24 2690 7.7	84 35 39 10 569 198 2.9 113.8 5 846 77-140-7 6.0 11.0 169.2 5 1415
Receiving Gabriel Boyce Matt Boyce George Buchner Dail/On Poole Harrison Feldcamp Luke Martinez Jake Douglas Hunter Johnson Jordan Sorensen Drew Fredericksen Leeland Lauti Spencer Chinelly	5 107.55 77-140-7  p no. yds avg 5 45 574 12.8 5 44 725 16.5 5 17 262 15.4 5 11 143 13.0 5 10 104 10.4 3 7 56 8.0 5 5 32 6.4 5 5 32 6.4 5 5 3 33 11.0 5 3 2 45 22.5 4 2 9 4.5 2 1 8 8.0 5 151 2028 13.4 5 77 846 11.0  fg pct. 01-19 20-29 1-4 25.0 0-0 1-1		74 169.2 0-99 lg blk 0-0 26 0	Average Per Game KICK RETURNS: #-YP PUNT RETURNS: #-YA FUMBLES-LOST PENALTIES-Yards PUNTS-AVG TIME OF POSSESSI 3RD-DOWN Convers 4TH-DOWN Convers Jake Forcier Xavier Fust Anthony Boyce Michael Hintze Nick Frandsen	Yards rds ON/Game sions	16 13 7 36 16 2	538.0 5-285 3-106 7-164 9-4 3-403 40.4 28:18 11/56 2/4 ttl lg 0 9 0 78 0 12 0 5 0 54	283.0 26-599 3-8 1-0 4-1 26-204 34-34.9 31:42 29/79 5/10
Thomas Schleusener Gabriel Boyce DaiVon Poole Luke Martinez Harrison Feldcamp Mitch Hendricks Jordan Sorensen Sam Lundberg Hunter Johnson David Cliett Michael Hintze Leeland Lauti Jake Douglas Drew Fredericksen Nick Frandsen Total	td fg kick rus 11	AT rcv pass dxp	- 24 - 12 - 12 - 12 - 6 - 6 - 6 - 6 - 6 - 6 - 6 - 6 - 6 - 6	Punting Thomas Schleusener Punt Returns Gabriel Boyce George Buchner TEAM Michael Hintze Total Opponents  Kick Returns Gabriel Boyce Matt Boyce Hunter Johnson Zach Burrington Nick Frandsen Total Opponents		97 12.1 -5 -1.7 -2 -2.0 16 16.0 106 8.2 8 2.7 yds avg 146 18.2	tb fc 3 1  td lg 0 52 0 0 16 0 52 0 8  td lg 0 32 0 19 0 15 0 34 0 21 0 34 0 51	<b>i20 50+ blk</b> 5 2 0
Opponents		23 0 76		All Purpose Gabriel Boyce Matt Boyce DaiVon Poole George Buchner Luke Martinez Total Opponents	4 0 0 5 214 0 0 3 171 5 662 2	574 97 14		total         avg/g           821         164.2           767         153.4           357         71.4           257         51.4           227         75.7           3245         649.0           2022         404.4



# Golden Gustie Football Gustavus Adolphus Overall Team Statistics (as of Oct 07, 2014) All games

Team Statistics	GAC	OPP
SCORING	239	76
Points Per Game	47.8	15.2
FIRST DOWNS	139	84
Rushing	37	35
Passing	96	39
Penalty	6	10
RUSHING YARDAGE	662	569
Yards gained rushing	771	743
Yards lost rushing	109	174
Rushing Attempts	159	198
Average Per Rush	4.2	2.9
Average Per Game	132.4	113.8
TDs Rushing	9	5
PASSING YARDAGE	2028	846
Comp-Att-Int	151-190-1	77-140-7
Average Per Pass	10.7	6.0
Average Per Catch	13.4	11.0
Average Per Game	405.6	169.2
TDs Passing	24	5
TOTAL OFFENSE	2690	1415
Total Plays	349	338
Average Per Play	7.7	4.2
Average Per Game	538.0	283.0
KICK RETURNS: #-Yards	16-285	26-599
PUNT RETURNS: #-Yards	13-106	3-8
INT RETURNS: #-Yards	7-164	1-0
KICK RETURN AVERAGE	17.8	23.0
PUNT RETURN AVERAGE	8.2	2.7
INT RETURN AVERAGE	23.4	0.0
FUMBLES-LOST	9-4	4-1
PENALTIES-Yards	36-403	26-204
Average Per Game	80.6	40.8
PUNTS-Yards	<b>16</b> -646	34-1186
Average Per Punt	40.4	34.9
Net punt average	<mark>3</mark> 6.1	31.2
KICKOFFS-Yards	38-2322	20-957
Average Per Kick	61.1	47.8
Net kick average	53.0	33.6
TIME OF POSSE <mark>SSION/</mark> Game	28:18	31:42
3RD-DOWN Conversions	31/56	29/79
3rd-Down Pct	55%	37%
4TH-DOWN Conversions	2/4	5/10
4th-Down Pct	50%	50%
SACKS BY-Yards	15-109	6-37
MISC YARDS	0	0
TOUCHDOWNS SCORED	34	10
FIELD GOALS-ATTEMPTS	1-4	3-3
ON-SIDE KICKS	0-0	0-0
RED-ZONE SCORES	(22-24) 92%	(10-12) 83%
RED-ZONE TOUCHDOWNS	(21-24) 88%	(8-12) 67%
PAT-ATTEMPTS	(30-34) 88%	(5-7) 71%
ATTENDANCE	7886	3307
Games/Avg Per Game	3/2629	2/1654
Neutral Site Games		0/0

Score by Quarters	1st	2nd	3rd	4th	ОТ	Total
Gustavus Adolphus	62	71	57	49	0	239
Opponents	13	29	13	21	0	76



# Golden Gustie Football Gustavus Adolphus Overall Individual Statistics (as of Oct 07, 2014) All games

Rushing	gp	att		loss	net	avg	td	lg	avg	
DaiVon Poole	5	57	228	14	214	3.8	2	36	42	
Luke Martinez	3	30	175	4	171	5.7	2	21	57	
Leeland Lauti	4	31	132	13	119	3.8	1	15	29	
Mitch Hendricks	5	20	143	49	94	4.7	2	61	18	
Sam Lundberg	4	5	31	5	26	5.2	1	27	6	
Aaron Peterson	1	4	22	0	22	5.5	0	8	22	.0
Drew Fredericksen	3	2	21	0	21	10.5	0	18	7.	.0
David Cliett	2	5	15	0	15	3.0	1	5	7.	.5
Gabriel Boyce	5	2	4	0	4	2.0	0	2	0	.8
TEAM	4	3	0	24	-24	-8.0	0	0	-6.	
Total	5	159	771	109	662	4.2	9	61	132	.4
Opponents	5	198	743	174	569	2.9	5	42	113	.8
Passing	gp	effi	c com	p-att-in	t p	ct	yds	td	lg	avg/g
Mitch Hendricks	5	215.32	2 143	3-179-1	79	.9 1	967	24	49	393.4
Sam Lundberg	4	119.3°	1 8	-11-0	72	.7	61	0	14	15.2
Total	5	209.7	6 15	1-190-1	79	.5 2	028	24	49	405.6
Opponents	5	107.5	5 77	-140-7	55	.0	846	5	74	169.2
Receiving	gp	no.	yds	avg	td	lg	avg/			
Gabriel Boyce	5	45	574	12.8	5	49	114.			
Matt Boyce	5	44	725	16.5	11	49	145.			
George Buchner	5	17	262	15.4	0	44	52.	4		
DaiVon Poole	5	11	143	13.0	2	49	28.	6		
Harrison Feldcamp	5	10	104	10.4	2	21	20.	8		
Luke Martinez	3	7	56	8.0	0	15	18.	7		
Jake Douglas	5	5	32	6.4	1	15	6.	4		
Hunter Johnson	5	4	37	9.2	1	14	7.	4		
Jordan Sorensen	5	3	33	11.0	1	15	6.	6		
Drew Fredericksen	3	2	45	22.5	1	35	15.	0		
Leeland Lauti	4	2	9	4.5	0	6	2.	2		
Spencer Chinelly	2	1	8	8.0	0	8	4.	0		
Total	5	151	2028	13.4	24	49	405.			
Opponents	5	77	846	11.0	5	74	169.	2		
• •										

Punt Returns	no		yds	avg	td	lg
Gabriel Boyce	3	3	97	12.1	0	52
George Buchner	3	3	-5	-1.7	0	1
TEAM	1	1	-2	-2.0	0	0
Michael Hintze	1		16	16.0	0	16
Total	13		106	8.2	0	52
Opponents	3	3	8	2.7	0	8
Interceptions	no		yds	avg	td	lg
Jake Forcier	3	3	14	4.7	0	9
Xavier Fust	1	1	79	79.0	0	78
Nick Frandsen	1	1	54	54.0	0	54
Michael Hintze	1	1	5	5.0	0	5
Anthony Boyce	1	1	12	12.0	0	12
Total	7	7	164	23.4	0	78
Opponents	1	1	0	0.0	0	0
Kick Returns	no		yds	avg	td	lg
Gabriel Boyce	8	3	146	18.2	0	32
Matt Boyce	3	3	42	14.0	0	19
Hunter Johnson	2	2	22	11.0	0	15
Zach Burrington	2		54	27.0	0	34
Nick Frandsen	1	•	21	21.0	0	21
Total	16	3	285	17.8	0	34
Opponents	26	3	599	23.0	0	51
Fumble Returns	no		yds	avg	td	lg
Michael Hintze	(	)	0	0.0	1	0
Total	(		0	0.0	1	0
Opponents	1	1	13	13.0	0	13



# Golden Gustie Football Gustavus Adolphus Overall Defensive Statistics (as of Oct 07, 2014) All games

			Ta	ckles		Sacks	Pass o	defense	Fumbles		blkd	
# Defensive Leaders	gp	ua	a	tot	tfl/yds	no-yds	int-yds	brup qbh	rcv-yds	ff	kick	saf
11 Zack Martinez	5	17	19	36	6-12	1.0-7		1 1				
25 Anthony Boyce	5	9	16	25	6-12	1.0-8	1-12	3.				
7 Kyle Krzmarzick	4	16	7	23	4-10			2 .		2		
37 Jake Forcier	5	12	11	23			3-14	5.				
56 Tyler Jakes	5	17	4	21	2-8	1.0-5						
24 Matt Keller	4	8	13	21	3-4	0.5-2		1				
27 Xavier Fust	5	10	9	19	1-1		1-79	5 .				
12 Nick Frandsen	5	13	5	18	2-5		1-54	4				1
38 Zach Burrington	5	10	7	17				. U.				
71 Zach Severson	5	7	8	15	4-9	1.0-6						
69 Travis Pepper	5	3	11	14	3-14	1.5-13						
93 Mitch Snare	5	7	7	14	2-3	0.5-2						
21 Andrew Lonneman	5	6	7	13	2-6	1.0-5						
30 Mason Kaliszewski	5	5	7	12	1-1							
5 Michael Hintze	5	9	3	12			1-5	1 .				
90 Iker Ortiz Hidalgo	5	4	7	11	3-6				1-0			
50 Barret Panning	4	6	2	8	4-35	3.0-34				1		
40 Zach Tvedten	5	5	2	7	5-17	2.5-14						
23 Philip Sun	4	5	1	6								
20 Tanner Jensen	5	3	3	6								
95 Adam Neubarth	4	1	4	5								
26 Cameron Cropsey	2	3	2	5	4-16	2.0-13						
46 Levi Gibbs	5	3	2	5								
15 Anders Raarup	3	3	1	4	1-1							
41 Andrew Allen	4	1	2	3	1-2							
82 Casey Decker	2	1	2	3								
31 Jacob Gonzalez	3	3		3	1-2							
77 B. Anderson	4	2	1	3								
тм ТЕАМ	4	3		3	1-1							
63 Isaac Kotila	4	2		2	1-2							
3 Mitch Hendricks	5	2		2								
68 Chris Nelson	2	1	1	2	1-1							
57 T. Schissler-Sjoberg	1		1	1								
48 Logan Cooper	1	1		1								
91 Trent Blom	2	1		1								
58 Kevin Krohn	2		1	1								
45 Jake Douglas	5		1	1							-	
35 Zach Rehnelt	1		1	1								
14 Drew Fredericksen	3		1	1						·		
2 George Buchner	5		1	1	'	•				•		
4 Gabriel Boyce	5	1	_	1						•	•	•
Total	5	200	170	370	58-168	15-109	7-164	22 1	1-0	3	•	1
Opponents	5		134	370	30-102	6-37	1-0	13 2		8	•	_
Opponents	اد	230	124	5/0	20-102	0-5/	1-0	10 2	1 4-10	O		



#### Golden Gustie Football Gustavus Adolphus Team Game-by-Game Comparison (as of Oct 07, 2014) All games

			First Downs		Rushing	Passing		Passing		Total Offense	Return	Turn-
Opponent	Score	Total	Rush	Pass	Pen	Number-Yards	Comp-Att-Int	Yards	Plays-Yards	Yards	Overs	
CROWN COLLEGE	44 - 17	25 / 17	6 / 13	18 / 3	1 / 1	26-105 / 47-189	25-30-0 / 11-25-1	291 / 71	56-396 / 72-260	171 / 95	2 / 1	
Lake Forest College	42 - 9	29 / 10	6 / 2	23 / 8	0 / 0	32-108 / 29-34	36-45-0 / 15-29-2	385 / 179	77-493 / 58-213	132 / 157	0 / 2	
HAMLINE UNIVERSITY	48 - 19	33 / 21	10 / 6	21 / 10	2 / 5	36-152 / 41-116	32-45-0 / 20-36-1	451 / 222	81-603 / 77-338	116 / 202	0 / 1	
Augsburg College	55 - 31	26 / 29	7 / 11	18 / 17	1 / 1	26-93 / 42-200	33-39-1 / 27-42-3	504 / 346	65-597 / 84-546	76 / 84	1 / 3	
CARLETON COLLEGE	50 - 0	26 / 7	8 / 3	16 / 1	2/3	39-204 / 39-30	25-31-0 / 4-8-0	397 / 28	70-601 / 47-58	60 / 82	2 / 1	
Totals	239 - 76	139 / 84	37 / 35	96 / 39	6 / 10	159-662 / 198-569	151-190-1 / 77-140-7	2028 / 846	349-2690 / 338-1415	555 / 620	5 / 8	

	3rd Down	4th Down	Time of	ТОР	Avg	Avg	Avg	Punting	Penalties	
Opponent	Conversions	Conversions	Possession	Margin	Yds/Rush	Yds/Pass	Yds/Play	Number-Avg	Number-Yards	Sacks
CROWN COLLEGE	5-8 / 7-18	0-0 / 1-2	21:34 / 38:26	-16:52	4.0 / 4.0	9.7 / 2.8	7.1 / 3.6	2-48.5 / 7-33.9	7-117 / 3-15	1 / 1
Lake Forest College	7-12 / 7-16	0-1 / 0-0	31:23 / 28:37	2:46	3.4 / 1.2	8.6 / 6.2	6.4 / 3.7	4-39.8 / 8-41.1	6-53 / 5-38	2 / 2
HAMLINE UNIVERSITY	7-14 / 4-18	1-1 / 3-6	29:59 / 30:01	-0:02	4.2 / 2.8	10.0 / 6.2	7.4 / 4.4	5-36.0 / 6-32.5	10-136 / 5-49	2 / 2
Augsburg College	4-9 / 9-16	1-1 / 1-2	26:49 / 33:11	-6:22	3.6 / 4.8	12.9 / 8.2	9.2 / 6.5	3-44.7 / 4-23.2	7-51 / 6-42	4 / 1
CARLETON COLLEGE	8-13 / 2-11	0-1 / 0-0	31:44 / 28:16	3:28	5.2 / 0.8	12.8 / 3.5	8.6 / 1.2	2-38.0 / 9-36.9	6-46 / 7-60	6 / 0
Totals	31-56 / 29-79	2-4 / 5-10	141:29 / 158:31	-17:02	4.2 / 2.9	10.7 / 6.0	7.7 / 4.2	16-40.4 / 34-34.9	36-403 / 26-204	15 / 6

Note: Game totals are displayed in the format TEAM/OPPONENT for each category





#### **CAME 1 - SEPT. 6**

#### 17 CROWN **GUSTAVUS** 44

St. Peter, Minn. (2,417) **Hollingsworth Field** 72°, Sunny

St. Peter. Minn. - The Gustavus Adolphus football team ran away with a 44-17 victory over Crown College in its 2014 season-opener on Saturday afternoon at Hollingsworth Field. The Gusties jumped out to a 30-7 halftime lead and never looked back as their aerial attack proved to be too much for the Crown secondary. Quarterback Mitch Hendricks (Jr., Laporte, Minn.) was efficient throughout the afternoon, going 23-for-28 for 260 yards with five touchdowns. His top target was Matt Boyce (Jr., Excelsior, Minn.) who made nine catches for 146 yards and three touchdowns.

"The offense as a whole was clicking today," said Hendricks. "The offensive line did a great job of keeping their defenders off me, the running backs ran the ball well after a bit of a slow start, and the receivers made plays. Matt made some big catches and Gabe and George were making guys miss all over the field. It's a receiving corps that is young but explosive and that's what we want to take advantage of. We executed what we needed to today and that was enough to put points on the board and pick up a win."

After forcing Crown to punt on the opening possession of the game, Gustavus went to work on it's first offensive drive of the season. Hendricks completed all five of his passes on a drive that totaled 60 yards on nine plays in 2:51. The series was capped off by a 12-yard touchdown pass from Hendricks to Harrison Feldkamp (Jr., Sibley, Iowa.) that put Gustavus on top 6-0. Mitch Hendricks threw for five touchdowns and 260 yards in efficient fashion.

Following another defensive stop, Hendricks continued to stay hot in the passing game. On third down and six from the Crown 28-yard-line, Hendricks connected with Matt Boyce for a 28-yard catchand-run touchdown that put Gustavus on top 13-0 following the extra point with 4:44 remaining in the first quarter.

Crown got back into the game and generated some momentum at the end of the first quarter when DaiVon Poole (Fr., San Angelo, Texas) coughed up a fumble that was recovered by the Storm at the Gustavus 31-yard-line. Later at the 13:34 mark of the second quarter, Crown quarterback Brandon McMormick hit Ben Olson on a three-yard touchdown pass, cutting the lead to 13-7 after the extra

Gustavus responded to Crown's score with a 26-yard field goal by Thomas Scheusener (Sr., Rapid City, S.D) on its next possession, extending its lead to 16-7 with 11:09 left in the half.

Taking advantage of a short field less than three minutes later, Hendricks once again went up top to Matt Boyce for the second of their three touchdowns together. This time, the junior quarterback hit Boyce from 37 yards out to bring the score to 23-7.

Gustavus's defense – which took away Crown's passing game all afternoon – was rewarded with an interception with less than two minutes left in the opening half. On third and nine from the Crown 40-yard-line, Nick Frandsen (Sr., North Oaks, Minn.) picked off McCormick at the Gustavus 20 and returned the pick 54 yards to the Crown 26.

Sticking to the trend. Hendricks hit Matt Boyce on an 18-yard touchdown two plays later. The pair's third touchdown put the Gusties on top 30-7 after the extra point.

The Storm drove down to the Gustavus 20-yard-line on their next drive and capped the first half with a 37-yard field goal by Chad Anenson.

At halftime, Gustavus was on top 30-10 and Mitch Hendricks was clicking. He was 16-for-20 for 194 yards with four touchdowns. Matt Boyce had made seven of his nine catches for 120 yards with three touchdowns.

The Gusties opened up with the ball in the second half and put together an eight-play, 68-vard scoring drive that lasted just 2:32. Hendricks capped the drive with a 13-vard touchdown pass to Gabriel Boyce (Jr., Excelsior, Minn.) that extended the lead to 37-10 after Scheusener's extra point. Gabriel finished behind his twin brother with 66 yards on six catches.

After a bend-don't-break defensive stand, Gustavus got the ball back at the 4:16 mark of the third. Running back Leeland Lauti (Fr., Ewa Beach, Hawaii) carried much of the load during the Gusties' 11-play, 70-yard scoring drive. Of the 70 yards of field covered, Lauti ran for 60 yards of it and eventually capped the drive with an eight-yard touchdown at 14:14 of the fourth quarter. His score brought an end to Gustavus's scoring for the afternoon and extended its lead to 44-10.

Overall, running back Luke Martinez (Jr., Lenexa, Kan.) led the Gusties on the ground with 62 yards on 11 carries (5.6 ypc). Lauti finished with a net of 59 yards after nine rushes (6.6 ypc).

Crown brought the score to a final (44-17) with :34 seconds to go in the game when Matt Michaud plunged across the goal line from two yards out.

To go along with Gustavus's stellar passing display, its pass defense was just as impressive. Crown quarterback Brandon McCormick finished with just 72 yards through the air after going 11-for-25 with one interception and one touchdown.

Crown rushed for 167 yards for a total of 239 yards in the game. To go along with 270 vards through the air. Gustavus tallied 119 vards on the ground for a total of 389. The Gusties were 5-for-5 in red-zone scoring and picked up 24 first downs compared to Crown's 16.

Leading a balanced defense was linebacker Zack Martinez (Jr., Lenexa, Kan.) who recorded a team-best eight tackles (four solo). Tyler Jakes (So., North Mankato, Minn.) finished behind him with seven (six solo).

#### Quickie Statistics (Final) Crown College vs Gustavus Adolphus (Sep 06, 2014 at St. Peter, Minn.)

	CROWN	GAC
Score	17	44
FIRST DOWNS	17	25
RUSHES-YARDS (NET)	47-189	26-105
PASSING YDS (NET)	71	291
Passes Att-Comp-Int	25-11-1	30-25-0
TOTAL OFFENSE PLAYS-YARDS	72-260	56-396
Fumble Returns-Yards	1-13	0-0
Punt Returns-Yards	0-0	5-66
Kickoff Returns-Yards	5-82	2-51
Interception Returns-Yards	0-0	1-54
Punts (Number-Avg)	7-33.9	2-48.5
Fumbles-Lost	0-0	2-2
Penalties-Yards	3-15	7-117
Possession Time	38:26	21:34
Third-Down Conversions	7 of 18	5 of 8
Fourth-Down Conversions	1 of 2	0 of 0
Red-Zone Scores-Chances	3-4	5-5

Crown College   Rushing		Red-Zone Scores-Chances	3-4	5-5		
	Crown College	1	Gustavus Adolphus			
	Rushing	No. Gain Loss Net TD Lg Avg	Rushing No.	Gain Loss Net T	D La Ava	
Keng Kong	Josh Edlund					
Matt Michaud   8   29   4   25   1   9   3.1   Mitch Hendricks   2   8   5   3   1   8   1.5     Passing   C-A-T   Yds TD Long   Sack Brandon McCorm   11-25-1   71   1   18   1   1   18   22-28-0   281   5   37   0   6   1     Receiving   No. Yards TD Long   Brody Epeberg   5   24   0   17   0   14   Gabriel Boyce   9   151   3   37     Josh Edilund   2   17   0   14   Gabriel Boyce   6   65   1   17     Trey Peace   1   18   0   18   George Buchner   4   30   0   13     Punting   No. Yards TD Long   Punting   No. Yards TD Long   Carbon Schleusher   2   7   4   5   5   5   1   0     Punt Returns   No. Yards TD Long   Carbon Schleusher   2   7   4   5   5   5   1   0     Punt Returns   No. Yards TD Long   Carbon Schleusher   2   7   4   5   5   0   1   0     Rick Returns   No. Yards TD Long   Carbon Schleusher   2   7   4   5   5   0   1     Rick Returns   No. Yards TD Long   Carbon Schleusher   2   7   4   5   0   5   1     Rick Returns   No. Yards TD Long   Carbon Schleusher   2   7   4   5   0   0   1     Rick Returns   No. Yards TD Long   Carbon Schleusher   1   2   0   2   1     Rick Returns   No. Yards TD Long   Carbon Schleusher   1   2   0   2   1     Rick Returns   No. Yards TD Long   Carbon Schleusher   1   2   0   2   1     Rick Returns   No. Yards TD Long   Carbon Schleusher   1   2   0   2   1     Rick Returns   No. Yards TD Long   Carbon Schleusher   1   2   0   2   1     Rick Returns   No. Yards TD Long   Carbon Schleusher   1   2   0   2   1     Rick Returns   No. Yards TD Long   Carbon Schleusher   1   2   0   2   1     Rick Returns   No. Yards TD Long   Carbon Schleusher   1   2   0   2   1     Rick Returns   No. Yards TD Long   Carbon Schleusher   1   2   0   2   1     Rick Returns   No. Yards TD Long   Carbon Schleusher   1   2   0   2   1     Rick Returns   No. Yards TD Long   Carbon Schleusher   1   2   0   2   1     Rick Returns   No. Yards TD Long   Carbon Schleusher   1   2   0   2   1     Rick Returns   No. Yards TD Long   Carbon Schleusher   1   2   0   2   1     Rick Returns   No. Y	Jacob Pardee	10 40 0 40 0 10 4.0	Luke Martinez 10	41 2 39	0 12 3.9	
Passing	Keng Xiong	5 31 2 29 0 13 5.8	DaiVon Poole 4	11 5 6	0 4 1.5	
Brandon McCorm   11-25-1   71   1   18   1   1   18   1   1   18   1   1	Matt Michaud	8 29 4 25 1 9 3.1	Mitch Hendricks 2	8 5 3	1 8 1.5	
Brandon McCorm   11-25-1   71   1   18   1   1   18   1   1   18   1   1						
Sam Lundberg   2-2-0   10 0 6 1						
Receiving   No. Yards   TD   Long   Hatt Boyce   9   151   3   37     John Edlind   2   17   0   14   Gabrel Boyce   6   65   1   17     Trey Reace   1   18   0   18   Gabrel Boyce   2   2   15   0   15     Punting   No. Yards   TD   Long   No. Yards   TD   Long   No. Yards   TD   Long   No. Yards   TD   Long     Punt Returns   No. Yards   TD   Long   Punt Returns   No. Yards   TD   Long     Punt Returns   No. Yards   TD   Long   Rick Returns   No. Yards   TD   Long     Rick Returns   No. Yards   TD   Long   Rick Returns   No. Yards   TD   Long     Rick Returns   No. Yards   TD   Long   Rick Returns   No. Yards   TD   Long     Rick Returns   No. Yards   TD   Long   Rick Returns   No. Yards   TD   Long     Rick Returns   No. Yards   TD   Long   Rick Returns   No. Yards   TD   Long     Rick Returns   No. Yards   TD   Long   Rick Returns   No. Yards   TD   Long     Rick Returns   No. Yards   TD   Long   Rick Returns   No. Yards   TD   Long     Rick Returns   No. Yards   TD   Long   Rick Returns   No. Yards   TD   Long     Rick Returns   No. Yards   TD   Long   Rick Returns   No. Yards   TD   Long     Rick Returns   No. Yards   TD   Long   Rick Returns   No. Yards   TD   Long     Rick Returns   No. Yards   TD   Long   Rick Returns   No. Yards   TD   Long     Rick Returns   No. Yards   TD   Long   Rick Returns   No. Yards   TD   Long     Rick Returns   No. Yards   TD   Long   Rick Returns   No. Yards   TD   Long     Rick Returns   No. Yards   TD   Long   Rick Returns   No. Yards   TD   Long   Rick Returns   No. Yards   TD   Long   Rick Returns   No. Yards   TD   Long   Rick Returns   No. Yards   TD   Long   Rick Returns   No. Yards   TD   Long   Rick Returns   No. Yards   TD   Long   Rick Returns   No. Yards   TD   Long   Rick Returns   No. Yards   TD   Long   Rick Returns   No. Yards   TD   Long   Rick Returns   No. Yards   TD   Long   Rick Returns   No. Yards   TD   Long   Rick Returns   No. Yards   TD   Long   Rick Returns   No. Yards   TD   Long   Rick Returns   No. Yards   TD   Long   Rick Returns   No. Yards	Brandon McCorm	11-25-1 /1 1 18 1				
Brody Egeberg         5         24         0         17           Josh Edlund         2         17         0         14         Gabriel Boyce         9         151         3         37           Josh Edlund         2         17         0         14         Gabriel Boyce         6         65         1         17           Trey Peace         1         18         0         18         George Buchner         4         30         0         13           Punting         No.         Yds         Avg         Long         In20         TB         No.         Yds         Avg         Long         In20         TB           Punt Returns         No.         Yards         TD         Long         Punt Returns         No.         Yards         TD         Long           Kick Returns         No.         Yards         TD         Long         George Buchner         1         2         97         48.5         50         1         0         1         0         1         0         1         0         1         0         1         0         1         0         1         0         1         0         1         0         1			Sam Lundberg 2-	2-0 10 0	0 1	
Josh Edifund   2   17   0   14   Gabriel Boyce   6   65   1   17   Trey Peace   1   18   0   18   George Buchner   4   30   0   13   Ethan Keller   1   5   0   5   5   0   5	Receiving	No. Yards TD Long	Receiving No.	Yards TD Lo	ng	
Trey Peace   1   18   0   18   18   18   18   18	Brody Egeberg					
Ethan keller         1         5         0         5         Jake Douglas         2         2         15         0         15           Punting         No.         Yds.         Avg. Long. In20         TB           Chad Anenson         7         237         33.9         41         0         0         Thomas Selleusemer         2         97         48.5         50         12         0         1         0         1         0         7         0         7         0         7         0         7         0         7         0         0         7         0         1         0         0         1         0         0         1         0         0         1         0         0         1         0         0         0         0         1         0         1         0         0         0         0         0         0         0         0         0         0         0         0         0         0	Josh Edlund	2 17 0 14	Gabriel Boyce 6	65 1	17	
Punting	Trey Peace					
Punt Returns   No. Yards   TD   Long   Filt   Long   Filt   Fil	Ethan Keller	1 5 0 5	Jake Douglas 2	15 0	15	
Punt Returns   No. Yards   TD   Long   February   February   To   Long   Gabriel Boyce   To   Long   Gabriel Boyce   To   Long   February   To   Long   Gabriel Boyce   To   To   Long   Gabriel Boyce   To   To   To   To   To   To   To   T	Dunting	No. Vde Ava Long In20 TR	Punting No.	Vde Ava Long	Tn20 TR	
Punt Returns   No. Yards   TD   Long   Gabriel Boyce   4 65 0 52   George Buchner   1 1 0 0 1						
Gabriel Boyce						
George Burchner   1   1   0   1   1   1   1   1   1   1	Punt Returns	No. Yards TD Long				
Kick Returns         No. Yards         TD         Long         Kick Returns         No. Yards         TD         Long           Elijah Bryant         4         61         0         20         Nick Frandsen         1         21         0         21           Keng Xiong         1         21         0         21         Gabriel Boyce         1         30         30           Tackles         UA-A         Total         Sacks         TFL         Tackles         UA-A         Total         Sacks         TFL						
Elijah Bryant         4         61         0         20         Nick Frandsen         1         21         0         21           Keng Xiong         1         21         0         21         Gabriel Boyce         1         30         0         30           Tackles         UA-A Total         Sacks         TFL         Tackles         UA-A Total         Sacks         TFL			George Buchner 1	1 0	1	
Elijah Bryant         4         61         0         20         Nick Frandsen         1         21         0         21           Keng Xlong         1         21         0         21         Gabriel Boyce         1         30         0         30           Tackles         UA-A Total         Sacks         TFL         Tackles         UA-A Total         Sacks         TFL	Kick Returns	No. Yards TD Long	Kick Returns No.	Yards TD Lor	na	
Keing Xiong         1         21         0         21         Gabriel Boyce         1         30         0         30           Tackles         UA-A Total         Sacks         TFL         Tackles         UA-A Total         Sacks         TFL						
Tackles UA-A Total Sacks TFL Tackles UA-A Total Sacks TFL						
Tackles UA-A Total Sacks TFL Tackles UA-A Total Sacks TFL			·			
Jalen Phoenix         7-1         8         0.0         0         Zack Martinez         4-4         8         0.0         1						
Joel Silva 4-1 5 0.0 0 Tyler Jakes 6-1 7 0.0 1		4-1 5 0.0 0				
Thomas Andrews 4-1 5 0.0 0 Kyle Krzmarzick 5-1 6 0.0 1 Zach Jusczak 4-1 5 0.0 2 Mitch Spare 3-3 6 0.0 0						
Zach Jusczak 4-1 5 0.0 2 Mitch Snare 3-3 6 0.0 0	Zach Jusczak	4-1 5 0.0 2	Mitch Share 3-3	6 0.0	U	
Qtr Time Scoring Play V-H	Otr Time	Scoring Play			V-H	
1st 08:04 GAC - Harrison Feldcamo 12 vd pass from Mitch Hendricks (Thomas Schleusener kick failed), 8-60 2:46 0 - 6		GAC - Harrison Feldcamp 12 vd pass from Mitch Henc	ricks (Thomas Schleusener kick failed	d). 8-60 2:46		
04;44 GAC - Matt Boyce 28 vd pass from Mitch Hendricks (Thomas Schleusener kick), 4-16 1:51 0 - 13	04:44	GAC - Matt Boyce 28 vd pass from Mitch Hendricks (T	homas Schleusener kick), 4-16 1:51	,,,,,,,,,,,,,,,,,,,,,,,,,,,,,,,,,,,,,,,	0 - 13	
2nd 13:34 CROWN - Ben Olson 3 yd pass from Brandon McCormi (Chad Anenson kick), 9-44 3:46 7 - 13						
11:09 GAC - Thomas Schleusener 26 vd field goal, 9-51 1:36 7 - 16						
09:12 GAC - Matt Boyce 37 yd pass from Mitch Hendricks (Thomas Schleusener kick), 1-37 0:05 7 - 23						
					7 - 30	
					10 - 30	
				10 - 37		
4th 14:14 GAC - Mitch Hendricks 8 vd run (Thomas Schleusener kick), 11-70 5:02 10 - 44						

- Mitch Hendricks 8 yd run (Thomas Schleusener kick), 11-70 5:02 VN - Matt Michaud 2 yd run (Chad Anenson kick), 14-75 6:56





#### GAME 2 - SEPT 13

#### GUSTAVUS 42 LAKE FOREST 9

Lake Forest, III. (1,050) Farwell Field 53°, Partly Cloudy

**Lake Forest, III. -** The Gustavus Adolphus football team completed the non-conference portion of its regular season schedule with a 42-9 victory over Lake Forest College on Saturday afternoon at Farwell Field. With just a 14-9 cushion at halftime, Gustavus's offense found its rhythm and its defense went into lock-down mode over the course of the final 30 minutes. The Gusties scored 28 points and allowed just three first downs and a total of 58 yards in a second half dominated by the Black and Gold.

Gustavus heads into Minnesota Intercollegiate Athletic Conference play with an overall record of 2-0. The Foresters suffer their first loss at Farwell Field since 2011 and are now 1-1.

"It's a big win and I'm proud of the guys and their effort against an unfamiliar opponent," said Head Coach Peter Haugen. "We improved as the game went on and I'm pleased with the steps we made."

On the opening possession of the afternoon, Lake Forest put together a six-play, 68-yard drive that was capped off by a Anthoney Prestly touchdown run from six yards out. Following a failed extra point attempt, the Foresters found themselves on top 6-0 by the 12:21 mark.

"Lake Forest came out strong at the beginning and we started to get things going as the game progressed," Haugen said about the start of the game. "I'm extremely proud of our defense for holding its own as our offense slowly found rhythm. With the exception of their first drive, the defense did an outstanding job and was flying around the field. We got a tremendous effort by our defensive front and linebackers shutting down the run throughout the game."

Gustavus's offense struggled to get into a groove for much of the opening portion of the game. It wasn't until after being forced to punt three straight times and turning over the ball on downs on the next drive that Gustavus was able to generate some offense. With possession of the ball halfway through the second quarter, quarterback Mitch Hendricks (Jr., Laporte, Minn.) completed three straight passes that covered 60 yards and led to the squad's first touchdown of the day. The third of his consecutive completions was a 36-yard touchdown pass to Gabriel Boyce (Jr., Excelsior, Minn.). With Thomas Schleusener's (Sr., Rapid City, S.D.) extra point, the first of his six, Gustavus had its first lead of the afternoon up 7-6 with 8:59 left in the opening half.

The Gustie offense got the ball back quickly thanks to an interception by cornerback Michael Hintze (Sr., Brooklyn Park, Minn.) on the first play of the Lake Forest's next possession.

Following Hintze's pick, it once again took Hendricks just three pass completions to get the ball into the end zone. This time he covered 45 yards and capped the drive 11-yard touchdown strike to Hunter Johnson (Fr., Cannon Falls, Minn.) at the 7:59 mark of the quarter. The touchdown was Johnson's first of his career as he finished the game with two catches for 17 yards.

Lake Forest brought the second quarter's scoring to a close with a 42-yard field goal by Jon Gurchak that cut the lead to 14-9 with :06 seconds on the clock.

At halftime, Gustavus had totaled 172 yards of total offense compared to Lake Forest's 155 yards.

It didn't take long for the Gustie offense come alive in the second half. On their first possession of the third quarter, the Gusties marched 78 yards for a touchdown that gave them a 21-9 advantage and took only 2:44. Hendricks completed 7-of-8 passes on a drive that ended with a 25-yard touchdown reception by Matt Boyce (Jr., Excelsior, Minn.).

From that point on, Gustavus scored on its next two offensive possessions. Hendricks found Gabriel Boyce from 11-yards out to give the Gusties a 28-9 advantage at 6:26 of the third quarter, and Luke Martinez (Jr., Lenexa, Kan.) then put the finishes touches on a 12-play, 98-yard drive with a three-yard touchdown run at 12:47 of the fourth quarter.

Gabriel Boyce paced all receivers with nine catches for 105 yards to go along with his two touchdowns. Matt Boyce finished next in line with 74 yards on six catches with one touchdown grab.

Luke Martinez led the way on the ground with 56 yards on 11 carries for an average of 5.1 yards per rush. He

also made his presence felt in the passing game with six catches for 48 yards.

After Martinez's touchdown run, Gustavus's defense got into the scoring mix with a touchdown of its own halfway through the fourth quarter. Strong safety Xavier Fust (Sr., Columbia Heights, Minn.) picked off Prestly at the Gustavus 21-yard-line and returned it 78 yards to the Lake Forest one-yard-line. It was at the one that Fust was stripped of the ball by Mike Rantis. Fortunately for Gustavus, Michael Hinzte was on the scene and was able to recover the fumble in the end zone for a touchdown, which gave Gustavus a 42-9 lead with 9:23 remaining. Hintze's touchdown signified the end of the afternoon's scoring.

Mitch Hendricks completed a pass to ten different receivers throughout the day and finished 32-for-41 for a career-high 356 yards with four touchdowns. His 356-yard passing total ranks sixth in Gustavus history and is the second time in his career that he has eclipsed the 300-yard mark.

"Mitch is playing so well and commanding this offense with such great confidence and authority," commented Haugen about his junior quarterback. "He has a supporting cast around him that is playing at the top of its game. From his receivers getting open to his young offensive line providing solid protection, it was complete team effort. He threw to ten different guys today – when you have that many targets you believe in, it makes your job a lot easier." Gabriel Boyce led Gustavus's receiving corps with a pair of touchdowns to go with 105 yards on nine catches.

As a team, Gustavus finished with 108 yards rushing and 385 yards passing for a total 493 yards. The Gusties picked up 29 first downs compared to Lake Forest's 10, went 3-for-3 in the red zone with three touchdowns, and won the time of possession battle 31:23-to-28:37.

The Foresters were limited to a total of 213 yards (34 rush, 179 pass). It is the lowest rushing total allowed by a Gustavus defense since 2012 when the Gusties gave up 27 yards to Simpson in the season-opener. Defensive coordinator Corey Shea's until also allowed the fewest amount of total yards since 2011 when it gave up 141 yards to Carleton's offense.

Leading the defense was Zach Martinez (Jr., Lenexa, Kan.) who posted nine tackles (four solo) and one tackle for loss. Nick Frandsen (Sr., North Oaks, Minn.) finished next in line with seven tackles (6 solo), and Zach Burrington (Sr., Plymouth, Minn.) recorded six (four solo).

"It's still a learning process but this is another step in the right direction," Haugen concluded. 
"We are encouraged by the effort today and are looking forward to getting into conference play next weekend. Our league is one of the most challenging in the country, so we're going to have to stay true to the process and get back to work on Monday."

#### Quickie Statistics (Final) Gustavus Adolphus vs Lake Forest College (9/13/2014 at Lake Forest, Ill.)

	GAC	LFC
Score	42	9
FIRST DOWNS	29	10
RUSHES-YARDS (NET)	32-108	29-34
PASSING YDS (NET)	385	179
Passes Att-Comp-Int	45-36-0	29-15-2
TOTAL OFFENSE PLAYS-YARDS	77-493	58-213
Fumble Returns-Yards	0-0	0-0
Punt Returns-Yards	2-15	3-8
Kickoff Returns-Yards	3-38	6-149
Interception Returns-Yards	2-79	0-0
Punts (Number-Avg)	4-39.8	8-41.1
Fumbles-Lost	2-0	1-0
Penalties-Yards	6-53	5-38
Possession Time	31:23	28:37
Third-Down Conversions	7 of 12	7 of 16
Fourth-Down Conversions	0 of 1	0 of 0
Red-Zone Scores-Chances	3-3	1-1

				COIN				7 01 12		01 10					
				vn Cor				0 of 1							
		Red-	Zone :	Scores	-Char	nces		3-3		1-1					
Gustavus Adolp	hus							Lake Forest Co	llege						
Rushing	No. 0	Gain Lo			D Lg	Av	/g	Rushing					TD		
Luke Martinez	11	56	0	56	1 14	- 5	.1	Sam Mulford	7	17	3	14	. 0	7	2.0
Mitch Hendricks	5				0 25		.6	Nick Cole	5	10	0			5	2.0
Leeland Lauti	9	29	7		0 10	2	.4	Willie McIntyre	2	9	0	9	0	7	4.5
DaiVon Poole	3	5	0	5	0 2	1	.7	Charlie Quinn	4	8	0	8	0	4	2.0
Passing		A-I		TD L	ong	Sac	ck	Passing	C-	A-I			D Lor	ng :	Sack
Mitch Hendricks	32-4	41-0	356	4	36		1	AnthoneyPrestly	15-	29-2	17	79	0 4	40	2
Sam Lundberg	4-4	4-0	29	0	11		1								
Receiving		Yards		Loi	ng			Receiving	No.	Yar		TD	Long		
Gabriel Boyce	9	105	5 2		36			Max Sorby	5		59	0	26		
Matt Boyce	6	74			25			Alex Pasiewicz	3		19	0	8		
Luke Martinez	6	48	3 (	)	15			Mike Rantis	2		67	0	40		
Harrison Feldcamp	5	47	, (	)	16			Luke Capone	2	!	16	0	10		
Punting	No.	Yds	Avg	Long	In2	0	тв	Punting	No.	Yds	. A	vg Lo	ong I	n20	TE
Thomas Schleusener	4	159	39.8	46		1	0	Jon Gurchak	8	329	41	.1	58	2	2 1
Punt Returns	No.	Yards	TD	Lor	ng			Punt Returns	No.	Yar	ds	TD	Long		
George Buchner	1	-1			0			Joey Kropp	3		8	0	8		
Gabriel Boyce	1	16	0		16										
Kick Returns	No.	Yards		Lor				Kick Returns	No.	Yar	ds '	TD	Long		
Gabriel Boyce	3	38	. 0	_	23			Joey Kropp	4	1	11	0	34		
								Chase Slagboom	2		38	0	25		
Tackles	UA-A	A Tota	ıl S	acks	TI	FL		Tackles	UA-	A To	tal	Sacl	ks	TF	L
Zack Martinez	4-5		9	0.0		1		Joey Kropp	6-5		11	0	.0		0
Nick Frandsen	6-1		7	0.0		0		Mitch Coha	7-3		10		.0		0
Zach Burrington	4-2		6	0.0		0		John Preston	3-7	,	10	0	.0		1

Qtr	Time	Scoring Play	V-H
1st	12:21	LFC - AnthoneyPrestly 6 yd run (Jon Gurchak kick failed), 6-68 2:39	0 - 6
2nd	08:59	GAC - Gabriel Boyce 36 yd pass from Mitch Hendricks (Thomas Schleusener kick), 4-60 0:43	7 - 6
	07:59	GAC - Hunter Johnson 11 yd pass from Mitch Hendricks (Thomas Schleusener kick), 3-45 0:44	14 - 6
	00:06	LFC - Jon Gurchak 42 yd field goal, 13-44 4:32	14 - 9
3rd	12:14	GAC - Matt Boyce 25 yd pass from Mitch Hendricks (Thomas Schleusener kick), 9-78 2:38	21 - 9
	06:26	GAC - Gabriel Boyce 11 yd pass from Mitch Hendricks (Thomas Schleusener kick), 11-88 3:30	28 - 9
4th	12:47	GAC - Luke Martinez 3 yd run (Thomas Schleusener kick), 12-98 4:44	35 - 9
	00.33	CAC Mishael Illiana Oud Graphia assessment (Theresa Cablessana Islah)	42 0





#### GAME 3 - SEPT. 20

#### **CROWN** 19 **GUSTAVUS** 48

St. Peter, Minn. (2,273) **Hollingsworth Field** 68°, Sunny

St. Peter, Minn. - The Gustavus Adolphus football team's early-season air raid led by iunior quarterback Mitch Hendricks (Jr., Laporte, Minn.) continued terrorize opposing secondaries in a 48-19 victory over Hamline University on Saturday afternoon at Hollingsworth Field. Hendricks threw four touchdown passes for the second straight weekend and completed 31-of-43 passes on his way to setting a new school-record for passing yards in a game with 443. With a victory in their opening Minnesota Intercollegiate Athletic Conference game of the year, the Gusties improve to 3-0 for the first time since 2007. Hamline suffers its first loss and is now 2-1 overall and 0-1 in the MIAC.

Not since Dean Kraus '89 lit up Bethel for 403 yards in 1985 has a Gustavus quarterback broke the 400vard passing mark in a game. With 281 yards and five touchdowns in week one, and 356 yards and four touchdowns last weekend, Hendricks solidified himself as one of the hottest quarterbacks in the country with today's record-breaking performance. He finished the day just two completions shy of Gustavus's single-game record, and now has reached the 1000-yards passing mark with a total of 1,080 on the year. Hendricks has yet to throw an interception and now has 13 total touchdown passes.

Gustavus's big first half began almost immediately. After the defense forced on three-and-out on Hamline's opening possession, the offense took over and scored the opening touchdown of the game on a drive that took just 3:37. On the possession, Hendricks connected with Gabriel Bovce (Jr., Excelsior, Minn.) on a 40-yard skinny post that gave Gustavus 1st-and-goal on Hamline one-yard-line. Two plays later, David Cliett (So., Maplewood, Minn.) plunged over the goal line for the first touchdown of his collegiate career. After the extra point by Thomas Schleusener (Sr., Rapid City, S.D.), Gustavus was on top 7-0 with 9:20 on the clock.

With fourth-and-inches deep in Gustavus territory later in the quarter, the defense once again came up with a big stand on a quarterback sneak to force the Pipers to turn the ball back over on downs. Six plays and 61 yards later, the Gusties were into the end zone for the second time. Matt Boyce (Jr., Excelsior, Minn.) got over the top of the Piper defensive backs on a play-action stutter-and-go for a 35-yard touchdown. Schleusener converted the extra point to give the Gusties a 14-0 lead :10 seconds remaining in the first quarter.

On Hamline's opening drive of the second quarter, safety Jake Forcier (Sr., Watkins, Minn.) picked off quarterback Tim Bona at the Piper 30-yard-line and returned in nine yards to the Hamline 21.

Following Forcier's interception, his first of the season, and a personal foul on Hamline, Gustavus was set up with 1st-and-10 on the 11-yard-line. On the first offensive play, running back Luke Martinez (Jr., Lenexa, Kan.) took a handoff on a draw, spun away from a tackle, and dove into the end zone for the score. Schleusener's converted extra point gave Gustavus a 21-0 lead with 14:35 left in the second quarter.

Hamline was able to stop the bleeding and cut the lead to 21-7 at the 9:51 mark of the second quarter when Austin Duncan scored on a 12-vard run. Duncan finished the game with 99 yards on 20 carries with another touchdown, which came with :25 left to go in the third guarter.

After Duncan's score, the Gusties responded two drives later with a 15-vard touchdown connection between Hendricks and Matt Boyce. Hendricks put a back shoulder throw in a place where only his intended target could get it, and Boyce did the rest – catching the pass outside his body and touching one foot down in-bounds for the touchdown. With Schleusener's extra point, Gustavus led 28-7 with 4:57 left to go in the half.

Hamline cut the lead to 28-13 with 1:06 left in the half on a Tim Bona touchdown pass to Hoyfal Adam from 18 yards out. Bona finished the game 20-for-36 for 222 yards with one touchdown and an interception. He was sacked twice – once by Travis Pepper (Sr., Overland Park, Kan.) and again by Barret Panning (Sr., Ham Lake, Minn.).

With the ball back in the possession of Gustavus and 1:00 remaining in the opening half, Hendricks went to work. He orchestrated a three-play, 69-yard drive that was capped off with a 15-yard touchdown pass to running back DaiVon Poole (San Angelo, Texas). Pool caught a drop-off screen out of the backfield and had nothing but daylight in front of him as he ran in for the score. Schleusener missed the extra point, as Gustavus went into the locker room with a 34-13 halftime

After trading possessions to start the third quarter, the Gustie offense got back into rhythm with a 15-play, 89-yard scoring drive. A 23-yard pass to Gabriel Boyce set up a three-yard touchdown run for running back Leeland Lauti (Fr., Ewa Beach, Hawaii) with 2:52 left in the frame. The touchdown was also Lauti's first of his college career. Schleusener tacked on the extra point to up give Gustavus its largest lead at 41-13. Travis Pepper celebrates his first sack of the season.

Hendricks made the most of his last offensive series of the day early in the fourth quarter. On 2nd-and-6 from the Hamline 49-yard line, the junior from Laporte, Minnesota broke Gustavus's single-game passing mark on a 40-yard completion to Matt Boyce who once again got open on a seam route. In a fitting end to the drive, Hendricks completed a one-yard, play-action pass to Jake Douglas (Jr., Montevideo, Minn.) for the touchdown. Schleusener added the extra point to bring the score to a final at 48-19 with 12:55 left to play.

By the end of the day, the Gusties racked up 603 total yards of offense (451 passing, 152 rushing). It is the first time that a Gustavus offense has totaled more than 600 yards since a 650-yard performance against Concordia on Oct. 24, 1998.

Hendricks connected with seven different receivers throughout the course of the afternoon. His top targets included Matt and Gabriel Boyce who combined for 18 catches and 299 yards. Matt made two touchdown grabs and finished with 156 yards on a eight receptions, while Gabriel tallied 143 yards on 10 receptions. George Buchner (So., Excelsior, Minn.) was next in line with five catches for 66 yards.

Gustavus's ground game was headed up by Luke Martinez and DaiVon Poole. Martinez ran for 76 yards on nine carries with his one touchdown, while Pool collected 56 yards on 12 carries.

Defensively, Gustavus allowed 338 total yards (222 passing, 116 rushing). Matt Keller (Sr., Eagan, Minn.) led the way with nine tackles (5 solo), while Zack Martinez (Jr., Lenexa, Minn.) finished with eight (5 solo). The Gustie defense registered nine tackles for loss and broke up a total of seven passes.

#### Quickie Statistics (Final) Hamline University vs Gustavus Adolphus (Sep 20, 2014 at St. Peter, Minn.)

	HU	GAC
Score	19	48
FIRST DOWNS	21	33
RUSHES-YARDS (NET)	41-116	36-152
PASSING YDS (NET)	222	451
Passes Att-Comp-Int	36-20-1	45-32-0
TOTAL OFFENSE PLAYS-YARDS	77-338	81-603
Fumble Returns-Yards	0-0	0-0
Punt Returns-Yards	0-0	2-19
Kickoff Returns-Yards	6-202	4-88
Interception Returns-Yards	0-0	1-9
Punts (Number-Avg)	6-32.5	5-36.0
Fumbles-Lost	1-0	0-0
Penalties-Yards	5-49	10-136
Possession Time	30:01	29:59
Third-Down Conversions	4 of 18	7 of 14
Fourth-Down Conversions	3 of 6	1 of 1
Red-Zone Scores-Chances	3-4	6-6

		Re	u-201	ie sc	.ore	S-C	пап	ces	3-4	
Hamline Univer	sity								Gustavus Adol	phus
Rushing	No.	Gain	Loss	Ne	t T	ΓD	Lg	Avg	Rushing	No.
Austin Duncan	20	99	0	9	9	2	18	4.9	Luke Martinez	9
Josiah Harris	2	13	0	1	3	0	8	6.5	DaiVon Poole	12
Brendan Nachtrieb	5	14	3			0	5	2.2	David Cliett	4
Ryan Ferkinhoff	4	10	0	1	0	0	4	2.5	Leeland Lauti	5
Passing	c-	A-I	Y	ds 1	ΓD	Loi	ng :	Sack	Passing	С
Tim Bona	20-	35-1	2	22	1		25	2	Mitch Hendricks	31
Naji El-Araby	0-	1-0		0	0		0	0	Sam Lundberg	1
Receiving	No	. Yar	ds	TD	Lo	ng			Receiving	No
Phillip Sherman	- 6	5	63	0		16			Gabriel Boyce	1
Naji El-Araby	4		40	0		13			Matt Boyce	
Nick Kampa	3		39	0		25			George Buchner	
Hoyfal Adam	- 2	2	24	1		18			DaiVon Poole	

0	2 5 4	13 14 10	3 1	13 0 11 0	5	6.5 2.2 2.5	DaiVon Poole David Cliett Leeland Lauti	12 4 5	56 12 9		56 0 12 1 6 1	12 5 4	4.7 3.0 1.2
_	<b>C-</b> / 20-3	<b>A-I</b> 35-1	-	TD Lo			Passing Mitch Hendricks Sam Lundberg	C-/ 31-4 1-3	<b>A-I</b> 13-0	-	TD Lo	ong S	
	No.	Yard 6	s TD	Lon	9	·	Receiving Gabriel Boyce	No.	Yards	TD:	Lon	9	Ü
	6 4 3	4	0 0	1 2	6 3 5		Matt Boyce George Buchner	10 8 5	156	5 2	1	0	
	2	2 Yds	4 1 Ava	_	8	тв	DaiVon Poole  Punting	3 <b>No.</b>	38 Yds		Long	8	тв
	No.	195	32.5	29 39	Inzu	<u>, 10</u>	Thomas Schleusener		180	36.0		11120	

No. Gain Loss Net TD Lg Avg

Kick Returns Naji El-Araby Hoyfal Adam	No. 3 3	<b>Yards</b> 75 127	<b>TD</b> 0 0	Long 31 51	
Anthony Hill Zach Schwalbach Darrian Smith Jonny Nguyen	9-1 7-3 6-4 4-2	10 10 10 10 6	(	0.0 0.0 0.0 0.0 0.0	0 0 0 0

Punting Kvle Johnson

Punt Returns	No. '	Yards	TD	Long	
Michael Hintze	1	16	0	16	
Gabriel Boyce	1	3	0	3	
Kick Returns	No.	Yards	TD	Long	
Gabriel Boyce	3	69	0	32	
Matt Boyce	1	19	0	19	
Tackles	UA-A	Total	Sa	cks	TFL
Matt Keller	5-4	9		0.0	
Zack Martinez	5-3	8		0.0	1

Qtr	Time	Scoring Play	V-H
1st	09:20	GAC - David Cliett 3 yd run (Thomas Schleusener kick), 10-80 3:27	0 - 7
	00:10	GAC - Matt Boyce 35 yd pass from Mitch Hendricks (Thomas Schleusener kick), 6-61 1:59	0 - 14
2nd	14:35	GAC - Luke Martinez 11 yd run (Thomas Schleusener kick), 1-21 0:06	0 - 21
	09:51	HU - Austin Duncan 12 yd run (Forrest Coughlin kick), 8-70 2:18	7 - 21
	04:57	GAC - Matt Boyce 15 yd pass from Mitch Hendricks (Thomas Schleusener kick), 7-45 1:59	7 - 28
	01:06	HU - Hoyfal Adam 18 yd pass from Tim Bona (Forrest Coughlin kick failed), 4-69 0:40	13 - 28
	00:33	GAC - DaiVon Poole 15 yd pass from Mitch Hendricks (Thomas Schleusener kick failed), 3-69 0:27	13 - 34
3rd	02:54	GAC - Leeland Lauti 3 yd run (Thomas Schleusener kick), 15-89 6:03	13 - 41
	00:25	HU - Austin Duncan 9 yd run (Tim Bona pass failed), 6-53 2:21	19 - 41
4th	12:55	GAC - Jake Douglas 1 yd pass from Mitch Hendricks (Thomas Schleusener kick), 6-64 2:26	19 - 48





#### GAME 4 - SEPT. 27

#### GUSTAVUS 55 AUGSBURG 31

Minneapolis, Minn. (2,257) Edor Nelson Field 78°, Sunny and Warm

St. Peter, Minn. - Prior to kickoff between the Gustavus and Augsburg football teams on Saturday, Sept. 27, only two quarterbacks in the history of Gustavus football had eclipsed 400 yards passing in a single game. With 403 yards against Bethel in 1985, Dean Kraus was the sole member of the club for nearly 30 years. Although there still exists just two names on the exclusive list, one of those names now appears twice. By 3:51 p.m. this afternoon, junior Mitch Hendricks (Laporte, Minn.) accounted for 504 passing yards – shattering his own school-record, which he set last weekend with 443 yards against Hamline.

Before this season, only three quarterbacks had ever thrown for five touchdowns in a single game. Jordan Stolp '08 threw five in 2005 against Augsburg, and Jordan Becker '10 threw five in 2009 against Pacific Lutheran. In 1998 against Hamline, the other of those quarterbacks, Bob Southworth '99, threw for a school-record six touchdowns. In the 2014 season-opener against Crown, Mitch Hendricks joined the above predecessors with five touchdown strikes. By 3:51 p.m. today, Hendricks left them all behind with a school-record seven touchdown passes to four different receivers.

Through the opening three weeks of the season, the Hendricks-led Gustie air raid has been billed dynamic, surgical, and most often, efficient. It was just that in more against the Auggies this afternoon. By the final tick of the game clock at 3:51 p.m., Hendricks had completed 33 of his 39 passes for a completion percentage of 84.6. To add his name to the program's record book one more time, Hendricks tied the record for completions in a single game – matching Dean Kraus and Jordan Stolp's marks set in 1985 against Bethel and 2007 against St. Thomas, respectively. Matt Boyce caught three TDs and a total of 12 passes for a career-best 178 yards.

Thanks in large part to the single best game ever had by a Gustavus quarterback, the Gusties came away with 55-31 victory over Augsburg College in what was their first MIAC road test of the season. Gustavus improves to 4-0 overall and 2-0 in the MIAC with the win, while Augsburg drops to 2-2 overall and 1-1 in the MIAC with the loss. The Gusties begin their campaign with four straight wins for the first time since 1998.

For a second-straight week, both Matt Boyce (Jr., Excelsior, Minn.) and Gabriel Boyce (Jr., Excelsior, Minn.) finished the game with more than 100 yards receiving. Matt caught 12 passes for 178 yards and made three touchdown grabs, while Gabriel caught 11 passes for 154 yards with two touchdown receptions. Matt's 178 yards rank fifth in Gustavus history.

Hendricks spread the ball around to seven different receivers over the course of the afternoon. Outside the five touchdowns the Boyce twins accounted for, Harrison Feldcamp (Jr., Sibley, Iowa) caught one and Drew Frederickson (Fr., Forsyth. III.) caught the other. Frederickson's touchdown was the first of his collegiate career.

Featured in Gustavus's ground game was rookie DaiVon Poole (San Angelo, Texas) who became the first Gustie running back this season to rack up more than 100 yards rushing in a game. Poole finished with 101 yards on 21 carries (4.8 ypc) to go along with a three-yard touchdown plunge for the first score of the game.

Gustavus totaled 597 yards of total offense and scored over 50 points for the first time this season and the first time since putting up 52 against Hamline in 2013.

Despite Gustavus's offensive explosion, Augsburg's offense followed suit for much of the afternoon. Led by quarterback Ayrton Scott, the Auggies totaled 546 yards (200 rush, 346 pass). Through the air, Scott was 27-for-41 for 346 yards and three touchdowns. He also carried the ball 20 times or 94 yards with one rushing touchdown. Scott's favorite target was Joey Sonnenfeld who caught two touchdown passes and made eight catches for 140 yards. Gabriel Boyce made 11 catches for 154 to go along with two touchdown grabs.

In the end, turnovers and big plays by the Gustavus defense made the difference. The Gusties sacked Scott a total of four times and picked him off thrice. Zach Tvedten (Sr., Elmore, Minn.) had a pair of sacks, while Jake Forcier (Jr., Watkins, Minn.) came up with two interceptions, and Anthony Boyce (Sr., Excelsior, Minn.) recorded another. Anthony Boyce led the team with a game/season-high 11 tackles (5 solo). Zack Martinez (Jr., Lenexa, Kan.) finished next in line with nine (2 solo), and Xavier Fust (Sr., Columbia Heights, Minn.) recorded eight (2 solo).

When the scoring began halfway through the opening quarter, it came masses. Gustavus got on the scoreboard first when DaiVon Pool ran in from three yards out to put the Gusties on top 7-0 following Thomas Schleuesener's (Sr., Rapid City, S.D.) extra point.

Augsburg answered with a touchdown to tie the game at 7-7 on the next drive and the race was on. At the 1:47 mark of the first quarter, Mitch Hendricks found Matt Boyce on 20-yard strike for the first of their three touchdown connections. Schleuesener added the extra point to put Gustavus up 14-7.

Following a defensive stop, Gustavus got the ball back and quickly went to the air. Hendricks found Matt Boyce on a 25-passs and then connected with Drew Frederickson from 35 yards out for the score. Schleuesener missed the extra point and Gustavus was up 20-7 with 12:25 left in the second quarter.

After an over eight-minute Augsburg drive stalled at the Gustavus 31-yard-line, the Gusties took over with :40 seconds

remaining in the half. Disaster stuck on the opening play of the ensuing drive when Hendricks threw his first interception of the season. Despite the sudden momentum swing, Gustavus's defense held strong and allowed the Auggies just a field goal, which cut the lead to 20-10 at the half.

It took Hendricks and the Gustavus offense little time to get back on track in the third quarter. The Gusties marched 61 yards in just over two minutes, capping the drive with a 17-yard touchdown pass to Gabriel Boyce. Schleuesener's extra point pushed the score to 27-10.

The Gusties forced a punt on Augsburg's next possession and once again put together a touchdownscoring drive. This time, Hendricks finished what was an 82-yard drive with a six-yard pass to Harrison Feldcamp. With the extra point by Schleuesener, Gustavus led 34-10 with 4:45 left in the third. Anthony Boyce's interception set up Gustavus's victory-sealing score late in the fourth quarter.

Anthony Boyce's interception set up Gustavus's victory-sealing score late in the fourth quarter.

Facing their largest deficit of the game, the Auggies got their offense back on track with a 75-yard scoring drive that took just :53 seconds. Ayrton Scott broke free and went 42 yards for the touchdown, cutting the lead to 34-17 with 3:52 left in the third.

Gustavus responded to Augsburg's quick strike with one of its own. Following a 12-yard pass to Gabriel, and a 15-yard run by Poole, Hendricks went deep to Matt Boyce for a 49-yard touchdown – the team's longest pass play of the season. After the extra point, the Gusties were back up 14 points at 41-17 with 2:57 to go in the third.

Despite a 41-17 deficit after three quarters, Augsburg would not go away quietly. Ayrton Scott connected with Scott Bossard on an 11-yard touchdown pass, and then hit Joey Sonnenfeld from 74 yards out. The two scores came three minutes apart from one another, as Gustavus found itself clinging to a 41-31 lead with 111:14 remaining in the game.

Refusing to succumb to the same fate of recent Gustavus teams against Augsburg, the offense responded with 14 unanswered points and the defense came up with back-to-back interceptions. Anthony Boyce came up with the first pick with just under eight minutes remaining, and Forcier picked off his second pass of the day with four minutes to go.

Hendricks first orchestrated a seven-play, 76-yard drive that came to a quick conclusion when Gabriel Boyce caught a 49-yard touchdown pass — matching his brother's team/season-long. The junior quarterback then capitalized on the Boyce interception with a touchdown-scoring drive that put the nail in the coffin. With a two-yard pass to Matt Boyce with 4:24 on the clock, the game's scoring came to and end. Schleuesener tacked on an extra point to both scores to bring the score to a final at 55-31.

Peter Haugen earns his first win over Augsburg with today's victory and snaps the Auggies' five-year run along with it.

#### Quickie Statistics (Final) Gustavus Adolphus vs Augsburg College (09/27/14 at Minneapolis, Minn.)

	GAC	AUG
Score	55	31
FIRST DOWNS	26	29
RUSHES-YARDS (NET)	26-93	42-200
PASSING YDS (NET)	504	346
Passes Att-Comp-Int	39-33-1	42-27-3
TOTAL OFFENSE PLAYS-YARDS	65-597	84-546
Fumble Returns-Yards	0-0	0-0
Punt Returns-Yards	0-0	0-0
Kickoff Returns-Yards	5-54	4-84
Interception Returns-Yards	3-22	1-0
Punts (Number-Avg)	3-44.7	4-23.2
Fumbles-Lost	1-0	0-0
Penalties-Yards	7-51	6-42
Possession Time	26:49	33:11
Third-Down Conversions	4 of 9	9 of 16
Fourth-Down Conversions	1 of 1	1 of 2
Red-Zone Scores-Chances	5-6	3-3

tavus Adolp	hus						Augsburg Co	llege
nina	No	Gain Lose	Not	TD	10	Ava	Duching	N.

Gust

Rushing	No. Gain Loss Net TD Lg Avg		No. Gain Loss Net TD Lg Av	
DaiVon Poole	21 110 9 101 1 36 4.8			.5
David Cliett	1 3 0 3 0 3 3.0	Ayrton Scott	20 117 23 94 1 42 4.	.7
TEAM	1 0 3 -3 0 0 -3.0	Dantavian Sears	3 8 0 8 0 4 2	.7
Mitch Hendricks	3 6 14 -8 0 5 -2.7	Hunter Friesen	1 0 1 -1 0 0 -1	.0
Passing	C-A-I Yds TD Long Sack	Passing	C-A-I Yds TD Long Sac	ck
Mitch Hendricks	33-39-1 504 7 49 1	Avrton Scott	27-41-3 346 3 74	4
		TÉAM	0-1-0 0 0 0	0
Receiving	No. Yards TD Long	Receiving	No. Yards TD Long	
Matt Boyce	12 178 3 49	Joey Sonnenfeld	8 140 2 74	
Gabriel Bovce	11 154 2 49	J.Washington	5 71 0 30	
DaiVon Poole	4 44 0 20	Hunter Friesen	5 39 0 19	
George Buchner	2 58 0 44	Scott Bossard	3 39 1 14	
Punting	No. Yds Avg Long In20 T	B Punting	No. Yds Avg Long In20	тв
Thomas Schleusener	3 134 44.7 51 2	1 Connor Helgeson	3 66 22.0 41 0	0
		Ayrton Scott	1 27 27.0 27 1	0
Punt Returns	No. Yards TD Long	Punt Returns	No. Yards TD Long	
Kick Returns	No. Yards TD Long	Kick Returns	No. Yards TD Long	
Matt Bovce	2 23 0 12	Isiah Malone	3 62 0 24	
Hunter Johnson	2 22 0 15	Hunter Friesen	1 22 0 22	
Tackles	UA-A Total Sacks TFL	Tackles	UA-A Total Sacks TFL	
Anthony Boyce	5-6 11 0.0 1	A.Medina-Gonzlz	7-4 11 0.0 1	
Zack Martinez	2-7 9 0.0 1	Felix Coleman	6-3 9 0.0 0	

IFL	Sacks	iotai	UA-A	Tackies	IFL	Sacks	rotai	UA-A		rackies
1	0.0	11	7-4	A.Medina-Gonzlz	1	0.0	11	5-6	Boyce	Anthony
0	0.0	9	6-3	Felix Coleman	1	0.0	9	2-7	rtinez	Zack Ma
V-H							Play	Scoring I	Time	Qtr
7 - 0			62 3:24	Schleusener kick), 9-	ın (Thomas	ole 3 yd ri	aiVon Po	GAC - Da	06:43	1st
7 - 7				Brandyn Oliver kick), 11-74 3					03:29	
14 - 7			71 1:42	nomas Schleusener kick), 5-7	itch Hendricks (1	d pass from M	Boyce 20 y	GAC - Matt	01:47	
20 - 7		-60 0:20	ick failed), 2	icks (Thomas Schleusener I	from Mitch Hen	en 35 yd pass	Fredericks	GAC - Drew	12:25	2nd
20 - 10					d field goal,				80:00	
27 - 10			6-61 2:12	(Thomas Schleusener kick),	Mitch Hendrick	7 yd pass fron	iel Boyce 1	GAC - Gabr	12:48	3rd
34 - 10		6	ck), 9-82 3:4	ks (Thomas Schleusener ki	rom Mitch Hend	mp 6 yd pass	son Feldca	GAC - Harri	04:45	
34 - 17			:53	Oliver kick), 3-75 0	un (Brandyi	ott 42 yd r	rton Sc	AUG - Ay	03:52	
41 - 17			76 0:55	nomas Schleusener kick), 3-	itch Hendricks (1	d pass from M	Boyce 49 y	GAC - Matt	02:57	
41 - 25		6 3:38	Scott), 11-7	ashington pass from Ayrton	Ayrton Scott (J.	1 yd pass from	Bossard 1	AUG - Scott	14:19	4th
41 - 31			15 0:56	Ayrton Scott pass failed), 3-8	om Ayrton Scott	d 74 yd pass fr	Sonnenfeli	AUG - Joey	11:14	
48 - 31			7-76 3:04	(Thomas Schleusener kick).	Mitch Hendrick	9 vd pass from	iel Boyce 4	GAC - Gabr	08:10	
55 - 31			1 3:18	mas Schleusener kick), 7-4	ch Hendricks (TI	pass from Mit	Boyce 2 yd	GAC - Matt	04:24	
		6	6-61 2:12 ck), 9-82 3:4 :53 76 0:55 Scott), 11-7 i5 0:56 7-76 3:04	5-37 0:27 (Thomas Schleusener kick), tks (Thomas Schleusener kick) 3-75 0 tomas Schleusener kick), 3-3 schleusener kick), 3-4 sahington pass from Ayrton Scott pass failed), 3-6 (Thomas Schleusener kick), (Thomas Schleusener kick),	d field goal, Mitch Hendrick rom Mitch Hend un (Brandyri itch Hendricks ( Ayrton Scott (J. om Ayrton Scott Mitch Hendrick	Oliver 33 y 7 yd pass fron mp 6 yd pass ott 42 yd r d pass from M 1 yd pass fron d 74 yd pass fron 9 yd pass fron	randyn ( iel Boyce 1 son Feldca yrton Sc Boyce 49 y Bossard 1 Sonnenfeli iel Boyce 4	AUG - Br GAC - Gabr GAC - Harri AUG - Ay GAC - Matt AUG - Scott AUG - Joey GAC - Gabr	00:08 12:48 04:45 03:52 02:57 14:19 11:14 08:10	3rd





#### GAME 5 - OCT. 4

### CARLETON 0 GUSTAVUS 50

St. Peter, Minn. (3,196) Hollingsworth Field 48°, Sunny and Windy

**St. Peter, Minn.** – The Gustavus Adolphus football team thrilled the Homecoming crowd with 50-0 victory over Carleton College on Saturday afternoon at Hollingsworth Field. Gustavus improves to 5-0 overall and 3-0 in the MIAC, while Carleton drops to 1-4 overall and 0-3 in the MIAC. The Gusties are 5-0 for the first time since 1998.

The Mitch Hendricks (Sr., Bemidji, Minn.) led air raid continued, while the defense turned in its best performance of the season. Through the air, Hendricks threw four touchdown passes and finished 24-for-28 for 383 yards. He also added 69 yards on the ground, which included a 61-yard touchdown run. His top targets were the Boyce twins, who combined for 18 catches and 273 yards. Matt (Jr., Excelsior, Minn.) caught nine passes for 166 yards with two touchdowns, while Gabriel (Jr., Excelsior, Minn.) caught nine passes for 107 yards. As a whole, Gustavus totaled 607 yards (204 rush, 397 pass).

Gustavus's defense was as relentless as its offense. The Gusties held Carleton to just 58 net yards of total offense, which included 30 yards on the ground and 28 yards through the air. The Black and Gold registered a season-best six sacks, tallied 15 tackles for loss, and allowed the Knights just seven first downs all afternoon.

Even before a large number of the more than 3,100 fans had settled into their seats, Gustavus was taking to the air. On the first play from scrimmage, Mitch Hendricks went up top to Matt Boyce and connected on 42-yard fly that gave the Gusties 1st-and-10 on the Carleton 20-yard line. Two plays later Hendricks found Jordan Sorensen (So., St. Peter, Minn.) in the back of the end zone from 15 yards out with 13:31 on the clock. Thomas Schleusener (Rapid City, S.D.) added the extra point to put the Gusties on top 7-0.

Gustavus's defense forced its first of six total three-and-outs on Carleton's next possession, and Hendricks went back to work through the air. He completed five straight passes, took a break by handing the ball off to Leeland Lauti (Fr., Ewa Beach, Hawaii), and then capped the drive with a 30-yard strike to Matt Boyce on a skinny post for the touchdown. With Schleusener's extra point, Gustavus led 14-0 with 8:41 left in the first.

After establishing the passing game, Hendricks showed off his ability in the running game. On 1st-and-10 from the his own 39-yard-line, Hendricks found a hole on a quarterback draw and scampered 61 yards into the end zone for what was the team's longest offensive play from scrimmage this season. Schleusener tacked on the extra point to complete the first quarter's scoring and give the Black and Gold a 21-0 advantage.

On Gustavus's next offensive possession, Hendricks got his running backs involved in the passing game by finding DaiVon Poole (Fr., San Antonio, Texas) on a wheel route up the left sideline. Poole caught the pass and proceeded to outrun the defense 49 yards for the score. Schleusener's point after put the home team on top 28-0 with 13:37 left in the second quarter.

Although the offense was stopped on its next two possessions, Gustavus's defense got the ball back in the its hands with :38 seconds left in the half. All it took was :06 seconds for the Gusties to find the end zone, as Hendricks aired out a deep post to Boyce who tracked it down, secured the catch, and took it into the end zone for the touchdown. Schleusener's kick extended Gustavus's lead to 35-0, which it remained for the remaining minutes of the half.

By halftime, Hendricks was 17-or-20 for 275 yards with four passing touchdowns and one rushing. Gustavus allowed a net of just 46 yards despite Carleton controlling the clock for 18:17 of the half.

Although the Gusties drove nearly the entire length of the field in just under five minutes to start the second half, a Hendricks fumble inside the Carleton 10-yard-line gave the ball to the Knights with 10:15 on the clock.

Less than one minute after the fumble, the Gusties came up with a safety to push the lead to 37-0 with 9:17 left in the third. After his initial hole closed up, Carleton running back Chris Madden attempted to bounce the play outside where he was met by a triggering Nick Frandsen (Sr., North Oaks, Minn.) who came up and made the tackle in the end zone.

After Iker Ortiz Hidalgo (So., Cancun, Mexico) recovered a fumble that was stripped by Kyle Krzmarzick (Jr., Sleepy Eye, Minn.), Hendricks completed his final pass of the game to George Buchner (So., Excelsior, Minn.) for 29 yards to give Gustavus 1st-and-goal from the three-yard-line. Dailvon Poole plunged in from two yards for his second touchdown of the game. Poole finished the game with 46 yards on 17 carries and 46 yards on two catches. Schleusener missed the extra point and Gustavus led 43-0 with 3:45 to go in the third.

The game's final score came at the 2:34 mark of the fourth quarter when backup quarterback Sam Lundberg (Jr., Ellendale, Minn.) ran in from four yards out to cap a nine-play, 66-yard drive.

Leading Gustavus's stifling defensive effort in tackles was Jake Forcier (Sr., Watkins, Minn.) with seven (three solo). Barret Panning (Sr., Hamburg, Minn.) was unyielding at the line of scrimmage, finishing with two sacks and two tackles for loss.

Carleton quarterbacks Zach Creighton and Ethan Trujillo went a combined 4-for-8 for 14 yards through the air. Chriss Madden led the Knights on the ground with 30 yards on 15 carries.

#### Quickie Statistics (Final) Carleton College vs Gustavus Adolphus (Oct 04, 2014 at St. Peter, MN)

	CAR	GAC
Score	0	50
FIRST DOWNS	7	26
RUSHES-YARDS (NET)	39-30	39-204
PASSING YDS (NET)	28	397
Passes Att-Comp-Int	8-4-0	31-25-0
TOTAL OFFENSE PLAYS-YARDS	47-58	70-601
Fumble Returns-Yards	0-0	0-0
Punt Returns-Yards	0-0	4-6
Kickoff Returns-Yards	5-82	2-54
Interception Returns-Yards	0-0	0-0
Punts (Number-Avg)	9-36.9	2-38.0
Fumbles-Lost	2-1	4-2
Penalties-Yards	7-60	6-46
Possession Time	28:16	31:44
Third-Down Conversions	2 of 11	8 of 13
Fourth-Down Conversions	0 of 0	0 of 1
Red-Zone Scores-Chances	0-0	3-4

	Re	ed-Zone S	cores-C	hand	ces	0-0		3-4				
Carleton Colle	ge					Gustavus Adol	hus					
Rushing	No. Gain	Loss No	t TD	La	Ava	Rushing	No. 6	ain Lo	ss N	et TD	La /	Ava
Chris Madden	15 43	13 3	0 0	12	2.0	Mitch Hendricks	4	76	7	59 1	61 1	17.2
Tyler O'Keefe	7 19	2 1	7 0	9	2.4	DaiVon Poole	17	46	0 .	46 1	6	2.7
Zach Creighton	14 43	48 -	5 0	21	-0.4	Leeland Lauti	8	32	0	32 0	6	4.0
Ethan Trujillo	3 1	13 -1	2 0	1	-4.0	Sam Lundberg	3	31	1	30 1	27 1	0.0
Passing	C-A-I	Yds	TD Loi	ng S	Sack	Passing	C-2	A-I	Yds	TD Lo	ng S	ack
Zach Creighton	2-6-0	14	0	7	4	Mitch Hendricks	24-2	28-0	383	4	49	0
Ethan Trujillo	2-2-0	14	0	14	2	Sam Lundberg	1-3	3-0	14	0	14	0
Receiving	No. Ya	rds TD	Long			Receiving	No.	Yard:	s TD	Lon	q	
Zach Creighton	2	14 0	14			Matt Boyce	9	16	5 2			
Dane Birkeland	1	9 0	7			Gabriel Boyce	9	10	7 0	2		
Matt Mensinger	1	5 0	5			DaiVon Poole	2	41	5 1	4	9	
						George Buchner	2	4	5 0	2	9	
Punting	No. Yd	s Avg	Long 1	n20	ТВ	Punting	No.	Yds	Avg	Long	In20	ТВ
Eric Williams	9 33	2 36.9	52	1	. 0	Thomas Schleusener	2	76	38.0	40	0	1
Punt Returns	No. Yaı	rds TD	Long			Punt Returns	No.	Yards		Long		
						Gabriel Boyce	2	13		1.	5	
						George Buchner	1	-5	5 0	- (	)	
Kick Returns	No. Yaı	rds TD	Long			Kick Returns	No.	Yards	S TD	Long	,	
Chris Madden	2	41 0	26			Zach Burrington	2	54	1 0	34	1	
Zach Creighton	2	37 0	20									
Tackles		otal Sa	cks	TF	L	Tackles		Tota	al Sa	icks	TFL	
Dylan Saline	8-3		0.0		1	Jake Forcier	3-4		7	0.0	0	
Alexander Polk	7-0	7	0.0	-	0	Kyle Krzmarzick	5-0		5	0.0	0	
Zach Heinrich	4-3	7	0.0		0	Tyler lakes	4-1		5	1.0	1	

Zach Heinrich		4-3	7	0.0	0	Tyler Jakes	4-1	5	1.0	1		
Pat Da	le	6-0	6	0.0	1	Anders Raarup	3-1	4	0.0	1		
Qt	Time	Scoring P								V-H		
1st		GAC - Jordan Sorensen 15 yd pass from Mitch Hendricks (Thomas Schleusener kick), 4-62 1:29										
	08:41	GAC - Matt B	GAC - Matt Boyce 30 yd pass from Mitch Hendricks (Thomas Schleusener kick), 6-53 2:26									
	05:07	GAC - Mit	GAC - Mitch Hendricks 61 yd run (Thomas Schleusener kick), 3-92 0:29									
2nd	13:37	GAC - DaiVo	GAC - DaiVon Poole 49 yd pass from Mitch Hendricks (Thomas Schleusener kick), 6-74 2:23									
	00:32	GAC - Matt Boyce 47 yd pass from Mitch Hendricks (Thomas Schleusener kick), 2-47 0:06										
3rd	09:17	GAC - Nick Frandsen safety										
	03:45	GAC - DaiVon Poole 2 vd run (Thomas Schleusener kick failed), 3-32 0:42										
4th	02:34	GAC - Sam Lundberg 4 yd run (Thomas Schleusener kick), 9-66 4:57										