

2014 GUSTAVUS SCHEDULE

DATE	OPPONENT	TIME/RESULT	
SEPTE	MBER		
6	CROWN COLLEGE	W 44-7	
13	Lake Forest College	W 42-9	
20	HAMLINE UNIVERSITY	1:00 p.m.	
27	Augsburg College	1:00 p.m.	
OCTOBER			
4	CARLETON COLLEGE#	1:00 p.m.	
11	St. Olaf College	1:00 p.m.	
18	SAINT JOHN'S UNIVERSITY%	1:00 p.m.	
NOVEMBER			
1	BETHEL UNIVERSITY*	1:00 p.m.	
8	Concordia College	1:00 p.m.	
15	University of St. Thomas	1:10 p.m.	

HOME GAMES in BOLD FACE CAPS

Homecoming % Senior Day * Hall of Fame Day

Equipment Manager:

GUSTAVUS FOOTBALL FACTS

2013 Record:	6-4
2013 MIAC Record/Finish:	4-4/Fifth
All-Time Record:	475-339-21
All-Time MIAC Record:	374-244-13
MIAC Championships :	22
Lettermen Returning/Lost:	28/23
Starters Returning/Lost:	11/11
All-MIAC Honorees Returning/Lost:	1/5

GUSTAVUS QUICK FACTS

CODIMITOR	
Location:	St. Peter, Minnesota
Address:	800 West College Ave.
	St. Peter, MN 56082
Founded:	1862
Enrollment:	2,572
Nickname:	Golden Gusties
School Colors:	Black and Gold
Home Field:	Hollingsworth Field
NCAA Affiliation:	NCAA Division III
Conference:	Minnesota Intercollegiate Athletic
NCAA Affiliation:	NCAA Division III
President:	Rebecca M. Bergman
Athletic Director:	Tom Brown
Assistant Athletic Director:	Jared Phillips
Athletic Trainer:	Troy Banse

GAME 3



Hamline Pipers

2-0 Overall (0-0 MIAC)

Gustavus Adolphus Golden Gusties

1-0 Overall (0-0 MIAC)

GAME DAY INFORMATION

DATE: Saturday, September 20

TIME: 1:00 p.m.

SITE: St. Peter, Minnesota **STADIUM:** Hollingsworth Field

RADIO: KNUJ AM 860 - New Ulm, Minnesota WEB AUDIO: http://www.knuj.net/listen-live-knuj/WEB VIDEO: http://portal.stretchinternet.com/gac/

LIVE STATS: https://gustavus.edu/athletics/fb/LIVE/xlive.htm

OPENING KICK

The Gustavus Adolphus football team is set to begin Minnesota Intercollegiate Athletic Conference play with a home game against Hamline University on Saturday, Sept. 20 at 1:00 p.m. Gustavus heads into week three with a record of 2-0 after completing the non-conference portion of its schedule with a 42-9 victory over Lake Forest College last Saturday in Lake Forest, Illinois. The Hamline football team is also 2-0 following non-conference wins over UM-Morris 37-6 on Sept. 6 in Morris, Minnesota and Macalester College 23-13 last Saturday at Klas Field in St. Paul.

GUSTAVUS ATHLETICS ONLINE







YOUTUBE
youtube.com/gustavusathletics



Jed Friedrich

FACEBOOK facebook.com/GustieAthletics



FLICKR flickr.com/photos/gogusties



For up-to-date information on all Gustavus athletic teams, visit our website:

https://gustavus.edu/athletics

Football Media Contact

Sports Information Director: Ethan Armstrong Email: earmstr2@gustavus.edu Cell: 320-815-2351 Office: 507-933-7647



STATISTICAL COMPARISON

Team Statistics

GAC Offense		HU Offense
43.0	Scoring Average	30.0
889	Total Yardage	866
256	Rushing Yardage	543
676	Passing Yardage	323
133	Total Plays	161
58	Rushing Plays	98
75	Passing Plays	63
6.7	Average Per Play	5.4
3.7	Average Per Rush	5.5
9.0	Average Per Pass	5.13
11.1	Average Per Catch	8.5

GAC Defense		LFC Defense
13.0	Scoring Average	9.5
473	Total Yardage	397
223	Rushing Yardage	136
250	Passing Yardage	261
130	Total Plays	116
76	Rushing Plays	60
54	Passing Plays	56
3.6	Average Per Play	3.4
2.9	Average Per Rush	2.3
4.6	Average Per Pass	4.6
9.6	Average Per Catch	9.0

THE SERIES

Gustavus vs. Hamline

All-Time Record	58-23
Last Meeting	W 52-7
Current Streak	W - 9
II IA INI II	

Overall Record at Gustavus	21-31
vs. Hamline	5-0
Head Coach Chad Rogosheske Overall Record at Hamline	4-8

Last 10 Meetings:	8-7
razi in lifefillaz.	0-7

vs. Gustavus

0-1

<u>Date</u>	<u>Location</u>	Result
Oct. 5, 2013	St. Paul, Minn.	W 52-7
Sept. 29, 2012	St. Peter, Minn.	W 37-0
Oct. 8, 2011	St. Paul, Minn.	W 37-0
Oct. 9, 2010	St. Peter, Minn.	W 42-14
Sept. 19, 2009	St. Paul, Minn.	W30-24(20T)
Sept. 20, 2008	St. Peter, Minn.	W 21-14
Sept. 22, 2007	St. Peter, Minn.	W 57-21
Sept. 23, 2006	St. Paul, Minn.	W 20-8
Sept. 17, 2005	St. Paul, Minn.	L 3-7
Sept. 18, 2004	St. Peter, Minn.	L 18-20

GAME NOTES


GUSTIES TAKE TO GRIDIRON FOR 98TH

SEASON...The Gustavus football team began its 98th season today at Lloyd Hollingsworth Field on Saturday, Sept. 6. Over the previous 97 years, the Gusties have compiled a record of 475-339-21, including a record of 219-123-8 in St. Peter. With 22 Minnesota Intercollegiate Athletic Conference (MIAC) championships, Gustavus has claimed the second-most league titles in the 94-year history of the conference. Only Saint John's (31) has claimed more MIAC championships.

FOLLOW THE GUSTIES ON KNUJ...KNUJ

AM 860 out of New Ulm, Minnesota, will once again broadcast all ten Gustavus regular season football games. The voice of the Golden Gusties Tom Wheeler will handle the play-by-play duties for the ninth consecutive season. Wheeler will once again be joined by 1984 Gustavus graduate and former Gustie football player Ken Ericson on the live call of this year's games. Fans can listen to the KNUJ broadcasts on the Internet through the Gustavus Athletics website. New this season. Gustavus will provide a high definition video stream of all home games for viewing on your computer, tablet, or smart phone through GameCentral by Stretch Internet. GameCentral is available at: http://portal. stretchinternet.com/gac.

Calling All Captains... Of over 5,000 student-athletes who have played football for Gustavus in the 98-year history of the program, only 191 have earned the privilege to serve as team captain. Peter Haugen's captains this season include seniors Jake Forcier, Michael Hintze, and Zach Vine.



Head Coach Peter Haugen shown with this season's three captains.

SENIOR LEADERSHIP... In what has become a trend of Head Coach Peter Haguen's tenure, the 2014 Gustavus football roster once again features a great deal of senior leadership. With 21 seniors on this year's squad, the Gustavus roster features the fifth-most seniors on any Gustie football team since the turn of the century. The 2003 (28), 2002 (26), 2011 (23), and 2013 (22) teams are the only four squads during that span to have more or as many seniors wearing Black and Gold. This year's senior class features five defensive backs, six defensive lineman, three kickers, two wide receivers. two linebackers, one offensive lineman, and one tight end.

GUSTIE FOOTBALL AROUND THE

GLOBE... The 2014 Gustavus football team features a total of 111 players from ten different states and, for the third straight year, a second country outside the United States. Of those 111 players, 91 claim Minnesota as their native state. Four players call Illinois home, three hail from Kansas, and one player each from California, Colorado, Florida, Hawaii, Iowa, South Dakota, Wisconsin, and Texas represents the Stars and Stripes. Mexico once again makes its presence felt on this year's roster as it is the homeland of five Gusties, all of whom hail from Cancun.

FROM LAST WEEK....



TEAM OFFENSIVE Player of the Week #3 Mitch Hendricks Jr., Laporte, Minnesota Quarterback



TEAM DEFENSIVE Player of the Week #11 Zack Martinez Jr., Lenexa, Kansas Linebacker



TEAM SPECIAL TEAMS
Player of the Week
#94 Thomas Schleusener
Sr., Rapid City, South Dakota
Kicker/Punter

For more information about last week's game, please see the full recap and statistics on page 19.



THE SERIES... Saturday's game will be the 82nd meeting between Gustavus and Hamline on the gridiron. The Gusties hold the advantage in the all-time series witha record of 58-23. Gustavus has been in control of the series as of late, heading into today's contest riding an eight-game winning-streak over the Pipers. In last year's meeting between the two teams on Oct. 5 in St. Paul, the Gustie offense exploded for 489 total yards en route to a 52-7 victory. Running back Jeffrey Dubose '14 scored five touchdowns and gained 200 vards on 16 carries, while Gustavus's defense forced two turnovers, allowed just 263 total yards, and recovered a fumble for a touchdown.

MEET THE HEAD COACHES... Head Coach Peter Haugen is at the beginning of his sixth season at the helm of the Gustavus football program. Haugen has a combined record of 21–31 in his first five-plus seasons. A graduate of Bethel University, Haugen was the head coach at Washburn High School in Minneapolis prior to coming to Gustavus.

Hamline head coach Chad Rogosheske is in his second season at the head of the Piper football team. A 1997 graduate of Hamline University, Rogosheske made his way back to his alma mater after spending two seasons as the offensive line coach at Bucknell University. In his first season as head coach he led the Pipers to an overall record of 2–8 and an MIAC mark of 1–7.

HENDRICKS STAYS HOT...Junior quarterback Mitch Hendricks (Laporte, Minn.) enters the third week of the season one of the hottest players in the country. Accounting for 75-percent of Gustavus's total offense and 10 (one rushing, nine passing) of the team's 11 offensive touchdowns, Hendricks is enjoying one of the best starts to a season by a quarterback in Gustavus football history. After throwing five touchdown passes and adding another one on the ground against Crown, the junior followed up with four touchdown strikes and 356 yards after completing 32 of his 41 passes against Lake Forest. His 356- yard passing total ranks sixth in program history and is the second time in his career that he has eclipsed the 300-yard mark. Compared to the rest of the NCAA Division III quarterbacks across the country, Hendricks ranks third in third in completion percentage (79.7%). fourth in passing touchdowns (9), fifth in passing efficiency (5), 11th in passing yards (637), and 16th in passing yards per game (318.5). The Bemidji product is responsible for 60 of the team's 86 points, a total that leads MIAC schools and ranks fourth in the country.

FAST START AND MIAC OPENERS... At

2-0 overall following non-conference play, the Gustavus football team is off to its best start since the 2008 season when the Gusties opened up with wins over Coe College (27-19) and Hamline (21-9). Over the past 20 seasons, Gustavus has begun the year 2-0 a total of six times averaging 6.6 wins in those six seasons. Now in their 91st year as a charter member of the Minnesota Intercollegiate Athletic Conference. Gustavus boasts an all-time conference record of 374-244-13, which includes a record of 51-34-5 in MIAC season openers. Gustavus's first MIAC contest was in 1920 when the Gusties fell at the hands of St. Olaf by a final score of 14-0. The last time Gustavus and Hamline began MIAC play against one another occurred in 2009 and resulted in a thrilling 30-24 victory in double-overtime for the

MICHAEL HINTZE SETTLES INTO NEW

ROLE...After spending his first two seasons as a member of the receiving corps and missing his junior year because of an injury, senior Michael Hintze (Brooklyn Park, Minn.) has settled into a new role at cornerback. Although Gustie fans can still expect to see No. 5 running routes in certain offense packages, Hinzte joins a secondary that is both deep and experienced. So far, he has recorded four tackles (three solo), picked off one pass, and broken up one other. On Saturday at Lake Forest, not only did Hintze lay a downfield block that opened a lane on Xavier Fust's interception return, but he was also "Johnny on the spot" when Fust fumbled into the end zone. The fumble recovery touchdown was Hintze's first score since catching a 15-yard touchdown pass from Tim Stepka '13 on Nov. 3, 2012, against Carleton. Gustavus's starting secondary of Hintze and Nick Frandsen (Sr., North Oaks, Minn.) at corner, and Fust and Jake Forcier (Sr., Watkins, Minn.) at safety has combined for three interceptions, nine pass break-ups, and is currently the ranked 26th in the country in passing yards allowed per game at 125.

GUSTAVUS RECORD WHEN...

At home	1-0
On the road	1-0
On grass	0-0
On field turf	2-0
Start with the ball	1-0
Start on defense	1-0
Leading after 1st quarter	1-0
Trailing after 1st quarter	1-0
Tied after 1st quarter	0-0
Leading at Halftime	2-0
Trailing at halftime	0-0
Tied at halftime	0-0
Leading after 3rd quarter	2-0
Trailing after 3rd quarter	0-0
Tied after 3rd quarter	0-0
GAC scores first	1-0
Opponent scores first	1-0
Largest halftime lead Largest halftime deficit	20 N/A
GAC scores 20 or more points	N/A 2-0
Opponent held to 20 points or under	2-0
Games decided by 1-3 points	0-0
Games decided by 4-10 points	0-0
Games decided by 11-20 points	0-0
Games decided by 21 or more points	2-0
GAC passes for 200 yards or less	0-0
GAC passes for 201-300 yards	1-0
GAC passes for 301-400 yards	1-0
Opponent passes for 200 yards or less	2-0
Opponent passes for 201–300 yards	0-0
Opponent passes for 301 yards or more	0-0
GAC runs for 100 yards or less	0-0
GAC runs for 101–150 yards	2-0
GAC runs for 151–200 yards	0-0
GAC runs for 201 yards or more	0-0
Opponent runs for 100 yards or less	1-0
Opponent runs for 101–150 yards	0-0
Opponent runs for 151–200 yards	1-0
Opponent runs for 201 yards or more	0-0
GAC totals 400 yards or less	2-0
GAC totals 401 yards or more	0-0
GAC commits more turnovers	1-0
Opponent commits more turnovers	1-0
Turnovers equal	0-0
GAC has more penalties	2-0
Opponent has more penalties	0-0
Penalties equal	0-0
GAC leads in time of possession	1-0
Opponent leads in time of possession	1-0
GAC has more first downs	2-0
Opponent has more first downs	0-0



2014 MIAC STANDINGS

SCHOOL	MIAC	OVERALL
Augsburg	0-0	1-1
Bethel	0-0	0-1
Carleton	0-0	1-1
Concordia	0-0	2-0
Gustavus	0-0	2-0
Hamline	0-0	2-0
Saint John's	0-0	2-0
St. Olaf	0-0	0-2
St. Thomas	0-0	2-0

AROUND THE LEAGUE (games for 9/20)

St. Olaf at Bethel	1:00 p.m.
Concordia at Saint John's	1:00 p.m.
Augsburg at Carleton	1:00 p.m.
Hamline at Gustavus	1:00 p.m.

MIAC WEEKLY AWARD WINNERS

MIAC Co-Offensive Players-of-the-Week

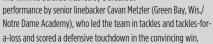
Ayrton Scott, Augsburg *Minneapolis, Minn./Southwest*

Sam Sura, Saint John's

South St. Paul, Minn./South St. Paul
The second week of the 2014 MIAC football season
was filled with numerous outstanding offensive
performances, with a pair of record-setting efforts
by two juniors rising to the top. Augsburg QB Ayrton
Scott (Minneapolis, Minn./Southwest) racked up 504
yards of total offense and seven total touchdowns
while becoming the Auggies all-time leading rusher, and Saint
John's RB Sam Sura set a new Johnnie school record with 281 yards



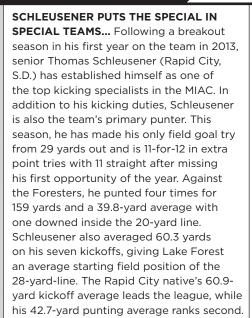
Cavan Metzler, St. Thomas
Green Bay, Wis./Notre Dame Academy
The St. Thomas defense had a superb performance
in Saturday's 46-0 shutout win over UW-La Crosse.
The Tommie defense was led by a breakout



MIAC Special Teams Player-of-the-Week Brandt Davis, Carleton

La Verne, Calif./Bonita

The Carleton football team scored its first victory of the season Saturday with a 40-14 win over Knox, and the leg of kicker Brandt Davis (La Verne, Calif./ Bonita) was a big factor in the victory. The Knights sophomore sent all six of his attempts through the uprights and played a huge role in the field-position game with his kickoffs.



HISTORY LESSON: Ninety years ago this week, the 1924 Gustavus football team began practicing on what was Hallander Field with one of its largest, most veteran rosters. Although the Gusties finished their 1924 campaign just 2-5-1 overall and 2-3-1 in the MIAC, that season marked a significant turning point and a dawning of a new era in Gustavus football. With athletics on the rise at the College, the Board of Trustees approved the addition of a full-time assistant coach to assist then head coach D.C. Mitchell. The choice was then made to hire George Myrum—a decision that would have a profound impact on Gustavus and its athletics program for decades to come. A native of Worthington and graduate of the University of Minnesota, Myrum accepted the position as Mitchell's assistant along with head coaching duties for the baseball team. After two seasons on staff, Myrum took over the reigns of the program and led the Black and Gold during one of its most successful eras. He won six MIAC championships and put together an overall record of 63-20-6 from 1926 to 1938. Tragically, coach Myrum was killed on November 12, 1938, when the bus carrying the team home from the season's final game at St. Norbert's College in DePere, Wisc., crashed into a stalled truck. An early pioneer in collegiate athletics, he planned and supervised the construction of the first Gustavus football stadium, which opened in 1929 and was used until 2006.

IN THE RED ZONE...Through two games, when the Gustavus football team enters the red zone, it scores. The Gusties are 8-for-8 in red zone scoring with seven of those

scores being touchdowns. No team in the MIAC has more red zone touchdowns. Hamline is 9-for-13 in red zone scoring with six of those seven scores being touchdowns.

BY THE NUMBERS...

- **7 -** The number of combined touchdown receptions twins Matt and Gabriel Boyce have recorded this season. Matt has caught four touchdowns (6th/NCAA), while Gabriel has caught three (11th/NCAA). They have each caught 15 passes with Matt racking up 225 yards and Gabe totaling 175.
- **34 -** The amount of rushing yards Gustavus allowed Lake Forest last weekend. To go along with the 179 yards Gustavus gave up through the air, the Foresters managed just 213 yards of total offense the Gusties' best defensive performance since holding Carleton to seven points and just 141 yards on Nov. 12, 2011.
- 19 Where Gustavus's scoring average of 43.0 points per game ranks in the nation. The Gusties currently boast the 13th ranked passing offense (338.0 ypg) and are averaging 444.5 total yards per game. Gustavus has given up an average of 13 points and rank 22nd in total defense, allowing an average of 111.5 yards rushing and 125 yards passing for a total of 236.5 yards per game.
- **32 -** The percentage of Hamline's total plays running back Austin Duncan has carried the ball in. Duncan has totaled 390 yards on 51 carries for an average of 7.6 yards per rush. His total rushing yards and per-game average (195.0) currently rank second in the nation.
- **60 -** Gustavus's league-leading third down conversion percentage. The Gusties are 12-for-20 on third down this season. Defensively, opponents are a combined 14-for-35 for a conversion rate of 41-percent.
- 17 The team-best number of tackles Zack Martinez has registered thus far. Martinez is currently the fifth-ranked tackler in the MIAC.



OFFENSE

Left Tackle	67	Scott Newby	Jr.	6-2	260	Lakeville, Minn./Lakeville South
	60	Jake Schmitz	So.	6-4	245	North Branch, Minn./North Branch
Left Guard	66	Zach Vine	Sr.	5-11	255	Lino Lakes, Minn./Centennial
	74	Zach LaFavor	Fr.	6-1	295	Le Center, Minn./New Prague
Center	62	Marcus Kelly	Jr.	6-1	260	Woodbury, Minn./East Ridge
	70	Jeremy Pastir	Fr.	5-10	275	Plymouth, Minn./Benilde-St. Margaret's
Right Guard	63	Isaac Kotila	So.	6-3	260	Buffalo, Minn./Maple Lake
	72	Patrick Rosvold	Jr.	5-10	240	Inver Grove Heights, Minn./South St. Pau
Right Tackle	59	Joe Theiler	So.	6-0	245	Maple Grove, Minn./Totino-Grace
	60	Jake Schmitz	So.	6-4	245	North Branch, Minn./North Branch
Quarterback	3	Mitch Hendricks	Jr.	5-11	160	Laporte, Minn./Bemidji
-	10	Sam Lundberg	Jr.	5-10	195	Ellendale, Minn./NRHEG
Running Back	34	David Cliett	So.	5-9	200	Maplewood, Minn./Hopkins
	6	Luke Martinez	Jr.	6-1	210	Lenexa, Kan./Saint Thomas Aquinas
Tight End	1	Harrison Feldkamp	Jr.	6-4	240	Sibley, Iowa/Sibley-Ocheyedan
	45	Jake Douglas	Jr.	6-3	220	Montevideo, Minn./Montevideo
Wide Receiver	81	Matt Boyce	Jr.	6-2	175	Excelsior, Minn./Minnetonka
	8	Spencer Chinelly	Sr.	6-0	190	Bloomington, Minn./Jefferson
Wide Receiver	2	George Buchner	So.	6-0	195	Excelsior, Minn./Minnetonka
	14	Drew Fredericksen	Fr.	6-1	170	Forsyth, III./Maroa-Forsyth
Wide Receiver	4	Gabriel Boyce	Jr.	5-10	175	Excelsior, Minn./Minnetonka
	80	Jordan Sorensen	So.	5-6	145	St. Peter, Minn./St. Peter

DEFENSE

Defensive End	21	Andrew Lonneman	Sr.	6-3	230	Adrian, Minn./Adrian
	50	Barret Panning	Sr.	6-2	220	Hamburg, Minn./Central
Defensive Tackle	69	Travis Pepper	Sr.	6-2	295	Overland Park, Kan./Blue Valley West
	93	Mitch Snare	Sr.	6-0	280	Rosemount, Minn./Rosemount
Defensive Tackle	71	Zach Severson	Sr.	6-0	265	Savage, Minn./Burnsville
	40	Zach Tvedten	Sr.	5-10	215	Elmore, Minn./Blue Earth Area
Defensive End	95	Adam Neubarth	Jr.	6-3	240	Cologne, Minn./Central
	90	Iker Oritz Hidalgo	So.	6-2	205	Cancun, Mexico
Outside Linebacker	11	Zack Martinez	Jr.	6-1	220	Lenexa, Kan./Saint Thomas Aquinas
	7	Kyle Krzmarzick	Jr.	5-10	210	Sleepy Eye, Minn./Sleepy Eye St. Mary's
Middle Linebacker	24	Matt Keller	Sr.	6-0	225	Eagan, Minn./Eagan
	56	Tyler Jakes	So.	5-11	210	North Mankato, Minn./West
Outside Linebacker	25	Anthony Boyce	Sr.	6-1	215	Excelsior, Minn./Minnetonka
	30	Mason Kaliszewski	So.	5-11	215	Dayton, Minn./Totino-Grace
Cornerback	12	Nick Frandsen	Sr.	6-1	185	North Oaks, Minn./Totino-Grace
	31	Jacob Gonzalez	Fr.	5-11	175	Woodbury, Minn./Hill-Murray
Strong Safety	27	Xavier Fust	Sr.	5-10	205	Columbia Heights, Minn./Totino-Grace
	46	Levi Gibbs	Jr.	6-1	190	LaPorte, Colo./Poudre
Free Safety	37	Jake Forcier	Sr.	6-1	190	Watkins, Minn./Eden Valley-Watkins
	38	Zach Burrington	Sr.	6-1	195	Plymouth, Minn./Maple Grove
Cornerback	5	Michael Hintze	Sr.	5-10	190	Brooklyn Park, Minn./Park Center
	20	Tanner Jensen	So.	6-1	160	Lewiston, Minn./Lewiston-Altura

SPECIALISTS

Kicker	94	Thomas Schleusener	Sr.	6-4	200	Rapid City, S.D./Stevens
Punter	94	Thomas Schleusener	Sr.	6-4	200	Rapid City, S.D./Stevenss
Long Snapper	42	Parker Gessner	Jr.	5-9	175	Anoka, Minn./St. Francis
Short Snapper	18	Schuyler Thompson	Fr.	6-4	180	Millville, Minn./Plainview-Elgin-Millville
Holder	80	Jordan Sorensen	So.	5-6	145	St. Peter, Minn./St. Peter
Kick Returner	4	Gabriel Boyce	Jr.	5-10	175	Excelsior, Minn./Minnetonka
Kick Returner	81	Matt Boyce	Jr.	6-2	175	Excelsior, Minn./Minnetonka
Punt Returner	4	Gabriel Boyce	Jr.	5-10	175	Excelsior, Minn./Minnetonka

GUSTAVUS QUICK FACTS

School: Gustavus Adolphus College **Location:** St. Peter, Minnesota **Address:** 800 West College Ave.

St. Peter, MN 56082
Founded: 1886
Enrollment: 2,500
Nickname: Golden Gusties
Colors: Black and Gold
Stadium: Hollingsworth Field

Surface: Field Turf

Conference: Minnesota Intercollegiate Athletic

Conference (MIAC)

President: Rebecca M. Bergman Athletics Director: Tom Brown AD Office Phone: 507-933-7005 AD Email: brownie@gustavus.edu Head Trainer: Troy Banse

Compliance Coordinator: Jared Phillips Assistant Athletic Director: Jared Phillips Senior Women's Administrator: Kari Eckheart

Equipment Manager: Jed Friedrich National Affiliation: NCAA Division III Athletics Phone: 507-933 7617 Website: www.gustavus.edu/athletics

Sports Information Director: Ethan Armstrong

SID Cell Phone: 320-815-2351 SID Email: earmstr2@gustavus.edu Head Coach: Peter Haugen

Phone: 507-933-7600 Email: phaugen2@gustavus.edu Alma Mater/Year: Bethel, 1991

Record/current school: 21-31 (Sixth season)

MIAC Record: 14-26 Assistant Coaches:

Corey Shea, Defensive Coordinator Charlie Cosgrove, Co-Offensive Coordinator Carlin Shoemaker, Co-Offensive Coordinator

Nate Johnson, Defensive Backs Eli Shoemaker, Wide Receivers Marc Bachman, Defensive Line Dennis Baldus, Defensive Line Christian White, Kickers 2013 Overall Record: 6-4

2013 MIAC Record/Place: 4-4 (Fifth)
Starters Returning/Lost: 10/12
Offensive Formation: Spread

Base Defensive Formation: 4-3 Captains: Michael Hintze, Jake Forcier,

Zach Vine

First Year of Football: 1902

All-Time NCAA Tournament Record: 0-1 Last Postseason Appearance: 1987

All-Time Football Record: 474-339-21 (.580)

MIAC Championships: 22

1926, 1927, 1933, 1935, 1936, 1937, 1940, 1945, 1946, 1950, 1951, 1952, 1953, 1954, 1955, 1958, 1959,

1967,1968, 1971, 1972, 1987





OFFENSE

Left Tackle	75	Juan Burciaga	6-2	320	Sr.	Laveen, AZ/Caesar Chavez
	76	Travis Whitt	6-3	315	So.	Racine, WI/William Horlick
Left Guard	58	Brandon Vongkeo	5-10	235	Sr.	Rochester, MN/Century
	62	Gimal Reed	5-11	275	Fy.	Phoenix, AZ / Central
Center	54	Alec Grimm	6-0	265	Sr.	Bainbridge Island, WA / Bainbridge
	76	Travis Whitt	6-3	315	So.	Racine, WI / William Horlick
Right Guard	65	Austin Niederkorn	5-11	240	Sr.	North Branch, MN / North Branch
	63	Angel Arevalo	5-10	270	So.	Phoenix, AZ / Central
Right Tackle	50	Jacob Skarhus	6-1	265	Jr.	Richmond, GA / Richmond Hill
	77	Bailey West	6-1	252	Fy.	Princeton, MN / Princeton
Quarterback	2	Tim Bona	6-2	225	Jr.	Columbia Heights, MN / Columbia Heights
	11	Josh Mitchell	LB	6-0	195	Sr. Blaine, MN / Blaine
Running Back	28	Austin Duncan	6-0	205	Jr.	New Orleans, LA / Jesuit
	34	Brendan Nachtrieb	5-11	210	Fy.	Metamora, IL / Metamora Township
Running Back	24	Ryan Ferkinhoff	5-9	190	Sr.	St. Anthony, MN / St. Anthony Village
	42	Josiah Harris	6-0	190	So.	River Falls, WI / River Falls
Tight End	87	Phillip Sherman	6-0	200	Jr.	Fort Walton Beach, FL / Choctowhatchee
	85	Noah Pesola	6-6	210	So.	Perham, MN / New York Mills
Wide Receiver	3	Hoyfal Adam	5-10	170	Sr.	Brooklyn Park, MN / Robbinsdale Cooper
	5	Naji El-Araby	5-10	165	So.	Blaine, MN / Blaine
Wide Receiver	19	Nick Kampa	5-10	170	So.	St. Anthony, MN / St. Anthony Village
	7	Derick Fleming	6-2	185	Jr.	New Orleans, LA / East Ascension



Defensive End	53	Matt Wildes	6-2	245	Jr.	Shoreview, MN / Mounds View
	97	Lucjan Januszewski	6-1	215	So.	St. Paul, MN / Como Park
Nose Tackle	80	Travis Jacobson	6-2	250	Fy.	Breezy Point, MN / Pequot Lakes
	64	Alonzo Duarte	5-7	230	So.	Chandler, AZ / Chandler
Defensive End	99	TaSawn Burton	5-11	235	So.	Eau Claire, WI / Memorial
	55	Kaden Meeds	5-6	180	So.	New Richmond, WI / New Richmond
Linebacker	22	Corey Touchette	6-2	195	Sr.	Bainbridge Island, WA / Bainbridge Island
	20	Dillon Schullo	5-10	165	Sr.	Nowthen, MN / Rogers
Linebacker	18	Joshua Rudesill	5-6	192	So.	River Falls, WI / River Falls
	44	Evan Juel	6-1	210	Sr.	Albany, MN / Albany
Linebacker	33	Cody Vaughn	5-8	215	So.	Edina, MN / DeLaSalle
	27	Jonny Nguyen	6-0	206	So.	Mounds View, MN / Irondale
Linebacker	32	Corey Gardner	6-0	180	Jr.	Golden, CO / Golden
	31	Zaman Herrera	6-1	197	Fy.	Wellington, FL / Palm Beach Central
Cornerback	25	Jesse Green	5-8	150	So.	Cannon Falls, MN / Hastings
	35	Terry Pegues	5-10	195	Fy.	Mt. Gilead, NC / West Montgomery
Safety	14	Zach Schwalbach	6-2	170	So.	Stewartville, MN / Stewartville
	6	Darrian Smith	5-9	185	Jr.	Buford, GA / Buford
Safety	1	Anthony Hill	6-2	200	So.	Brooklyn Park, MN / Champlin Park
	47	Forrest Coughlin	6-0	180	Jr.	Maple Lake, MN / Maple Lake
Cornerback	21	Jack Swanberg	5-11	185	Jr.	Le Sueur, MN / Le Sueur-Henderson
	13	Nowa Blabuh	5-9	175	Fy.	Minneapolis, MN / Henry

SPECIALISTS

						
Kicker	47	Forrest Coughlin	6-0	180	Jr.	Maple Lake, MN / Maple Lake
Punter	16	Kyle Johnson	6-3	190	Fy.	Chandler, AZ / Seton Catholic
Long Snapper	82	Nathan Oukrop	6-1	195	Fy.	Hill City, MN / Hill City
Short Snapper	82	Nathan Oukrop	6-1	195	Fy.	Hill City, MN / Hill City
Holder	23	Christian Rund	6-3	180	Fy.	South St. Paul, MN / South St. Paul
Kick Returner	3	Hoyfal Adam	5-10	170	Sr.	Brooklyn Park, MN / Robbinsdale Cooper
Kick Returner	5	Naji El-Araby	5-10	165	So.	Blaine, MN / Blaine
Punt Returner	4	Zach Deitchman	5-9	180	Sr.	Phoenix, Ariz. / Mountain Pointe



Location: St. Paul, Minnesota

Team Name: Pipers

School Colors: Burgundy and Gray

Founded: 1854

Enrollment: 5,166 (all programs)

Conference: MIAC

Stadium: Klas Field (2,000)
Surface: Prestige Synthetic
Affiliation: NCAA Division III
Head Coach: Chad Rogosheske

Head Coach Office Phone: 651-523-2595 Record at School (Years): 4-8 (2nd season) Sports Information Director: David Wright

SID Office Phone: 651-523-2786

E-Mail: dwright08@hamline.edu

Website: www.hamlineathletics.com

2013 Overall Record: 2-8

2012 MIAC Record (Finish): 1-7 (8th)





GUSTAVUS NUMERICAL ROSTER

No.	Name	Yr.	Pos.	Ht.	Wt.	Hometown/ High School	47	Derek Lauermann	Fr.	DB	5-9	185	Eagan, Minn./Eagan
1	Harrison Feldkamp	Jr.	TE	6-4	240	Sibley, lowa/Sibley-Ocheyedan	48		Fr.	LB	6-3	205	Watertown, Minn./Watertown Mayer
2	George Buchner	So.	WR	6-0	195	Excelsior, Minn./Minnetonka	48		Jr.	LB	5-10	210	East Bethel, Minn./St. Francis
3	Mitch Hendricks	Jr.	QB	5-11	160	Laporte, Minn./Bemidji	49		Fr.	LB	5-10	195	Excelsior, Minn./Minnetonka
4	Gabriel Boyce	Jr.	WR	5-10	175	Excelsior, Minn./Minnetonka	50	•	Sr.	DL	6-2	220	Hamburg, Minn./Central
5	Michael Hintze	Sr.	DB/W		190	Brooklyn Park, Minn./Park Center	51	=	Fr.	LB	5-10	210	New Prague, Minn./New Prague
6	Luke Martinez	Jr.	TE	6-1	210	Lenexa, Kan./Saint Thomas Aquinas	52	•	So.	LB	6-0	200	La Crosse, Wis./Aquinas
7	Kyle Krzmarzick	Jr.	LB	5-10	210	Sleepy Eye, Minn./Sleepy Eye St. Mary's	53		50.	LB	6-1	210	Norwood, Minn./Central
			WR		190						5-10	240	
8	Spencer Chinelly	Sr.		6-0		Bloomington, Minn./Jefferson	54		Fr.	DL			Montgomery, Minn./Tri-City United
9	S. Pablos Velez Medina	So.	WR	6-3	195	Cancun, Mexico/Instituto Cesare	55		Jr.	0L	6-0	250	Jackson, Minn./Jackson County Central
10	Sam Lundberg	Jr.	QB	5-10	195	Ellendale, Minn./NRHEG	56	•	So.	LB	5-11	210	North Mankato, Minn./West
11	Zack Martinez	Jr.	LB	6-1	220	Lenexa, Kan./Saint Thomas Aquinas	57	, ,	Fr.	LB	6-0	200	Blaine, Minn./Blaine
12	Nick Frandsen	Sr.	DB	6-1	185	North Oaks, Minn./Totino-Grace	58		So.	LB	6-1	200	Richfield, Minn./Richfield
12	Nick Vanek	Fr.	QB	6-4	185	Prior Lake, Minn./Prior Lake	58		Fr.	0L	6-5	330	Cambridge, Minn./Cambridge-Isanti
13	Michael Schnabel	Sr.	WR	6-2	185	Champlin, Minn./Champlin Park	59		So.	0L	6-0	245	Maple Grove, Minn./Totino-Grace
14	Drew Fredericksen	Fr.	WR	6-1	170	Forsyth, III./Maroa-Forsyth	60	Jake Schmitz	So.	0L	6-4	245	North Branch, Minn./North Branch
15	Anders Raarup	Fr.	LB	6-2	215	Eagan, Minn./St. Thomas Academy	61	Matt Mehrkens	Fr.	DL	6-0	200	Virginia, Minn./Virginia
16	Tanner Mireault	Fr.	DB	6-0	170	Mahtomedi, Minn./Mahtomedi	62	Marcus Kelly	Jr.	0L	6-1	260	Woodbury, Minn./East Ridge
17	Aaron Peterson	Fr.	RB	6-0	175	Owatonna, Minn./Owatonna	63	Isaac Kotila	So.	0L	6-3	260	Buffalo, Minn./Maple Lake
18	Mauricio Miranda Flores	So.	DB	5-11	165	Cancun, Mexico/La Salle Cancun	64	Jake Langevin	Fr.	0L	6-2	305	Cannon Falls, Minn./Cannon Falls
18	Schuyler Thompson	Fr.	QB	6-4	180	Millville, Minn./Plainview-Elgin-Millville	65	Ethan Stordahl	Fr.	0L	6-2	220	Eden Prairie, Minn./Eden Prairie
19	Mitch Feske	So.	WR	6-2	170	St. Paul, Minn./Johnson	66		Sr.	0L	5-11	255	Lino Lakes, Minn./Centennial
20	Tanner Jensen	So.	DB	6-1	160	Lewiston, Minn./Lewiston-Altura	67		Jr.	0L	6-2	260	Lakeville, Minn./Lakeville South
20	Karim Ortiz Ham Sosa	Fr.	RB	5-11	180	Bahia De Banderas, Mexico/Leonardo Da Vinci	68	•	Fr.	DL	6-0	210	New London, Minn./New London-Spicer
21	Andrew Lonneman	Sr.	DL	6-3	230	Adrian, Minn./Adrian	69		Sr.	DL	6-2	295	Overland Park, Kan./Blue Valley West
22	Jamari Brooks-Gladden		DB	5-10	205	Chicago, III./Lincoln Park	70	• •	Fr.	OL.	5-10	275	Plymouth, Minn./Benilde-St. Margaret's
23	Philip Sun	Jr.	DB	5-10	200	Doral, Fla./International American School	71	•	Sr.	DL	6-0	265	Savage, Minn./Burnsville
23	Jordan Nelson	Fr.	RB	5-10 5-10	185	Lake Lillian, Minn./ACGC	72		Jr.	OL	5-10	240	Inver Grove Heights, Minn./South St. Paul
24	Matt Keller	Sr.	LB	6-0	225	Eagan, Minn./Eagan	73		Jr.	OL.	6-1	285	Edina, Minn./Edina
25	Anthony Boyce	Sr.	LB	6-1	215	Excelsior, Minn./Minnetonka	74		Fr.	OL	6-1	295	Le Center, Minn./New Prague
25	Jake Olson	Fr.	RB	5-10	195	Stillwater, Minn./Stillwater Area	75		Fr.	0L	6-2	250	Mendota Heights, Minn./St. Thomas Academy
26	Cameron Cropsey	Sr.	DL	6-2	225	Eagan, Minn./Eastview	77		Jr.	DL	6-0	290	Eden Valley, Minn./Eden Valley-Watkins
27	Xavier Fust	Sr.	DB	5-10	205	Columbia Heights, Minn./Totino-Grace	78	•	Fr.	0L	6-5	315	Elk River, Minn./Elk River
28	Riley Trnka	So.	DL	6-0	200	Waconia, Minn./Waconia	79		Jr.	0L	6-2	300	Inver Grove Heights, Minn./Simley
28	Nathan Hajder	Fr.	DB	5-10	160	Rogers, Minn./Rogers	80		So.	WR	5-6	145	St. Peter, Minn./St. Peter
29	Leeland Lauti	Fr.	RB	5-8	188	Ewa Beach, Hawaii/Damien Memorial	81		Jr.	WR	6-2	175	Excelsior, Minn./Minnetonka
29	Sheldon Knutson	So.	DB	5-8	160	Lewiston, Minn./Lewiston-Altura	82	•	Fr.	TE/P	6-1	205	Mapleton, Minn./Maple River
30	Mason Kaliszewski	So.	LB	5-11	205	Dayton, Minn./Totino-Grace	83	Jamie Fischer	Jr.	WR	5-9	190	Nicollet, Minn./Nicollet
30	Cam Hufendick	Fr.	WR	5-10	165	Minneapolis, Minn./Edina	84	Hunter Johnson	Fr.	WR	5-7	165	Cannon Falls, Minn./Cannon Falls
31	Jacob Gonzalez	Fr.	DB	5-11	175	Woodbury, Minn./Hill-Murray	85	Ellis Hirman	Fr.	WR	6-3	190	Zumbrota, Minn./Zumbrota-Mazeppa
32	DaiVon Poole	Fr.	RB	5-8	170	San Angelo, Texas/Wiesbaden	86	Scott Eischens	Fr.	WR	6-2	175	Victoria, Minn./Chanhassen
33	Kyler Trnka	Sr.	TE	6-0	230	Waconia, Minn./Waconia	87	Sam Branstad	Sr.	WR	6-2	200	Minneapolis, Minn./Washburn
34	David Cliett	So.	RB	5-9	200	Maplewood, Minn./Hopkins	88	Trevor Maxwell	So.	WR	5-10	190	Prior Lake, Minn./Prior Lake
35	Zach Rehnelt	Jr.	DB	5-11	175	Laguna Niguel, Calif./Tesoro	89	lan Napiorkowski	Fr.	WR	6-3	180	St. Charles, III./Burlington Central
36	Calvin Sanders	Fr.	DB	5-7	160	Blue Earth, Minn./Blue Earth Area	90	Iker Ortiz Hidalgo	So.	DL	6-2	205	Cancun, Mexico/Tec-Milenio
36	Bruno Rocha	So.	RB	5-5	140	Cancun, Mexico/Universidad Tec Millenio	91		Fr.	DL	6-0	250	Ironton, Minn./Crosby Ironton
37	Jake Forcier	Sr.	DB	6-1	190	Watkins, Minn./Eden Valley-Watkins	92		Sr.	K	5-10	170	Rosemount, Minn./Rosemount
38	Zach Burrington	Sr.	DB	6-1	195	Plymouth, Minn./Maple Grove	93		Sr.	DL	6-0	280	Rosemount, Minn./Rosemount
38	Jeff Graybill	Sr.	DB	5-10	175	Minneapolis, Minn./Providence Academy	94		Sr.	K/P	6-4	200	Rapid City, S.D./Stevens
39	Bill Rodning	Jr.	DB	5-8	185	Fergus Falls, Minn./Fergus Falls	95		Jr.	DL	6-3	240	Cologne, Minn./Central
	Zach Tvedten	Sr.	DL	5-10	215	Elmore, Minn./Blue Earth Area	96			K/P		185	Savage, Minn./Prior Lake
40 41	Andrew Allen		LB			Richfield, Minn./Richfield			Sr. Fr.	N/P DL	6-1 5-10	230	Shoreview, Minn./Mounds View
41		So.		6-0	200		97 00						
42	Parker Gessner	Jr.	DB	5-9	175	Anoka, Minn./St. Francis	98		Fr.	K	6-5	195	Lakeville, Minn./Lakeville South
43	Derek Wilking	Jr.	TE	6-1	195	Nicollet, Minn./Nicollet	99	Levi Folkert	Jr.	DL	6-3	220	Elgin, Minn./Plainview-Elgin-Millville
44	Daniel Trentacoste	Fr.	DB	5-9	180	Orland Park, III./Carl Sandburg							
45	Jake Douglas	Jr.	WR	6-3	220	Montevideo, Minn./Montevideo							
46	Levi Gibbs	Jr.	DB/P	6-1	190	LaPorte, Colo./Poudre							



GUSTAVUS ALPHABETICAL/PRONUNCIATION ROSTER

48	Tanner Aho
41	Andrew Allen
77	Brandon Anderson
91	Trent Blom
98	Brendan Boche
4	Gabriel Boyce (BOY-ss)
25	Anthony Boyce (BOY-ss)
81	Matt Boyce (BOY-ss)
87	Sam Branstad
22	Jamari Brooks-Gladden
2	George Buchner
38	Zach Burrington
8	Spencer Chinelly
79	Matt Christianson
34	David Cliett (CLEYE-ett)
55	Logan Cooper
26	Cameron Cropsey
9	Sergio De Pablos Velez Medina
82	Casey Decker
	Jake Douglas
41	Scott Eischens (EYE-shens)
92	Jackson Eliason
54	Kyle Ellingsworth
1	Harrison Feldcamp
19	Mitch Feske (FESKEE)
83	Jamie Fischer
99	Levi Folkert
37	Jake Forcier (FORCE-ear)
12	Nick Frandsen (fr-A-ndsen)
73	Brian Franz (FRAH-nz)
14	Drew Fredericksen
27 42	Xavier Fust (ZAVIER) Parker Gessner
	Levi Gibbs
31	Jacob Gonzalez
38	Jeff Graybill
53	Trevor Groschen (GROW-shen)
28	Nathan Hajder
3	Mitch Hendricks
5	Michael Hintze
_	Ellis Hirman
49	-
	Cam Hufendick
56	Tyler Jakes
20	
58	Alexander Jensen
84	Hunter Johnson
30	Mason Kaliszewski (kali-ZOO-ski)
24	Matt Keller
62	Marcus Kelly
97	Sam Kimball
29	Sheldon Knutson
63	Isaac Kotila (CUT-a-la)
58	Kevin Krohn (KROH-n)
7	Kyle Krzmarzick (kriz-MAR-zick)
96	Christian Kvalseth
74	Zach LaFavor
64	Jake Langevin (LAYNJ-a-vin)
47	Derek Lauermann
35	Leelan Lauti
21	
21 10	Andrew Lonneman Sam Lundberg

6	Luke Martinez
11	Zack Martinez
88	Trevor Maxwell
51	Alex McHugh
52	Philip Meddaugh
61	Matt Mehrkens (MER-kins)
18	Mauricio Miranda Flores
16	Tanner Mireault
55	Collin Munoz
89	lan Napiorkowski
23	Jordan Nelson
68	Chris Nelson
95	Adam Neubarth (NEW-barth)
67	Scott Newby
25	Jake Olson
20	Karim Ortiz Ham Sosa
90	Iker Ortiz Hidalgo (EE-ker)
50	Barret Panning
70	Jeremy Pastir (past-EAR)
69	Travis Pepper
17	Aaron Peterson
32	DaiVon Poole (DAY-von)
15	Anders Raarup
78	Cody Raduenz (RAY-denz)
35	Zach Rehnelt
36	Bruno Rocha (ROCKA)
39	Bill Rodning
72	Patrick Rosvold
36	Calvin Sanders
94	Thomas Scheusener (SHLOOZ-ner)
57	Tristan Schissler-Sjoberg
60	Jake Schmitz
13	Michael Schnabel (SCHNAY-bl)
75	Joe Schultz
71	Zach Severson (SEE-ver-sen)
93	Mitch Snare
80	Jordan Sorenson
65	Ethan Stordahl
23	Philip Sun
59	Joe Theiler (THY-ler)
18	Schuyler Thompson
44	Daniel Trentacoste
28	Riley Trnka (TRINKA)
33	Kyler Trnka (TRINKA)
	Zach Tvedten
12	Nick Vanek
66	Zach Vine

Head Coach/Tight Ends: Peter Haugen

Defensive Coordinator/Linebackers: Corey Shea

Co-Offensive Coordinator/Quarterbacks: Carlin Shoemaker Co-Offensive Coordinator/Offensive Line: Charlie Cosgrove

Defensive Backs: Nate Johnson Defensive Line: Dennis Baldus Defensive Line: Marc Bachman Wide Receivers: Eli Shoemaker

43 Derek Wilking



HAMLINE NUMERICAL ROSTER

No.	Name	Pos.	Ht	Wt.	Yr.	Hometown/High School
1.	Anthony Hill	So.		6-2	200	Brooklyn Park, Minn./Champlin Park
2.	Tim Bona	Jr.	QB	6-2	225	Columbia Heights, Minn./Anoka-Ramsey CC
3.	Hoyfal Adam	Sr.	RB	5-10	173	Brooklyn Park, Minn./Robbinsdale Cooper
4.	Zach Deitchman	Sr.	RB-WR		180	Phoenix, Ariz./Mountain Pointe
5.	Naji El-Araby	So.	WR	5-10	180	Blaine, Minn./Blaine
6.	Darrian Smith	Jr.	S	5-11	185	Buford, GA./Buford
7.	Derick Fleming	Jr.	WR	6-2	190	New Orleans, La./East Ascension
8.	Deon Bishop	So.	WR	6-3	200	Los Angeles, Calif./Santa Monica
9.	Charlie Metcalf	Jr.	SS	6-1	200	Minneapolis, Minn./South
10.	Alex Riedel	So.	QB	5-10	160	Phoenix, Ariz./Valley Lutheran
11.	Josh Mitchell	Sr.	LB	6-0	195	Blaine, Minn./Blaine
12.	Kevin Eskuri	Jr.	RB	5-11	180	Lakeville, Minn./Lakeville North
13.	Nowa Blabuh	Fy.	DB	5-9	175	Minneapolis, Minn./Henry
14.	Zach Schwalbach	So.	DB	6-2	185	Stewartville, Minn./Stewartville
15.	Eric Lyons	Fy.	DB	5-10	175	Minneapolis, Minn./DeLasSalle
16.	Kyle Johnson	Fy.	QB	6-3	190	Chandler, Ariz./Seton Catholic
17.	Tyler Drewlo	So.	WR/LS		185	Ham Lake, Minn./Blaine
18.	Joshua Rudesill	So.	LB	5-7	205	River Falls, Wis./River Falls
19.	Nick Kampa	So.	WR	5-10	170	St. Anthony, Minn./St. Anthony Village
20.	Dillon Schullo	Sr.	S	5-10	165	Nowthen, Minn./Rogers
21.	Jack Swanberg	Jr.	DB	5-11	185	Le Sueur, Minn./Le Sueur-Henderson
22.	Corey Touchette	Sr.	LB	6-2	210	Bainbridge Island, Wash./Bainbridge Island
23.	Christian Rund	Fy.	WR	6-3	180	South St. Paul, Minn./South St. Paul
24.	Ryan Ferkinhoff	Jr.	RB	5-9	195	St. Anthony, Minn./St. Anthony Village
25.	Jesse Green	So.	WR	5-9	160	Cannon Falls, Minn./Hastings
26.	Sebastian Watkins	Fy.	WR	5-5	150	Tempe, Ariz./Tempe
27.	Jonny Nguyen	So.	DB	6-0	215	Mounds View, Minn./Irondale
28.	Austin Duncan	Jr.	RB	6-0	210	New Orleans, La./Jesuit
29.	Luke Linquist	Fy.	QB	5-10	165	Robbinsdale, MN/Cooper
30.	Kale Wurdeman	Fy.	P-K	6-1	165	Crosslake, Minn./Pequot Lakes
31.	Zaman Herrera	Fy.	LB	6-1	197	Wellington, Fla./Palm Beach Central
32.	Corey Gardner	Jr.	DB	5-11	185	Golden, Colo./Golden
33.	Cody Vaughn	So.	LB	5-10	200	Edina, Minn./DeLaSalle
34.	Brendan Nachtrieb	Fy.	RB	5-11	210	Metamora, III./Metamora Township
35.	Terry Pegues	Jr.	DB	5-10	195	Mt. Gilead, NC/West Montgomery
36.	Dylan Lovegreen	Fy.	LB	6-4	260	Rutledge, Minn./Willow River
37.	Nathan Huss	So.	DB	5-10	170	Alexandria, Minn./Jefferson
38.	Ontario Jackson	Fy.	DL	6-1	205	South St. Paul, Minn./South St. Paul
40.	Keenan Jones	So.	S	5-10	185	St. Paul, Minn./Highland Park
41.	Mitchell LeTourneau	So.	LB	6-0	200	Ramsey, Minn./Anoka
42.	Josiah Harris	So.	RB	6-0	200	River Falls, Wis./River Falls
43.	Charlie Shervheim	Fy.	RB	5-10	185	Bruno, Minn./East Central
44.	Evan Juel	Sr.	LB	6-1	215	Albany, Minn./Albany
45.	Joel Riordan	Sr.	DB	5-11	200	Windom, Minn./Windom
46.	Josh York	Fy.	QB	6-1	200	Highlands Ranch, Col./Mountain Vista
47.	Forrest Coughlin	Jr.	S-PK	6-1	175	Maple Lake, Minn./Maple Lake
48.	Zach Rauschnot	Fy.	DB	6-0	160	South St. Paul, Minn./South St. Paul
49.	Emmanuel Kormah	Fy.	S	5-10	170	Brooklyn Park, Minn./Fridley
50.	Jacob Skarhus	Jr.	0L	6-1	265	Richmond, Ga./Richmond Hill
51.	Jared Zemlin	Jr.	DL	5-10	220	Eden Prairie, Minn./Eden Prairie
53	Matt Wildes	Sr.	DL	6-2	245	Shoreview, Minn./Mounds View
54.	Alec Grimm	Sr.	0L	6-0	270	Bainbridge Island, Wash./Bainbridge
55.	Kaden Meeds	So.	LB	5-8	200	New Richmond, Wis./New Richmond
56.	Sam Verner	Fy.	0L	6-1	250	St. Louis Park, Minn./St. Louis Park
58.	Brandon Vongkeo	Sr.	TE	5-10	245	Rochester, Minn./Century
62.	Gimal Reed	Fy.	0L	5-11	275	Phoenix, Ariz./Central

63.	Angel Arevalo	So.	0L	5-10	270	Phoenix, Ariz./Central
64.	Alonzo Duarte	So.	DL	5-7	245	Chandler, Ariz./Chandler
65.	Austin Niederkorn	Sr.	0L	5-11	240	North Branch, Minn./North Branch
70.	Gabriel Rodriguez	Fy.	0L	6-2	310	Tucson, Ariz./Mountain View
71.	Austin Scherer	Fy.	0L	6-3	230	Blair, Neb./Blair
75.	Juan Burciaga	Sr.	0L	6-3	310	Laveen, Ariz./
76.	Travis Whitt	So.	0L	6-3	315	Racine, Wis./William Horlick
77.	Bailey West	Fy.	0L	6-2	275	Princeton, Minn./Princeton
79.	Pierce Heston	So.	0L	6-1	252	Elk River, Minn./Elk River
80.	Travis Jacobson	Fy.	TE	6-2	250	Breezy Point, Minn./Pequot Lakes
81.	Sam Yankey	Fy.	WR	5-8	170	Nowthen, Minn./Irondale
82.	Nathan Oukrop	Fy.	TE	6-1	195	Hill City, Minn./Hill City
83.	Ray Culp	So.	TE	6-2	225	Lino Lakes, Minn./Centennial
84.	Hunter Mickelson	Fy.	WR	5-11	185	Madison, Wis./Robert Lafollette
85.	Noah Pesola	So.	TE	6-5	210	Perham, Minn./New York Mills
86.	Austin Duffy	Fy.	WR	6-0	180	Plymouth, Minn./Orono
87.	Phillip Sherman	Jr	TE	6-1	210	Fort Walton Beach, Fla./Choctowhatchee
88.	Jacob Rogala	So.	WR	6-1	180	Casa Grande, Ariz./Union
89.	Brandon Stoutmeyer	Fy.	TE	6-3	215	Tucson, Ariz./Mountain View
96.	Daniel Smith	Fy.	DL	6-2	295	St. Paul, Minn./North St. Paul
97.	Lucjan Januszewski	So.	LB	6-1	215	St. Paul, Minn./Como Park
99.	TaSawn Burton	So.	DL	6-0	235	Eau Claire, Wis./Memorial

Head Coach: Chad Rogosheske

Defensive Coordinator/Defensive Backs: Chip Taylor **Running Game Coordinator/Offensive Line:** Jon Medlo

Linebackers: Tom Johnson
Wide Receivers: Wes Lynch
Defensive Line: Glenn Hansen
Special Teams/Tight Ends: Jim Honsa
Outside Linebackers: Joe Troche
Running Backs: Dwayne Waltower
Strength Coach: Chris Hartman





HEAD COACH PETER HAUGEN

YEARS AT GUSTAVUS: Six RECORD AT GUSTAVUS: 21-31 OFFICE PHONE: 507-933-7660 EMAIL: phaugen2@gustavus.edu

THE HAUGEN FILE

HOMETOWN

• Minneapolis, Minnesota

EDUCATION

- Bachelor's Degree: Physical Education (Bethel `91)
- Master's Degree: Educational Leadership (Bethel `98)
- Educational Administrative Licensure K-12 (Saint Mary's `07)

FAMILY

• Wife, Brenda; children Zeke, Zoe, and Zetta

COACHING

- 1992-93 Offensive Line Coach, Bethel University
- 1994-2008 Head Coach, Washburn High School

PROGRAM PRINCIPLES

• Vision: To be a team of Leaders, Scholars, and Servants who live a life of purpose and share a passion to be champions.

PROGRAM OUTCOMES

• Relationships Forged, Growth Challenged, Paths Defined

YEAR-BY-YEAR AT GUSTAVUS

<u>Year</u>	Overall	MIAC	Conf. Finish
2009	4-6	3-5	7th
2010	4-6	3-5	6th
2011	2-8	2-6	7th
2012	3-7	2-6	7th
2013	6-4	4-4	5th
2014	2-0	0-0	
TOTALS	21-31	14-26	

Peter Haugen, a native of Minneapolis and a 1991 graduate of Bethel University, is in his sixth year as head football coach at Gustavus Adolphus College.

The Gustavus football team capped the most successful season during head Coach Peter Haugen's tenure with an overall record of 6-4 and an MIAC mark of 4-4. Gustavus picked up signature wins over St. Olaf 45-19 on Homecoming in late-September and Saint John's in a double-overtime thriller 23-20 in early-November. Of Gustavus's four losses in 2013, three were by eight or fewer points. In the MIAC's post-season honors, first team all-conference recipients included senior running back Jeffrey Dubose (St. Paul, Minn.), senior center David Gschneidner (Edina, Minn.), and senior guard Lyle Opdahl (Norwood Young America, Minn.) on offense, and senior defensive tackle Donte Green (Minneapolis, Minn.), senior linebacker Joe Haas (Mission, Kan.), and junior cornerback Zach Dilger (South St. Paul, Minn.) on defense.

In five-plus seasons at the head of the Gustavus Adolphus football program, Haugen has compiled an overall record of 21-31 and an MIAC record of 14-26.

Haugen, who was the head football coach at Washburn High School for 15 years prior to coming to Gustavus, compiled an overall record of 111-44 during that span, while winning 11 league championships and posting a league record of 76-8. He directed the Millers to the Class AAAA quarterfinals in 2007 finishing with a mark of 9-3. In his last season as the Millers head coach, Haugen's squad posted a mark of 8-2. While building the program at Washburn, Haugen increased player participation from 35 players in 1994 to 110 players. He also implemented academic monitoring and meal programs for student athletes as well as creating and directing the highly successful Washburn Athletic Leadership Academy. He served as the chair of the Minneapolis Football Conference this past year and he is an active clinician working at many local and regional clinics including the NIKE Coach of the Year clinic. Haugen was also a member of the Metro coaching staff for the Minnesota All-Star game in 1998. He started his coaching career at his alma mater serving as the offensive line coach during the 1992 and 1993 seasons.

A three-sport standout at Bethel, Haugen was a starting tight end on the football team, a starting goaltender on the hockey team, and a starting catcher on the baseball team in the late '80s and early 90s. In his senior year, he earned All-Conference honors in football, and was selected Most Valuable Player of the hockey team.

Haugen became the 17th head coach in the 95-year history of Gustavus football. The Golden Gusties have a long and storied football tradition that includes 22 MIAC titles. The program ranks in the top-50 all-time in Division III (out of 235 institutions) with a .580 winning percentage.

Along with great teams, Gustavus has also been blessed with many outstanding individual players, which includes 29 players who have received All-America honors, 13 who have received CoSIDA Academic All-America honors, and five who have received NCAA Postgraduate Scholarships. Most recently in 2014, senior cornerback Torey Asao was named a CoSIDA Academic All-America honoree.

Peter, and his wife, Brenda live in St. Peter with their three children, Zeke (16), Zoe (14), and Zetta (8).



THE LAST TIME IT HAPPENED...

Individual Rushing

100+ Yards: 198 - Jeffrey Dubose vs.

Concordia (11/16/13)

200+ Yards: 264 - Jeffrey Dubose vs.

Carleton (11/9/13)

3+ Touchdowns: 3 - Jeffrey Dubose vs.

Concordia (11/16/13)

4+ Touchdowns: 4 - Jeffrey Dubose vs.

Carleton (11/9/13)

Run of 50+ Yards: 59 - Jeffrey Dubose vs.

Carleton (11/9/13)

30+ Carries: 35 - Jeffrey Dubose vs.

Concordia (11/16/13)

Opponent 100+ Yards: 107 - Nick Martin,

Saint John's (11/2/13)

Individual Passing

300+ Yards: 356 - Mitch Hendricks vs.

Lake Forest (9/13/13)

400+ Yards: 403 - Dean Kraus vs. Bethel

(11/2/85)

30+ Completions: 32 - Mitch Hendricks vs.

Lake Forest (9/13/13)

50+ Attempts: 65 - Dean Kraus vs. Bethel

(11/2/85)

4+ Touchdowns: 4 - Mitch Hendricks vs.

Lake Forest (9/13/13)

5+ Touchdowns: 5 - Mitch Hendricks vs.

Crown (9/6/14)

6+Touchdowns: 6 - Bob Southworth vs.

Hamline 10/31/98

Opponent 300+ Yards: 305 - Griffin Neal,

Concordia (11/16/13)

Individual Receiving

100+ Yards: 105 - Gabriel Boyce vs.

Lake Forest (9/13/13)

200+ Yards: 252 - Chad Arlt vs. Augsburg

(10/27/07)

3+ Touchdowns: 3 - Matt Boyce vs.

Crown (9/6/14)

Reception of 50+ Yards: 50 - Phillip Butler

vs. Augsburg (9/15/12)

10+ Receptions: 13 - Matt Boyce vs.

St. Olaf (9/28/13)

Opponent 100+ Yards: 134 - Brandon

Zylstra, Concordia (11/16/13)

Individual Special Teams

Punt Return TD: Ethan Armstrong vs.

Macalester (10/21/06)

Kickoff Return TD: Greg Lane vs. Concordia

(11/14/09)

Blocked Punt Return TD: Dan Opitz vs. St.

Olaf (9/24/11)

Field Goal of 40+ Yards: 42 - Tom

Huepenbecker vs. Mayville (9/17/11)

Field Goal of 50+ Yards: 52 - Ryan Boutwell vs. Macalester (9/20/97)

Punt of 60+ Yards: 62 - Jordan Rudenick

vs. Simpson (9/8/12)

Punt of 70+ Yards: 74 - Shane McClinton vs.

St. Thomas (10/5/96)

Opponent Punt Return TD: Ross Yeast, Coe

(9/13/08)

Opponent Kick Return TD: H. Bourne-

McFarlane, Augsburg (9/15/12)

Individual Defense

2+ Interceptions: 2 - Zach Dilger vs.

St. Olaf (9/28/13)

3+ Interceptions: 3 - Mike Fabel vs.

Concordia (11/15/08)

Interception Return TD: Torey Asao vs.

Simpson (9/8/12)

Fumble Return TD: Beau Bachman vs.

Hamline (10/5/13)

3+ Sacks: 3.0 - Andrew Lonneman vs.

Simpson (9/8/12)

Team Rushing

200+ Yards: 217 vs. Concordia (11/16/13)

300+ Yards: 320 vs. St. Olaf (9/22/12)

Fewer Than 100 Yards: 20 vs. St. Thomas

(10/12/13)

Negative Yards: -6 vs. Bethel (10/16/10)

Multiple Players w/100+ Yards: Jeffrey

Dubose (131) and Muresuk Mena (116) vs.

Hamline (9/29/12)

4+ Touchdowns: 4 vs. Carleton (11/9/13)

5+ Touchdowns: 5 vs. Hamline (10/5/13)

50+ Carries: 54 vs. St. Thomas (10/11/03)

Opponent 200+ Yards: 217 vs. Saint John's

(11/2/13)

Opponent 300+ Yards: 302 vs. Concordia

(11/10/12)

Opponent Fewer than 100 Yards: 34 vs.

Lake Forest (9/13/13)

Opponent Negative Yards: -16 vs.

Macalester (9/25/99)

Team Passing

300+ Yards: 356 vs. Lake Forest (9/13/13)

400+ Yards: 403 vs. Bethel (11/2/85) **Fewer Than 100 Yards:** 77 vs. St. Olaf

(9/22/12)

30+ Completions: 36 vs. Lake Forest

(9/13/13)

50+ Attempts: 65 - vs. Bethel (11/2/85)

Multiple Players w/100+ Receiving Yards:

Chad Arlt (142), John Retka (109) vs. St. Thomas (9/15/07)

4+ Touchdowns: 4vs. Lake Forest (9/13/13)

5+ Touchdowns: 5 vs. Crown (9/6/14)

6+ Touchdowns: 6 vs. Macalester (11/3/01)

Opponent 300+ Yards: 315 vs. Bethel

(10/20/12)

Opponent Fewer Than 100 Yards: 17 vs.

Carleton (11/12/11)

Team Scoring

40+ Points: 42 vs. Lake Forest (9/13/13)

50+ Points: 52 vs. Hamline (10/5/13)

60+ Points: 68 vs. Augsburg (1958)

Opponent 40+ Points: 41 vs. Bethel

(10/26/13) **Opponent 50+ Points:** 59 vs. St. Olaf

(9/29/07)

Was Shut Out: 10/13/12 vs. Valley City State

Shut Out Opponent: 9/29/12 vs. Hamline

(37-0)

Team Offense

400+ Total Yards: 493 vs. Lake Forest

(9/13/13)

500+ Total Yards: 501 vs. Carleton

(11/9/13)

600+ Total Yards: 650 vs. Concordia

(10/24/98)

Fewer Than 100 Total Yards: 97 vs. Bethel

(10/16/10)

Team Defense

Opponent Fewer Than 150 Yards: 141 vs.

Carleton (11/12/11)

Opponent More Than 400+ Yards: 418 vs.

Bethel (10/26/13)

Opponent More Than 500+ Yards: 555 vs.

St. Olaf (9/17/11)

Overtime

Win: 23-20 vs. Saint John's 20T (11/2/13)

Loss: 20-27 vs. St. Olaf 20T (11/8/08)



2014 MIAC STATISTICAL LEADERS

TEAM STATISTICS - TOTAL OFFENSE

Rk	Team	GP	Rush	Pass	Tot./Off.	YPG	Pts.	PPG
1	Concordia	2	596	365	961	480.5	70	35.0
2	St. Thomas	2	492	403	895	447.5	68	34.0
3	Gustavus	2	213	676	889	444.5	86	43.0
4	Hamline	2	543	323	866	433.0	60	30.0
5	Augsburg	2	415	431	846	423.0	58	29.0
6	Saint John's	2	643	196	839	419.5	58	29.0
7	St. Olaf	2	176	462	638	319.0	19	9.5
8	Carleton	2	325	312	637	318.5	54	27.0
9	Bethel	1	65	175	240	240.0	14	14.0

PASSING

Rk	Name	Team	GP	Comp.	Att.	Pct.	Yds.	Y/G	Y/A	TD	Int.	Long
1	M Hendricks	Gustavus	2	55	69	79.7%	637	318.5	9.2	9	0	37
2	N Penz	St. Olaf	2	60	84	71.4%	462	231.0	5.5	1	1	39
3	A Scott	Augsburg	2	36	63	57.1%	431	215.5	6.8	3	2	40
4	G Neal	Concordia	2	25	42	59.5%	350	175.0	8.3	2	0	49
4	E Peterson	Bethel	1	18	36	50.0%	175	175.0	4.9	2	0	30
6	Z Creighton	Carleton	2	25	37	67.6%	290	145.0	7.8	1	1	63
7	M O'Connell	St. Thomas	5 2	24	43	55.8%	285	142.5	6.6	1	1	32
8	T Bona	Hamline	2	34	57	59.6%	283	141.5	5.0	3	0	23
9	N Martin	Saint John's	s 2	17	28	60.7%	158	79.0	5.6	1	1	28

RUSHING

Rk	Name	Team	GP	Rush	Yds.	Y/G	Avg.	TD	Long	Fum. L	ost.
1	S Sura	Saint John's	2	60	449	224.5	7.5	5	47	2	1 -
2	A Duncan	Hamline	2	51	390	195.0	7.6	20	51	• -	-
3	J Washington	Augsburg	2	36	225	112.5	6.2	1	26	TM	-
4	C Madden	Carleton	280	t30 n	200	100.01	6.7	etia Co	0150re	ence	-
5	A Scott	Augsburg	2	41	198	99.0	4.8	4	82		-
6	M O'Connel	St. Thomas	2	24	161	80.5	6.7	1	30	- 17	-
7	J Kaiser	St. Thomas	2	25	123	61.5	4.9	3	12	1	1
8	D Fraboni	Concordia	2	21	116	58.0	5.5	1	15		-
8	A McLean	Concordia	2	14	116	58.0	8.3	1	29	/-	-
10	A Taylor	Saint John's	2	25	109	54.5	4.4	1	14	-	-

RECEIVING

Rk	Name	Team	GP	Rec.	Rec./G	Yds.	Y/G	Avg.	TD	Lg.
1	M Boyce	Gustavus	2	/ 15 /	7.5	225	112.5	15.0	4	37
2	J Baune	Concordia	2	12	6.0	188	94.0	15.7	2	49
3	J Reinhardt	St. Olaf	2	24	12.0	178	89.0	7.4	1	18
4	H Friesen	Augsburg	2	13	6.5	171	85.5	13.2	2	40
5	G Boyce	Gustavus	2	15	7.5	170	85.0	11.3	3	36
6	C Seyferth	Carleton	2	9	4.5	140	70.0	15.6	1	63
7	J Sonnenfeld	Augsburg	2	8	4.0	118	59.0	14.8	0	33
8	J Strnad	St. Olaf	2	12	6.0	103	51.5	8.6	0	39
9	B Tusler	Bethel	1	3	3.0	50	50.0	16.7	0	28
10	R Bradley	St. Thomas	2	7	3.5	92	46.0	13.1	0	21
10	G Buchner	Gustavus	2	8	4.0	92	46.0	11.5	0	18



2014 MIAC STATISTICAL LEADERS

TEAM	SULTSILATS	- DEEENSE

Rk.	Name	GP	PPG	Pts.	Yds./G	Pass Y/G	Rush Y/G	Tkl./G	INT	Fum Rec	: Sack	TD
1	Saint John's	2	7.5	15	231.0	132.0	99.0	47.5	3	1	3	0
2	St. Thomas	2	8.5	17	263.0	182.0	81.0	72.5	2	2	3	1
3	Hamline	2	9.5	19	198.5	130.5	68.0	55.5	2	4	5	0
4	Concordia	2	11.0	22	294.5	251.5	43.0	62.5	1	2	4	0
5	Gustavus	2	13.0	26	236.5	125.0	111.5	74.0	3	0	3	1
6	Carleton	2	15.5	31	310.0	143.5	166.5	73.0	4	1	6	0
7	St. Olaf	2	18.5	37	343.5	130.5	213.0	79.0	-	1	2	-
8	Bethel	1	31.0	31	479.0	388.0	91.0	63.0	2	2	2	0
9	Auasbura	2	42.5	85	495.0	351.0	144.0	68.5	1	2	1	0

KICKING

Rk	Name	Team	GP	FGM	FGA	Pct.	Lg.	XPM	XPA	PCT	Pts.
1	A Johnson	Saint John's	5 2	3	4	75%	35	7	7	100%	16
2	F Coughlin	Hamline	2	3	5	60%	30	5	5	100%	14
2	B Davis	Carleton	2	3	4	75%	42	5	5	100%	14
2	T Schleusener	Gustavus	2	1	1	100%	26	11	12	92%	14
5	B Wagner	Concordia	2	2	2	100%	42	6	7	86%	12
6	P Graupner	St. Thomas	2	1	3	33%	36	7	7	100%	10
6	B Oliver	Augsburg	2	2	2	100%	39	4	6	67%	10
8	E Coughlin	St. Olaf	2	2	2	100%	23	1	2	50%	7
9	N Van Loon	Bethel	1	-	-	-	-	2	2	100%	2

PUNTING

Rk	Name	Team	GP	Punt	Yds.	Avg.	ALg.	in20	FC	TB Blk.
1	K Johnson	Ham <mark>line</mark>	2	8	305	38.1	48	2	1	1 1
2	P Peterson	Bethel	1	8	274	34.2	41	0	-3	0 1

_	Preterson	Detriei	1	0	2/4	34.2	41		0	3	Ų	
			_							TN		
RETU	IRNS	Minnes	ota	Interc	ollegia	te At	Metic	Co	nfere	ence		7
Rk	Name	Team	KR	Yds.	Avg.	TD	Lg.	PR	Yds.	Avg.	TD	Lg.
1	D Saline	Carleton	3	90	30.0	0	37	1	17	17.0	0	17
2	U Smith-Brewer	Augsburg	5	145	29.0	0	77	-	-	- y		-
2	M Swafford	Concordia	3	87	29.0	0	48	-	-		-	-
4	B Marquardt	Bethel	4	74	18.5	0	31	-	-	-		-
5	J Gilliland	St. Thomas	3	54	18.0	0	20	-	-	-	-	-
6	G Boyce	Gustavus	4	68	17.0	0	30	5	81	16.2	0	52
7	T Peterson	St. Olaf	6	100	16.7	0	19	1	16	16.0	0	16

DEFENSE

<u>Rk</u>	Name	Team	FP	Tkl.	Ast.	Tot.	Tkl./G	Sck.	Yds.	TFL	Yds.	<u>FF</u>	<u>FR</u>	Yds.	Int.	Yds.	<u>Brup</u>	Blk.
1	M Heflin	Carleton	2	9	13	22	11.0	1.5	11	2	12	-	-	-	1	11	-	-
2	B Nelson	Augsburg	2	7	13	20	10.0	-	-	0	-	-	-	-	-	-	-	-
3	C Yahn	St. Olaf	2	8	10	18	9.0	-	-	1	5	-	-	-	-	-	-	-
4	D Cook	Carleton	2	7	10	17	8.5	0.5	4	0.5	4	-	-	-	-	-	2	-
4	Z Martinez	Gustavus	2	8	9	17	8.5	-	-	1.5	2	-	-	-	-	-	-	-
6	D Anderson	Augsburg	2	9	7	16	8.0	-	-	0	-	-	-	-	-	-	1	-
6	D Jean	St. Olaf	2	7	9	16	8.0	-	-	1	1	-	-	-	-	-	1	-
6	C Metzler	St. Thomas	2	9	7	16	8.0	-	-	2.5	8	1	1	33	-	-	-	-
9	R Heffelfinger	St. Thomas	2	7	8	15	7.5	0.5	4	1	4	-	-	-	-	-	1	-
9	A Polk	Carleton	2	8	7	15	7.5	-	-	0.5	0	-	-	-	-	-	-	-



Golden Gustie Football Gustavus Adolphus Combined Team Statistics (as of Sep 18, 2014) All games

Sep 06, 2014 CRC	onent WWN COLLEGE W kke Forest College W	Score 44-17 42-9	Att. 2417 1050	Record: All games Conference Non-Conference	Overall 2-0 0-0 2-0	Home 1-0 0-0 1-0	Away 1-0 0-0 1-0	Neutral 0-0 0-0 0-0
Rushing Luke Martinez Leeland Lauti	gp att gain loss net 2 21 97 2 95 2 18 91 10 81	avg td lg 4.5 1 14 4.5 0 15	avg/g 47.5 40.5	Team Statistics FIRST DOWNS	2-0	1-0	GAC 54	0-0 OPP 27
Mitch Hendricks DaiVon Poole Gabriel Boyce	2 7 48 17 31 2 7 16 5 11 2 2 4 0 4	4.4 1 25 1.6 0 4 2.0 0 2	15.5 5.5 2.0	Rushing Passing			12 41	15 11
Sam Lundberg TEAM	2 2 0 4 -4	-2.0 0 2 -2.0 0 0 -5.0 0 0	-2.0 -2.0 -5.0	Penalty RUSHING YARDAGE			1 213	1 223
Total	2 58 256 43 213 2 76 270 47 223	3.7 2 25 2.9 2 31	106.5	Rushing Attempts Average Per Rush			58 3.7	76 2.9
Opponents				Average Per Game			106.5	111.5
Passing Mitch Hendricks	gp effic comp-att-int pc 2 200.30 55-69-0 79. 2 154.60 6-6-0 100.0	7 637 9	lg avg/g 37 318.5 11 19.5	TDs Rushing PASSING YARDAGE			2 676	2 250
Sam Lundberg Total	2 154.60 6-6-0 100. 2 196.65 61-75-0 81. 2 82.04 26-54-3 48.	3 676 9	11 19.5 37 338.0 40 125.0	Comp-Att-Int Average Per Pass		1	61-75-0 9.0	26-54-3 4.6
Opponents			40 125.0	Average Per Catch Average Per Game			11.1 338.0	9.6 125.0
Receiving Matt Boyce	gp no. yds avg td 2 15 225 15.0 4	lg avg/g 37 112.5		TDs Passing			9	1
Gabriel Boyce George Buchner	2 15 170 11.3 3 2 8 92 11.5 0	36 85.0 18 46.0		TOTAL OFFENSE Average Per Play			889 6.7	473 3.6
Luke Martinez Harrison Feldcamp	2 7 56 8.0 0 2 6 59 9.8 1	15 28.0 16 29.5		Average Per Game KICK RETURNS: #-Y	ards		444.5 5-89	236.5 11-231
Hunter Johnson Jake Douglas	2 15 170 11.3 3 2 8 92 11.5 0 2 7 56 8.0 0 2 6 59 9.8 1 2 3 23 7.7 1 2 3 20 6.7 0 2 2 15 7.5 0 2 1 10 10.0 0	11 11.5 15 10.0		PUNT RETURNS: #-	Yards		7-81	3-8
DaiVon Poole Jordan Sorensen		11 7.5 10 5.0		INT RETURNS: #-Ya FUMBLES-LOST	ras		3-133 4-2	0-0 1-0
Leeland Lauti Total	2 1 6 6.0 0 2 61 676 11.1 9	6 3.0 37 338.0		PENALTIES-Yards PUNTS-AVG			13-170 6-42.7	8-53 15-37.7
Opponents	2 26 250 9.6 1	40 125.0		TIME OF POSSESSI 3RD-DOWN Convers			26:29 12/20	33:32 14/34
Field Goals Thomas Schleusener			1 -99 lg blk 1-0 26 0	4TH-DOWN Convers			0/1	1/2
Scoring Matt Boyce Gabriel Boyce Thomas Schleusener Harrison Feldcamp Hunter Johnson Luke Martinez	4 - 1 - 1 - 1 - 1 - 1 - 1 - 1 - 1 - 1 -	ccv pass dxp	saf pts - 24 - 18 - 14 - 6 - 6 - 6	Interceptions Nick Frandsen Michael Hintze Xavier Fust Punting Thomas Schleusener	no. 1 1 1 no.		0 54 0 0 0 78	i20 50+ blk 2 1 0
Michael Hintze Mitch Hendricks Total Opponents Score by Quarters Gustavus Adolphus	1	от Total 0 86	- 6 - 6 - 86 - 26	Punt Returns Gabriel Boyce George Buchner Total Opponents	no. 5 2 7 3	yds avg 81 16.2 0 0.0 81 11.6 8 2.7	0 52 0 1	
Opponents	6 13 0 7	0 26		Kick Returns Gabriel Boyce Nick Frandsen Total Opponents	no. 4 1 5	yds avg 68 17.0 21 21.0 89 17.8 231 21.0	0 30 0 21 0 30	
						rcv pr	kr ir	total avg/g
				All Purpose Gabriel Boyce Matt Boyce Luke Martinez George Buchner Leeland Lauti Total Opponents	4 0 95 0 81 2 213	170 81 225 0 56 0 92 0 6 0 676 81 250 8	68 0 0 0 0 0 0 0 0 0 0 0 89 133 231 0	323 161.5 225 112.5 151 75.5 92 46.0 87 43.5 1192 596.0 712 356.0
				Total Offense Mitch Hendricks Luke Martinez Leeland Lauti Sam Lundberg Dail/on Poole Total	g 2 2 2 2 2 2 2	plays rush 76 31 21 95 18 81 8 -4 7 11 133 213	637 0 0 39 0 676	otal avg/g 668 334.0 95 47.5 81 40.5 35 17.5 11 5.5 889 444.5



Golden Gustie Football Gustavus Adolphus Overall Team Statistics (as of Sep 18, 2014) All games

SCORING 86 26 Points Per Game 43.0 13.0 FIRST DOWNS 54 27 Rushing 12 15 Passing 41 11 Penalty 1 1 RUSHING YARDAGE 213 223 Yards gained rushing 256 270 Yards lost rushing 43 47 Rushing Attempts 58 76 Average Per Game 106.5 111.5 TDS Rushing 2 2 2 Average Per Game 106.5 111.5 11.5 TDS Rushing 2 2 2 PASSING YARDAGE 676 250 20 Comp-Att-Int 61-75-0 26-54-3 3 4 Average Per Game 338.0 125-0 25-64-3 Average Per Game 338.0 125-0 TDS Passing 9 1 1 TOTAL OFFENSE 889 473 13 13 13	Team Statistics	GAC	OPP
FIRST DOWNS Rushing Passing Pa	SCORING	86	26
Rushing Passing Passing Penalty 1 RUSHING YARDAGE 213 RUSHING YARDAGE 223 Yards gained rushing 256 270 Yards lost rushing 43 47 Rushing Attempts 58 76 Average Per Rush 3.7 2.9 Average Per Game 106.5 111.5 TDS Rushing 2 PASSING YARDAGE 666 250 Comp-Att-Int 61-75-0 26-54-3 Average Per Pass 9.0 4.6 Average Per Catch 11.1 9.6 Average Per Game 338.0 125.0 TDS Passing 9 1 TOTAL OFFENSE Total Plays 133 130 Average Per Play 6,7 Average Per Game 444.5 EXICK RETURNS: #-Yards BUT RETURNS: #-Yards B	Points Per Game	43.0	13.0
Passing 41 11 Penalty 1 1 1 21 RUSHING YARDAGE 213 223 Yards gained rushing 256 270 Yards lost rushing 43 47 Rushing Attempts 58 76 Average Per Rush 3.7 2.9 Average Per Game 106.5 111.5 TDS Rushing 2 2 2.2 PASSING YARDAGE 676 250 Comp-Att-Int 61-75-0 26-54-3 Average Per Catch 11.1 9.6 Average Per Game 338.0 125.0 Average Per Game 338.0 125.0 TDS Passing 9 1 TOTAL OFFENSE 889 473 Total Plays 133 130 Average Per Play 6.7 3.6 Average Per Game 444.5 236.5 KICK RETURNS: #-Yards 5-89 11-231 INT RETURNS: #-Yards 7-81 3-8 INT RETURNS: #-Yards 3-133 0-0 KICK RETURNS: #-Yards 3-133 0-0 KICK RETURN AVERAGE 11.6 2.7 INT RETURN AVERAGE 11.6 2.7 INT RETURN AVERAGE 11.6 2.7 INT RETURN AVERAGE 44.3 0.0 FUMITS-Yards 13-170 8-53 Average Per Game 85.0 26.5 PUNTS-Yards 13-170 8-53 Average Per Rome 42.7 3.7.7 Net punt average 41.3 31.0 KICKOFFS-Yards 14-85 7-366 Average Per Kick 60.9 48.1 KICKOFFS-Yards 14-852 7-337 Average Per Kick 60.9 48.1 KICKOFFS-Yards 15-00 90.4 AND AVERAGE 160% 411% AVERAGE 160% 141%	FIRST DOWNS	54	27
Penalty 1 1 1 RUSHING YARDAGE 213 223 270 Yards gained rushing 256 270 Yards lost rushing 43 47 Rushing Attempts 58 76 Average Per Rush 3.7 2.9 Average Per Game 106.5 111.5 TDs Rushing 2 2 2 PASSING YARDAGE 676 250 Comp-Att-Int 61-75-0 26-54-3 Average Per Pass 9.0 4.6 Average Per Game 338.0 125.0 Average Per Game 338.0 125.0 TDS Passing 9 1 TOTAL OFFENSE 889 473 Total Plays 133 130 Average Per Pay 6.7 3.6 KICK RETURNS: #-Yards 5-89 11-231 PUNT RETURNS: #-Yards 7-81 3-8 NT RETURNS: #-Yards 3-133 0-0 KICK RETURN AVERAGE 17.8 21.0	Rushing	12	15
RUSHING YARDAGE 213 223 Yards gained rushing 256 270 Yards lost rushing 43 47 Rushing Attempts 58 76 Average Per Rush 3.7 2.9 Average Per Game 106.5 111.5 TDS Rushing 2 2 PASSING YARDAGE 61-75-0 26-54-3 Comp-Att-Int 61-75-0 26-54-3 Average Per Pass 9.0 4.6 Average Per Game 338.0 125.0 TDS Passing 9 1 TOTAL OFFENSE 889 473 Total Plays 133 130 Average Per Play 6.7 3.6 Average Per Game 444.5 236.5 KICK RETURNS: #-Yards 5-89 11-231 PUNT RETURNS: #-Yards 3-133 0-0 KICK RETURN AVERAGE 11.6 2.7 INT RETURN AVERAGE	Passing	41	11
RUSHING YARDAGE 213 223 Yards gained rushing 256 270 Yards lost rushing 43 47 Rushing Attempts 58 76 Average Per Rush 3.7 2.9 Average Per Game 106.5 111.5 TDs Rushing 2 2 PASSING YARDAGE 61-75-0 26-54-3 Comp-Att-Int 61-75-0 26-54-3 Average Per Pass 9.0 4.6 Average Per Game 338.0 125.0 TDs Passing 9 1 TOTAL OFFENSE 889 473 Total Plays 133 130 Average Per Play 6.7 3.6 Average Per Game 444.5 236.5 KICK RETURNS: #-Yards 5-89 11-231 PUNT RETURNS: #-Yards 3-133 0-0 KICK RETURN AVERAGE 11.6 2.7 INT RETURN AVERAGE 11.6 2.7 INT RETURN AVERAGE 11.6 2.7 INT	Penalty	1	1
Yards lost rushing 43 47 Rushing Attempts 58 76 Average Per Rush 3.7 2.9 Average Per Game 106.5 111.5 TDs Rushing 2 2 PASSING YARDAGE 676 250 Comp-Att-Int 61-75-0 26-54-3 Average Per Pass 9.0 4.6 Average Per Catch 11.1 9.6 Average Per Game 338.0 125.0 TDS Passing 9 1 TOTAL OFFENSE 889 473 Total Plays 133 130 Average Per Game 444.5 236.5 KICK RETURNS: #-Yards 5-89 11-231 PUNT RETURNS: #-Yards 7-81 3-8 INT RETURNS: #-Yards 3-133 0-0 KICK RETURN AVERAGE 11.6 2.7 INT RETURN AVERAGE 11.6 2.7 INT RETURN AVERAGE 13-170 8-53 Average Per Game 85.0 26.5 PUN		213	223
Yards lost rushing 43 47 Rushing Attempts 58 76 Average Per Rush 3.7 2.9 Average Per Game 106.5 111.5 TDs Rushing 2 2 PASSING YARDAGE 676 250 Comp-Att-Int 61-75-0 26-54-3 Average Per Pass 9.0 4.6 Average Per Catch 11.1 9.6 Average Per Game 338.0 125.0 TDS Passing 9 1 TOTAL OFFENSE 889 473 Total Plays 133 130 Average Per Game 444.5 236.5 KICK RETURNS: #-Yards 5-89 11-231 PUNT RETURNS: #-Yards 7-81 3-8 INT RETURNS: #-Yards 3-133 0-0 KICK RETURN AVERAGE 11.6 2.7 INT RETURN AVERAGE 11.6 2.7 INT RETURN AVERAGE 44.2 1-0 PUNTS-Yards 6-256 15-566 Average	Yards gained rushing	256	270
Average Per Rush Average Per Game 106.5 111.5 TDs Rushing 2 PASSING YARDAGE 666 250 Comp-Att-Int 61-75-0 26-54-3 Average Per Pass 9.0 4.6 Average Per Catch 11.1 9.6 Average Per Game 338.0 125.0 TDs Passing 9 1 TOTAL OFFENSE Total Plays 133 130 Average Per Glay 44.5 EXICK RETURNS: #-Yards INT RETURN AVERAGE 11.6 2.7 INT RETURN AVERAGE 11.6 2.7 INT RETURN AVERAGE 44.3 0.0 FUMBLES-LOST 4-2 PENALTIES-Yards Average Per Game 85.0 EXICK PASSING AVERAGE 94.3 13-17 13-16 10-566 Average Per Game 13-10 RICKOFFS-Yards 13-17 Net punt average 14.3 31.0 RICKOFFS-Yards 13-17 13-16 RICKOFFS-Yards 13-10 RICKOFFS-Yards 13-10 RICKOFFS-Yards 13-10 RICKOFFS-Yards 13-10 RICKOFFS-Yards 14-852 7-337 Average Per Fick 60.9 48.1 Net kick average 15-6.0 35.4 TIME OF POSSESSION/Game 33:32 3RD-DOWN Conversions 11/20 11/2 4th-Down Pct 60% 5ACKS BY-Yards 3-17 3-16	Yards lost rushing	43	47
Average Per Game 106.5 111.5 TDs Rushing 2 2 2 PASSING YARDAGE 676 250 Comp-Att-Int 61-75-0 26-54-3 Average Per Pass 9,0 4.6 Average Per Catch 11.1 9.6 Average Per Game 338.0 125.0 TDs Passing 9 1 TOTAL OFFENSE 889 473 Total Plays 133 130 Average Per Play 6.7 3.6 Average Per Game 444.5 236.5 KICK RETURNS: #-Yards 5-89 11-231 PUNT RETURNS: #-Yards 7-81 3-8 INT RETURNS: #-Yards 3-133 0-0 KICK RETURN AVERAGE 11.6 2.7 INT RETURN AVERAGE 11.6 2.7 INT RETURN AVERAGE 44.3 0.0 FUMBLES-LOST 4-2 1-0 PENALTIES-Yards 85.0 26.5 PUNTS-Yards 86-256 15-566 Average Per Punt 42.7 37.7 Net punt average 41.3 31.0 KICKOFFS-Yards 14-85 7-337 Average Per Kick 60.9 48.1 Net kick average 75.0 TIME OF POSSESSION/Game 36.0 TIME OF POSSESSION/Game 26.29 33:32 Ard-Down Pct 60% 50% SACKS BY-Yards 0,1 1/2 Ath-Down Pct 60% 50% SACKS BY-Yards 0,1 1/2 Ath-Down Pct 0,0 50% SACKS BY-Yards 3-17 3-16	Rushing Attempts	58	76
TDS Rushing	Average Per Rush		2.9
PASSING YARDAGE 676 250 Comp-Att-Int 61-75-0 26-54-3 Average Per Pass 9.0 4.6 Average Per Catch 11.1 9.6 Average Per Game 338.0 125.0 TDS Passing 9 1 TOTAL OFFENSE 889 473 Total Plays 133 130 Average Per Play 6.7 3.6 Average Per Game 444.5 236.5 KICK RETURNS: #-Yards 5-89 11-231 PUNT RETURNS: #-Yards 7-81 3-8 INT RETURNS: #-Yards 3-133 0-0 KICK RETURN AVERAGE 17.8 21.0 PUNT RETURN AVERAGE 11.6 2.7 INT RETURN AVERAGE 44.3 0.0 FUMBLES-LOST 4-2 1-0 PENALTIES-Yards 13-170 8-53 Average Per Game 85.0 26.5 PUNTS-Yards 6-256 15-566 Average Per Unt 42.7 37.7 <	Average Per Game	106.5	111.5
Comp-Att-Int 61-75-0 26-54-3 Average Per Pass 9.0 4.6 Average Per Catch 11.1 9.6 Average Per Game 338.0 125.0 TDS Passing 9 1 TOTAL OFFENSE 889 473 Total Plays 133 130 Average Per Play 6.7 3.6 Average Per Game 444.5 236.5 KICK RETURNS: #-Yards 5-89 11-231 PUNT RETURNS: #-Yards 3-133 0-0 KICK RETURN AVERAGE 17.8 21.0 PUNT RETURN AVERAGE 11.6 2.7 INT RETURN AVERAGE 44.3 0.0 FUMBLES-LOST 4-2 1-0 PENALTIES-Yards 13-170 8-53 Average Per Game 85.0 26.5 PUNTS-Yards 6-256 15-566 Average Per Sick 6-256 15-566 Average Per Kick 60.9 48.1 Net kick average 56.0 35.4	TDs Rushing	2	2
Average Per Pass 9.0 4.6 Average Per Catch 11.1 9.6 Average Per Game 338.0 125.0 TDs Passing 9 1 TOTAL OFFENSE 889 473 Total Plays 133 130 Average Per Play 6.7 3.6 Average Per Game 444.5 236.5 KICK RETURNS: #-Yards 5-89 11-231 PUNT RETURNS: #-Yards 7-81 3-8 INT RETURNS: #-Yards 3-133 0-0 KICK RETURN AVERAGE 17.8 21.0 PUNT RETURN AVERAGE 11.6 2.7 INT RETURN AVERAGE 11.6 2.7 INT RETURN AVERAGE 44.3 0.0 FUMBLES-LOST 4-2 1-0 PENALTIES-Yards 13-170 8-53 Average Per Game 85.0 26.5 PUNTS-Yards 6-256 15-566 Average Per Punt 42.7 37.7 Net punt average 41.3 31.0 KICKOFFS-Yards 14-852 7-337 Average Per Kick <td>PASSING YARDAGE</td> <td>676</td> <td>250</td>	PASSING YARDAGE	676	250
Average Per Catch 11.1 9.6 Average Per Game 338.0 125.0 TDS Passing 9 1 TOTAL OFFENSE 889 473 Total Plays 133 130 Average Per Play 6.7 3.6 Average Per Game 444.5 236.5 KICK RETURNS: #-Yards 5-89 11-231 PUNT RETURNS: #-Yards 7-81 3-8 INT RETURNS: #-Yards 3-133 0-0 KICK RETURN AVERAGE 17.8 21.0 PUNT RETURN AVERAGE 11.6 2.7 INT RETURN AVERAGE 11.6 2.7 INT RETURN AVERAGE 13-170 8-53 Average Per Game 85.0 26.5 PUNTS-Yards 13-170 8-53 Average Per Game 85.0 26.5 PUNTS-Yards 6-256 15-566 Average Per Fick 60-256 15-566 Average Per Kick 60.9 48.1 Net kick average 56.0 35.4 TIME OF POSSESSION/Game 26:29 33:32 3	Comp-Att-Int	61-75-0	26-54-3
Average Per Game 338.0 125.0 TDs Passing 9 1 TOTAL OFFENSE 889 473 Total Plays 133 130 Average Per Play 6.7 3.6 Average Per Game 444.5 236.5 KICK RETURNS: #-Yards 5-89 11-231 PUNT RETURNS: #-Yards 7-81 3-8 INT RETURNS: #-Yards 3-133 0-0 KICK RETURN AVERAGE 17.8 21.0 PUNT RETURN AVERAGE 11.6 2.7 INT RETURN AVERAGE 44.3 0.0 FUNBLES-LOST 4-2 1-0 PENALTIES-Yards 13-170 8-53 Average Per Game 85.0 26.5 PUNTS-Yards 6-256 15-566 Average Per Game 41.3 31.0 KICKOFFS-Yards 14-852 7-337 Average Per Kick 60.9 48.1 Net kick average 56.0 35.4 TIME OF POSSESSION/Game 26:29 33:32 3RD-DOWN Conversions 12/20 14/34 3rd-	Average Per Pass	9.0	4.6
TDS Passing 9 1 TOTAL OFFENSE 889 473 Total Plays 133 130 Average Per Play 6.7 3.6 Average Per Game 444.5 236.5 KICK RETURNS: #-Yards 5-89 11-231 PUNT RETURNS: #-Yards 7-81 3-8 INT RETURNS: #-Yards 3-133 0-0 KICK RETURN AVERAGE 17.8 21.0 PUNT RETURN AVERAGE 11.6 2.7 INT RETURN AVERAGE 44.3 0.0 FUMBLES-LOST 4-2 1-0 PENALTIES-Yards 13-170 8-53 Average Per Game 85.0 26.5 PUNTS-Yards 6-256 15-566 Average Per Punt 42.7 37.7 Net punt average 41.3 31.0 KICKOFFS-Yards 14-852 7-337 Average Per Kick 60.9 48.1 Net kick average 56.0 35.4 TIME OF POSSESSION/Game 26:29 33:32 3RD-DOWN Conversions 12/20 14/34 4TH-DO	Average Per Catch	11.1	9.6
TOTAL OFFENSE 889 473 Total Plays 133 130 Average Per Play 6.7 3.6 Average Per Game 444.5 236.5 KICK RETURNS: #-Yards 5-89 11-231 PUNT RETURNS: #-Yards 3-133 0-0 KICK RETURN AVERAGE 17.8 21.0 PUNT RETURN AVERAGE 11.6 2.7 INT RETURN AVERAGE 44.3 0.0 FUMBLES-LOST 4-2 1-0 PENALTIES-Yards 13-170 8-53 Average Per Game 85.0 26.5 PUNTS-Yards 6-256 15-566 Average Per Punt 42.7 37.7 Net punt average 41.3 31.0 KICKOFFS-Yards 14-852 7-337 Average Per Kick 60.9 48.1 Net kick average 56.0 35.4 TIME OF POSSESSION/Game 26:29 33:32 3RD-DOWN Conversions 12/20 14/34 3rd-Down Pct 60% 41% 4TH-DOWN Conversions 0/1 1/2 4t	Average Per Game	338.0	125.0
Total Plays 133 130 Average Per Play 6.7 3.6 Average Per Game 444.5 236.5 KICK RETURNS: #-Yards 5-89 11-231 PUNT RETURNS: #-Yards 7-81 3-8 INT RETURNS: #-Yards 3-133 0-0 KICK RETURN AVERAGE 17.8 21.0 PUNT RETURN AVERAGE 11.6 2.7 INT RETURN AVERAGE 44.3 0.0 FUMBLES-LOST 4-2 1-0 PENALTIES-Yards 13-170 8-53 Average Per Game 85.0 26.5 PUNTS-Yards 6-256 15-566 Average Per Punt 42.7 37.7 Net punt average 41.3 31.0 KICKOFFS-Yards 14-852 7-337 Average Per Kick 60.9 48.1 Net kick average 56.0 35.4 TIME OF POSSESSION/Game 26:29 33:32 3RD-DOWN Conversions 12/20 14/34 3rd-Down Pct 60% 41% 4th-Down Pct 0% 50% SAC	TDs Passing	9	1
Average Per Play 6.7 3.6 Average Per Game 444.5 236.5 KICK RETURNS: #-Yards 5-89 11-231 PUNT RETURNS: #-Yards 7-81 3-8 INT RETURNS: #-Yards 3-133 0-0 KICK RETURN AVERAGE 17.8 21.0 PUNT RETURN AVERAGE 11.6 2.7 INT RETURN AVERAGE 44.3 0.0 FUMBLES-LOST 4-2 1-0 PENALTIES-Yards 13-170 8-53 Average Per Game 85.0 26.5 PUNTS-Yards 6-256 15-566 Average Per Punt 42.7 37.7 Net punt average 41.3 31.0 KICKOFFS-Yards 14-852 7-337 Average Per Kick 60.9 48.1 Net kick average 56.0 35.4 TIME OF POSSESSION/Game 26:29 33:32 3RD-DOWN Conversions 12/20 14/34 3rd-Down Pct 60% 41% 4th-Down Pct 0% 50% SACKS BY-Yards 3-17 3-16 <td>TOTAL OFFENSE</td> <td>889</td> <td>473</td>	TOTAL OFFENSE	889	473
Average Per Game 444.5 236.5 KICK RETURNS: #-Yards 5-89 11-231 PUNT RETURNS: #-Yards 7-81 3-8 INT RETURNS: #-Yards 3-133 0-0 KICK RETURN AVERAGE 17.8 21.0 PUNT RETURN AVERAGE 11.6 2.7 INT RETURN AVERAGE 44.3 0.0 FUMBLES-LOST 4-2 1-0 PENALTIES-Yards 13-170 8-53 Average Per Game 85.0 26.5 PUNTS-Yards 6-256 15-566 Average Per Punt 42.7 37.7 Net punt average 41.3 31.0 KICKOFFS-Yards 14-852 7-337 Average Per Kick 60.9 48.1 Net kick average 56.0 35.4 TIME OF POSSESSION/Game 26:29 33:32 3RD-DOWN Conversions 12/20 14/34 3rd-Down Pct 60% 41% 4TH-DOWN Conversions 0/1 1/2 4th-Down Pct 0% 50% SACKS BY-Yards 3-17 3-16 </td <td>Total Plays</td> <td>133</td> <td>130</td>	Total Plays	133	130
KICK RETURNS: #-Yards 5-89 11-231 PUNT RETURNS: #-Yards 7-81 3-8 INT RETURNS: #-Yards 3-133 0-0 KICK RETURN AVERAGE 17.8 21.0 PUNT RETURN AVERAGE 11.6 2.7 INT RETURN AVERAGE 44.3 0.0 FUMBLES-LOST 4-2 1-0 PENALTIES-Yards 13-170 8-53 Average Per Game 85.0 26.5 PUNTS-Yards 6-256 15-566 Average Per Punt 42.7 37.7 Net punt average 41.3 31.0 KICKOFFS-Yards 14-852 7-337 Average Per Kick 60.9 48.1 Net kick average 56.0 35.4 TIME OF POSSESSION/Game 26:29 33:32 3RD-DOWN Conversions 12/20 14/34 3rd-Down Pct 60% 41% 4TH-DOWN Conversions 0/1 1/2 4th-Down Pct 0% 50% SACKS BY-Yards 3-17 3-16	Average Per Play		
PUNT RETURNS: #-Yards 7-81 3-8 INT RETURNS: #-Yards 3-133 0-0 KICK RETURN AVERAGE 17.8 21.0 PUNT RETURN AVERAGE 11.6 2.7 INT RETURN AVERAGE 44.3 0.0 FUMBLES-LOST 4-2 1-0 PENALTIES-Yards 13-170 8-53 Average Per Game 85.0 26.5 PUNTS-Yards 6-256 15-566 Average Per Punt 42.7 37.7 Net punt average 41.3 31.0 KICKOFFS-Yards 14-852 7-337 Average Per Kick 60.9 48.1 Net kick average 56.0 35.4 TIME OF POSSESSION/Game 26:29 33:32 3RD-DOWN Conversions 12/20 14/34 3rd-Down Pct 60% 41% 4TH-DOWN Conversions 0/1 1/2 4th-Down Pct 0% 50% SACKS BY-Yards 3-17 3-16	Average Per Game		
INT RETURNS: #-Yards 3-133 0-0 KICK RETURN AVERAGE 17.8 21.0 PUNT RETURN AVERAGE 11.6 2.7 INT RETURN AVERAGE 44.3 0.0 FUMBLES-LOST 4-2 1-0 PENALTIES-Yards 13-170 8-53 Average Per Game 85.0 26.5 PUNTS-Yards 6-256 15-566 Average Per Punt 42.7 37.7 Net punt average 41.3 31.0 KICKOFFS-Yards 14-852 7-337 Average Per Kick 60.9 48.1 Net kick average 56.0 35.4 TIME OF POSSESSION/Game 26:29 33:32 3RD-DOWN Conversions 12/20 14/34 3rd-Down Pct 60% 41% 4TH-DOWN Conversions 0/1 1/2 4th-Down Pct 0% 50% SACKS BY-Yards 3-17 3-16	KICK RETURNS: #-Yards		11-231
KICK RETURN AVERAGE 17.8 21.0 PUNT RETURN AVERAGE 11.6 2.7 INT RETURN AVERAGE 44.3 0.0 FUMBLES-LOST 4-2 1-0 PENALTIES-Yards 13-170 8-53 Average Per Game 85.0 26.5 PUNTS-Yards 6-256 15-566 Average Per Punt 42.7 37.7 Net punt average 41.3 31.0 KICKOFFS-Yards 14-852 7-337 Average Per Kick 60.9 48.1 Net kick average 56.0 35.4 TIME OF POSSESSION/Game 26:29 33:32 3RD-DOWN Conversions 12/20 14/34 3rd-Down Pct 60% 41% 4TH-DOWN Conversions 0/1 1/2 4th-Down Pct 0% 50% SACKS BY-Yards 3-17 3-16			
PUNT RETURN AVERAGE 11.6 2.7 INT RETURN AVERAGE 44.3 0.0 FUMBLES-LOST 4-2 1-0 PENALTIES-Yards 13-170 8-53 Average Per Game 85.0 26.5 PUNTS-Yards 6-256 15-566 Average Per Punt 42.7 37.7 Net punt average 41.3 31.0 KICKOFFS-Yards 14-852 7-337 Average Per Kick 60.9 48.1 Net kick average 56.0 35.4 TIME OF POSSESSION/Game 26:29 33:32 3RD-DOWN Conversions 12/20 14/34 3rd-Down Pct 60% 41% 4TH-DOWN Conversions 0/1 1/2 4th-Down Pct 0% 50% SACKS BY-Yards 3-17 3-16	INT RETURNS: #-Yards	3-133	0-0
INT RETURN AVERAGE 44.3 0.0 FUMBLES-LOST 4-2 1-0 PENALTIES-Yards 13-170 8-53 Average Per Game 85.0 26.5 PUNTS-Yards 6-256 15-566 Average Per Punt 42.7 37.7 Net punt average 41.3 31.0 KICKOFFS-Yards 14-852 7-337 Average Per Kick 60.9 48.1 Net kick average 56.0 35.4 TIME OF POSSESSION/Game 26:29 33:32 3RD-DOWN Conversions 12/20 14/34 3rd-Down Pct 60% 41% 4TH-DOWN Conversions 0/1 1/2 4th-Down Pct 0% 50% SACKS BY-Yards 3-17 3-16			
FUMBLES-LOST 4-2 1-0 PENALTIES-Yards 13-170 8-53 Average Per Game 85.0 26.5 PUNTS-Yards 6-256 15-566 Average Per Punt 42.7 37.7 Net punt average 41.3 31.0 KICKOFFS-Yards 14-852 7-337 Average Per Kick 60.9 48.1 Net kick average 56.0 35.4 TIME OF POSSESSION/Game 26:29 33:32 3RD-DOWN Conversions 12/20 14/34 3rd-Down Pct 60% 41% 4TH-DOWN Conversions 0/1 1/2 4th-Down Pct 0% 50% SACKS BY-Yards 3-17 3-16	PUNT RETURN AVERAGE		2.7
PENALTIES-Yards 13-170 8-53 Average Per Game 85.0 26.5 PUNTS-Yards 6-256 15-566 Average Per Punt 42.7 37.7 Net punt average 41.3 31.0 KICKOFFS-Yards 14-852 7-337 Average Per Kick 60.9 48.1 Net kick average 56.0 35.4 TIME OF POSSESSION/Game 26:29 33:32 3RD-DOWN Conversions 12/20 14/34 3rd-Down Pct 60% 41% 4TH-DOWN Conversions 0/1 1/2 4th-Down Pct 0% 50% SACKS BY-Yards 3-17 3-16			
Average Per Game 85.0 26.5 PUNTS-Yards 6-256 15-566 Average Per Punt 42.7 37.7 Net punt average 41.3 31.0 KICKOFFS-Yards 14-852 7-337 Average Per Kick 60.9 48.1 Net kick average 56.0 35.4 TIME OF POSSESSION/Game 26:29 33:32 3RD-DOWN Conversions 12/20 14/34 3rd-Down Pct 60% 41% 4TH-DOWN Conversions 0/1 1/2 4th-Down Pct 0% 50% SACKS BY-Yards 3-17 3-16			
PUNTS-Yards 6-256 15-566 Average Per Punt 42.7 37.7 Net punt average 41.3 31.0 KICKOFFS-Yards 14-852 7-337 Average Per Kick 60.9 48.1 Net kick average 56.0 35.4 TIME OF POSSESSION/Game 26:29 33:32 3RD-DOWN Conversions 12/20 14/34 3rd-Down Pct 60% 41% 4TH-DOWN Conversions 0/1 1/2 4th-Down Pct 0% 50% SACKS BY-Yards 3-17 3-16	PENALTIES-Yards		
Average Per Punt 42.7 37.7 Net punt average 41.3 31.0 KICKOFFS-Yards 14-852 7-337 Average Per Kick 60.9 48.1 Net kick average 56.0 35.4 TIME OF POSSESSION/Game 26:29 33:32 3RD-DOWN Conversions 12/20 14/34 3rd-Down Pct 60% 41% 4TH-DOWN Conversions 0/1 1/2 4th-Down Pct 0% 50% SACKS BY-Yards 3-17 3-16			
Net punt average 41.3 31.0 KICKOFFS-Yards 14-852 7-337 Average Per Kick 60.9 48.1 Net kick average 56.0 35.4 TIME OF POSSESSION/Game 26:29 33:32 3RD-DOWN Conversions 12/20 14/34 3rd-Down Pct 60% 41% 4TH-DOWN Conversions 0/1 1/2 4th-Down Pct 0% 50% SACKS BY-Yards 3-17 3-16			
KICKOFFS-Yards 14-852 7-337 Average Per Kick 60.9 48.1 Net kick average 56.0 35.4 TIME OF POSSESSION/Game 26:29 33:32 3RD-DOWN Conversions 12/20 14/34 3rd-Down Pct 60% 41% 4TH-DOWN Conversions 0/1 1/2 4th-Down Pct 0% 50% SACKS BY-Yards 3-17 3-16	3		
Average Per Kick 60.9 48.1 Net kick average 56.0 35.4 TIME OF POSSESSION/Game 26:29 33:32 3RD-DOWN Conversions 12/20 14/34 3rd-Down Pct 60% 41% 4TH-DOWN Conversions 0/1 1/2 4th-Down Pct 0% 50% SACKS BY-Yards 3-17 3-16			
Net kick average 56.0 35.4 TIME OF POSSESSION/Game 26:29 33:32 3RD-DOWN Conversions 12/20 14/34 3rd-Down Pct 60% 41% 4TH-DOWN Conversions 0/1 1/2 4th-Down Pct 0% 50% SACKS BY-Yards 3-17 3-16			
TIME OF POSSESSION/Game 26:29 33:32 3RD-DOWN Conversions 12/20 14/34 3rd-Down Pct 60% 41% 4TH-DOWN Conversions 0/1 1/2 4th-Down Pct 0% 50% SACKS BY-Yards 3-17 3-16			
3RD-DOWN Conversions 12/20 14/34 3rd-Down Pct 60% 41% 4TH-DOWN Conversions 0/1 1/2 4th-Down Pct 0% 50% SACKS BY-Yards 3-17 3-16			
3rd-Down Pct 60% 41% 4TH-DOWN Conversions 0/1 1/2 4th-Down Pct 0% 50% SACKS BY-Yards 3-17 3-16			
4TH-DOWN Conversions 0/1 1/2 4th-Down Pct 0% 50% SACKS BY-Yards 3-17 3-16			
4th-Down Pct 0% 50% SACKS BY-Yards 3-17 3-16			
SACKS BY-Yards 3-17 3-16			
MISC YARDS 0 0			
			3
FIELD GOALS-ATTEMPTS 1-1 2-2			
ON-SIDE KICKS 0-0 0-0			
RED-ZONE SCORES (8-8) 100% (4-5) 80%			
RED-ZONE TOUCHDOWNS (7-8) 88% (3-5) 60%			
PAT-ATTEMPTS (11-12) 92% (2-3) 67%	_		(2-3) 67%
ATTENDANCE 2417 1050			
Games/Avg Per Game 1/2417 1/1050		1/2417	
Neutral Site Games 0/0	Neutral Site Games		0/0

Score by Quarters1st2nd3rd4thOTTotalGustavus Adolphus13312121086Opponents61307026



Golden Gustie Football Gustavus Adolphus Overall Individual Statistics (as of Sep 18, 2014) All games

Rushing	gp	att	gain	loss	net	avg	td	lg	avg	/g
Luke Martinez	2	21	97	2	95	4.5	1	14	47	.5
Leeland Lauti	2	18	91	10	81	4.5	0	15	40	.5
Mitch Hendricks	2	7	48	17	31	4.4	1	25	15	.5
DaiVon Poole	2	7	16	5	11	1.6	0	4	5	.5
Gabriel Boyce	2	2	4	0	4	2.0	0	2	2	.0
Sam Lundberg	2	2	0	4	-4	-2.0	0	0	-2	.0
TEAM	1	1	0	5	-5	-5.0	0	0	-5	.0
Total	2	58	256	43	213	3.7	2	25	106	.5
Opponents	2	76	270	47	223	2.9	2	31	111	.5
Passing	gp	effi	c com	p-att-int	t p	ct	yds	td	lg	avg/g
Mitch Hendricks	2	200.3	0 5	5-69-0	79	.7	637	9	37	318.5
Sam Lundberg	2	154.60) (6-6-0	100	.0	39	0	11	19.5
Total	2	196.6	5 6°	1-75-0	81	.3	676	9	37	338.0
Opponents	2	82.0	4 26	3-54-3	48	.1	250	1	40	125.0
Receiving	gp	no.	yds	avg	td	lg	avg			
Matt Boyce	2	15	225	15.0	4	37	112.			
Gabriel Boyce	2	15	170	11.3	3	36	85.			
George Buchner	2	8	92	11.5	0	18	46.	.0		
Luke Martinez	2	7	56	8.0	0	15	28.	.0		
Harrison Feldcamp	2	6	59	9.8	1	16	29.	.5		
Hunter Johnson	2	3	23	7.7	1	11	11.	.5		
Jake Douglas	2	3	20	6.7	0	15	10.	.0		
DaiVon Poole	2	2	15	7.5	0	11	7.	.5		
Jordan Sorensen	2	1	10	10.0	0	10	5.	.0		
Leeland Lauti	2	1	6	6.0	0	6	3.	.0		
Total	2	61	676	11.1	9	37	338.	.0		
Opponents	2	26	250	9.6	1	40	125.	.0		

Punt Returns	no.	yds	avg	td	lg
Gabriel Boyce	5	81	16.2	0	52
George Buchner	2	0	0.0	0	1
Total	7	81	11.6	0	52
Opponents	3	8	2.7	0	8
Interceptions	no.	yds	avg	td	lg
Xavier Fust	1	79	79.0	0	78
Nick Frandsen	1	54	54.0	0	54
Michael Hintze	1	0	0.0	0	0
Total	3	133	44.3	0	78
Opponents	0	0	0.0	0	0
Kick Returns	no.	yds	avg	td	lg
Gabriel Boyce	4	68	17.0	0	30
Nick Frandsen	1	21	21.0	0	21
Total	5	89	17.8	0	30
Opponents	11	231	21.0	0	34
Fumble Returns	no.	yds	avg	td	lg
Michael Hintze	0	0	0.0	1	0
Total	0	0	0.0	1	0
Opponents	1	13	13.0	0	13



Golden Gustie Football Gustavus Adolphus Overall Defensive Statistics (as of Sep 18, 2014) All games

				Та	ckles		Sacks	Pass	defense		Fumbles	,	blkd	
#	Defensive Leaders	gp	ua	а	tot	tfl/yds	no-yds	int-yds	brup ql	bh	rcv-yds	ff	kick	saf
11	Zack Martinez	2	8	9	17	2-2								
56	Tyler Jakes	2	8	2	10	1-3								
27	Xavier Fust	2	6	3	9	1-1		1-79	2					
25	Anthony Boyce	2	3	6	9	4-5	0.5-2		2					
12	Nick Frandsen	2	8	1	9			1-54	4					
38	Zach Burrington	2	4	4	8									
24	Matt Keller	2	3	4	7	1-1								
71	Zach Severson	2	4	3	7	2-2								
93	Mitch Snare	2	3	4	7					J.				
7	Kyle Krzmarzick	1	5	1	6	1-3								
30	Mason Kaliszewski	2	3	3	6	1-1								
26	Cameron Cropsey	2	3	2	5	4-16	2.0-13							
69	Travis Pepper	2		5	5	1-1								
90	Iker Ortiz Hidalgo	2		5	5	1-1								
21	Andrew Lonneman	2	2	3	5	1-1			•					
5	Michael Hintze	2	3	1	4			1-0	1					
50	Barret Panning	1	3	1	4	1-1								
37	Jake Forcier	2	1	3	4									
40	Zach Tvedten	2	2	2	4	3-5	0.5-2							
46	Levi Gibbs	2	2	1	3									
20	Tanner Jensen	2	1	2	3									
95	Adam Neubarth	2		2	2									
23	Philip Sun	2		1	1									
77	B. Anderson	1	1		1									
57	T. Schissler-Sjoberg	1		1	1		\ .							
41	Andrew Allen	1		1	1									
45	Jake Douglas	2		1	1									
3	Mitch Hendricks	2	1		1									
31	Jacob Gonzalez	1	1		1									
2	George Buchner	2		1	1									
4	Gabriel Boyce	2	1		1									
	Total	2	76	72	148	24-43	3-17	3-133	9					
	Opponents	2	90	54	144	8-33	3-16		4		2-13	4		



Golden Gustie Football Gustavus Adolphus Team Game-by-Game Comparison (as of Sep 18, 2014) All games

			First I	Downs		Rushing	Passing		Total Offense	Return	Turn-
Opponent	Score	Total	Rush	Pass	Pen	Number-Yards	Comp-Att-Int	Yards	Plays-Yards	Yards	Overs
CROWN COLLEGE	44 - 17	25 / 17	6 / 13	18 / 3	1 / 1	26-105 / 47-189	25-30-0 / 11-25-1	291 / 71	56-396 / 72-260	171 / 95	2 / 1
Lake Forest College	42 - 9	29 / 10	6 / 2	23 / 8	0 / 0	32-108 / 29-34	36-45-0 / 15-29-2	385 / 179	77-493 / 58-213	132 / 157	0 / 2
Totals	86 - 26	54 / 27	12 / 15	41 / 11	1 / 1	58-213 / 76-223	61-75-0 / 26-54-3	676 / 250	133-889 / 130-473	303 / 252	2 / 3

	3rd Down	4th Down	Time of	ТОР	Avg	Avg	Avg	Punting	Penalties	
Opponent	Conversions	Conversions	Possession	Margin	Yds/Rush	Yds/Pass	Yds/Play	Number-Avg	Number-Yards	Sacks
CROWN COLLEGE	5-8 / 7-18	0-0 / 1-2	21:34 / 38:26	-16:52	4.0 / 4.0	9.7 / 2.8	7.1 / 3.6	2-48.5 / 7-33.9	7-117 / 3-15	1 / 1
Lake Forest College	7-12 / 7-16	0-1 / 0-0	31:23 / 28:37	2:46	3.4 / 1.2	8.6 / 6.2	6.4 / 3.7	4-39.8 / 8-41.1	6-53 / 5-38	2 / 2
Totals	12-20 / 14-34	0-1 / 1-2	52:57 / 67:03	-14:06	3.7 / 2.9	9.0 / 4.6	6.7 / 3.6	6-42.7 / 15-37.7	13-170 / 8-53	3 / 3

Note: Game totals are displayed in the format TEAM/OPPONENT for each category





2014 GAME RECAPS



CAME 1 - SEPT. 6

17 CROWN **GUSTAVUS** 44

St. Peter, Minn. (2,417) **Hollingsworth Field** 72°, Sunny

St. Peter. Minn. - The Gustavus Adolphus football team ran away with a 44-17 victory over Crown College in its 2014 season-opener on Saturday afternoon at Hollingsworth Field. The Gusties jumped out to a 30-7 halftime lead and never looked back as their aerial attack proved to be too much for the Crown secondary. Quarterback Mitch Hendricks (Jr., Laporte, Minn.) was efficient throughout the afternoon, going 23-for-28 for 260 yards with five touchdowns. His top target was Matt Boyce (Jr., Excelsior, Minn.) who made nine catches for 146 yards and three touchdowns.

"The offense as a whole was clicking today," said Hendricks. "The offensive line did a great job of keeping their defenders off me, the running backs ran the ball well after a bit of a slow start, and the receivers made plays. Matt made some big catches and Gabe and George were making guys miss all over the field. It's a receiving corps that is young but explosive and that's what we want to take advantage of. We executed what we needed to today and that was enough to put points on the board and pick up a win."

After forcing Crown to punt on the opening possession of the game, Gustavus went to work on it's first offensive drive of the season. Hendricks completed all five of his passes on a drive that totaled 60 yards on nine plays in 2:51. The series was capped off by a 12-yard touchdown pass from Hendricks to Harrison Feldkamp (Jr., Sibley, Iowa.) that put Gustavus on top 6-0. Mitch Hendricks threw for five touchdowns and 260 yards in efficient fashion.

Following another defensive stop, Hendricks continued to stay hot in the passing game. On third down and six from the Crown 28-yard-line, Hendricks connected with Matt Boyce for a 28-yard catchand-run touchdown that put Gustavus on top 13-0 following the extra point with 4:44 remaining in the first quarter.

Crown got back into the game and generated some momentum at the end of the first quarter when DaiVon Poole (Fr., San Angelo, Texas) coughed up a fumble that was recovered by the Storm at the Gustavus 31-yard-line. Later at the 13:34 mark of the second quarter, Crown quarterback Brandon McMormick hit Ben Olson on a three-vard touchdown pass, cutting the lead to 13-7 after the extra

Gustavus responded to Crown's score with a 26-yard field goal by Thomas Scheusener (Sr., Rapid City, S.D) on its next possession, extending its lead to 16-7 with 11:09 left in the half.

Taking advantage of a short field less than three minutes later, Hendricks once again went up top to Matt Boyce for the second of their three touchdowns together. This time, the junior quarterback hit Boyce from 37 yards out to bring the score to 23-7.

Gustavus's defense – which took away Crown's passing game all afternoon – was rewarded with an interception with less than two minutes left in the opening half. On third and nine from the Crown 40-yard-line, Nick Frandsen (Sr., North Oaks, Minn.) picked off McCormick at the Gustavus 20 and returned the pick 54 yards to the Crown 26.

Sticking to the trend. Hendricks hit Matt Boyce on an 18-yard touchdown two plays later. The pair's third touchdown put the Gusties on top 30-7 after the extra point.

The Storm drove down to the Gustavus 20-yard-line on their next drive and capped the first half with a 37-yard field goal by Chad Anenson.

At halftime, Gustavus was on top 30-10 and Mitch Hendricks was clicking. He was 16-for-20 for 194 yards with four touchdowns. Matt Boyce had made seven of his nine catches for 120 yards with three touchdowns.

The Gusties opened up with the ball in the second half and put together an eight-play, 68-vard scoring drive that lasted just 2:32. Hendricks capped the drive with a 13-vard touchdown pass to Gabriel Boyce (Jr., Excelsior, Minn.) that extended the lead to 37-10 after Scheusener's extra point. Gabriel finished behind his twin brother with 66 yards on six catches.

After a bend-don't-break defensive stand, Gustavus got the ball back at the 4:16 mark of the third. Running back Leeland Lauti (Fr., Ewa Beach, Hawaii) carried much of the load during the Gusties' 11-play, 70-yard scoring drive. Of the 70 yards of field covered, Lauti ran for 60 yards of it and eventually capped the drive with an eight-yard touchdown at 14:14 of the fourth quarter. His score brought an end to Gustavus's scoring for the afternoon and extended its lead to 44-10.

Overall, running back Luke Martinez (Jr., Lenexa, Kan.) led the Gusties on the ground with 62 yards on 11 carries (5.6 ypc). Lauti finished with a net of 59 yards after nine rushes (6.6 ypc).

Crown brought the score to a final (44-17) with :34 seconds to go in the game when Matt Michaud plunged across the goal line from two yards out.

To go along with Gustavus's stellar passing display, its pass defense was just as impressive. Crown quarterback Brandon McCormick finished with just 72 yards through the air after going 11-for-25 with one interception and one touchdown.

Crown rushed for 167 yards for a total of 239 yards in the game. To go along with 270 vards through the air. Gustavus tallied 119 vards on the ground for a total of 389. The Gusties were 5-for-5 in red-zone scoring and picked up 24 first downs compared to Crown's 16.

Leading a balanced defense was linebacker Zack Martinez (Jr., Lenexa, Kan.) who recorded a team-best eight tackles (four solo). Tyler Jakes (So., North Mankato, Minn.) finished behind him with seven (six solo).

Quickie Statistics (Final) Crown College vs Gustavus Adolphus (Sep 06, 2014 at St. Peter, Minn.)

	CROWN	GAC
Score	17	44
FIRST DOWNS	17	25
RUSHES-YARDS (NET)	47-189	26-105
PASSING YDS (NET)	71	291
Passes Att-Comp-Int	25-11-1	30-25-0
TOTAL OFFENSE PLAYS-YARDS	72-260	56-396
Fumble Returns-Yards	1-13	0-0
Punt Returns-Yards	0-0	5-66
Kickoff Returns-Yards	5-82	2-51
Interception Returns-Yards	0-0	1-54
Punts (Number-Avg)	7-33.9	2-48.5
Fumbles-Lost	0-0	2-2
Penalties-Yards	3-15	7-117
Possession Time	38:26	21:34
Third-Down Conversions	7 of 18	5 of 8
Fourth-Down Conversions	1 of 2	0 of 0
Red-Zone Scores-Chances	3-4	5-5

	I dultil Down Conversio		0 01 0		
	Red-Zone Scores-Chane	ces 3-4	5-5		
Crown College	1	Gustavus Ado	lphus		
Rushing	No. Gain Loss Net TD Lg	Ava Rushina	No. Gain Los	s Net TD	La Ava
Josh Edlund	18 81 9 72 0 31	4.0 Leeland Lauti		3 59 0	15 6.6
Jacob Pardee	10 40 0 40 0 10	4.0 Luke Martinez	10 41	2 39 0	12 3.9
Keng Xiong	5 31 2 29 0 13	5.8 DaiVon Poole	4 11	5 6 0	4 1.5
Matt Michaud	8 29 4 25 1 9	3.1 Mitch Hendricks	2 8	5 3 1	8 1.5
Passing	C-A-I Yds TD Long	Sack Passing	C-A-I	Yds TD Lor	ng Sack
Brandon McCorm	11-25-1 71 1 18	 Mitch Hendricks 			37 0
		Sam Lundberg	2-2-0	10 0	6 1
Receiving	No. Yards TD Long	Receiving	No. Yards	TD Long	
Brody Egeberg	5 24 0 17	Matt Boyce	9 151	3 37	
Josh Edlund	2 17 0 14	Gabriel Boyce	6 65	1 17	
Trey Peace	1 18 0 18	George Buchner	4 30	0 13	
Ethan Keller	1 5 0 5	Jake Douglas	2 15	0 15	
Punting	No. Yds Avg Long In20			Avg Long I	
Chad Anenson	7 237 33.9 41 0	0 Thomas Schleusener	2 97 4	8.5 50	1 0
Punt Returns	No. Yards TD Long	Punt Returns	No. Yards	TD Long	
		Gabriel Boyce	4 65	0 52	
		George Buchner	1 1	0 1	
Kick Returns	No. Yards TD Long	Kick Returns	No. Yards	TD Long	
Elijah Bryant	4 61 0 20	Nick Frandsen	1 21	0 21	
Keng Xiong	1 21 0 21	Gabriel Boyce	1 30	0 30	
Tackles	UA-A Total Sacks TF		UA-A Total	Sacks	TFL
Jalen Phoenix		 Zack Martinez 	4-4 8		1
Joel Silva		0 Tyler Jakes	6-1 7		1
Thomas Andrews		 Kyle Krzmarzick 	5-1 6	0.0	1
Zach Jusczak	4-1 5 0.0	2 Mitch Snare	3-3 6	0.0	0
Qtr Time	Scoring Play				V-H_
1st 08:04	GAC - Harrison Feldcamp 12 yd pass from N				0 - 6
04:44	GAC - Matt Boyce 28 yd pass from Mitch He				0 - 13
2nd 13:34	CROWN - Ben Olson 3 yd pass from Brando		14 3:46		7 - 13
11:09	GAC - Thomas Schleusener 26 y		4 07 0 05		7 - 16
09:12	GAC - Matt Boyce 37 yd pass from Mitch He				7 - 23
01:05	GAC - Matt Boyce 18 yd pass from Mitch He		Z-20 U:ZU		7 - 30
	CROWN - Chad Anenson 37 yd 1 GAC - Gabriel Boyce 13 yd pass from Mitch		A 0 C0 0.00		10 - 30 10 - 37
3rd 12:28	GAC - Mitch Hendricks 8 vd run				10 - 37

GAC - Gabriel Boyce 13 yd pass from Mitch Hendricks (filmans Schleusener kick), 8-88 0:00 GAC - Mitch Hendricks 8 yd run (Thomas Schleusener kick), 11-70 5:02 CROWN - Matt Michaud 2 yd run (Chad Anenson kick), 14-75 6:56



2014 GAME RECAPS



GUSTAVUS 42 9 LAKE FOREST

Lake Forest, III. (1,050) **Farwell Field** 53°, Partly Cloudy

Lake Forest, III. - The Gustavus Adolphus football team completed the non-conference portion of its regular season schedule with a 42-9 victory over Lake Forest College on Saturday afternoon at Farwell Field. With just a 14-9 cushion at halftime, Gustavus's offense found its rhythm and its defense went into lock-down mode over the course of the final 30 minutes. The Gusties scored 28 points and allowed just three first downs and a total of 58 yards in a second half dominated by the Black and Gold.

Gustavus heads into Minnesota Intercollegiate Athletic Conference play with an overall record of 2-0. The Foresters suffer their first loss at Farwell Field since 2011 and are now 1-1.

"It's a big win and I'm proud of the guys and their effort against an unfamiliar opponent," said Head Coach Peter Haugen. "We improved as the game went on and I'm pleased with the steps we made."

On the opening possession of the afternoon, Lake Forest put together a six-play, 68-yard drive that was capped off by a Anthoney Prestly touchdown run from six yards out. Following a failed extra point attempt, the Foresters found themselves on top 6-0 by the 12:21 mark.

"Lake Forest came out strong at the beginning and we started to get things going as the game progressed," Haugen said about the start of the game. "I'm extremely proud of our defense for holding its own as our offense slowly found rhythm. With the exception of their first drive, the defense did an outstanding job and was flying around the field. We got a tremendous effort by our defensive front and linebackers shutting down the run throughout the game."

Gustavus's offense struggled to get into a groove for much of the opening portion of the game. It wasn't until after being forced to punt three straight times and turning over the ball on downs on the next drive that Gustavus was able to generate some offense. With possession of the ball halfway through the second quarter, quarterback Mitch Hendricks (Jr., Laporte, Minn.) completed three straight passes that covered 60 yards and led to the squad's first touchdown of the day. The third of his consecutive completions was a 36-yard touchdown pass to Gabriel Boyce (Jr., Excelsior, Minn.). With Thomas Schleusener's (Sr., Rapid City, S.D.) extra point, the first of his six, Gustavus had its first lead of the afternoon up 7-6 with 8:59 left in the opening half.

The Gustie offense got the ball back quickly thanks to an interception by cornerback Michael Hintze (Sr., Brooklyn Park, Minn.) on the first play of the Lake Forest's next possession.

Following Hintze's pick, it once again took Hendricks just three pass completions to get the ball into the end zone. This time he covered 45 yards and capped the drive 11-yard touchdown strike to Hunter Johnson. (Fr., Cannon Falls, Minn.) at the 7:59 mark of the quarter. The touchdown was Johnson's first of his career as he finished the game with two catches for 17 yards.

Lake Forest brought the second quarter's scoring to a close with a 42-yard field goal by Jon Gurchak that cut the lead to 14-9 with :06 seconds on the clock.

At halftime, Gustavus had totaled 172 yards of total offense compared to Lake Forest's 155 yards.

It didn't take long for the Gustie offense come alive in the second half. On their first possession of the third quarter, the Gusties marched 78 yards for a touchdown that gave them a 21-9 advantage and took only 2:44. Hendricks completed 7-of-8 passes on a drive that ended with a 25-yard touchdown reception by Matt Boyce (Jr., Excelsior, Minn.).

From that point on, Gustavus scored on its next two offensive possessions. Hendricks found Gabriel Boyce from 11-yards out to give the Gusties a 28-9 advantage at 6:26 of the third quarter, and Luke Martinez (Jr., Lenexa, Kan.) then put the finishes touches on a 12-play, 98-yard drive with a three-yard touchdown run at 12:47 of the fourth quarter.

Gabriel Boyce paced all receivers with nine catches for 105 yards to go along with his two touchdowns. Matt Boyce finished next in line with 74 yards on six catches with one touchdown grab.

Luke Martinez led the way on the ground with 56 yards on 11 carries for an average of 5.1 yards per rush. He

also made his presence felt in the passing game with six catches for 48 yards.

After Martinez's touchdown run. Gustavus's defense got into the scoring mix with a touchdown of its own halfway through the fourth quarter. Strong safety Xavier Fust (Sr., Columbia Heights, Minn.) picked off Prestly at the Gustavus 21-yard-line and returned it 78 yards to the Lake Forest one-yard-line. It was at the one that Fust was stripped of the ball by Mike Rantis. Fortunately for Gustavus, Michael Hinzte was on the scene and was able to recover the fumble in the end zone for a touchdown, which gave Gustavus a 42-9 lead with 9:23 remaining. Hintze's touchdown signified the end of the afternoon's scoring.

Mitch Hendricks completed a pass to ten different receivers throughout the day and finished 32-for-41 for a career-high 356 yards with four touchdowns. His 356-yard passing total ranks sixth in Gustavus history and is the second time in his career that he has eclipsed the 300-yard

"Mitch is playing so well and commanding this offense with such great confidence and authority," commented Haugen about his junior quarterback. "He has a supporting cast around him that is playing at the top of its game. From his receivers getting open to his young offensive line providing solid protection, it was complete team effort. He threw to ten different guys today – when you have that many targets you believe in, it makes your job a lot easier." Gabriel Boyce led Gustavus's receiving corps with a pair of touchdowns to go with 105 yards on

As a team, Gustavus finished with 108 yards rushing and 385 yards passing for a total 493 vards. The Gusties picked up 29 first downs compared to Lake Forest's 10, went 3-for-3 in the red zone with three touchdowns, and won the time of possession battle 31:23-to-28:37.

The Foresters were limited to a total of 213 yards (34 rush, 179 pass). It is the lowest rushing total allowed by a Gustavus defense since 2012 when the Gusties gave up 27 yards to Simpson in the season-opener. Defensive coordinator Corey Shea's until also allowed the fewest amount of total yards since 2011 when it gave up 141 yards to Carleton's offense.

Leading the defense was Zach Martinez (Jr., Lenexa, Kan.) who posted nine tackles (four solo) and one tackle for loss. Nick Frandsen (Sr., North Oaks, Minn.) finished next in line with seven tackles (6 solo), and Zach Burrington (Sr., Plymouth, Minn.) recorded six (four solo).

"It's still a learning process but this is another step in the right direction," Haugen concluded. "We are encouraged by the effort today and are looking forward to getting into conference play next weekend. Our league is one of the most challenging in the country, so we're going to have to stay true to the process and get back to work on Monday."

Quickie Statistics (Final) Gustavus Adolphus vs Lake Forest College (9/13/2014 at Lake Forest, Ill.)

	GAC	LFC
Score	42	9
FIRST DOWNS	29	10
RUSHES-YARDS (NET)	32-108	29-34
PASSING YDS (NET)	385	179
Passes Att-Comp-Int	45-36-0	29-15-2
TOTAL OFFENSE PLAYS-YARDS	77-493	58-213
Fumble Returns-Yards	0-0	0-0
Punt Returns-Yards	2-15	3-8
Kickoff Returns-Yards	3-38	6-149
Interception Returns-Yards	2-79	0-0
Punts (Number-Avg)	4-39.8	8-41.1
Fumbles-Lost	2-0	1-0
Penalties-Yards	6-53	5-38
Possession Time	31:23	28:37
Third-Down Conversions	7 of 12	7 of 16
Fourth-Down Conversions	0 of 1	0 of 0
Red-Zone Scores-Chances	3-3	1-1

5	40	12	28	0	25	5.6
3	5	U	5	U	2	1.7
C-/	A-I	Yds	TD	Lor	ng S	Sack
32-4	41-0	356	4		36	1
4-4	4-0	29	0		11	1
9	105	5 2		36		
6	74	1 1		25		
6	48	3 0		15		
3	4.	, ,		10		
No.	Yds	Avg	Lon	g I	n20	ТВ
No. 4	Yds 159	Avg 39.8		g 1 6	n20	
4	159	39.8	4	6	1	
4		39.8 TD	4 Lo		1	ТВ
4 No.	159 Yards -1	39.8 TD	4 Lo	6 ng 0	1	
4 No.	159 Yards	39.8 TD	4 Lo	6 ng	1	
4 No.	159 Yards -1	39.8 TD 0	Lo	6 ng 0	1	
	32-4 4-4 No. 9 6	9 29 3 5 C-A-I 32-41-0 4-4-0 No. Yards 9 105 6 74 6 48	9 29 7 3 5 0 C-A-I Yds 32-41-0 356 4-4-0 29 No. Yards TD 9 105 2 6 74 1 6 48 0	9 29 7 22 3 5 0 5 C-A-1 Yds TD 32-41-0 356 4 4-4-0 29 0 No. Yards TD Lo 9 105 2 6 74 1 6 48 0	9 29 7 22 0 3 5 0 5 0 C-A-1 Yds TD Lor 32-41-0 356 4 4-4-0 29 0 No. Yards TD Long 9 105 2 36 6 74 1 25 6 74 1 25 6 48 0 15	9 29 7 22 0 10 3 5 0 5 0 2 C-A-I Yds TD Long 9 32-41-0 356 4 36 4-4-0 29 0 11 No. Yards TD Long 9 105 2 36 6 74 1 25 6 74 1 25 6 48 0 15

No. Gain Loss Net TD Lg Avg

Gustavus Adolphus

Rushing Luke Martinez

Rushing		Gain Lo		let	TD		Avg
Sam Mulford	7	17	3	14	0	7	2.0
Nick Cole	5	10	0	10	0	5	2.0
Willie McIntyre	2	9	0	9	0	7	4.5
Charlie Quinn	4	8	0	8	0	4	2.0
Passing	C	A-I	Yds	TD	Lor	na :	Sack
AnthoneyPrestly	15-	29-2	179	0	-	40	2
Receiving	No	Yards	т		ong		
Max Sorby	5	59			26		
Alex Pasiewicz		19		ń	- 8		
Mike Rantis	3 2	67			40		
Luke Capone	2	16			10		
Punting	No.	Yds	Avg	Lor	na I	n20	тв
Jon Gurchak	8	329	41.1		58	2	1
Punt Returns	No.	Yards	TD	L	ong		
Joey Kropp	3	8)	8		
Kick Returns	No.	Yards	то	, ь	ong		
Joey Kropp	4	111			34		
Chase Slagboom	2	38			25		

Tackles	UA-A	Total	Sacks	TFL	Tackles	UA-A
Zack Martinez	4-5	9	0.0	1	Joey Kropp	6-5
Nick Frandsen	6-1	7	0.0	0	Mitch Coha	7-3
Zach Burrington	4-2	6	0.0	0	John Preston	3-7
Xavier Fust	3-2	5	0.0	1	Pat Clark	3-5
Qtr Time	Scoring	Play				
1st 12:21	LFC - A	nthoney	Prestly 6 v	d run (Jon	Gurchak kick failed).	6-68 2:39

Chase Slagboom	2	38	0	25
Tackles	UA-A	Total	Sacks	TFL
Joey Kropp	6-5	11	0.0	0
Mitch Coha	7-3	10	0.0	0
John Preston	3-7	10	0.0	1
Pat Clark	3-5	8	0.0	0
				V-U

2nd	08:59	GAC - Gabriel Boyce 36 yd pass from Mitch Hendricks (Thomas Schleusener kick), 4-60 0:43	7 - 6
	07:59	GAC - Hunter Johnson 11 yd pass from Mitch Hendricks (Thomas Schleusener kick), 3-45 0:44	14 - 6
	00:06	LFC - Jon Gurchak 42 yd field goal, 13-44 4:32	14 - 9
3rd	12:14	GAC - Matt Boyce 25 yd pass from Mitch Hendricks (Thomas Schleusener kick), 9-78 2:38	21 - 9
	06:26	GAC - Gabriel Boyce 11 yd pass from Mitch Hendricks (Thomas Schleusener kick), 11-88 3:30	28 - 9
4th	12:47	GAC - Luke Martinez 3 yd run (Thomas Schleusener kick), 12-98 4:44	35 - 9
	09:23	GAC - Michael Hintze 0 yd fumble recovery (Thomas Schleusener kick)	42 - 9