

# TUS ADOLPHIUS COLLEGE

2013-14 MEN'S HOCKEY GAME NOTIES

# **2013-14 GUSTAVUS SCHEDULE**

DATE	OPPONENT	TIME/RESULT
11/1	Bethel University#	W 2-1
11/3	University of St. Thomas#	L3-5
11/8	UW-Stevens Point	L 4-8
11/9	UW-Stout	W 3-1
11/15	CONCORDIA COLLEGE*	L1-3
11/16	CONCORDIA COLLEGE*	W 3-1
11/22	HAMLINE UNIVERSITY*	7:05 p.m.
11/23	Hamline University*	7:05 p.m.
11/29	Lawrence University%	7:30 p.m.
11/30	Marian University%	4:00 p.m.
12/6	St. Olaf College*	7:30 p.m.
12/7	ST. OLAF COLLEGE*	7:05 p.m.
1/10	LAKE FOREST COLLEGE	7:05 p.m.
1/11	ADRIAN COLLEGE	7:05 p.m.
1/17	AUGSBURG COLLEGE*	7:05 p.m.
	Augsburg College*	7:05 p.m.
1/24	SAINT MARY'S UNIVERSITY*	7:05 p.m.
1/25	Saint Mary's University*	7:00 p.m.
1/31	SAINT JOHN'S UNIVERSITY*	8:05 p.m.
2/1	Saint John's University*	7:00 p.m.
2/7	UW-River Falls	7:05 p.m.
2/14	University of St. Thomas*	7:30 p.m.
2/15	UNIVERSITY OF ST. THOMAS*	7:05 p.m.
2/21	BETHEL UNIVERSITY*	7:05 p.m.
2/22	Bethel University*	7:00 p.m.

#### HOME GAMES in BOLD FACE CAPS; all times Central

\* MIAC game

**Athletic Trainer:** 

**Equipment Manager:** 

Sports Information Director:

**Sports Information Graduate Assistant:** 

# MIAC Showcase (Blaine, Minn.)

% MIAC/MCHA Showcase (Appleton, Wis.)

# **GUSTAVUS QUICK FACTS**

Location: St. Peter. Minnesota Address: 800 West College Ave. St. Peter. MN 56082 Founded: 1862 **Enrollment**: 2.500 Nickname: **Golden Gusties School Colors:** Black and Gold Home Arena: Don Roberts Ice Rink Conference: Minnesota Intercollegiate Athletic **NCAA Affiliation:** NCAA Division III Jack R. Ohle President: Athletic Director: Tom Brown **Assistant Athletic Director:** Jared Phillips

### **GUSTAVUS ADOLPHUS** COLLEGE

"Golden Gusties" 3-3-0 Overall, 1-1-0 MIAC

## HAMLINE UNIVERSITY

"Pipers" 0-5-1 Overall

### **GAME SEVEN**

### **GAME INFORMATION**

DATE: Friday, Nov. 22

TIME: 7:05 p.m.

SITE: St. Peter. Minnesota ARENA: Don Roberts Ice Rink

WEB VIDEO: http://client.stretchinternet.com/client/gacadmin.portal LIVE STATS: https://gustavus.edu/athletics/hky/LIVE/xlive.htm

### Game Eight

## **GAME INFORMATION**

DATE: Saturday, Nov. 23

**TIME:** 7:05 p.m.

SITE: St. Paul, Minnesota **ARENA:** Oscar Johnson Arena

WEB VIDEO: None

LIVE STATS: <a href="http://www.sidearmstats.com/hamline/mhockey/">http://www.sidearmstats.com/hamline/mhockey/</a>

### **SETTING THE SCENE**

The Gustavus Adolphus men's hockey team will take on the Pipers of Hamline University in a home/home series this weekend.

The Gusties and Pipers will first square off at 7:05 p.m. on Friday, Nov. 22 at Don Roberts Ice Rink. The two squads will then cap the weekend with a 7:05 p.m. game at Oscar Johnson Arena on Saturday, Nov. 23.

Gustavus enters weekend with an overall record of 3-3-0 and an MIAC mark of 1-1-0. The Gusties kicked off their MIAC schedule last weekend with a split at home against Concordia. Gustavus fell 3-1 on Friday night, yet rebounded with a 3-1 win on Saturday afternoon.

Hamline will attempt to get its season on track this weekend after going 0-5-1 over its first six games. The Pipers head into MIAC play coming off back-toback losses to WIAC opponents UW-Eau Claire (6-1) and UW-Superior (4-0) last weekend at Oscar Johnson Arena.









Troy Banse Wayne Norman

Tyler Grey

Ethan Armstrong

YOUTUBE voutube.com/gustavusathletics





### **MEN'S HOCKEY MEDIA CONTACT** Sports Information Director: Ethan Armstrong

Email: earmstr2@gac.edu • Cell: 320-815-2351 • Office: 507-933-7647



# STATISTICAL COMPARISON

Gustavus		Hamline
2.67 (3rd)	Goals For	1.50 (9th)
3.17 (6th)	Goals Against	5.33 (9th)
10.7%-3/28 (8th)	Power Play	13.2%-5/38 (6th)
79.2%-19/24 (7th)	Penalty Kill	64.3%-18/28 (9th)
42.3%-22/52 (7th)	Combined Special Teams	34.8%-23/66 (9th)
15.5 (	Penalty Minutes	12.7 (6th)

- Overall per game averages with MIAC rank

# THE SERIES

VS.	Ш	П	м	П	Т	П
V	н	Л	W	ш	M	13

All-Time	95-19-1
Last Meeting	W 4-2 (2/2/2013)
Current Streak	W - 4

#### **Head Coach Brett Petersen**

Record at Gustavus	185-144-28
vs. Hamline	20-9-0
Head Coach Chris Howe	
Record at Hamline	11-38-8
vs. Gustavus	1-4-0

Last Ten		6-4-0
<u>Date</u>	<u>Location</u>	Result
2/2/13	Don Roberts Ice Rink	W 4-2
2/1/13	Rosemount Community Center	W 7-4
10/26/12	Fogerty Ice Arena	W 2-0
2/3/12	Don Roberts Ice Rink	W 4-3
2/2/12	Drake Ice Arena	L 0-4
2/26/11	Warner Coliseum (MIAC Semifinals)	L 0-3
2/12/11	Don Roberts Ice Rink	L 2-3
2/11/11	Warner Coliseum	W 3-1
2/13/10	Drake Ice Arena	W 5-4
2/12/10	Don Roberts Ice Rink	L 1-3

# **CAREER SCORING VS. HAMLINE**

Player	Games	Goals	Assists	Points
Adam Smyth	8	3	6	9
Andy Pearson	5	1	3	4
Tyler Lapic	4	1	3	4
Gustav Bengtson	7	1	2	3
Jack Walsh	5	1	2	3
Corey Leivermann	2	0	3	3
Nate Paulsen	4	0	2	2
Zach May	7	1	0	1
Joey Olson	3	0	1	1
Alex Gallen	3	0	0	0
Sam Smith	3	0	0	0
Blake Schammel	3	0	0	0
Schyler Adams	3	0	0	0
Darren Lapic	2	0	0	0
Goaltending	Record	Min.	GA	Saves
John McLean	2-0-0	120:00	3	45

### **GAME NOTES**

#### **TICKET INFORMATION**

Tickets for Gustavus athletic events are available for purchase prior to each home event one hour prior to the scheduled game time. Men's hockey general admission tickets are \$5 for adults, 4\$ for visiting college students with ID, \$2 for ages 12-18, and free for ages 12 and under 62 and over.

Tickets prices for Saturday night's game at Oscar Johnson Arena will be \$7 for adults and \$4 for students.

#### LIVE COVERAGE

Live video and live stats for Friday night's game against will be provided via the links below.

#### Live Video

http://client.stretchinternet.com/client/gacadmin.portal

#### **Live Stats**

https://gustavus.edu/athletics/hky/LIVE/xlive.htm

Live stats for Saturday night's game against will be provided via the link below.

#### Live Stats

http://www.sidearmstats.com/hamline/mhockey/

#### **GUSTAVUS EMBARKS ON 72ND SEASON OF MEN'S HOCKEY**

The Gustavus men's hockey team is currently in its 72nd season of existence. One of the storied programs in collegiate hockey, Gustavus has compiled an all-time record of 836-614-64 overall and 552-422-41 in the MIAC. Gustavus first recognized a men's hockey team in 1937 when then Director of Physical Education George Myrum became interested in the sport and raised the funds to sponsor a team. The Gusties fell to Carleton in their first ever intercollegiate game in 1936. It would take until 1939, the first year Gustavus played on natural ice in the on-campus fieldhouse, for Gustavus to record the first victory in the program's history.

### GUSTAVUS COACHING STAFF

Head Coach Brett Petersen is in his 14th season at the helm of the Gustavus men's hockey program. Petersen has compiled a 185-144-28 overall record in his 13-plus seasons at Gustavus. His 185 wins at Gustavus ranks second behind legendary coach Don Roberts. He has been named MIAC Coach of the Year twice in his tenure, once in 2001-02 and again in 2009-10. Petersen, a Roseville, Minn. native, received his Bachelor of Science degree in business administration from the University of Denver in 1992 and his Master of Science degree in athletic administration in 2000 from St. Cloud State.

Former men's hockey standout David Martinson is in his second season as the assistant men's hockey coach at Gustavus. A 2010 graduate and one of the most decorated hockey players to don a three crowned sweater, Martinson is a native of St. Louis Park, Minn. After being named the MIAC Player of the Year and earning All-America honors twice during his playing career, Martinson continued his education at the Bowling Green State University where he served as a graduate assistant for the men's hockey team. In the fall of 2012, David received his masters of education in sport administration.

#### **HOCKEY ALUM ENTERS THE HALL IN 2013**

Former Gustavus men's hockey player Dave Newcomer was inducted into the Gustavus Athletics Hall of Fame on Nov. 2. A keen leader and lanky center, Newcomer brought finesse and style to one of the most prolific scoring lines in Gustavus men's hockey history from 1987 to 1991. Newcomer carved up defenses and gave opposing goaltenders nightmares with his quick hands, stick handling, and pin-point accuracy. Paired with Scott Reddy '91 and Mike Gempeler '91, the "Newcomer-Gempeler-Reddy line" skated together for four seasons, scoring a combined 500 points (212 goals, 288 assists). Newcomer ranks sixth in program history in points with 177, ninth in goals with 74 and third in assists with 103. He garnered all-conference accolades three times (1989, 1990, 1991) including being named the MIAC Player-of-the-Year in 1991. He was also selected to the American Hockey Coaches Association All-America Second Team in 1991. Newcomer's durability allowed him to play in all 118 games of his career, which ranks second in Golden Gustie history.

#### HAMLINE HEAD COACH DOC DELCASTILLO

Doc DelCastillo is in this third season as the Head Coach of the Hamline men's hockey program. DelCastillo played four seasons at St. Cloud State, where he received his bachelors' degree. Later, he earned his master's in sports management at SCSU. Prior to taking the job at Hamline, DelCastillo coached the Blizzard where he posted a 103-56-17 regular season record, including the franchise's first-ever Central Division title in 2010-11. He is



# **GUSTAVUS HOCKEY FACTS**

2012-13 Record: 2012-13 MIAC Record/Finish: AII-Time Record: AII-Time MIAC Record: MIAC Championships: Lettermen Returning/Lost: AII-MIAC Honorees Returning/Lost: GUSTAVUS' RECORD WHEN_	17-8-3 9-5-2/Fourth 836-614-64 552-422-41 14 15/13 1/0
At home	1-1-0
On the road	1-1-0
Neutral Site	1-1-0
GAC scores 4 or more goals	0-1-0
GAC scores 3 goals	2-1-0
GAC scores 2 or fewer goals	1-1-0
GAC scores first Opponent scores first	3-0-0 0-3-0
GAC leads after 1st period Opponent leads after 1st period Tied after 1st period GAC leads after 2nd period Opponent leads after 2nd period Tied after 2nd period	1-0-0 0-2-0 2-1-0 3-0-0 0-3-0 0-0-0
Games decided by one goal	1-0
Games decided by two goals	2-2
Games decided by three goals	0-0
Games decided by four or more	0-2
GAC scores on the power play	2-1-0
GAC scoreless on the power play	1-2-0
GAC scores two or more PP goals	0-0-0
GAC outshoots opponent	3-2-0
GAC outshot by opponent	0-1-0
Shots equal	0-0-0
Friday	1-2-0
Saturday	2-0-0
Sunday	0-1-0
In November In December In January In February In March	3-3-0 0-0-0 0-0-0 0-0-0 0-0-0
Following a win	0-2-0
Following a loss	2-1-0
Following a tie	0-0-0

### **GAME NOTES**

currently 11-38-8 in his career at Hamline.

DelCastillo is assisted by Dan Dochniak, Dave Tanabe, and Sam Eccles.

#### APOUND THE GLORE

Gustavus's 2013-14 roster features 28 players from seven different states and two different countries other than the United States of America. Within the United States, Minnesota (19), California (1), Florida (1), Massachusetts (1), North Dakota (1), Oklahoma (1), and Vermont (1) are represented by 25 players. Outside the U.S., the Canadian province of British Columbia is home to both Sam Smith (Jr., Vancouver, B.C.) and Patrick Sullivan (Sr., Kelowna, B.C.), while Sweden is home to Gustavu Bengtson (Sr., Sollentuna, Sweden).

#### PRIOR EXPERIENCE

Brett Petersen's 2013-14 Gustie squad consists of 26 players with prior junior hockey experience. Those 26 players come from 23 different junior hockey teams that hail from nine different leagues. Nine of Gustavus's players are alums of the North American Hockey League, four played in the Eastern Junior Hockey League, and three played in the Superior International Junior Hockey League. The United State Hockey League (2), Western States Hockey League (2), North American Tier III Hockey League (1), British Columbia Hockey League (1), Central Canada Hockey League (1), and the Minnesota Junior Hockey League (1) make up the rest of the leagues represented on Gustavus's roster. Gustavus seniors Joey Olson (Warroad, Minn.) and Adam Smyth (Burnsville, Minn.) are the only two players on this year's team to make the jump straight from high school to the collegiate ranks.

#### CAPTAIN'S LOG: 2013-14

In the 71 year history of Gustavus men's hockey, 85 players have earned the right to wear a "C" on their chest for the Black and Gold. Senior Corey Leivermann (North Mankato, Minn.) and junior Jack Walsh (Mahtomedi, Minn.) serve as captains of this year's team, becoming the 86th and 87th in the history of the program.

#### **LETTERWINNERS AND FRESH FACES**

Brett Petersen returned 15 letterwinners from last year's team that went 17-8-3 overall (9-5-2 MIAC) and advanced to the MIAC Playoff Championship. To go along with his 15 returning letterwinners, coach Petersen also welcomes 11 new players to the program. Nine of the fresh faces are freshman while the other two are transfers from schools in the WIAC. This year's freshman class includes Jared Docken (Northfield, Minn.), Drew Apsinwall (Maple Grove, Minn.), Tony Paulson (Maple Grove, Minn.), Sam Akins (Stowe, Vt.), Sam Majka (Wayzata, Minn.), Blake Barnes (Broken Arrow, Okla.), Ross Kovacs (Dickinson, N.D.), Joncarlo Westerlund (Baudette, Minn.), and Erik Johnson (Rice, Minn.). Gavin Tufte is a transfer from UW-Stout, and Alec Austin is a transfer from UW-Superior.

#### ABOUT LAST WEEKEND

The Gustavus men's hockey was able to salvage a split at home in its opening series of MIAC play last weekend against Concordia. After suffering a 3-1 loss on Friday night, the Gusties bounced back with a 3-1 win on Saturday afternoon to help them get back to a .500 record overall.

In Friday night's game, Concordia used goals in the first and second periods to go up 2-0 heading into the third. Corey Leivermann was able to cut the lead to 2-1 at the 5:04 of the third, but Concordia closed the door on any comeback hopes with a power play goal at 12:33 to go up 3-1.

Cobber goaltender Chris Neamonitis was just too good on Friday night, stopping 40-of-41 shots on the way to the two-goal victory. Gustie netminder John McLean made 20 saves in the loss, 14 of which came in the second period alone.

The Gusties turned things around on Saturday and were able to put the puck past Neamonitis early. Jared Docken scored to put Gustavus on top 1-0 at the 13:17 mark of the opening frame, and Jack Walsh scored on the power play to extend the lead to 2-0 later at the 18:47 mark. The Cobbers cut the lead to one (2-1) with a goal early in the third at 1:16, but Gustavus answered five minutes later with a goal by Cory Ellis at 6:30 to take back a two-goal advantage (3-1). McLean picked up the win in net after turning away 29 shots.

Gustavus outshot Concordia 41-23 on Friday night and 33-30 on Saturday. The Gusties went 1-for-7 on the power play and killed 3-of-4 penalties over the weekend.



# **2013-14 MIAC STANDINGS**

SCH00L	POINTS	MIAC	OVERALL
St. Thomas	6	2-0-0	5-1-0
Augsburg	4	1-0-1	5-0-1
Concordia	3	1-1-0	4-2-0
Gustavus	3	1-1-0	3-3-0
Saint John's	3	1-1-0	3-3-0
St. Olaf	3	1-1-0	1-5-0
Bethel	2	0-1-1	0-5-1
Hamline	0	0-0-0	0-5-1
Saint Mary's	0	0-2-0	2-4-0

# AROUND THE MIAC

### Friday, Nov.22

Bethel at Concordia | 7:00 p.m.

Northland at Augsburg | 7:05 p.m.

Hamline at Gustavus | 7:05 p.m.

Saint John's at Saint Mary's | 7:30 p.m.

St. Thomas at St. Olaf | 7:30 p.m.

### Saturday, Nov. 23

Saint John's at Saint Mary's | 2:00 p.m. Bethel at Concordia | 2:00 p.m. Northland at Augsburg | 3:00 p.m. St. Olaf at St. Thomas | 7:00 p.m. Gustavus at Hamline | 7:05 p.m.

# **USCHO.COM DIII MEN'S POLL**

No.	Team	Record	Points	Last Poll
1	Wisconsin-Eau Claire (15)	4-0-0	295	1
2	St. Norbert (5)	6-0-0	285	2
3	Norwich	4-0-0	244	4
4 5	Plattsburgh	4-0-1	218	3
5	Adrian	6-0-0	216	5
5	Wisconsin-Stevens Point	6-0-0	216	6
7	Utica	5-1-0	165	9
8	Oswego	3-1-0	144	10
9	Babson	4-0-0	136	11
10	St. Scholastica	4-0-2	86	13
11	St. Thomas	5-1-0	76	12
12	Williams	1-0-1	66	14
13	Amherst	2-0-0	63	15
14	Hobart	2-1-3	57	8
15	Geneseo	4-1-0	38	NR

# D3HOCKEY.COM DIII MEN'S POLL

No.	Team	Record	Points	Last Poll
1	St. Norbert (12)	6-0-0	285	2
2	UW-Eau Claire (7)	4-0-0	268	3
3	Plattsburgh State	4-0-1	251	1
4	Norwich (1)	4-0-0	236	4
4 5	UW-Stevens Point	6-0-0	223	4 5
6	Adrian	6-0-0	214	6
7	Utica	5-1-0	185	6 7
8	Babson	4-0-0	151	10
9	Oswego State	3-1-0	128	11
10	Williams	1-0-1	79	14
11	Middlebury	1-0-1	67	13
12	St. Thomas	5-1-0	55	15
13	Hobart	2-1-3	49	8
14	Mass-Boston	2-1-0	42	12
15	Bowdoin	0-1-1	39	9

### **GAME NOTES**

#### THE SERIES

This weekend's games will be the 116th and 117th meetings between Gustavus and Hamlline in men's hockey. Gustavus holds the advantage in the all-time series with a record of 80-25-5.

The Gusties and Pipers met three times over the course of the 2012-13 season. Gustavus defeated Hamline 2-0 in the season-opener at the MIAC Showcase in Blaine, then earned a sweep over the Pipers in their regular season series on Feb. 1-2. Gustavus took game one 7-4 on Friday in St. Paul before completing the four point weekend with a 4-2 win on Saturday in St. Peter.

#### **SCOUTING THE PIPERS**

The Hamline men's hockey team enters the opening weekend of its conference schedule seeking a win after starting off the 2013-14 with an 0-5-1 record. The Pipers were most recently in action last weekend with a pair of home games against WIAC opponents UW-Eau Claire and UW-Superior. The Pipers fell to No. 2 Eau Claire 6-1 on Friday, then were blanked 4-0 by UW-Superior on Saturday.

Hamline has struggled on both the offensive and defensive ends early on this season. The Pipers are scoring a league-low 1.5 goals per game, while allowing a league-high 5.33 goals per game.

Leading the team in scoring through six games is sophomore forward Kevin Novakovich who has three goals and three assists for six points. Sophomore forward Brandon Zurn and freshman forward Tyler Gonzales each have two goals, while junior defenseman Joe Rubbelke leads the squad in assists with five.

Sophomore Nick Heimer has done the majority of the goaltending thus far with 252:42 minutes under his belt. He enters the weekend with a goals against average of 4.51 and a save percentage of .840. Freshman John Sellie-Hanson was in net against UW-Superior on Saturday, suffering the loss after allowing four goals and making 25 saves. Sellie-Hanson comes in with a 5.88 goals against average and a .788 save percentage.

#### FIRST GOALS

A pair of Gusties recorded the first goals of their collegiate careers in Saturday afternoon's victory over Concordia last weekend. Rookie defenseman Jared Docken scored on a shot from the left point to give Gustavus a 1-0 lead in the first period, and junior forward Cory Ellis put away a rebound in front of the net in the third period to bring the score to a final at 3-1. Docken was the first Gustavus freshman to score a goal this season.

#### LEIVERMANN OFF TO A FAST START

Gustavus senior captain Corey Leivermann is off to a fast start with a league-best eight points off four goals and four assists. Leivermann has scored in all but one game this season and posted a career-high four points (2G, 2A) in the Nov. 8 loss to UW-Stevens Point. The local North Mankato product joined Gustavus halfway through last season and scored 10 point (2G, 8A) in 13 games. In 19 games in a Gustavus sweater, Leivermann has not recorded a point on the scoresheet just six times.

#### MOVEMBER OFF AND RUNNING

The Gustavus hockey team is currently in the midst of Movember, a global event that helps raise vital awareness and funds for men's health issues, specifically prostate and testicular cancer initiatives. Movember is the global men's health charity encouraging men to grow and women to support the Mo (moustache) for the 30 days of November. Through the power of the moustache, awareness and funds are raised for men's health to combat prostate and testicular cancer.

#### BY THE NUMBERS

**8** - The league-high number of goals Gustavus has allowed in the third period this season. Defensively, Gustavus has allowed five goals in the first period, six in the second, and eight in the third.

- **9 -** The amount of points senior Adam Smyth has scored against Hamline over his career at Gustavus. Smyth has played in eight games against he Pipers and has recorded three goals and six assists. The Burnsville product scored six points (2G, 4A) in the regular season series between the two teams last year.
- **2.33 -** The scoring average of the Gusties in their three wins this season. In their three losses, Gustavus actually has a higher scoring average at 2.67 goals per game.



### **HEAD COACH BRETT PETERSEN**

14th Season 185-144-28 at Gustavus Office: 507-933-7615

Email: bpeters4@gustavus.edu

Brett Petersen is currently in his 14th season as the head coach of the Gustavus Adolphus men's hockey team.

Despite another late-season surge that saw the Gustavus men's hockey team go 10-2-2 after the holiday break, the Gusties missed out on a trip to the NCAA Tournament after falling to Saint John's 3-2 in the MIAC Playoff Championship. Gustavus, who began the year 0-4-0 in the MIAC, earned the fourth seed in the MIAC Playoffs after a late push in conference play over January and February. In the conference tournament, the Gusties defeated St. Olaf (3-2) in the first round and St. Thomas (1-0) in the semifinals to earn a trip to the championship game for the fourth time in the last five seasons. Petersen's club finished 17-8-3 overall and 9-5-2 in the MIAC.



In his 13-plus year tenure behind the Gustavus bench, Petersen has compiled a 185-144-28 overall record. His 183 wins at Gustavus ranks second behind legendary coach Don Roberts. He has been named MIAC Coach of the Year twice, once in 2001-02 after helping the Gusties make the jump from ninth place the year before to a second place finish in the conference, and again in 2009-10 after leading the Gusties to their first MIAC Title since 1993. While at Gustavus, Petersen has worked with 16 All-Conference players, three MIAC Player of the Year recipients, seven All-Americans and one National Player of the Year (David Martinson, 2010).

Within MIAC play, Gustavus holds a record 113-77-20 during the Petersen era. The Gusties have earned a trip to the MIAC Playoffs 12 straight seasons and have advanced to the MIAC Playoff Championship a total of five times under Petersen. Since the turn of the century, Gustavus has qualified for the NCAA Division III Tournament three times in 2009, 2010, and 2012. The Gusties advanced all the way to the NCAA Championship in 2009 where they fell to Neumann 4-1 at Herb Brooks Arena in Lake Placid, N.Y.

Petersen, a Roseville, Minnesota native, started his coaching career with the St. Paul Vulcans of the United States Hockey League (USHL) from 1992-1994. He was named assistant coach at St. Cloud State University of the Western Collegiate Hockey Association (WCHA) in the spring of 1994. During his six years at St. Cloud State, he coordinated the recruiting process for head coach Craig Dahl, while also being closely involved with practice planning, player development and bench coaching.

In the classroom, Petersen received his Bachelor of Science degree in business administration from the University of Denver in 1992 and his Master of Science degree in athletic administration in 2000 from St. Cloud State. He was a four-year letter winner in hockey while at Denver and was named to the WCHA All-Academic team for three years. Petersen served as the team's assistant captain during his junior and senior seasons.

Petersen had the opportunity to represent USA Hockey on several difference occasions during his playing career including the U.S. Olympic Festival in Oklahoma City in 1990 and the World University Games in Sapporo, Japan in 1991. He was drafted by the Calgary Flames of the National Hockey League (NHL), but did not play professional hockey.

Along with this coaching duties at Gustavus, Petersen's responsibilities include managing Lund Arena, the College's multi-purpose facility that houses the ice sheet from October through March for team practices and games. The facility is then used for physical education classes, concerts and conventions the rest of the year.

Brett lives in St. Peter with his wife, Linda, and their daughters, Katherine and Natalie.

Ht	Carabina	Veen	0	MIAC	Pinial.
Hometown	Coaching	<u>Year</u>	Overall	MIAC	<u>Finish</u>
Roseville, Minnesota	• 1992-94 - Assistant Coach, St. Paul Vulcans	2000-01	6-16-3	3-11-2	9th
	(USHL)	2001-02	14-9-4	9-4-4	2nd
Education	• 1994-00 - Assistant Coach, St. Cloud State	2002-03	14-12-1	8-7-1	4th
	(WCHA)	2003-04	12-11-3	9-5-2	3rd
Bachelor's Degree: Business	(WCIII)	2004-05	10-14-1	7-8-1	T-5th
Administration (Denver `92)		2005-06	14-11-1	9-7-0	5th
• Master's Degree: Sport Administration	Coaching Awards	2006-07	11-13-2	9-6-1	5th
(St. Cloud State `00)	• MIAC Coach of the Year - 2002, 2010	2007-08	13-12-1	10-6-0	4th
		2008-09	19-11-0	10-6-0	T-2nd
Family	NCAA Appearances	2009-10	20-7-2	12-2-2	1st
Wife, Linda; daughters Katherine and	• 2009, 2010, 2012	2010-11	15-10-2	8-6-2	T-4th
Natalie.	2003, 2010, 2012	2011-12	17-7-5	8-5-3	2nd
natalie.	AMAG TUI	2012-13	17-8-3	9-5-2	4th
	MIAC Titles	<u>2013-14</u>	3-3-0	1-1-0	
	• 2010	TOTALS	185-144-28	113-77-20	



### **GAME 2013-14 GUSTAVUS TEAM SUPERLATIVES**

**Largest Margin of Victory:** 2, (2x), most recent 3-1 vs. Concordia (Nov. 16)

**Largest Margin of Defeat:** 4, 8-4 vs. UW-Stevens Point (Nov. 8)

**Most Goals, Game:** 4, 8-4 loss vs. UW-Stevens Point (Nov. 8)

**Most Goals, 1st Period:** 2, 3-1 win vs. Concordia (Nov. 16)

**Most Goals, 2nd Period:** 2, 2-1 win vs. Bethel (Nov. 1)

**Most Goals, 3rd Period:** 2, (3x), most recent 3-1 win vs. UW-Stout (Nov. 9)

**Most Goals Allowed, 1st Period:** 3, 8-4 loss vs. UW-Stevens Point (Nov. 8)

**Most Goals Allowed, 2nd Period:** 3, 8-4 loss vs. UW-Stevens Point (Nov. 8)

**Most Goals Allowed, 3rd Period:** 2, (2x), most recent 8-4 loss vs. UW-Stevens Point (Nov. 8)

**Most Shots, Game:** 41, 3-1 loss vs. Concordia (Nov. 15)

Most Shots, 1st Period: 16, 3-1 win vs. Concordia (Nov. 16)

**Most Shots, 2nd Period:** 16, 3-1 loss vs. Concordia (Nov. 15)

**Most Shots, 3rd Period:** 17, 3-1 win vs. UW-Stout (Nov. 9)

Most Shots, OT: N/A

**Most Shots Allowed, Game:** 33, 8-4 loss vs. UW-Stevens Point (Nov. 8)

**Most Shots Allowed, 1st Period:** 17, 8-4 loss vs. UW-Stevens Point (Nov. 8)

**Most Shots Allowed, 2nd Period:** 15, 3-1 loss vs. Concordia (Nov. 15)

Most Shots Allowed, 3rd Period: 13, 3-1 win vs. UW-Stout (Nov. 9)

Most Shots Allowed, OT: N/A

**Fewest Shots, Game:** 21, 2-1 win vs. Bethel (Nov. 1)

**Fewest Shots, Regulation Period:** 2, first period of 3-1 win vs. UW-Stout (Nov. 9)

Fewest Shots, 1st Period: 2, 3-1 win vs. UW-Stout (Nov. 9)

Fewest Shots, 2nd Period: 4, 5-3 loss vs. St. Thomas (Nov. 3)

Fewest Shots, 3rd Period: 7, 8-4 loss vs. UW-Stevens Point (Nov. 8)

Fewest Shots, OT: N/A

Fewest Shots Allowed, Game: 21, 2-1 win vs. Bethel (Nov. 1)

Fewest Shots Allowed, Regulation Period: 1, second period of 2-1 win vs. Bethel (Nov. 1)

**Fewest Shots Allowed, 1st Period:** 5, (2x), most recent 3-1 loss vs. Concordia (Nov. 15)

**Fewest Shots Allowed, 2nd Period:** 1, 2-1 win vs. Bethel (Nov. 1)

**Fewest Shots Allowed, 3rd Period:** 3, (2x), most recent 3-1 loss vs. Concordia (Nov. 15)

Fewest Shots Allowed, OT: N/A

**Most PIM, Game:** 21, 3-1 win vs. Concordia (Nov. 16)

**Most Opponent PIM, Game:** 24, (2x), most recent 3-1 loss vs. Concordia (Nov. 15)

**Most Combined PIM:** 42, (2x), most recent 3-1 loss vs. Concordia (Nov. 15)

**Fewest PIM, Game**: 8, 3-1 win vs. UW-Stout (Nov. 9)

**Fewest Opponent PIM, Game:** 8, (2x), most recent 3-1 win vs. Concordia (Nov. 16)

**Fewest Combined PIM, Game:** 16, 3-1 win vs. UW-Stout (Nov. 9)

**Most PPG, Game:** 1, (3x), most recent 3-1 win vs. Concordia (Nov. 16)

**Best PP, Game:** 1-3, 3-1 win vs. Concordia (Nov. 15)

**Most PP Opportunities, Game:** 7, (0-7), 8-4 loss vs. UW-Stevens Point (Nov. 8)

**Best PK:** 6-7, 2-1 win vs. Bethel (Nov. 1)

**Most Opponent PPG, Game:** 2, (2-5), 5-3 loss vs. St. Thomas (Nov. 3)

Most Opponent PP Opportunities, Game: 7, 2-1 win vs. Bethel (Nov. 1)

**Best Opponent PK:** 7-7, 8-4 loss vs. UW-Stevens Point (Nov. 8)



### 2013-14 GUSTAVUS MEN'S HOCKEY ROSTER


<u>NO.</u>	<u>NAME</u>	<u>YR</u>	<u>POS</u>	<u>HGT</u>	<u>WGT</u>	<b>HOMETOWN</b>	HIGH SCHOOL	LAST TEAM
1	John McLean	So.	G	6-8	220	Eagan, Minn.	Minnehaha Academy	Wisconsin Wilderness (SIJHL)
2	Sam Smith	Jr.	D	5-11	205	Vancouver, B.C.	Flower Mound	Texas Valley Sr. Warriors (EJHL)
3	Jared Docken	Fr.	D	5-10	175	Northfield, Minn.	Northfield	Brookings Blizzard (NAHL)
4	Jack Walsh <sup>C</sup>	Jr.	F	6-3	200	Mahtomedi, Minn.	Hill-Hurray	Austin Bruins (NAHL)
5	Drew Aspinwall	Fr.	D	6-1	195	Maple Grove, Minn.	Maple Grove	Fresno Monsters (NAHL)
6	Tyler Lapic	Jr.	F	6-2	200	New Prague, Minn.	New Prague	Wisconsin (WCHA)
7	Schyler Adams	Jr.	F	5-9	185	New Prague, Minn.	New Prague	Owatonna Express (NAHL)
8	Tony Paulson	Fr.	F	5-10	165	Maple Grove, Minn.	Maple Grove	North Iowa Bulls (NA3HL)
9	Corey Leivermann <sup>C</sup>	Sr.	F	5-11	180	North Mankato, Minn.	Mankato West	Fargo Force (USHL)
10	Gavin Tufte	So.	F	6-0	220	Blaine, Minn.	Blaine	UW-Stout (WIAC)
11	Joey Olson	Sr.	D	6-3	210	Warroad, Minn.	Warroad	Warroad High School
14	Zach May	Sr.	F	5-10	170	Prior Lake, Minn.	Burnsville	Albert Lea Thunder (NAHL)
15	Adam Smyth	Sr.	F	6-2	200	Burnsville, Minn.	Burnsville	Burnsville High School
16	Darren Lapic	So.	F	6-2	210	New Prague, Minn.	New Prague	Odessa Jackalopes (NAHL)
17	Sam Akins	Fr.	F	6-2	205	Stowe, Vt.	Northwood	Dallas Ice Jets (WSHL)
18	Gustav Bengtson	Sr.	F	5-10	185	S <mark>ollentuna, S</mark> weden	Spring Creek Academy	Texas Tornado (NAHL)
19	Sam Majka	Fr.	F	6-0	190	W <mark>ayzata, Minn.</mark>	Wayzata	Coquitlam Express (BCHL)
20	Nate Paulsen	Jr.	D	6-2	<mark>19</mark> 5	La H <mark>abra, Calif.</mark>	La Habra	Wisconsin Wilderness (SIJHL)
21	Alex Gallen	Sr.	D	5-10	190	Hingh <mark>am, Mass.</mark>	<b>Cushing Academy</b>	Mercyhurst (Atlantic)
22	Andy Pearson	Jr.	F	5-10	180	Burnsville, Minn.	Burnsville	Alaska Avalanche (NAHL)
23	Blake Barnes	Fr.	D	5-11	175	Broken Arrow, Okla.	Shattuck-St. Mary's	Texas Valley Jr. Warriors (EJHL)
24	Cory Ellis	Jr.	F	6-2	215	St. Paul, Minn.	St. Paul Johnson	Austin Bruins (NAHL)
25	Ross Kovacs	Fr.	D	6-3	215	Dickinson, N.D.	Dickinson	Hawkesbury Hawks (CCHL)
26	Blake Schammel	Jr.	F	<b>5-1</b> 0	190	Red Wing, Minn.	Red Wing	Bismarck Bobcats (NAHL)
27	Joncarlo Westerlund	Fr.	F	<mark>5</mark> -11	185	Baudette, Minn.	Lake of the Woods	Dallas Ice Jets (WSHL)
28	Alec Austin	So.	D	6-3	205	Fort Lauderdale, Fl <mark>a.</mark>	Keystone	UW-Superior (WIAC)
30	Patrick Sullivan	Sr.	G	6-0	195	Kelowna, B.C.	CSS	St. Scholastica (NCHA)
35	Erik Johnson	Fr.	G	6-1	180	Rice, Minn.	Suak Rapids-Rice	Rochester Ice Hawks (MNJHL)

**HEAD COACH:** Brett Petersen (14th Season) **ASSISTANT COACH:** David Martinson

C: Denotes Captain



### 2013-14 GUSTAVUS MEN'S HOCKEY PRONUNCIATION GUIDE



**FRONT ROW (L TO R)** | Patrick Sullivan, Andy Pearson, Gustav Bengtson, Alex Gallen, Cory Leivermann, Jack Walsh, Joey Olson, Adam Smyth, Zach May, John McLean

**SECOND ROW (L TO R)** | Head Coach Brett Petersen, Drew Aspinwall, Tyler Lapic, Gavin Tufte, Alec Austin, Cory Ellis, Ross Kovacs, Sam Akins, Nate Paulsen, Darren Lapic, Assistant Coach David Martinson

**TOP ROW (L TO R)** | Schyler Adams, Blake Schammel, Joncarlo Westerlund, Jared Docken, Erik Johnson, Sam Majka, Blake Barnes, Tony Paulson, Sam Smith, Student Assistant Juan Luis Chu

## **PRONUNCIATION GUIDE**

- 7 Schyler Adams (SKY-ler)
- 10 Gavin Tufter (TUFF-tee)
- 17 Sam Akins (A (as in acorn)-kins)
- 18 Gustav Bengtson (GOOSE-tahv) (BENGS-ton)
- 19 Sam Majka (MAY-kuh)
- 26 Blake Schammel (SHAM-el)



### 2013-14 INDIVIDUAL GAME HIGHS



No. 1 John McLean

**Fewest Goals:** 1 (3x), last Nov. 16 vs.

Concordia

Most Saves: 29. Nov. 16 vs. Concordia **Most Minutes:** 60, (4x), last Nov. 16 vs.

Concordia

Winning-Streak: 1



No. 5 Drew Aspinwall Goals: N/A

Assists: 1 (2x), last Nov. 9 vs. UW-Stout **Points:** 1 (2x), last Nov. 9 vs. UW-Stout Plus/Minus: +3, Nov. 9 vs. UW-Stout PIM: 2 (2x), last Nov. 9 vs. UW-Stout **Shots On Goal:** 3, Nov. 16 vs. Concordia



No. 2 Sam Smith Goals: N/A

Assists: 1, Nov. 15 vs. Concordia **Points:** 1. Nov. 15 vs. Concordia Plus/Minus: 0. Nov. 15 vs. Concordia

Shots On Goal: N/A


PIM: 2, Nov. 15 vs. Concordia



No. 6

Tyler Lapic

Goals: 1 (2x), last Nov. 8 vs. UW-Stevens Pt. Assists: 2, Nov. 8 vs. UW-Stevens Pt. **Points:** 3, Nov. 8 vs. UW-Stevens Pt. **Plus/Minus:** +2, Nov. 8 vs. UW-Stevens Pt. PIM: 4 (2x), Nov. 16 vs. Concordia Shots On Goal: 4, Nov. 9 vs. UW-Stout

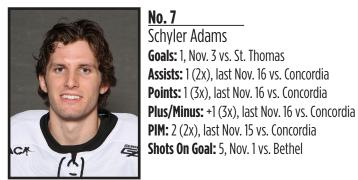


No. 3 Jared Docken

Goals: 1. Nov. 16 vs. Concordia **Assists:** 1, Nov. 3 vs. St. Thomas

Points: 1 (2x), last Nov. 16 vs. Concordia Plus/Minus: +1 (2x), last Nov. 16 vs. Concordia

**Shots On Goal:** 3, Nov. 16 vs. Concordia



No. 7

Schyler Adams **Goals:** 1, Nov. 3 vs. St. Thomas

Assists: 1 (2x), last Nov. 16 vs. Concordia **Points:** 1 (3x), last Nov. 16 vs. Concordia

PIM: 2 (2x), last Nov. 15 vs. Concordia **Shots On Goal:** 5, Nov. 1 vs. Bethel



No. 4

Jack Walsh

Goals: 1. Nov. 16 vs. Concordia Assists: 3, Nov. 8 vs. UW-Stevens Pt.

**Points:** 3, Nov. 8 vs. UW-Stevens Pt.

Plus/Minus: +4, Nov. 8 vs. UW-Stevens Pt.

PIM: 4, Nov. 1 vs. Bethel

**Shots On Goal:** 4, Nov. 8 vs. UW-Stevens Pt.



No. 8

Tony Paulson Goals: N/A Assists: N/A Points: N/A Plus/Minus: N/A

PIM: N/A

Shots On Goal: N/A



### 2013-14 INDIVIDUAL GAME HIGHS



No. 9 Corey Leivermann

Goals: 2, Nov. 8 vs. UW-Stevens Pt.
Assists: 2, Nov. 8 vs. UW-Stevens Pt.
Points: 4, Nov. 8 vs. UW-Stevens Pt.
Plus/Minus: +1 (2x), last Nov. 16 vs. Concordia

**PIM:** 4, Nov. 8 vs. UW-Stevens Pt. **Shots On Goal:** 9, Nov. 16 vs. Concordia



No. 15

Adam Smyth Goals: 2, Nov. 9 vs. UW-Stout

Assists: N/A

Points: 2, Nov. 9 vs. UW-Stout Plus/Minus: +1, Nov. 9 vs. UW-Stout PIM: 2 (3x), last Nov. 15 vs. Concordia Shots On Goal: 10, Nov. 16 vs. Concordia



**No. 10**Gavin Tufte

Goals: N/A

**Assists:** 2, Nov. 3 vs. St. Thomas **Points:** 2, Nov. 3 vs. St. Thomas **Plus/Minus:** +1, Nov. 1 vs. Bethel

PIM: N/A

**Shots On Goal:** 3, Nov. 3 vs. St. Thomas



No. 16

Darren Lapic

Goals: 1, Nov. 3 vs. St. Thomas

**Assists:** 1 (2x), last Nov. 16 vs. Concordia **Points:** 1 (3x), last Nov. 16 vs. Concordia **Plus/Minus:** +1 (2x), last Nov. 16 vs. Concordia

**PIM:** 4, Nov. 8 vs. UW-Stevens Pt. **Shots On Goal:** 3, Nov. 3 vs. St. Thomas



No. 11

Joey Olson Goals: N/A Assists: N/A Points: N/A

Plus/Minus: +1, Nov. 16 vs. Concordia

PIM: 2, Nov. 16 vs. Bethel


**Shots On Goal:** 1, Nov. 16 vs. Bethel



No. 17

Sam Akins Goals: N/A Assists: N/A Points: N/A Plus/Minus: N/A PIM: N/A

Shots On Goal: N/A



No. 14 Zach May

Goals: N/A

**Assists:** 1 (2x), last Nov. 9 vs. UW-Stout **Points:** 1 (2x), last Nov. 9 vs. UW-Stout **Plus/Minus:** +3, Nov. 9 vs. UW-Stout **PIM:** 15. Nov. 16 vs. Concordia

**Shots On Goal:** 4, Nov. 15 vs. Concordia



No. 18

Gustav Bengston
Goals: 1, Nov. 1 vs. Bethel


Assists: N/A

Points: 1, Nov. 1 vs. Bethel

**Plus/Minus:** 0 (3x), last Nov. 15 vs. Concordia **PIM:** 2 (2x), last Nov. 3 vs. St. Thomas **Shots On Goal:** 3, Nov. 1 vs. Bethel



### 2013-14 INDIVIDUAL GAME HIGHS



No. 19 Sam Maika Goals: N/A Assists: N/A **Points:** N/A

Plus/Minus: +1. Nov. 3 vs. St. Thomas

PIM: N/A

**Shots On Goal:** 3 (3x), last Nov. 9 vs. UW-

Stout



No. 23 Blake Barnes Goals: N/A Assists: N/A **Points:** N/A

Plus/Minus: +1, Nov. 16 vs. Concordia

PIM: N/A

**Shots On Goal:** 2, Nov. 3 vs. St. Thomas




No. 20 Nate Paulsen

Goals: 1. Nov. 8 vs. UW-Stevens Pt. Assists: 1, Nov. 16 vs. Concordia **Points:** 1 (2x), last Nov. 16 vs. Concordia Plus/Minus: +1 (2x), last Nov. 16 vs. Concordia

PIM: 2, Nov. 9 vs. UW-Stout

**Shots On Goal:** 4, Nov. 8 vs. UW-Stevens Pt.



No. 24 Cory Ellis


**Goals:** 1. Nov. 16 vs. Concordia

Assists: 0

Points: 1, Nov. 16 vs. Concordia **Plus/Minus:** +1 (2x), last 1, Nov. 16 vs.

Concordia **PIM:** 0

Shots On Goal: 1, 1, Nov. 16 vs. Concordia



No. 21 Alex Gallen

Goals: 1, Nov. 9 vs. UW-Stout **Assists:** 1. Nov. 8 vs. UW-Stevens Pt. **Points:**1 (2x), last Nov. 9 vs. UW-Stout Plus/Minus: +3, Nov. 9 vs. UW-Stout

PIM: 4. Nov. 3 vs. St. Thomas

Shots On Goal: 3. Nov. 9 vs. UW-Stout



No. 25

Ross Kovacs Goals: N/A Assists: N/A **Points:** N/A

**Plus/Minus:** 0 (2x), last Nov. 8 vs. Stevens Pt.

PIM: N/A

Shots On Goal: N/A



No. 22

Andy Pearson Goals: N/A

**Assists:** 1, Nov. 9 vs. UW-Stout **Points:** 1, Nov. 9 vs. UW-Stout

**Plus/Minus:** 0 (2x), last Nov. 9 vs. UW-Stout

**PIM:** 0

**Shots On Goal:** 4, Nov. 15 vs. Concordia



No. 26

Blake Schammel Goals: N/A Assists: N/A **Points:** N/A


**Plus/Minus:** 0 (5x), last Nov. 16 vs. Concordia

PIM: N/A

Shots On Goal: 2, Nov. 1 vs. Bethel



### 2013-14 INDIVIDUAL GAME HIGHS



No. 27 Joncarlo Westerlund Goals: N/A Assists: N/A Points: N/A Plus/Minus: N/A PIM: N/A



No. 35 Erik Johnson Fewest Goals: N/A Most Saves: N/A **Most Minutes:** N/A Winning-Streak: N/A



No. 28 Alec Austin Goals: N/A Assists: N/A **Points:** N/A Plus/Minus: N/A PIM: N/A Shots On Goal: N/A



No. 30 Patrick Sullivan Fewest Goals: 5, Nov. 3 vs. St. Thomas **Most Saves:** 16, Nov. 3 vs. St. Thomas **Most Minutes:** 48:22, Nov. 3 vs. St. Thomas Winning-Streak: 0





### **2013-14 COMBINED STATISTICS**

# Gustavus Adolphus Hockey Gustavus Adolphus Combined Team Statistics (as of Nov 20, 2013) All games

	Date	Opponent		Score	Att.
	Nov 01	vs Bethel	W	2-1	552
	Nov 03	vs St. Thomas	L	3-5	503
	Nov 08	at UW-Stevens Point	L	4-8	915
	Nov 09	at UW-Stout	W	3-1	485
*	Nov 15	CONCORDIA COLLEGE	L	1-3	741
*	Nov 16	CONCORDIA COLLEGE	W	3-1	471
Т	EAM STAT	ISTICS	GAC		OPP
S	HOT STAT	ISTICS			
(	Goals-Shot	attempts	16-197		19-158
;	Shot pct.		.081		.120
	Goals/Gam		2.7		3.2
;	Shots/Gam	е	32.8		26.3
P	OWER PLA	AYS			
(	Goals-Powe	er Plays	3-27		5-23
(	Conversion	Percent	.111		.217
	Shot Attem		38		32
	Shot Perce		.079		.156
G	OAL BREA	KDOWN			
	Power Play		3		5
	Short-hand	ed	0		0
	Empty net		0		0
	Penalty		0		0
	Jnassisted		0		1
	Overtime		0		0
	Shootout		0		0
	Delayed Pe	nalty	0		0
-	ENALTIES				
_	Number		37		40
	Minutes		93		94
	Penalties/G		6.2		6.7
	Pen minute		15.5		15.7
S	ноотоит	S (Made-Att)	0-0		0-0

Record:		Overall		Hon			Away		Neutral		
ALI	GAMES	3-3-0					1-1-0		1-1-0		
CO	NFERENCE	1-1-0		1-1-	0		0-0-0	0-0-0			
NO	N-CONFERENCE	2-2-0	2-2-0 0-0-0			1-1-0	1-1-0				
##	Player	gp	g	a	pts	sh	sh%	pen-min	pp	sh	
9	Corey Leivermann	6	4	4	8	26	.154	4-8	1	0	
6	Tyler Lapic	6	2	3	5	13	.154	6-12	0	0	
4	Jack Walsh	6	1	3	4	14	.071	2-4	1	0	
7	Schyler Adams	6	1	2	3	10	.100	2-4	0	0	
16	Darren Lapic	6	1	2	3	7	.143	2-4	0	0	
15	Adam Smyth	6	2	0	2	33	.061	3-6	0	0	
3	Jared Docken	6	1	1	2	5	.200	0-0	0	0	
21	Alex Gallen	6	1	1	2	5	.200	3-6	0	0	
20	Nate Paulsen	6	1	1	2	15	.067	1-2	0	0	
5	Drew Aspinwall	6	0	2	2	10	.000	2-4	0	0	
14	Zach May	6	0	2	2	7	.000	8-35	0	0	
10	Gavin Tufte	6	0	2	2	9	.000	0-0	0	0	
18	Gustav Bengtson	4	1	0	1	7	.143	2-4	1	0	
24	Cory Ellis	2	1	0	1	1	1.000	0-0	0	0	
22	Andy Pearson	6	0	1	1	12	.000	0-0	0	0	
2	Smith,Sam	2	0	1	1	0	.000	1-2	0	0	
23	Blake Barnes	2	0	0	0	2	.000	0-0	0	0	
25	Ross Kovacs	2	0	0	0	0	.000	0-0	0	0	
19	Sam Majka	6	0	0	0	13	.000	0-0	0	0	
11	Joey Olson	6	0	0	0	1	.000	1-2	0	0	
26	Blake Schammel	6	0	0	0	6	.000	0-0	0	0	
TM	TEAM	2	0	0	0	1	.000	0-0	0	0	
	Total	6	16	25	41	197	.081	37-93	3	0	
	Opponents	6	19	31	50	158	.120	40-94	5	0	

##	Goalie	gp	min	ga	gaavg	saves	save%	w-l-t
1	John McLean	6	308:25	14	2.72	123	.898	3-2-0
30	Patrick Sullivan	1	48:22	5	6.20	16	.762	0-1-0
TM	EMPTY NET	2	3:13	0	-	0	.000	0-0-0
	Total	6	360:00	19	3.17	139	.880	3-3-0
	Opponents	6	360.00	16	2 67	181	.919	3-3-0

Attendance Summary				GAC	Opponent
Total				1212	1400
Dates/Avg Per Date				2/606	2/700
Neutral Site #/Avg				2/528	
Goals by Period	1st	2nd	3rd	Total	
Gustavus Adolphus	4	4	8	16	
Opponents	5	6	8	19	
Saves by Period	1st	2nd	3rd	Total	
Gustavus Adolphus	46	54	39	139	
			~-		

Opponents



### **2013-14 TEAM STATISTICS**

#### Gustavus Adolphus Hockey Gustavus Adolphus Overall Team Statistics (as of Nov 20, 2013) All games

Overall: 3-3-0 Conf: 1-1-0 Home: 1-1-0 Away: 1-1-0 Neut: 1-1-0

SHOT STATISTICS         Goals-Shot attempts         16-197         19-158           Shot pct.         .081         .120           Goals/Game         2.7         3.2           Shots/Game         32.8         26.3           Assists         25         31           POWER PLAYS         3-27         5-23           Conversion Percent         .111         .217           Shot Attempts         38         32           Shot Percent         .079         .156           GOAL BREAKDOWN         3         5           Total Goals         16         19           Power Play         3         5           Short-handed         0         0           Empty net         0         0           O Lassisted         0         0           Overtime         0         0           Shootout         0         0           Delayed Penalty         0         0           Delayed Penalty         0         0           PENALTIES         Number         37         40           Minutes         93         94           Penalties/Game         6.2         6.7           Pen mi	TEAM STATISTICS	GAC	OPP
Shot pct.       .081       .120         Goals/Game       2.7       3.2         Shots/Game       32.8       26.3         Assists       25       31         POWER PLAYS       3-27       5-23         Goals-Power Plays       3-27       5-23         Conversion Percent       .111       .217         Shot Attempts       38       32         Shot Percent       .079       .156         GOAL BREAKDOWN       .079       .156         GOAL BREAKDOWN       .079       .156         Total Goals       16       19         Power Play       3       5         Short-handed       0       0         Empty net       0       0         Penalty       0       0         Unassisted       0       1         Overtime       0       0         Shootout       0       0         Delayed Penalty       0       0         PENALTIES       0       0         Number       37       40         Minutes       93       94         Pen minutes/Game       15.5       15.7         Minor       34	SHOT STATISTICS		
Goals/Game         2.7         3.2           Shots/Game         32.8         26.3           Assists         25         31           POWER PLAYS         3-27         5-23           Conversion Percent         .111         .217           Shot Attempts         38         32           Shot Percent         .079         .156           GOAL BREAKDOWN         079         .156           Total Goals         16         19           Power Play         3         5           Short-handed         0         0           Empty net         0         0           Penalty         0         0           Unassisted         0         1           Overtime         0         0           Shootout         0         0           Delayed Penalty         0         0           PENALTIES         Number         37         40           Minutes         93         94           Penalties/Game         6.2         6.7           Pen minutes/Game         15.5         15.7           Minor         34         37           Major         1         2	Goals-Shot attempts	16-197	19-158
Shots/Game       32.8       26.3         Assists       25       31         POWER PLAYS       Goals-Power Plays       3-27       5-23         Conversion Percent       .111       .217         Shot Attempts       38       32         Shot Percent       .079       .156         GOAL BREAKDOWN       Total Goals       16       19         Power Play       3       5         Short-handed       0       0         Empty net       0       0         Penalty       0       0         Unassisted       0       1         Overtime       0       0         Overtime       0       0         Shootout       0       0         Delayed Penalty       0       0         PENALTIES       Number       37       40         Minutes       93       94         Penalties/Game       6.2       6.7         Pen minutes/Game       15.5       15.7         Minor       34       37         Major       1       2         10-minute Misconduct       0       0         Gross Misconduct	Shot pct.	.081	.120
Assists       25       31         POWER PLAYS       3-27       5-23         Conversion Percent       .111       .217         Shot Attempts       38       32         Shot Percent       .079       .156         GOAL BREAKDOWN       Total Goals       16       19         Power Play       3       5         Short-handed       0       0         Empty net       0       0         Penalty       0       0         Unassisted       0       1         Overtime       0       0         Shootout       0       0         Delayed Penalty       0       0         Delayed Penalty       0       0         PENALTIES       Number       37       40         Minutes       93       94         Penalties/Game       6.2       6.7         Pen minutes/Game       15.5       15.7         Minor       34       37         Major       1       2         10-minute Misconduct       0       0         Game Misconduct       0       0         Gross Misconduct       0       0	Goals/Game	2.7	3.2
POWER PLAYS           Goals-Power Plays         3-27         5-23           Conversion Percent         .111         .217           Shot Attempts         38         32           Shot Percent         .079         .156           GOAL BREAKDOWN         .079         .156           Total Goals         16         19           Power Play         3         5           Short-handed         0         0           Empty net         0         0           Penalty         0         0           Unassisted         0         1           Overtime         0         0           Shootout         0         0           Delayed Penalty         0         0           Delayed Penalty         0         0           PENALTIES         Number         37         40           Minutes         93         94           Penalties/Game         6.2         6.7           Pen minutes/Game         15.5         15.7           Minor         34         37           Major         1         2           10-minute Misconduct         1         1           Ga	Shots/Game	32.8	26.3
Goals-Power Plays         3-27         5-23           Conversion Percent         .111         .217           Shot Attempts         38         32           Shot Percent         .079         .156           GOAL BREAKDOWN         Total Goals         16         19           Power Play         3         5           Short-handed         0         0           Empty net         0         0           Penalty         0         0           Unassisted         0         1           Overtime         0         0           Shootout         0         0           Delayed Penalty         0         0           PENALTIES         0         0           Number         37         40           Minutes         93         94           Penalties/Game         6.2         6.7           Pen minutes/Game         15.5         15.7           Minor         34         37           Major         1         2           10-minute Misconduct         0         0           Gross Misconduct         0         0           Gross Misconduct         0	Assists	25	31
Conversion Percent       .111       .217         Shot Attempts       38       32         Shot Percent       .079       .156         GOAL BREAKDOWN       Total Goals       16       19         Power Play       3       5         Short-handed       0       0         Empty net       0       0         Penalty       0       0         Unassisted       0       1         Overtime       0       0         Shootout       0       0         Delayed Penalty       0       0         Delayed Penalty       0       0         PENALTIES       Number       37       40         Minutes       93       94         Penalties/Game       6.2       6.7         Pen minutes/Game       15.5       15.7         Minor       34       37         Major       1       2         10-minute Misconduct       0       0         Game Misconduct       0       0         Gross Misconduct       0       0         Match       1       0         SHOOTOUTS (Made-Att)       0-0       0-0 <td>POWER PLAYS</td> <td></td> <td></td>	POWER PLAYS		
Shot Attempts       38       32         Shot Percent       .079       .156         GOAL BREAKDOWN       Total Goals       16       19         Power Play       3       5         Short-handed       0       0         Empty net       0       0         Penalty       0       0         Unassisted       0       1         Overtime       0       0         Shootout       0       0         Delayed Penalty       0       0         Delayed Penalty       0       0         PENALTIES       Number       37       40         Minutes       93       94         Penalties/Game       6.2       6.7         Pen minutes/Game       15.5       15.7         Minor       34       37         Major       1       2         10-minute Misconduct       0       0         Game Misconduct       0       0         Gross Misconduct       0       0         Match       1       0         SHOOTOUTS (Made-Att)       0-0       0-0         ATTENDANCE       0       0	Goals-Power Plays	3-27	5-23
Shot Percent       .079       .156         GOAL BREAKDOWN       .156       19         Total Goals       16       19         Power Play       3       5         Short-handed       0       0         Empty net       0       0         Penalty       0       0         Unassisted       0       1         Overtime       0       0         Shootout       0       0         Delayed Penalty       0       0         PENALTIES         Number       37       40         Minutes       93       94         Penalties/Game       6.2       6.7         Pen minutes/Game       15.5       15.7         Minor       34       37         Major       1       2         10-minute Misconduct       1       1         Game Misconduct       0       0         Gross Misconduct       0       0         Match       1       0         SHOOTOUTS (Made-Att)       0-0       0-0         ATTENDANCE       1       1       0         Total       1212       1400	Conversion Percent	.111	.217
GOAL BREAKDOWN         16         19           Power Play         3         5           Short-handed         0         0           Empty net         0         0           Penalty         0         0           Unassisted         0         1           Overtime         0         0           Shootout         0         0           Delayed Penalty         0         0           PENALTIES         Number         37         40           Minutes         93         94           Penalties/Game         6.2         6.7           Pen minutes/Game         15.5         15.7           Minor         34         37           Major         1         2           10-minute Misconduct         1         1           Game Misconduct         0         0           Match         1         0           SHOOTOUTS (Made-Att)         0-0         0-0           ATTENDANCE         Total         1212         1400           Dates/Avg Per Date         2/606         2/700	Shot Attempts	38	32
Total Goals         16         19           Power Play         3         5           Short-handed         0         0           Empty net         0         0           Penalty         0         0           Unassisted         0         1           Overtime         0         0           Shootout         0         0           Delayed Penalty         0         0           PENALTIES         0         0           Number         37         40           Minutes         93         94           Penalties/Game         6.2         6.7           Pen minutes/Game         15.5         15.7           Minor         34         37           Major         1         2           10-minute Misconduct         1         1           Game Misconduct         0         0           Gross Misconduct         0         0           Match         1         0           SHOOTOUTS (Made-Att)         0-0         0-0           ATTENDANCE         0         0           Total         1212         1400           Dates/Avg Per Date	Shot Percent	.079	.156
Power Play         3         5           Short-handed         0         0           Empty net         0         0           Penalty         0         0           Unassisted         0         1           Overtime         0         0           Shootout         0         0           Delayed Penalty         0         0           PENALTIES         37         40           Minutes         93         94           Penalties/Game         6.2         6.7           Pen minutes/Game         15.5         15.7           Minor         34         37           Major         1         2           10-minute Misconduct         1         1           Game Misconduct         0         0           Gross Misconduct         0         0           Match         1         0           SHOOTOUTS (Made-Att)         0-0         0-0           ATTENDANCE         Total         1212         1400           Dates/Avg Per Date         2/606         2/700	GOAL BREAKDOWN		
Short-handed         0         0           Empty net         0         0           Penalty         0         0           Unassisted         0         1           Overtime         0         0           Shootout         0         0           Delayed Penalty         0         0           PENALTIES         0         0           Number         37         40           Minutes         93         94           Penalties/Game         6.2         6.7           Pen minutes/Game         15.5         15.7           Minor         34         37           Major         1         2           10-minute Misconduct         1         1           Game Misconduct         0         0           Gross Misconduct         0         0           Match         1         0           SHOOTOUTS (Made-Att)         0-0         0-0           ATTENDANCE         Total         1212         1400           Dates/Avg Per Date         2/606         2/700	Total Goals	16	19
Empty net         0         0           Penalty         0         0           Unassisted         0         1           Overtime         0         0           Shootout         0         0           Delayed Penalty         0         0           PENALTIES         ***         ***           Number         37         40           Minutes         93         94           Penalties/Game         6.2         6.7           Pen minutes/Game         15.5         15.7           Minor         34         37           Major         1         2           10-minute Misconduct         1         1           Game Misconduct         0         0           Gross Misconduct         0         0           Match         1         0           SHOOTOUTS (Made-Att)         0-0         0-0           ATTENDANCE         Total         1212         1400           Dates/Avg Per Date         2/606         2/700	Power Play	3	5
Penalty         0         0           Unassisted         0         1           Overtime         0         0           Shootout         0         0           Delayed Penalty         0         0           PENALTIES         ***         ***           Number         37         40           Minutes         93         94           Penalties/Game         6.2         6.7           Pen minutes/Game         15.5         15.7           Minor         34         37           Major         1         2           10-minute Misconduct         1         1           Game Misconduct         0         0           Gross Misconduct         0         0           Match         1         0           SHOOTOUTS (Made-Att)         0-0         0-0           ATTENDANCE         Total         1212         1400           Dates/Avg Per Date         2/606         2/700	Short-handed	0	0
Unassisted         0         1           Overtime         0         0           Shootout         0         0           Delayed Penalty         0         0           PENALTIES         Value         0           Number         37         40           Minutes         93         94           Penalties/Game         6.2         6.7           Pen minutes/Game         15.5         15.7           Minor         34         37           Major         1         2           10-minute Misconduct         1         1           Game Misconduct         0         0           Gross Misconduct         0         0           Match         1         0           SHOOTOUTS (Made-Att)         0-0         0-0           ATTENDANCE         Total         1212         1400           Dates/Avg Per Date         2/606         2/700	Empty net	0	0
Overtime         0         0           Shootout         0         0           Delayed Penalty         0         0           PENALTIES         Value         0           Number         37         40           Minutes         93         94           Penalties/Game         6.2         6.7           Pen minutes/Game         15.5         15.7           Minor         34         37           Major         1         2           10-minute Misconduct         1         2           Game Misconduct         0         0           Gross Misconduct         0         0           Match         1         0           SHOOTOUTS (Made-Att)         0-0         0-0           ATTENDANCE         Total         1212         1400           Dates/Avg Per Date         2/606         2/700	Penalty	0	0
Shootout         0         0           Delayed Penalty         0         0           PENALTIES         Number         37         40           Minutes         93         94           Penalties/Game         6.2         6.7           Pen minutes/Game         15.5         15.7           Minor         34         37           Major         1         2           10-minute Misconduct         1         1           Game Misconduct         0         0           Gross Misconduct         0         0           Match         1         0           SHOOTOUTS (Made-Att)         0-0         0-0           ATTENDANCE         Total         1212         1400           Dates/Avg Per Date         2/606         2/700	Unassisted	0	1
Delayed Penalty         0         0           PENALTIES         37         40           Minutes         93         94           Penalties/Game         6.2         6.7           Pen minutes/Game         15.5         15.7           Minor         34         37           Major         1         2           10-minute Misconduct         1         1           Game Misconduct         0         0           Gross Misconduct         0         0           Match         1         0           SHOOTOUTS (Made-Att)         0-0         0-0           ATTENDANCE         Total         1212         1400           Dates/Avg Per Date         2/606         2/700	Overtime	0	0
PENALTIES           Number         37         40           Minutes         93         94           Penalties/Game         6.2         6.7           Pen minutes/Game         15.5         15.7           Minor         34         37           Major         1         2           10-minute Misconduct         1         1           Game Misconduct         0         0           Gross Misconduct         0         0           Match         1         0           SHOOTOUTS (Made-Att)         0-0         0-0           ATTENDANCE         Total         1212         1400           Dates/Avg Per Date         2/606         2/700	Shootout	0	0
Number     37     40       Minutes     93     94       Penalties/Game     6.2     6.7       Pen minutes/Game     15.5     15.7       Minor     34     37       Major     1     2       10-minute Misconduct     1     1       Game Misconduct     0     0       Gross Misconduct     0     0       Match     1     0       SHOOTOUTS (Made-Att)     0-0     0-0       ATTENDANCE       Total     1212     1400       Dates/Avg Per Date     2/606     2/700	Delayed Penalty	0	0
Minutes       93       94         Penalties/Game       6.2       6.7         Pen minutes/Game       15.5       15.7         Minor       34       37         Major       1       2         10-minute Misconduct       1       1         Game Misconduct       0       0         Gross Misconduct       0       0         Match       1       0         SHOOTOUTS (Made-Att)       0-0       0-0         ATTENDANCE       Total       1212       1400         Dates/Avg Per Date       2/606       2/700	PENALTIES		
Penalties/Game       6.2       6.7         Pen minutes/Game       15.5       15.7         Minor       34       37         Major       1       2         10-minute Misconduct       1       1         Game Misconduct       0       0         Gross Misconduct       0       0         Match       1       0         SHOOTOUTS (Made-Att)       0-0       0-0         ATTENDANCE       Total       1212       1400         Dates/Avg Per Date       2/606       2/700	Number	37	40
Pen minutes/Game         15.5         15.7           Minor         34         37           Major         1         2           10-minute Misconduct         1         1           Game Misconduct         0         0           Gross Misconduct         0         0           Match         1         0           SHOOTOUTS (Made-Att)         0-0         0-0           ATTENDANCE         Total         1212         1400           Dates/Avg Per Date         2/606         2/700	Minutes	93	94
Minor         34         37           Major         1         2           10-minute Misconduct         1         1           10-minute Misconduct         0         0           Game Misconduct         0         0           Gross Misconduct         0         0           Match         1         0           SHOOTOUTS (Made-Att)         0-0         0-0           ATTENDANCE         Total         1212         1400           Dates/Avg Per Date         2/606         2/700	Penalties/Game	6.2	6.7
Major       1       2         10-minute Misconduct       1       1         Game Misconduct       0       0         Gross Misconduct       0       0         Match       1       0         SHOOTOUTS (Made-Att)       0-0       0-0         ATTENDANCE       0       0         Total       1212       1400         Dates/Avg Per Date       2/606       2/700	Pen minutes/Game	15.5	15.7
10-minute Misconduct       1       1         Game Misconduct       0       0         Gross Misconduct       0       0         Match       1       0         SHOOTOUTS (Made-Att)       0-0       0-0         ATTENDANCE         Total       1212       1400         Dates/Avg Per Date       2/606       2/700	Minor	34	37
Game Misconduct         0         0           Gross Misconduct         0         0           Match         1         0           SHOOTOUTS (Made-Att)         0-0         0-0           ATTENDANCE         Total         1212         1400           Dates/Avg Per Date         2/606         2/700	Major	1	2
Gross Misconduct         0         0           Match         1         0           SHOOTOUTS (Made-Att)         0-0         0-0           ATTENDANCE         Total         1212         1400           Dates/Avg Per Date         2/606         2/700	10-minute Misconduct	1	1
Match         1         0           SHOOTOUTS (Made-Att)         0-0         0-0           ATTENDANCE         Total         1212         1400           Dates/Avg Per Date         2/606         2/700	Game Misconduct	0	0
SHOOTOUTS (Made-Att)       0-0       0-0         ATTENDANCE       1212       1400         Total       1212       1400         Dates/Avg Per Date       2/606       2/700	Gross Misconduct	0	0
ATTENDANCE Total 1212 1400 Dates/Avg Per Date 2/606 2/700	Match	1	0
ATTENDANCE Total 1212 1400 Dates/Avg Per Date 2/606 2/700	SHOOTOUTS (Made-Att)	0-0	0-0
Dates/Avg Per Date 2/606 2/700			
	Total	1212	1400
	Dates/Avg Per Date	2/606	2/700
	Neutral Site #/Avg	2/528	

Goals by Period	1st	2nd	3rd	Total
Gustavus Adolphus	4	4	8	16
Opponents	5	6	8	19

Saves by Period	1st	2nd	3rd	Total
Gustavus Adolphus	46	54	39	139
Opponents	55	61	65	181



### **2013-14 INDIVIDUAL STATISTICS**

# Gustavus Adolphus Hockey Gustavus Adolphus Overall Individual Statistics (as of Nov 20, 2013) All games

Overall: 3-3-0 Conf: 1-1-0 Home: 1-1-0 Away: 1-1-0 Neut: 1-1-0

				Shots			Р	Penalties				Goals										
##	Player	gp	g	а	pts	sh	sh%	+-	pen-min	min	maj	oth	pp	sh	fg	gw	gt	ot	ht	pn	ua	blk
9	Corey Leivermann	6	4	4	8	26	.154	+1	4-8	4	0	0	1	0	0	0	0	0	0	0	0	0
6	Tyler Lapic	6	2	3	5	13	.154	+4	6-12	6	0	0	0	0	0	1	0	0	0	0	0	2
4	Jack Walsh	6	1	3	4	14	.071	+3	2-4	2	0	0	1	0	0	1	0	0	0	0	0	0
7	Schyler Adams	6	1	2	3	10	.100	+3	2-4	2	0	0	0	0	0	0	0	0	0	0	0	0
16	Darren Lapic	6	1	2	3	7	.143	+2	2-4	2	0	0	0	0	0	0	0	0	0	0	0	1
15	Adam Smyth	6	2	0	2	33	.061	-6	3-6	3	0	0	0	0	0	1	0	0	0	0	0	0
3	Jared Docken	6	1	1	2	5	.200	+1	0-0	0	0	0	0	0	1	0	0	0	0	0	0	1
21	Alex Gallen	6	1	1	2	5	.200	0	3-6	3	0	0	0	0	1	0	0	0	0	0	0	1
20	Nate Paulsen	6	1	1	2	15	.067	+1	1-2	1	0	0	0	0	0	0	0	0	0	0	0	1
5	Drew Aspinwall	6	0	2	2	10	.000	0	2-4	2	0	0	0	0	0	0	0	0	0	0	0	0
14	Zach May	6	0	2	2	7	.000	+4	8-35	5	1	2	0	0	0	0	0	0	0	0	0	0
10	Gavin Tufte	6	0	2	2	9	.000	0	0-0	0	0	0	0	0	0	0	0	0	0	0	0	1
18	Gustav Bengtson	4	1	0	1	7	.143	-3	2-4	2	0	0	1	0	1	0	0	0	0	0	0	0
24	Cory Ellis	2	1	0	1	1	1.000	+2	0-0	0	0	0	0	0	0	0	0	0	0	0	0	0
22	Andy Pearson	6	0	1	1	12	.000	-5	0-0	0	0	0	0	0	0	0	0	0	0	0	0	0
2	Smith,Sam	2	0	1	1	0	.000	-1	1-2	1	0	0	0	0	0	0	0	0	0	0	0	0
23	Blake Barnes	2	0	0	0	2	.000	+1	0-0	0	0	0	0	0	0	0	0	0	0	0	0	0
25	Ross Kovacs	2	0	0	0	0	.000	-2	0-0	0	0	0	0	0	0	0	0	0	0	0	0	2
19	Sam Majka	6	0	0	0	13	.000	-2	0-0	0	0	0	0	0	0	0	0	0	0	0	0	0
11	Joey Olson	6	0	0	0	1	.000	-2	1-2	1	0	0	0	0	0	0	0	0	0	0	0	5
26	Blake Schammel	6	0	0	0	6	.000	-4	0-0	0	0	0	0	0	0	0	0	0	0	0	0	0
TM	TEAM	2	0	0	0	1	.000	0	0-0	0	0	0	0	0	0	0	0	0	0	0	0	21
	Total	6	16	25	41	197	.081	-3	37-93	34	1	2	3	0	3	3	0	0	0	0	0	35
	Opponents	6	19	31	50	158	.120	-	40-94	37	2	1	5	0	3	3	0	0	0	0	1	51

			Goal average			Saves Record					Goals allowed					
##	Goalie	gp-gs	minutes	ga	avg	saves	pct	w	ı	t	sho	pp	sh	en	pen	sog
1	John McLean	6-5	308:25	14	2.72	123	.898	3	2	0	0	3	0	0	0	0
30	Patrick Sullivan	1-1	48:22	5	6.20	16	.762	0	1	0	0	2	0	0	0	0
TM	EMPTY NET	2-0	3:13	0	-	0	.000	0	0	0	0	0	0	0	0	0
	Total	6-0	360:00	19	3.17	139	.880	3	3	0	0	5	0	0	0	0
	Opponents	6-0	360:00	16	2.67	181	.919	3	3	0	0	3	0	0	0	0



### **2013-14 CATEGORY LEADERS**

### **Gustavus Adolphus Hockey** Gustavus Adolphus Category Leaders (as of Nov 20, 2013) All games

##	Points	GP	G	Α	Pts	Sh
9	Corey Leivermann	6	4	4	8	26
6	Tyler Lapic	6	2	3	5	13
4	Jack Walsh	6	1	3	4	14
7	Schyler Adams	6	1	2	3	10
16	Darren Lapic	6	1	2	3	7
	Adam Smyth	6	2	0	2	33
3	Jared Docken	6	1	1	2	5
21	Alex Gallen	6	1	1	2	5
	Nate Paulsen	6	1	1	2	15
5	Drew Aspinwall	6	0	2	2	10
##	Goals	GP	G	Α	Pts	Sh
9	Corey Leivermann	6	4	4	8	26
6	Tyler Lapic	6	2	3	5	13
15	Adam Smyth	6	2	0	2	33
4	Jack Walsh	6	1	3	4	14
7	Schyler Adams	6	1	2	3	10
16	Darren Lapic	6	1	2	3	7
3	Jared Docken	6	1	1	2	5
21	Alex Gallen	6	1	1	2	5
20	Nate Paulsen	6	1	1	2	15
18	Gustav Bengtson	4	1	0	1	7
##	Power-Play Goals	GP	PF	<u> e</u>		
4	Jack Walsh	6		1		
18	Gustav Bengtson	4		1		
	Corey Leivermann	6		1		
9		6 <b>GP</b>	SH			
9 ##	Corey Leivermann		SH GW	IG		
9 ## ##	Corey Leivermann	GP		IG		
9 ##	Corey Leivermann  Short-Handed Goals  Game-Winning Goals	GP GP		IG /G		
9 ## ## 6 4	Corey Leivermann  Short-Handed Goals  Game-Winning Goals  Tyler Lapic	<b>GP GP</b> 6		IG /G		
9 ## 6 4 15	Short-Handed Goals Game-Winning Goals Tyler Lapic Jack Walsh Adam Smyth	<b>GP GP</b> 6 6	GW	IG /G 1		
9 ## 6 4 15	Corey Leivermann  Short-Handed Goals  Game-Winning Goals Tyler Lapic Jack Walsh Adam Smyth  Plus/Minus	<b>GP</b> 6 6 6	GW +	IG 1 1 1		
9 ## 6 4 15 ##	Corey Leivermann  Short-Handed Goals  Game-Winning Goals  Tyler Lapic Jack Walsh Adam Smyth  Plus/Minus  Tyler Lapic	<b>GP</b> 6 6 6 6	<b>GW</b>	/G 1 1 1		
9 ## 6 4 15 ##	Corey Leivermann  Short-Handed Goals  Game-Winning Goals Tyler Lapic Jack Walsh Adam Smyth  Plus/Minus	<b>GP</b> 6 6 6 <b>GP</b> 6	<b>GW</b>	IG 1 1 1 1		
9 ## 6 4 15 ## 6 14	Corey Leivermann  E Short-Handed Goals  Tyler Lapic Jack Walsh Adam Smyth  E Plus/Minus Tyler Lapic Zach May Jack Walsh	<b>GP</b> 6 6 6 <b>GP</b> 6 6	<b>+</b> +	/G 1 1 1 /-		
9 ## ## 6 4 15 ## 6 14 7	Corey Leivermann  E Short-Handed Goals  Tyler Lapic Jack Walsh Adam Smyth  E Plus/Minus  Tyler Lapic Zach May Jack Walsh Schyler Adams	<b>GP</b> 6 6 6 <b>GP</b> 6 6 6	<b>+</b> + + + + + + + + + + + + + + + + + +	/G 1 1 1 /4 -4 -3 -3		
9 ## ## 6 4 15 ## 6 14 7 16	Corey Leivermann  E Short-Handed Goals  Game-Winning Goals  Tyler Lapic Jack Walsh Adam Smyth  E Plus/Minus Tyler Lapic Zach May Jack Walsh Schyler Adams Darren Lapic	GP 6 6 6 6 6 6 6 6 6	<b>+</b> + + + + + + + + + + + + + + + + + +	1G 1 1 1 1 1 1 1 1 1 1 1 1 1 1 1 1 1 1		
9 ## ## 6 4 15 ## 6 14 7 16	Corey Leivermann  Short-Handed Goals  Game-Winning Goals  Tyler Lapic Jack Walsh Adam Smyth  Plus/Minus  Tyler Lapic Zach May Jack Walsh Schyler Adams Darren Lapic Cory Ellis	<b>GP</b> 66666666666	# + + + + + + + + + + + + + + + + + + +	/G 1 1 1 /4 -4 -3 -3		
9 ## #6415 # 614 7164 9	Corey Leivermann  E Short-Handed Goals  E Game-Winning Goals  Tyler Lapic Jack Walsh Adam Smyth  E Plus/Minus  Tyler Lapic Zach May Jack Walsh Schyler Adams Darren Lapic Cory Ellis Corey Leivermann	GP 6 6 6 6 6 6 6 6 6 6 6 6 6 6 6 6 6 6 6	<b>+</b> + + + + + + + + + + + + + + + + + +	1G 1 1 1 1 1 1 1 1 1 1 1 1 1		
9 ## #6415 # 614 7164 9	Corey Leivermann  Short-Handed Goals  Game-Winning Goals  Tyler Lapic Jack Walsh Adam Smyth  Plus/Minus  Tyler Lapic Zach May Jack Walsh Schyler Adams Darren Lapic Cory Ellis	GP 6 6 6 6 6 6 6 2	# + + + + + + + + + + + + + + + + + + +	/G 1 1 1 1 /- +4 +4 +3 +3 +2 +2 +1		

## Assists	GP	G		Pts	Sh	
9 Corey Leivermann	6	4	<u>A</u>	8	26	
6 Tyler Lapic	6	2	3	5	13	
4 Jack Walsh	6	1	3	4	14	
7 Schyler Adams	6	1	2	3	10	
16 Darren Lapic	6	1	2	3	7	
5 Drew Aspinwall	6	0	2	2	10	
14 Zach May	6	0	2	2	7	
10 Gavin Tufte	6	0	2	2	9	
3 Jared Docken	6	1	1	2	5	
21 Alex Gallen	6	1	1	2	5	
21 AICA GUIICII	J				3	
## Shots	GP	G	Α	Pts	Sh	Sh%
15 Adam Smyth	6	2	0	2	33	.061
9 Corey Leivermann	6	4	4	8	26	.154
20 Nate Paulsen	6	1	1	2	15	.067
4 Jack Walsh	6	1	3	4	14	.071
6 Tyler Lapic	6	2	3	5	13	.154
19 Sam Majka	6	0	0	0	13	.000
22 Andy Pearson	6	0	1	1	12	.000
7 Schyler Adams	6	1	2	3	10	.100
5 Drew Aspinwall	6	0	2	2	10	.000
10 Gavin Tufte	6	0	2	2	9	.000
		_	_		٠.	
## Shot Pct.	GP	G	A_	Pts	Sh	Sh%
24 Cory Ellis	2	1	0	1		1.000
3 Jared Docken	6	1	1	2	5	.200
21 Alex Gallen	6	1	1	2	5	.200
6 Tyler Lapic	6	2	3	5	13	.154
9 Corey Leivermann	6 4	4	4	8	26	.154
18 Gustav Bengtson	-	1	0	1	7	.143
16 Darren Lapic	6	1	2	3	7	.143
7 Schyler Adams	6	1	2	3	10	.100
4 Jack Walsh	6 6	1	3	4	14	.071
20 Nate Paulsen	0	1	1	2	15	.067
## Penalties	GP	Pe	en	Min		
14 Zach May	6		8	35		
6 Tyler Lapic	6		6	12		
9 Corey Leivermann	6		4	8		
21 Alex Gallen	6		3	6		
15 Adam Smyth	6		3	6		
16 Darren Lapic	6		2	4		
4 Jack Walsh	6		2	4		
18 Gustav Bengtson	4		2	4		
7 Schyler Adams	6		2	4		
5 Drew Aspinwall	6		2	4		
## Penalty Minutes	GP	D	en	Min		
14 Zach May	6	г.	8	35		
6 Tyler Lapic	6		6	12		
9 Corey Leivermann	6		4	8		
21 Alex Gallen	6		3	6		
15 Adam Smyth	6		3	6		
5 Drow Aspinwall	6		2	4		

4 4

4

4

6

6

4

6

2

2

5 Drew Aspinwall 7 Schyler Adams

4 Jack Walsh

16 Darren Lapic

Schyler Adams

18 Gustav Bengtson



### 2013-14 GOALS-ASSISTS-POINTS

#### Gustavus Adolphus Hockey Gustavus Adolphus Game-by-Game Goals-Assists-Points (as of Nov 20, 2013) All games

			1	2	3	4	5	6	7	9	10	11	14
Opponent	Date	Score	MCLEAN, JOH	SMITH,SAM	DOCKEN,JAR	WALSH, JACK	ASPINWALL,	LAPIC, TYLER	ADAMS, SCHY	LEIVERMANN	TUFTE, GAVIN	OLSON, JOEY	MAY,ZACH
vs BU	Nov 01	2-1 W	0 - 0 - 0	DNP	0 - 0 - 0	0 - 0 - 0	0 - 1 - 1	1 - 0 - 1	0 - 0 - 0	0 - 1 - 1	0 - 0 - 0	0 - 0 - 0	0 - 0 - 0
vs UST	Nov 03	3-5 L	0 - 0 - 0	DNP	0 - 1 - 1	0 - 0 - 0	0 - 0 - 0	0 - 1 - 1	1 - 0 - 1	1 - 0 - 1	0 - 2 - 2	0 - 0 - 0	0 - 1 - 1
at UWSP	Nov 08	4-8 L	0 - 0 - 0	DNP	0 - 0 - 0	0 - 3 - 3	0 - 0 - 0	1 - 2 - 3	0 - 0 - 0	2 - 2 - 4	0 - 0 - 0	0 - 0 - 0	0 - 0 - 0
at STOUT	Nov 09	3-1 W	0 - 0 - 0	0 - 0 - 0	0 - 0 - 0	0 - 0 - 0	0 - 1 - 1	0 - 0 - 0	0 - 1 - 1	0 - 0 - 0	0 - 0 - 0	0 - 0 - 0	0 - 1 - 1
CNCM	Nov 15	1-3 L	0 - 0 - 0	0 - 1 - 1	0 - 0 - 0	0 - 0 - 0	0 - 0 - 0	0 - 0 - 0	0 - 0 - 0	1 - 0 - 1	0 - 0 - 0	0 - 0 - 0	0 - 0 - 0
CNCM	Nov 16	3-1 W	0 - 0 - 0	DNP	1 - 0 - 1	1 - 0 - 1	0 - 0 - 0	0 - 0 - 0	0 - 1 - 1	0 - 1 - 1	0 - 0 - 0	0 - 0 - 0	0 - 0 - 0

			15	16	18	19	20	21	22	23	24	25	26
Opponent	Date	Score	SMYTH,ADAM	LAPIC, DARRE	BENGTSON,G	MAJKA,SAM	PAULSEN,NA	GALLEN,ALE	PEARSON,AN	BARNES,BLA	ELLIS,CORY	KOVACS,ROS	SCHAMMEL,B
vs BU	Nov 01	2-1 W	0 - 0 - 0	0 - 1 - 1	1 - 0 - 1	0 - 0 - 0	0 - 0 - 0	0 - 0 - 0	0 - 0 - 0	DNP	DNP	0 - 0 - 0	0 - 0 - 0
vs UST	Nov 03	3-5 L	0 - 0 - 0	1 - 0 - 1	0 - 0 - 0	0 - 0 - 0	0 - 0 - 0	0 - 0 - 0	0 - 0 - 0	0 - 0 - 0	DNP	DNP	0 - 0 - 0
at UWSP	Nov 08	4-8 L	0 - 0 - 0	0 - 0 - 0	0 - 0 - 0	0 - 0 - 0	1 - 0 - 1	0 - 1 - 1	0 - 0 - 0	DNP	DNP	0 - 0 - 0	0 - 0 - 0
at STOUT	Nov 09	3-1 W	2-0-2	0 - 0 - 0	DNP	0 - 0 - 0	0 - 0 - 0	1 - 0 - 1	0 - 1 - 1	DNP	0 - 0 - 0	DNP	0 - 0 - 0
CNCM	Nov 15	1-3 L	0 - 0 - 0	0 - 0 - 0	0 - 0 - 0	0 - 0 - 0	0 - 0 - 0	0 - 0 - 0	0 - 0 - 0	DNP	DNP	DNP	0 - 0 - 0
CNCM	Nov 16	3-1 W	0 - 0 - 0	0 - 1 - 1	DNP	0 - 0 - 0	0 - 1 - 1	0 - 0 - 0	0 - 0 - 0	0 - 0 - 0	1 - 0 - 1	DNP	0 - 0 - 0

Opponent	Date	Score	30 Sullivan,pa
vs BU	Nov 01	2-1 W	DNP
vs UST	Nov 03	3-5 L	0 - 0 - 0
at UWSP	Nov 08	4-8 L	DNP
at STOUT	Nov 09	3-1 W	DNP
CNCM	Nov 15	1-3 L	DNP
CNCM	Nov 16	3-1 W	DNP